

Occupational Employment Statistics

### DELAWARE WAGES 2009

Office of Occupational & Labor Market Information
Delaware Department of Labor
John McMahon, Secretary
June 2010



### TABLE OF CONTENTS

Introduction1
Statewide Wage Data
New Castle County Wage Data23
Kent County Wage Data41
Sussex County Wage Data53
Acknowledgements
HIGHLIGHTS
<ul> <li>HIGHLIGHTS</li> <li>Employment Levels and Mean Hourly Wage for Standard Occupational Classification Major Occupational Groups - Figure 1</li></ul>

New Castle County - Figure 3.24Kent County - Figure 5.42Sussex County - Figure 7.54

#### INTRODUCTION

The Occupational Employment Statistics (OES) program is a cooperative effort of the U.S. Bureau of Labor Statistics (BLS) and state employment security agencies (in Delaware, the Office of Occupational and Labor Market Information (OOLMI) in the Delaware Department of Labor). As outlined in more detail below, BLS developed the procedures and methodology, while OOLMI conducts the survey and tabulates the responses. A software program developed by the North Carolina State Employment Security Commission is used to produce the wage and employment estimates. This means that these estimates are not official BLS estimates, but in most cases they are identical to the official BLS estimates. When they differ, it is by miniscule amounts. We do not use the official BLS estimates because they are not provided for Sussex or New Castle Counties, only Kent County (because it is a single-county metropolitan statistical area).

The OES program has ordinarily used three years of survey data, in order to increase reliability. Beginning in 2003, data collection was done twice yearly, with half the sample surveyed in the spring and half in the fall. Wage estimates are now updated once per year, after the results from the spring survey are available. The estimates in this publication were derived from surveys conducted from the fall of 2006 through the spring of 2009. Data from years prior to 2009 were updated to expected 2009 values using national cost index factors.

The survey universe is all employers covered by the state Unemployment Insurance program, both private and public. This covers about 92 percent of the state's workers. Self-employed, some non-profit organizations, and most agricultural employees are excluded. All establishments (units) with 250 or more employees are automatically included in the survey, while those with fewer

employees are randomly sampled for inclusion in the survey. The smallest units have the lowest probability of selection. Details are provided in the table below. Only data from the fall panel of surveys in 2006 and spring panel in 2009 are included in the 2009 wage estimates, which is why they are approximately half the size of the other years, which include both spring and fall panels.

Year	Survey Universe		Survey Sample		<b>Usable Response</b>		
	Units	Employment	Units	Employment	Units	Employment	
2006	30,126	422,143	836	77,114	653	63,921	
2007	30,805	426,158	1,676	103,469	1,355	80,142	
2008	29,510	424,297	1,713	111,384	1,433	99,413	
2009	29,318	407,505	787	30,621	625	22,272	

Response rates averaged 80 percent over the four years of the survey. Nonresponding units have data imputed to them by means of a hot-deck "nearest neighbor" technique. This method finds the responding establishment (donor) which most closely resembles the nonresponding establishment, based on industry, size class, and area. The donor's data are then imputed to the nonresponding unit. Donors are used only once.

Occupations are classified using the Standard Occupational Classification (SOC) system, which consists of 23 major groups, 96 minor groups, 449 broad occupations, and 821 detailed occupations. Estimates at the major group and detailed occupation levels are included in this publication. More information regarding the SOC

system and occupational definitions can be found on the BLS website, <a href="http://www.bls.gov/soc">http://www.bls.gov/soc</a>.

Employers are not asked to supply exact wage rates for their employees. They are requested to indicate how many of their workers within each occupation are earning wages within each of the 12 ranges listed below. Conversion between hourly and annual wages is based on a 40 hour week, 52 week year (2,080 hours per year). Some occupations, for instance teachers, typically work a different schedule. Only annual wages are reported for these occupations. In the wage tables, these are printed in **bold** type. The table below shows the wage ranges used in the 2009 survey.

Range	Hourly Wage	Annual Wage
A	Under \$9.25	Under \$19,240
В	\$9.25 to \$11.49	\$19,240 to \$23,919
С	\$11.50 to \$14.49	\$23,920 to \$30,159
D	\$14.50 to \$18.24	\$30,160 to \$37,959
E	\$18.25 to \$22.74	\$37,960 to \$47,319
F	\$22.75 to \$28.74	\$47,320 to \$59,799
G	\$28.75 to \$35.99	\$59,800 to \$74,879
Н	\$36.00 to \$45.24	\$74,880 to \$94,119
I	\$45.25 to \$56.99	\$94,120 to \$118,559
J	\$57.00 to \$71.49	\$118,560 to \$148,719
K	\$71.50 to \$89.99	\$148,720 to \$187,199
L	\$90.00 and over	\$187,200 and over

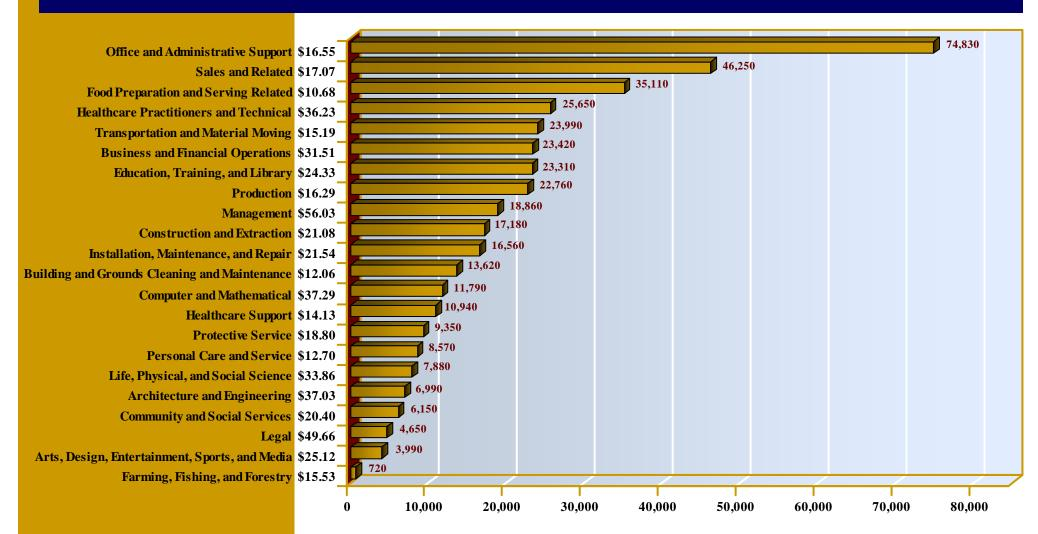
Wages include base rate, cost-of-living allowances, hazardous duty pay, incentive pay (including commissions, piece rates, and production bonuses), tips, longevity pay, on-call pay, and portal-to-portal pay. Not included are back pay, overtime pay, severance pay, shift differentials, premium pay for holidays or weekends, meal and lodging allowances, uniform allowances, non-production bonuses, profit sharing distributions, or stock bonuses.

Although a wide variety of statistics are estimated from the raw data, we publish only five: the employment level (EMPL) for all employers in the area (state or county), including those not in the survey; the mean (average) wage (MEAN); the median wage (MEDIAN), which half the workers in an occupation make less than, and the other half more than; and entry-level (ENTRY) and experienced (EXP) wage rates. NA in the employment field means that the employment estimate does not meet publishability standards, but the wage estimates do. N/A in one of the wage fields signifies that a large portion of the responses are in the highest, unbounded wage category and a valid wage estimate is not possible. When all the wage estimates for an occupation do not meet standards, no estimates for the occupation are published.

To determine entry and experienced wage rates, an occupation's wage distribution is divided into thirds. The mean of the lowest third is the entry-level wage rate. The mean of the highest two-thirds is the experienced wage rate. It is important to note that employers are not requested to supply information on their workers' amount of experience.

# Statewide

#### Standard Occupational Classification Major Groups Employment Levels and Mean Wage



**Figure 1** - Employment distribution and mean hourly wage for Standard Occupational Classification (SOC) major occupational groups

CODE	OCCUPATIONAL TITLES	Empl	(\$)Mean	(\$)Entry	(\$)Exp	(\$)Median
00-0000	Total all occupations	412,570	22.24	9.87	28.42	17.16
<u>11-0000</u>	Management Occupations	18,860	56.03	30.75	68.67	50.27
11-1011	Chief Executives	410	96.86	N/A	N/A	N/A
11-1021	General and Operations Managers	4,390	62.71	33.14	77.49	53.37
11-2011	Advertising and Promotions Managers	100	45.28	22.17	56.84	44.95
11-2021	Marketing Managers	890	62.76	37.82	75.24	60.00
11-2022	Sales Managers	670	64.63	35.77	79.06	61.12
11-2031	Public Relations Managers	170	60.35	35.86	72.59	56.92
11-3011	Administrative Services Managers	790	44.20	31.19	50.70	42.26
11-3021	Computer and Information Systems Managers	1,530	62.29	43.51	71.68	60.80
11-3031	Financial Managers	2,250	63.37	38.31	75.90	56.64
11-3041	Compensation and Benefits Managers	210	50.39	34.38	58.39	40.45
11-3042	Training and Development Managers	110	58.53	40.33	67.63	54.99
11-3049	Human Resources Managers, All Other	170	66.34	41.66	78.68	59.04
11-3051	Industrial Production Managers	440	51.36	31.39	61.35	49.15
11-3061	Purchasing Managers	150	51.66	34.29	60.34	49.83
11-3071	Transportation, Storage, and Distribution Managers	450	51.30	29.47	62.21	49.35
11-9021	Construction Managers	790	48.46	29.83	57.78	42.93
11-9031	Education Administrators, Preschool and Child Care Center/Program	300	20.83	14.26	24.12	17.61
11-9032	Education Administrators, Elementary and Secondary School	620	103,632	83,357	113,770	105,726
11-9033	Education Administrators, Postsecondary	370	43.00	26.33	51.34	36.44
11-9039	Education Administrators, All Other	60	27.62	17.59	32.63	23.19
11-9041	Engineering Managers	360	60.27	44.85	67.97	56.52
11-9051	Food Service Managers	350	33.52	23.56	38.50	33.51
11-9061	Funeral Directors	90	36.47	21.94	43.73	31.09
11-9071	Gaming Managers	10	33.68	24.37	38.34	32.87
11-9081	Lodging Managers	110	32.51	24.45	36.55	30.01
11-9111	Medical and Health Services Managers	1,020	42.98	29.92	49.51	39.94
11-9121	Natural Sciences Managers	370	73.65	47.81	86.57	68.86
11-9131	Postmasters and Mail Superintendents	50	33.45	25.79	37.28	35.34
11-9141	Property, Real Estate, and Community Association Managers	320	40.64	20.75	50.58	36.09
11-9151	Social and Community Service Managers	650	30.56	23.38	34.14	28.96
11-9199	Managers, All Other	540	56.18	35.61	66.46	52.83

CODE	OCCUPATIONAL TITLES	Empl	(\$)Mean	(\$)Entry	(\$)Exp	(\$)Median
13-0000	Business and Financial Operations Occupations	23,420	31.51	18.70	37.92	28.55
13-1022	Wholesale and Retail Buyers, Except Farm Products	240	23.74	13.72	28.74	18.81
13-1023	Purchasing Agents, Except Wholesale, Retail, and Farm Products	830	30.32	20.40	35.29	28.81
13-1031	Claims Adjusters, Examiners, and Investigators	890	26.34	18.64	30.19	24.61
13-1032	Insurance Appraisers, Auto Damage	NA	29.79	24.97	32.20	30.28
13-1041	Compliance Officers, Except Ag., Const., Health and Safety, and Trans.	880	26.15	16.93	30.75	23.98
13-1051	Cost Estimators	660	29.52	18.04	35.26	27.39
13-1061	Emergency Management Specialists	20	31.29	23.98	34.94	30.52
13-1071	Employment, Recruitment, and Placement Specialists	750	28.08	17.35	33.44	24.24
13-1072	Compensation, Benefits, and Job Analysis Specialists	420	30.80	20.77	35.81	29.12
13-1073	Training and Development Specialists	880	29.46	19.31	34.53	28.37
13-1079	Human Resources, Training, and Labor Relations Specialists, All Other	670	29.24	20.52	33.60	27.31
13-1081	Logisticians	500	37.90	26.07	43.81	35.93
13-1111	Management Analysts	2,060	40.68	25.30	48.37	38.62
13-1121	Meeting and Convention Planners	170	23.13	16.44	26.48	22.02
13-1199	Business Operations Specialists, All Other	1,380	29.34	16.40	35.81	28.42
13-2011	Accountants and Auditors	4,870	33.15	19.95	39.75	29.53
13-2021	Appraisers and Assessors of Real Estate	150	28.14	16.99	33.72	23.95
13-2031	Budget Analysts	140	29.61	21.80	33.52	28.95
13-2041	Credit Analysts	1,520	28.14	17.02	33.70	23.89
13-2051	Financial Analysts	1,930	39.17	25.20	46.16	36.71
13-2052	Personal Financial Advisors	920	35.64	21.89	42.52	30.99
13-2053	Insurance Underwriters	440	28.96	18.97	33.96	26.47
13-2061	Financial Examiners	170	39.04	24.75	46.19	37.06
13-2071	Loan Counselors	180	18.94	16.56	20.12	18.13
13-2072	Loan Officers	860	29.64	16.18	36.37	26.25
13-2081	Tax Examiners, Collectors, and Revenue Agents	200	26.23	17.82	30.43	22.93
13-2082	Tax Preparers	NA	20.61	11.96	24.93	19.69
<u>15-0000</u>	Computer and Mathematical Occupations	11,790	37.29	22.66	44.61	36.20
15-1011	Computer and Information Scientists, Research	80	40.07	30.28	44.96	39.29
15-1021	Computer Programmers	1,360	35.84	23.26	42.14	34.99
15-1031	Computer Software Engineers, Applications	1,330	43.54	33.68	48.47	43.44
15-1032	Computer Software Engineers, Systems Software	1,050	45.09	34.72	50.28	43.90

CODE	OCCUPATIONAL TITLES	Empl	(\$)Mean	(\$)Entry	(\$)Exp	(\$)Median
15-1041	Computer Support Specialists	1,750	26.27	18.44	30.18	24.57
15-1051	Computer Systems Analysts	3,090	39.93	22.99	48.40	38.09
15-1061	Database Administrators	620	40.17	25.43	47.54	40.89
15-1071	Network and Computer Systems Administrators	1,100	31.49	20.40	37.04	28.63
15-1081	Network Systems and Data Communications Analysts	720	40.44	27.38	46.97	40.05
15-1099	Computer Specialists, All Other	250	32.16	21.01	37.73	32.74
15-2011	Actuaries	140	48.19	31.59	56.49	46.22
15-2031	Operations Research Analysts	210	30.55	20.38	35.63	29.43
15-2041	Statisticians	70	37.88	22.97	45.33	35.54
<u>17-0000</u>	Architecture and Engineering Occupations	6,990	37.03	20.93	45.08	34.49
17-1011	Architects, Except Landscape and Naval	180	38.69	27.30	44.38	39.48
17-1012	Landscape Architects	120	22.84	13.56	27.48	22.13
17-1022	Surveyors	160	29.80	19.21	35.10	25.86
17-2011	Aerospace Engineers	30	32.42	23.93	36.67	31.38
17-2021	Agricultural Engineers	20	54.02	43.38	59.34	57.58
17-2041	Chemical Engineers	520	55.90	39.10	64.31	57.38
17-2051	Civil Engineers	1,010	40.74	27.65	47.29	39.05
17-2061	Computer Hardware Engineers	NA	31.86	22.27	36.66	30.10
17-2071	Electrical Engineers	720	43.94	29.52	51.15	43.52
17-2072	Electronics Engineers, Except Computer	NA	46.60	31.47	54.17	45.60
17-2081	Environmental Engineers	160	37.28	26.11	42.87	33.16
17-2111	Health and Safety Engineers, Except Mining	70	39.78	27.92	45.71	40.46
17-2112	Industrial Engineers	630	41.09	30.09	46.59	40.77
17-2141	Mechanical Engineers	470	40.37	26.62	47.25	37.23
17-2199	Engineers, All Other	NA	45.30	30.43	52.73	46.11
17-3011	Architectural and Civil Drafters	450	23.36	16.00	27.04	22.89
17-3012	Electrical and Electronics Drafters	120	29.16	19.43	34.02	31.82
17-3013	Mechanical Drafters	220	28.56	17.09	34.29	26.43
17-3019	Drafters, All Other	20	24.11	16.36	27.98	23.58
17-3022	Civil Engineering Technicians	400	19.94	14.82	22.51	19.74
17-3023	Electrical and Electronic Engineering Technicians	460	24.44	12.35	30.48	26.89
17-3025	Environmental Engineering Technicians	50	21.12	14.30	24.53	20.24

CODE	OCCUPATIONAL TITLES	Empl	(\$)Mean	(\$)Entry	(\$)Exp	(\$)Median
17-3026	Industrial Engineering Technicians	170	22.37	15.78	25.66	22.24
17-3027	Mechanical Engineering Technicians	140	28.37	21.48	31.81	28.79
17-3029	Engineering Technicians, Except Drafters, All Other	NA	26.33	17.12	30.94	27.85
17-3031	Surveying and Mapping Technicians	110	18.79	14.17	21.10	17.47
<u>19-0000</u>	Life, Physical, and Social Science Occupations	7,880	33.86	19.58	41.00	31.03
19-1012	Food Scientists and Technologists	NA	28.04	18.10	33.01	25.05
19-1013	Soil and Plant Scientists	80	27.03	20.98	30.06	26.88
19-1021	Biochemists and Biophysicists	170	45.21	24.04	55.79	35.49
19-1022	Microbiologists	130	31.44	20.37	36.98	28.49
19-1023	Zoologists and Wildlife Biologists	10	40.13	31.67	44.35	37.55
19-1029	Biological Scientists, All Other	60	25.28	16.04	29.90	23.87
19-1031	Conservation Scientists	20	28.95	20.73	33.05	26.26
19-1042	Medical Scientists, Except Epidemiologists	NA	41.78	27.64	48.85	40.01
19-2012	Physicists	40	38.41	19.50	47.86	28.73
19-2031	Chemists	1,970	42.48	27.90	49.77	38.42
19-2032	Materials Scientists	70	40.59	21.97	49.90	40.54
19-2041	Environmental Scientists and Specialists, Including Health	350	28.88	21.55	32.55	27.53
19-2042	Geoscientists, Except Hydrologists and Geographers	50	34.84	20.65	41.93	27.49
19-2043	Hydrologists	30	32.07	23.04	36.59	28.93
19-2099	Physical Scientists, All Other	NA	45.14	41.08	47.17	46.78
19-3011	Economists	70	37.00	28.11	41.45	36.28
19-3021	Market Research Analysts	1,550	35.35	20.85	42.60	33.80
19-3031	Clinical, Counseling, and School Psychologists	310	37.13	22.65	44.37	34.56
19-3051	Urban and Regional Planners	200	29.04	21.86	32.63	28.55
19-3093	Historians	40	26.23	19.11	29.79	25.39
19-3099	Social Scientists and Related Workers, All Other	90	32.02	25.22	35.42	31.03
19-4011	Agricultural and Food Science Technicians	NA	17.28	13.25	19.30	18.10
19-4021	Biological Technicians	270	19.80	13.17	23.11	20.77
19-4031	Chemical Technicians	890	25.96	18.65	29.61	27.53
19-4061	Social Science Research Assistants	330	14.80	13.96	15.22	14.50
19-4091	Environmental Science and Protection Technicians, Including Health	100	17.62	13.45	19.71	17.09
19-4099	Life, Physical, and Social Science Technicians, All Other	250	25.84	20.52	28.50	24.92

CODE	OCCUPATIONAL TITLES	Empl	(\$)Mean	(\$)Entry	(\$)Exp	(\$)Median
21-0000	Community and Social Services Occupations	6,150	20.40	13.71	23.74	19.57
21-1011	Substance Abuse and Behavioral Disorder Counselors	130	17.22	13.05	19.30	16.61
21-1012	Educational, Vocational, and School Counselors	870	26.16	17.52	30.49	25.56
21-1013	Marriage and Family Therapists	210	24.96	23.03	25.93	25.42
21-1014	Mental Health Counselors	120	22.70	17.45	25.33	22.24
21-1019	Counselors, All Other	50	18.53	11.67	21.96	16.62
21-1022	Medical and Public Health Social Workers	410	23.42	18.31	25.98	22.70
21-1023	Mental Health and Substance Abuse Social Workers	620	20.37	15.22	22.94	19.27
21-1029	Social Workers, All Other	80	27.51	20.16	31.19	28.88
21-1091	Health Educators	100	24.22	16.03	28.32	22.40
21-1092	Probation Officers and Correctional Treatment Specialists	620	22.36	16.64	25.22	22.30
21-1099	Community and Social Service Specialists, All Other	320	17.43	11.96	20.16	16.23
21-2011	Clergy	NA	23.11	17.23	26.04	21.24
<u>23-0000</u>	<u>Legal Occupations</u>	4,650	49.66	18.82	65.08	38.01
23-1011	Lawyers	2,370	73.22	40.91	89.37	69.46
23-1021	Administrative Law Judges, Adjudicators, and Hearing Officers	70	30.09	17.37	36.44	22.81
23-1022	Arbitrators, Mediators, and Conciliators	40	21.60	15.26	24.77	21.25
23-1023	Judges, Magistrate Judges, and Magistrates	130	63.33	39.15	75.42	45.33
23-2011	Paralegals and Legal Assistants	1,180	25.20	17.75	28.92	23.89
23-2092	Law Clerks	640	18.13	13.77	20.31	17.37
23-2093	Title Examiners, Abstractors, and Searchers	40	17.03	11.41	19.83	14.88
23-2099	Legal Support Workers, All Other	120	22.87	16.45	26.08	21.78
<u>25-0000</u>	Education, Training, and Library Occupations	23,310	24.33	13.04	29.97	22.29
25-1011	Business Teachers, Postsecondary	270	96,473	54,456	117,481	86,199
25-1066	Psychology Teachers, Postsecondary	100	87,658	50,647	106,163	74,020
25-1067	Sociology Teachers, Postsecondary	80	78,961	45,741	95,571	67,587
25-1071	Health Specialties Teachers, Postsecondary	120	69,298	41,677	83,108	70,020
25-1123	English Language and Literature Teachers, Postsecondary	270	74,034	45,248	88,427	68,291
25-1194	Vocational Education Teachers, Postsecondary	380	21.39	17.41	23.39	20.40
25-2011	Preschool Teachers, Except Special Education	1,800	11.51	8.62	12.95	10.85
25-2012	Kindergarten Teachers, Except Special Education	570	50,665	36,847	57,574	47,554
25-2021	Elementary School Teachers, Except Special Education	3,670	50,480	34,225	58,607	48,586

CODE	OCCUPATIONAL TITLES	Empl	(\$)Mean	(\$)Entry	(\$)Exp	(\$)Median
25-2022	Middle School Teachers, Except Special and Vocational Education	2,700	54,588	39,337	62,213	52,137
25-2031	Secondary School Teachers, Except Special and Vocational Education	2,350	57,716	41,646	65,751	56,521
25-2041	Special Education Teachers, Preschool, Kindergarten, and Elem. School	1,690	48,607	35,541	55,140	44,856
25-2042	Special Education Teachers, Middle School	490	54,105	40,127	61,093	50,957
25-2043	Special Education Teachers, Secondary School	290	57,369	42,909	64,599	56,110
25-3011	Adult Literacy, Remedial Education, and GED Teachers and Instructors	240	26.49	18.79	30.34	25.73
25-3021	Self-Enrichment Education Teachers	380	18.30	11.28	21.81	14.34
25-3099	Teachers and Instructors, All Other	1,480	38,655	22,099	46,932	32,939
25-4012	Curators	60	24.81	18.22	28.10	23.25
25-4013	Museum Technicians and Conservators	80	17.10	11.81	19.75	16.17
25-4021	Librarians	480	28.27	18.33	33.24	27.83
25-4031	Library Technicians	310	17.59	12.23	20.27	17.49
25-9011	Audio-Visual Collections Specialists	20	16.79	9.53	20.42	16.90
25-9031	Instructional Coordinators	400	27.89	19.18	32.25	26.69
25-9041	Teacher Assistants	1,780	25,794	17,486	29,948	23,116
25-9099	Education, Training, and Library Workers, All Other	100	21.34	14.36	24.83	19.51
<u>27-0000</u>	Arts, Design, Entertainment, Sports, and Media Occupations	3,990	25.12	11.62	31.88	20.55
27-1011	Art Directors	50	37.70	26.86	43.13	34.69
27-1013	Fine Artists, Including Painters, Sculptors, and Illustrators	NA	64.08	41.69	75.27	74.79
27-1014	Multi-Media Artists and Animators	NA	21.58	16.46	24.15	19.23
27-1023	Floral Designers	120	12.48	9.92	13.77	11.79
27-1024	Graphic Designers	480	23.28	14.92	27.45	22.92
27-1025	Interior Designers	140	20.99	9.08	26.94	17.84
27-1026	Merchandise Displayers and Window Trimmers	280	12.94	10.03	14.40	12.93
27-1027	Set and Exhibit Designers	20	26.69	17.96	31.06	26.04
27-1029	Designers, All Other	30	13.47	8.98	15.72	10.31
27-2012	Producers and Directors	NA	24.85	16.91	28.83	22.20
27-2022	Coaches and Scouts	400	40,011	19,783	50,124	30,300
27-2032	Choreographers	90	13.56	9.20	15.75	13.19
27-3011	Radio and Television Announcers	50	15.20	9.91	17.85	12.02
27-3012	Public Address System and Other Announcers	60	13.51	8.58	15.97	13.58
27-3022	Reporters and Correspondents	90	20.62	12.00	24.94	17.08
27-3031	Public Relations Specialists	730	28.48	18.83	33.30	25.11

CODE	OCCUPATIONAL TITLES	Empl	(\$)Mean	(\$)Entry	(\$)Exp	(\$)Median
27-3041	Editors	190	29.59	20.70	34.03	27.19
27-3042	Technical Writers	120	28.34	20.89	32.06	28.07
27-3043	Writers and Authors	110	27.31	16.35	32.79	24.49
27-3091	Interpreters and Translators	NA	13.09	8.56	15.36	10.60
27-3099	Media and Communication Workers, All Other	NA	17.58	10.77	20.98	15.10
27-4011	Audio and Video Equipment Technicians	130	22.01	15.03	25.49	20.60
27-4012	Broadcast Technicians	60	23.94	14.29	28.76	26.35
27-4014	Sound Engineering Technicians	NA	23.62	9.61	30.62	24.17
27-4021	Photographers	130	16.16	8.75	19.86	14.42
27-4031	Camera Operators, Television, Video, and Motion Picture	NA	21.11	9.72	26.80	19.56
27-4032	Film and Video Editors	20	18.79	14.01	21.18	18.68
27-4099	Media and Communication Equipment Workers, All Other	NA	34.75	28.01	38.13	35.21
<u>29-0000</u>	Healthcare Practitioners and Technical Occupations	25,650	36.23	19.22	44.74	31.18
29-1011	Chiropractors	110	53.46	26.85	66.76	38.09
29-1021	Dentists, General	350	95.56	N/A	N/A	N/A
29-1031	Dietitians and Nutritionists	260	26.53	20.85	29.36	27.21
29-1041	Optometrists	110	35.71	31.42	37.85	35.05
29-1051	Pharmacists	730	53.08	46.03	56.60	53.95
29-1061	Anesthesiologists	180	105.48	N/A	N/A	N/A
29-1062	Family and General Practitioners	370	73.33	53.87	83.06	66.72
29-1063	Internists, General	230	86.93	55.48	102.66	N/A
29-1064	Obstetricians and Gynecologists	70	86.76	42.29	109.00	N/A
29-1065	Pediatricians, General	80	57.99	39.25	67.36	55.28
29-1066	Psychiatrists	90	77.72	35.48	98.84	78.83
29-1067	Surgeons	300	101.93	N/A	N/A	N/A
29-1069	Physicians and Surgeons, All Other	1,220	72.40	19.40	98.90	N/A
29-1071	Physician Assistants	280	43.63	35.70	47.60	43.24
29-1081	Podiatrists	80	57.70	35.81	68.65	41.33
29-1111	Registered Nurses	10,220	34.02	26.92	37.57	33.44
29-1121	Audiologists	30	31.09	23.02	35.12	31.16
29-1122	Occupational Therapists	310	32.94	22.49	38.16	32.17
29-1123	Physical Therapists	600	39.64	30.16	44.38	37.52
29-1125	Recreational Therapists	90	19.21	15.60	21.01	18.34

CODE	OCCUPATIONAL TITLES	Empl	(\$)Mean	(\$)Entry	(\$)Exp	(\$)Median
29-1126	Respiratory Therapists	520	28.51	24.72	30.40	28.53
29-1127	Speech-Language Pathologists	370	36.84	26.93	41.79	36.84
29-1129	Therapists, All Other	50	24.48	17.32	28.07	24.40
29-1131	Veterinarians	170	47.73	33.44	54.88	43.77
29-1199	Health Diagnosing and Treating Practitioners, All Other	10	31.33	25.11	34.44	32.68
29-2011	Medical and Clinical Laboratory Technologists	410	28.41	23.75	30.74	28.71
29-2012	Medical and Clinical Laboratory Technicians	280	19.93	12.73	23.52	20.91
29-2021	Dental Hygienists	550	34.00	27.02	37.49	35.84
29-2031	Cardiovascular Technologists and Technicians	150	27.78	17.83	32.75	28.86
29-2032	Diagnostic Medical Sonographers	220	29.70	22.05	33.52	31.26
29-2033	Nuclear Medicine Technologists	90	33.17	28.51	35.50	32.42
29-2034	Radiologic Technologists and Technicians	910	28.59	21.38	32.19	28.26
29-2041	Emergency Medical Technicians and Paramedics	760	18.02	12.45	20.80	16.09
29-2051	Dietetic Technicians	150	13.05	9.76	14.70	12.28
29-2052	Pharmacy Technicians	1,190	13.72	9.19	15.98	12.88
29-2053	Psychiatric Technicians	NA	15.10	10.64	17.33	15.91
29-2055	Surgical Technologists	270	19.54	15.70	21.46	19.86
29-2056	Veterinary Technologists and Technicians	220	15.02	10.84	17.12	14.74
29-2061	Licensed Practical and Licensed Vocational Nurses	2,360	22.70	18.21	24.94	22.89
29-2071	Medical Records and Health Information Technicians	410	15.30	10.85	17.53	14.30
29-2081	Opticians, Dispensing	180	17.50	11.86	20.32	18.05
29-2099	Health Technologists and Technicians, All Other	150	20.91	13.18	24.78	17.76
29-9011	Occupational Health and Safety Specialists	280	28.07	19.13	32.55	24.94
29-9012	Occupational Health and Safety Technicians	10	17.82	14.07	19.69	16.43
29-9091	Athletic Trainers	20	45,843	37,078	50,225	48,062
29-9099	Healthcare Practitioners and Technical Workers, All Other	60	29.03	15.37	35.86	24.06
31-0000	Healthcare Support Occupations	10,940	14.13	10.60	15.90	13.51
31-1011	Home Health Aides	2,030	12.08	9.87	13.18	11.82
31-1012	Nursing Aides, Orderlies, and Attendants	5,370	13.41	10.89	14.67	13.37
31-1013	Psychiatric Aides	NA	13.48	10.90	14.77	13.55
31-2011	Occupational Therapist Assistants	80	26.65	21.76	29.10	27.51
31-2012	Occupational Therapist Aides	30	12.37	10.52	13.30	12.57
31-2021	Physical Therapist Assistants	180	25.52	20.24	28.16	24.55
31-2022	Physical Therapist Aides	200	12.34	9.25	13.88	11.69
	,					

CODE	OCCUPATIONAL TITLES	Empl	(\$)Mean	(\$)Entry	(\$)Exp	(\$)Median
31-9011	Massage Therapists	140	23.99	11.36	30.30	19.91
31-9091	Dental Assistants	710	18.02	12.83	20.61	17.64
31-9092	Medical Assistants	1,060	14.69	11.86	16.10	14.47
31-9093	Medical Equipment Preparers	190	15.63	11.27	17.82	15.62
31-9094	Medical Transcriptionists	210	16.75	13.59	18.33	16.73
31-9095	Pharmacy Aides	30	9.87	8.50	10.56	9.58
31-9096	Veterinary Assistants and Laboratory Animal Caretakers	270	11.48	8.74	12.85	10.91
31-9099	Healthcare Support Workers, All Other	270	16.86	12.95	18.82	17.12
33-0000	Protective Service Occupations	9,350	18.80	10.57	22.92	16.75
33-1012	First-Line Supervisors/Managers of Police and Detectives	270	41.03	30.33	46.38	41.88
33-1099	First-Line Supervisors/Managers, Protective Service Workers, All Other	260	20.94	15.13	23.84	20.65
33-2011	Fire Fighters	340	24.66	16.45	28.76	26.12
33-2021	Fire Inspectors and Investigators	90	22.80	17.13	25.64	21.52
33-3021	Detectives and Criminal Investigators	130	37.48	29.03	41.71	38.41
33-3041	Parking Enforcement Workers	40	15.75	11.12	18.06	16.82
33-3051	Police and Sheriff's Patrol Officers	1,650	27.26	19.36	31.21	26.99
33-9011	Animal Control Workers	80	16.39	13.83	17.67	15.48
33-9021	Private Detectives and Investigators	40	28.57	18.42	33.65	27.62
33-9031	Gaming Surveillance Officers and Gaming Investigators	50	14.07	11.81	15.20	13.67
33-9032	Security Guards	3,440	12.15	9.52	13.47	11.66
33-9091	Crossing Guards	400	13.83	10.06	15.71	14.36
33-9099	Protective Service Workers, All Other	NA	13.28	8.50	15.67	11.12
<u>35-0000</u>	Food Preparation and Serving-Related Occupations	35,110	10.68	7.96	12.04	9.38
35-1011	Chefs and Head Cooks	160	25.02	16.77	29.14	23.22
35-1012	First-Line Supervisors/Managers of Food Preparation and Serving Workers	2,760	16.66	11.53	19.23	15.73
35-2011	Cooks, Fast Food	850	9.55	7.81	10.41	8.48
35-2012	Cooks, Institution and Cafeteria	1,610	13.53	11.02	14.79	13.44
35-2014	Cooks, Restaurant	3,580	11.97	8.98	13.47	11.31
35-2015	Cooks, Short Order	280	9.96	8.02	10.93	9.56
35-2021	Food Preparation Workers	2,000	9.95	7.95	10.95	9.31
35-3011	Bartenders	1,710	11.15	8.09	12.68	9.93
35-3021	Combined Food Preparation and Serving Workers, Including Fast Food	8,230	8.47	7.74	8.83	8.00

CODE	OCCUPATIONAL TITLES	Empl	(\$)Mean	(\$)Entry	(\$)Exp	(\$)Median
35-3022	Counter Attendants, Cafeteria, Food Concession, and Coffee Shop	2,240	10.75	8.09	12.08	9.64
35-3022	Waiters and Waitresses	7,130	10.73	8.12	11.66	9.89
35-3041	Food Servers, Nonrestaurant	490	10.57	8.36	11.67	9.87
35-9011	Dining Room and Cafeteria Attendants and Bartender Helpers	880	8.82	7.57	9.45	8.47
35-9021	Dishwashers	1,690	9.09	8.11	9.58	8.88
35-9031	Hosts and Hostesses, Restaurant, Lounge, and Coffee Shop	1,440	8.94	7.80	9.51	8.59
35-9099	Food Preparation and Serving Related Workers, All Other	60	11.90	9.29	13.20	12.26
	,					
37-0000	Building and Grounds Cleaning and Maintenance Occupations	13,620	12.06	8.31	13.94	10.81
37-1011	First-Line Supervisors/Managers of Housekeeping and Janitorial Workers	460	17.35	12.24	19.90	15.95
37-1012	First-Line Supervisors/Managers of Landscaping and Lawn Service Workers	260	25.53	17.71	29.45	25.50
37-2011	Janitors and Cleaners, Except Maids and Housekeeping Cleaners	7,780	11.50	8.20	13.16	10.39
37-2012	Maids and Housekeeping Cleaners	2,000	9.63	8.32	10.29	9.28
37-2019	Building Cleaning Workers, All Other	NA	23.00	12.94	28.03	21.72
37-2021	Pest Control Workers	180	16.01	11.50	18.27	15.28
37-3011	Landscaping and Groundskeeping Workers	2,670	12.21	8.91	13.87	11.77
37-3012	Pesticide Handlers, Sprayers, and Applicators, Vegetation	150	17.33	12.49	19.74	17.19
37-3013	Tree Trimmers and Pruners	NA	23.05	17.77	25.70	22.84
<u>39-0000</u>	Personal Care and Service Occupations	8,570	12.70	8.34	14.87	10.81
39-1012	Slot Key Persons	20	20.19	16.56	22.01	19.18
39-1021	First-Line Supervisors/Managers of Personal Service Workers	440	18.59	11.88	21.95	17.26
39-2011	Animal Trainers	90	18.02	11.69	21.19	17.66
39-2021	Nonfarm Animal Caretakers	550	11.77	8.23	13.55	9.39
39-3012	Gaming and Sports Book Writers and Runners	140	16.24	10.17	19.27	17.35
39-3021	Motion Picture Projectionists	10	10.08	8.21	11.01	9.52
39-3031	Ushers, Lobby Attendants, and Ticket Takers	230	9.24	8.09	9.82	8.64
39-3091	Amusement and Recreation Attendants	570	9.33	7.77	10.11	8.68
39-3093	Locker Room, Coatroom, and Dressing Room Attendants	20	9.69	8.06	10.51	9.16
39-4011	Embalmers	NA	22.43	12.21	27.55	18.00
39-4021	Funeral Attendants	130	14.77	10.23	17.04	14.36
39-5011	Barbers	NA	16.09	10.57	18.85	14.45
39-5012	Hairdressers, Hairstylists, and Cosmetologists	1,290	16.23	9.73	19.49	14.76
39-5092	Manicurists and Pedicurists	60	11.72	8.48	13.35	12.23
39-5093	Shampooers	390	8.53	7.64	8.97	8.31
39-5094	Skin Care Specialists	100	16.87	9.58	20.52	16.23

CODE	OCCUPATIONAL TITLES	Empl	(\$)Mean	(\$)Entry	(\$)Exp	(\$)Median
00 0044		00	40.00	0.40	45.40	40.75
39-6011	Baggage Porters and Bellhops	20	12.96	8.49	15.19	
39-6021	Tour Guides and Escorts	190	11.75	8.87	13.19	
39-6032	Transportation Attendants, Except Flight Attendants and Baggage Porters	30	11.42	8.70	12.77	
39-9011	Child Care Workers	1,420	9.61	8.09	10.37	
39-9021	Personal and Home Care Aides	340	9.88	8.55	10.54	
39-9031	Fitness Trainers and Aerobics Instructors	1,130	13.04	8.86	15.13	
39-9032	Recreation Workers	770	12.10	8.70	13.80	
39-9099	Personal Care and Service Workers, All Other	NA	11.34	8.93	12.54	11.20
41-0000	Sales and Related Occupations	46,250	17.07	8.15	21.54	11.60
41-1011	First-Line Supervisors/Managers of Retail Sales Workers	3,820	20.14	13.62	23.40	
41-1012	First-Line Supervisors/Managers of Non-Retail Sales Workers	580	36.79	20.79	44.79	
41-2011	Cashiers	12,040	9.49	8.00	10.23	
41-2012	Gaming Change Persons and Booth Cashiers	130	10.42	8.13	11.57	
41-2021	Counter and Rental Clerks	1,460	12.32	7.93	14.51	10.64
41-2022	Parts Salespersons	710	13.67	8.59	16.21	12.19
41-2031	Retail Salespersons	15,970	11.73	8.09	13.55	
41-3011	Advertising Sales Agents	220	23.93	11.72	30.04	
41-3021	Insurance Sales Agents	1,050	27.74	15.92	33.65	
41-3031	Securities, Commodities, and Financial Services Sales Agents	1,460	45.42	19.64	58.30	
41-3041	Travel Agents	160	15.64	11.40	17.75	
41-3099	Sales Representatives, Services, All Other	2,160	28.01	16.34	33.85	
41-4011	Sales Reps., Wholesale and Manuf., Technical and Scientific Products	1,600	40.94	25.55	48.64	
41-4012	Sales Reps., Wholesale and Manuf., Except Tech. and Scientific Products	2,580	31.37	17.35	38.39	27.15
41-9011	Demonstrators and Product Promoters	310	12.98	8.20	15.38	
41-9021	Real Estate Brokers	80	32.01	14.76	40.63	22.30
41-9022	Real Estate Sales Agents	790	28.44	15.08	35.12	21.25
41-9031	Sales Engineers	180	41.32	27.23	48.36	43.74
41-9041	Telemarketers	650	13.65	10.10	15.43	
41-9091	Door-to-Door Sales Workers, News and Street Vendors, and Related Workers	160	9.91	8.16	10.78	9.29
41-9099	Sales and Related Workers, All Other	150	25.19	13.04	31.26	24.46
<u>43-0000</u>	Office and Administrative Support Occupations	74,830	16.55	10.46	19.60	
43-1011	First-Line Supervisors/Managers of Office and Administrative Support Workers	4,440	25.34	16.88	29.56	
43-2011	Switchboard Operators, Including Answering Service	430	12.39	9.64	13.77	
43-3011	Bill and Account Collectors	2,490	16.15	12.66	17.89	15.44

CODE	OCCUPATIONAL TITLES	Empl	(\$)Mean	(\$)Entry	(\$)Exp	(\$)Median
43-3021	Billing and Posting Clerks and Machine Operators	2,020	16.78	12.45	18.94	16.60
43-3031	Bookkeeping, Accounting, and Auditing Clerks	5,870	17.30	12.41	19.74	16.86
43-3051	Payroll and Timekeeping Clerks	370	18.08	13.60	20.32	18.38
43-3061	Procurement Clerks	230	16.74	11.35	19.44	17.25
43-3071	Tellers	1,840	12.07	10.18	13.02	11.75
43-4011	Brokerage Clerks	160	21.80	14.97	25.22	21.00
43-4021	Correspondence Clerks	90	16.34	12.93	18.04	16.46
43-4031	Court, Municipal, and License Clerks	260	15.69	12.41	17.33	15.42
43-4041	Credit Authorizers, Checkers, and Clerks	700	18.22	14.71	19.98	17.96
43-4051	Customer Service Representatives	9,090	17.87	11.56	21.02	16.18
43-4071	File Clerks	730	12.87	9.53	14.55	12.38
43-4081	Hotel, Motel, and Resort Desk Clerks	640	10.55	8.48	11.58	10.25
43-4111	Interviewers, Except Eligibility and Loan	510	15.61	12.38	17.22	15.77
43-4121	Library Assistants, Clerical	310	10.12	8.15	11.11	9.07
43-4131	Loan Interviewers and Clerks	1,090	18.66	13.00	21.49	18.25
43-4141	New Accounts Clerks	450	16.09	13.22	17.53	16.18
43-4151	Order Clerks	820	18.05	11.13	21.51	19.26
43-4161	Human Resources Assistants, Except Payroll and Timekeeping	420	17.43	13.65	19.33	17.33
43-4171	Receptionists and Information Clerks	3,340	11.92	9.07	13.35	11.60
43-4181	Reservation and Transportation Ticket Agents and Travel Clerks	100	11.51	9.03	12.75	9.71
43-4199	Information and Record Clerks, All Other	330	18.91	14.61	21.06	18.91
43-5021	Couriers and Messengers	300	12.92	9.45	14.65	11.60
43-5031	Police, Fire, and Ambulance Dispatchers	200	18.43	13.88	20.70	17.51
43-5032	Dispatchers, Except Police, Fire, and Ambulance	820	20.83	12.59	24.95	20.24
43-5041	Meter Readers, Utilities	170	21.03	16.28	23.41	21.36
43-5051	Postal Service Clerks	230	24.81	23.17	25.63	25.26
43-5052	Postal Service Mail Carriers	1,070	23.20	19.04	25.29	24.75
43-5053	Postal Service Mail Sorters, Processors, and Processing Machine Operators	480	24.14	21.78	25.32	25.25
43-5061	Production, Planning, and Expediting Clerks	590	20.91	12.90	24.91	21.12
43-5071	Shipping, Receiving, and Traffic Clerks	1,990	14.73	9.40	17.40	13.77
43-5081	Stock Clerks and Order Fillers	5,400	11.29	8.30	12.79	10.41
43-5111	Weighers, Measurers, Checkers, and Samplers, Recordkeeping	160	14.36	9.62	16.72	13.16
43-6011	Executive Secretaries and Administrative Assistants	3,350	22.86	16.88	25.85	22.61
43-6012	Legal Secretaries	1,200	22.53	15.65	25.97	22.95
43-6013	Medical Secretaries	3,200	15.33	11.30	17.34	14.87
43-6014	Secretaries, Except Legal, Medical, and Executive	5,670	16.12	11.90	18.23	15.75

CODE	OCCUPATIONAL TITLES	Empl	(\$)Mean	(\$)Entry	(\$)Exp	(\$)Median
43-9011	Computer Operators	350	18.30	13.52	20.69	17.80
43-9021	Data Entry Keyers	1,100	12.80	9.46	14.48	12.62
43-9022	Word Processors and Typists	300	16.73	12.32	18.93	15.76
43-9031	Desktop Publishers	40	19.66	13.62	22.68	18.41
43-9041	Insurance Claims and Policy Processing Clerks	810	18.11	13.82	20.26	17.71
43-9051	Mail Clerks and Mail Machine Operators, Except Postal Service	430	11.82	8.43	13.51	10.92
43-9061	Office Clerks, General	9,410	13.41	8.92	15.65	12.80
43-9071	Office Machine Operators, Except Computer	170	12.75	8.22	15.02	12.99
43-9081	Proofreaders and Copy Markers	20	18.41	11.88	21.68	18.53
43-9111	Statistical Assistants	20	21.60	19.14	22.83	22.16
43-9199	Office and Administrative Support Workers, All Other	360	15.88	10.76	18.44	15.49
					_	
45-0000	Farming, Fishing, and Forestry Occupations	720	15.53	10.16	18.22	14.94
45-2092	Farmworkers and Laborers, Crop, Nursery, and Greenhouse	40	12.28	9.64	13.59	11.44
45-2093	Farmworkers, Farm and Ranch Animals	330	13.16	9.76	14.86	12.97
<u>47-0000</u>	Construction and Extraction Occupations	17,180	21.08	13.20	25.03	19.41
47-1011	First-Line Super./Managers of Construction Trades and Extraction Workers	1,970	30.90	21.91	35.39	29.68
47-2021	Brickmasons and Blockmasons	360	22.98	16.14	26.40	22.58
47-2022	Stonemasons	40	22.42	18.33	24.47	22.10
47-2031	Carpenters	2,130	21.50	15.29	24.60	19.78
47-2041	Carpet Installers	70	19.74	15.22	22.01	18.81
47-2042	Floor Layers, Except Carpet, Wood, and Hard Tiles	NA	15.43	11.60	17.34	15.18
47-2044	Tile and Marble Setters	NA	25.29	19.36	28.25	25.30
47-2051	Cement Masons and Concrete Finishers	500	21.11	15.02	24.15	20.94
47-2061	Construction Laborers	2,760	14.65	10.65	16.65	13.89
47-2071	Paving, Surfacing, and Tamping Equipment Operators	250	18.97	13.32	21.80	18.17
47-2073	Operating Engineers and Other Construction Equipment Operators	1,220	20.22	14.17	23.24	18.26
47-2081	Drywall and Ceiling Tile Installers	290	20.86	15.04	23.76	19.66
47-2111	Electricians	1,880	23.05	15.17	26.99	21.76
47-2121	Glaziers	NA	16.46	14.32	17.53	16.46
47-2131	Insulation Workers, Floor, Ceiling, and Wall	100	17.11	13.94	18.69	15.61
47-2132	Insulation Workers, Mechanical	290	20.06	14.40	22.89	19.30
47-2141	Painters, Construction and Maintenance	690	17.48	12.78	19.83	16.78
47-2151	Pipelayers	100	18.88	15.32	20.66	18.10

CODE	OCCUPATIONAL TITLES	Empl	(\$)Mean	(\$)Entry	(\$)Exp	(\$)Median
47-2152	Plumbers, Pipefitters, and Steamfitters	1,610	24.14	16.15	28.14	23.54
47-2161	Plasterers and Stucco Masons	NA	20.22	18.26	21.20	20.47
47-2181	Roofers	230	18.42	12.63	21.31	16.76
47-2211	Sheet Metal Workers	540	21.94	15.08	25.38	21.26
47-2221	Structural Iron and Steel Workers	180	20.32	16.38	22.29	19.45
47-3011	HelpersBrick-, Block-, and Stonemasons, and Tile and Marble Setters	100	13.56	10.25	15.21	13.73
47-3012	HelpersCarpenters	210	12.67	9.56	14.22	12.43
47-3013	HelpersElectricians	250	13.10	10.09	14.60	12.84
47-3015	HelpersPipelayers, Plumbers, Pipefitters, and Steamfitters	150	12.02	9.95	13.05	11.61
47-3019	Helpers, Construction Trades, All Other	NA	12.01	8.78	13.62	11.28
47-4011	Construction and Building Inspectors	370	22.19	16.77	24.90	21.27
47-4041	Hazardous Materials Removal Workers	130	20.41	14.87	23.17	21.10
47-4051	Highway Maintenance Workers	60	14.12	12.89	14.74	14.23
47-4061	Rail-Track Laying and Maintenance Equipment Operators	60	22.68	18.97	24.54	22.35
47-4071	Septic Tank Servicers and Sewer Pipe Cleaners	60	16.01	13.22	17.41	15.98
47-4099	Construction and Related Workers, All Other	20	14.22	11.46	15.61	13.76
47-5021	Earth Drillers, Except Oil and Gas	40	22.18	15.11	25.71	21.12
<u>49-0000</u>	Installation, Maintenance, and Repair Occupations	16,560	21.54	13.17	25.72	20.64
49-1011	First-Line Supervisors/Managers of Mechanics, Installers, and Repairers	1,210	30.61	21.05	35.39	30.09
49-2011	Computer, Automated Teller, and Office Machine Repairers	180	16.58	9.13	20.30	14.13
49-2022	Telecom. Equipment Installers and Repairers, Except Line Installers	300	22.48	13.21	27.11	23.58
49-2091	Avionics Technicians	80	22.55	16.48	25.59	23.21
49-2094	Electrical and Electronics Repairers, Commercial and Industrial Equipment	310	29.25	22.88	32.44	29.75
49-2095	Electrical and Electronics Repairers, Powerhouse, Substation, and Relay	320	32.72	28.61	34.78	33.01
49-2096	Electronic Equipment Installers and Repairers, Motor Vehicles	50	13.79	11.48	14.95	13.96
49-2097	Electronic Home Entertainment Equipment Installers and Repairers	140	13.39	10.88	14.65	12.64
49-2098	Security and Fire Alarm Systems Installers	NA	23.89	16.79	27.44	22.45
49-3011	Aircraft Mechanics and Service Technicians	420	26.72	20.86	29.66	26.46
49-3021	Automotive Body and Related Repairers	370	19.37	12.10	23.01	18.36
49-3023	Automotive Service Technicians and Mechanics	2,070	18.83	12.37	22.05	17.96
49-3031	Bus and Truck Mechanics and Diesel Engine Specialists	410	21.27	14.87	24.47	21.01
49-3041	Farm Equipment Mechanics	80	17.05	13.89	18.63	17.07
49-3042	Mobile Heavy Equipment Mechanics, Except Engines	470	21.19	15.47	24.04	21.29
49-3051	Motorboat Mechanics	100	16.26	13.08	17.85	16.29

CODE	OCCUPATIONAL TITLES	Empl	(\$)Mean	(\$)Entry	(\$)Exp	(\$)Median
49-3052	Motorcycle Mechanics	30	15.91	10.98	18.38	16.62
49-3053	Outdoor Power Equipment and Other Small Engine Mechanics	100	16.83	12.58	18.96	16.84
49-3092	Recreational Vehicle Service Technicians	NA	14.31	11.56	15.68	13.90
49-3093	Tire Repairers and Changers	250	12.74	8.78	14.72	11.05
49-9011	Mechanical Door Repairers	NA	18.33	16.98	19.01	17.90
49-9012	Control and Valve Installers and Repairers, Except Mechanical Door	120	28.19	20.06	32.26	30.68
49-9021	Heating, Air Conditioning, and Refrigeration Mechanics and Installers	1,250	20.85	15.17	23.69	20.23
49-9031	Home Appliance Repairers	70	16.13	10.55	18.92	14.92
49-9041	Industrial Machinery Mechanics	600	25.56	19.10	28.80	25.51
49-9042	Maintenance and Repair Workers, General	3,540	17.68	11.73	20.66	16.74
49-9043	Maintenance Workers, Machinery	70	20.29	14.33	23.27	20.43
49-9044	Millwrights	90	27.26	16.80	32.49	28.33
49-9051	Electrical Power-Line Installers and Repairers	450	28.36	19.99	32.55	29.10
49-9052	Telecommunications Line Installers and Repairers	1,720	26.47	19.36	30.02	28.17
49-9062	Medical Equipment Repairers	120	21.56	16.85	23.91	20.88
49-9069	Precision Instrument and Equipment Repairers, All Other	60	24.80	19.87	27.26	24.08
49-9091	Coin, Vending, and Amusement Machine Servicers and Repairers	230	13.65	9.21	15.87	14.03
49-9094	Locksmiths and Safe Repairers	NA	19.53	10.24	24.18	21.25
49-9095	Manufactured Building and Mobile Home Installers	70	15.65	12.96	17.00	15.11
49-9098	HelpersInstallation, Maintenance, and Repair Workers	440	13.85	9.50	16.02	12.76
49-9099	Installation, Maintenance, and Repair Workers, All Other	350	18.77	11.68	22.32	18.23
<u>51-0000</u>	Production Occupations	22,760	16.29	9.71	19.58	13.24
51-1011	First-Line Supervisors/Managers of Production and Operating Workers	1,500	28.23	18.51	33.08	27.07
51-2022	Electrical and Electronic Equipment Assemblers	390	17.65	12.14	20.41	17.70
51-2041	Structural Metal Fabricators and Fitters	290	18.90	13.20	21.75	17.83
51-2092	Team Assemblers	700	14.21	10.34	16.15	13.10
51-2099	Assemblers and Fabricators, All Other	NA	22.32	10.60	28.17	26.97
51-3011	Bakers	350	12.30	8.67	14.12	11.76
51-3021	Butchers and Meat Cutters	270	16.60	12.23	18.79	16.45
51-3022	Meat, Poultry, and Fish Cutters and Trimmers	4,360	11.01	9.27	11.87	10.99
51-3092	Food Batchmakers	30	12.58	8.69	14.53	11.57
51-3093	Food Cooking Machine Operators and Tenders	90	10.40	8.66	11.28	10.13
51-4011	Computer-Controlled Machine Tool Operators, Metal and Plastic	160	16.22	11.88	18.39	14.95

CODE	OCCUPATIONAL TITLES	Empl	(\$)Mean	(\$)Entry	(\$)Exp	(\$)Median
51-4012	Numerical Tool and Process Control Programmers	20	23.57	16.11	27.30	22.59
51-4021	Extruding and Drawing Machine Operators and Tenders, Metal and Plastic	180	15.55	12.55	17.04	14.89
51-4023	Rolling Machine Setters, Operators, and Tenders, Metal and Plastic	130	17.13	12.87	19.27	17.54
51-4031	Cutting, Punching, and Press Machine Operators, Metal and Plastic	330	15.76	11.49	17.89	15.73
51-4032	Drilling and Boring Machine Tool Operators and Tenders, Metal and Plastic	40	13.89	11.56	15.06	13.27
51-4033	Grinding, Lapping, Polishing, and Buffing Machine Tool Operators, Metal and Plas	10	15.22	11.27	17.20	12.98
51-4041	Machinists	360	20.80	13.39	24.51	21.54
51-4072	Molding, Coremaking, and Casting Machine Operators, Metal and Plastic	NA	12.66	8.39	14.79	11.61
51-4111	Tool and Die Makers	60	26.95	20.78	30.04	26.29
51-4121	Welders, Cutters, Solderers, and Brazers	480	20.47	15.48	22.97	19.00
51-4122	Welding, Soldering, and Brazing Machine Setters, Operators, and Tenders	40	14.80	9.64	17.38	15.85
51-4192	Lay-Out Workers, Metal and Plastic	10	18.62	16.40	19.73	18.29
51-4199	Metal Workers and Plastic Workers, All Other	200	20.11	12.61	23.85	21.71
51-5011	Bindery Workers	80	14.39	10.04	16.57	14.15
51-5021	Job Printers	20	18.00	14.04	19.98	17.50
51-5022	Prepress Technicians and Workers	NA	17.24	9.33	21.20	14.84
51-5023	Printing Machine Operators	270	19.10	13.13	22.09	18.49
51-6011	Laundry and Dry-Cleaning Workers	840	9.98	8.06	10.93	8.97
51-6021	Pressers, Textile, Garment, and Related Materials	30	10.00	7.67	11.17	9.25
51-6031	Sewing Machine Operators	110	12.66	9.32	14.32	12.09
51-6041	Shoe and Leather Workers and Repairers	20	22.07	13.67	26.27	17.05
51-6052	Tailors, Dressmakers, and Custom Sewers	NA	13.44	11.26	14.53	13.87
51-6062	Textile Cutting Machine Setters, Operators, and Tenders	NA	11.29	10.68	11.59	11.14
51-6093	Upholsterers	120	21.85	11.99	26.78	24.68
51-6099	Textile, Apparel, and Furnishings Workers, All Other	NA	22.16	15.09	25.69	25.01
51-7011	Cabinetmakers and Bench Carpenters	310	17.13	13.29	19.04	16.70
51-7021	Furniture Finishers	20	16.03	10.23	18.93	15.29
51-7042		120	12.44	9.69	13.81	11.67
51-8013	•	220	32.62	27.17	35.35	32.48
51-8021	Stationary Engineers and Boiler Operators	50	29.39	23.02	32.57	29.57
51-8031	Water and Liquid Waste Treatment Plant and System Operators	230	19.27	13.49	22.16	17.65
51-8091	Chemical Plant and System Operators	100	27.02	21.90	29.57	27.67
51-8092		20	30.20	20.76	34.92	33.55
51-8093	Petroleum Pump System Operators, Refinery Operators, and Gaugers	30	22.18	14.67	25.94	25.77

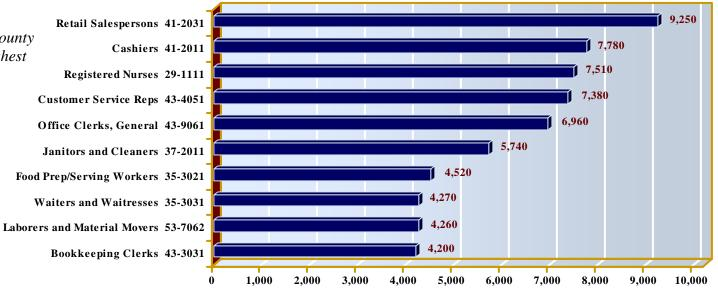
CODE	OCCUPATIONAL TITLES	Empl	(\$)Mean	(\$)Entry	(\$)Exp	(\$)Median
51-9011	Chemical Equipment Operators and Tenders	610	24.42	18.12	27.56	25.71
51-9012	Separating, Filtering, Clarifying, Precipitating, and Still Machine Operators	40	13.72	12.81	14.17	13.83
51-9021	Crushing, Grinding, and Polishing Machine Setters, Operators and Tenders	70	14.65	10.59	16.68	15.28
51-9022	Grinding and Polishing Workers, Hand	10	14.09	8.93	16.67	13.54
51-9023	Mixing and Blending Machine Setters, Operators, and Tenders	200	19.55	14.74	21.95	20.74
51-9031	Cutters and Trimmers, Hand	30	13.94	9.56	16.13	13.33
51-9032	Cutting and Slicing Machine Setters, Operators, and Tenders	160	15.52	10.92	17.82	14.65
51-9041	Extruding, Forming, Pressing, and Compacting Machine Operators	180	15.98	11.62	18.16	15.64
51-9051	Furnace, Kiln, Oven, Drier, and Kettle Operators and Tenders	10	20.67	18.34	21.83	21.33
51-9061	Inspectors, Testers, Sorters, Samplers, and Weighers	800	17.79	11.40	20.99	16.90
51-9071	Jewelers and Precious Stone and Metal Workers	20	18.31	13.18	20.87	18.52
51-9081	Dental Laboratory Technicians	380	13.27	8.80	15.51	11.03
51-9083	Ophthalmic Laboratory Technicians	30	14.06	9.91	16.13	13.56
51-9111	Packaging and Filling Machine Operators and Tenders	1,220	13.99	9.17	16.39	12.33
51-9121	Coating, Painting, and Spraying Machine Setters, Operators and Tenders	NA	17.74	13.80	19.71	17.19
51-9122	Painters, Transportation Equipment	100	20.39	14.63	23.28	18.30
51-9123	Painting, Coating, and Decorating Workers	30	12.58	10.62	13.55	11.83
51-9131	Photographic Process Workers	80	12.78	9.25	14.55	10.92
51-9132	Photographic Processing Machine Operators	300	9.22	8.24	9.71	8.85
51-9191	Cementing and Gluing Machine Operators and Tenders	30	12.28	10.01	13.42	11.52
51-9192	Cleaning, Washing, and Metal Pickling Equipment Operators and Tenders	10	10.75	10.00	11.13	10.68
51-9196	Paper Goods Machine Setters, Operators, and Tenders	210	21.23	17.81	22.93	21.58
51-9198	HelpersProduction Workers	1,090	10.11	8.02	11.16	9.46
	·					
<u>53-0000</u>	Transportation and Material Moving Occupations	23,990	15.19	9.08	18.25	13.66
53-1021	First-Line Super./Managers of Helpers, Laborers, and Material Movers, Hand	430	21.91	14.09	25.83	21.46
53-1031	First-Line Super./Managers of Transportation Vehicle Operators	610	27.95	18.98	32.44	27.72
53-2012	Commercial Pilots	100	72,034	48,824	83,640	66,375
53-3011	Ambulance Drivers and Attendants, Except Emergency Medical Technicians	140	11.58	9.62	12.55	10.99
53-3021	Bus Drivers, Transit and Intercity	120	13.49	9.25	15.61	13.67
53-3022	Bus Drivers, School	1,520	12.21	8.61	14.01	12.98
53-3031	Driver/Sales Workers	1,570	12.15	7.61	14.42	9.02
53-3032	Truck Drivers, Heavy and Tractor-Trailer	3,570	19.90	14.39	22.66	18.72
53-3033	Truck Drivers, Light or Delivery Services	2,510	16.29	9.75	19.56	14.43
53-3041	Taxi Drivers and Chauffeurs	520	11.82	8.81	13.32	11.22
53-3099	Motor Vehicle Operators, All Other	300	13.67	9.35	15.83	12.10
	1					

CODE	OCCUPATIONAL TITLES	Empl	(\$)Mean	(\$)Entry	(\$)Exp	(\$)Median
53-5021	Captains, Mates, and Pilots of Water Vessels	30	49.18	23.56	61.99	35.99
53-6021	Parking Lot Attendants	360	9.82	8.09	10.69	9.41
53-6031	Service Station Attendants	40	9.94	8.13	10.84	8.66
53-6099	Transportation Workers, All Other	30	11.76	8.63	13.32	11.45
53-7011	Conveyor Operators and Tenders	20	13.95	12.39	14.73	14.00
53-7021	Crane and Tower Operators	100	18.92	16.65	20.06	18.46
53-7032	Excavating and Loading Machine and Dragline Operators	150	19.34	12.52	22.76	18.59
53-7051	Industrial Truck and Tractor Operators	1,210	14.91	11.54	16.60	14.40
53-7061	Cleaners of Vehicles and Equipment	960	10.47	8.18	11.61	10.13
53-7062	Laborers and Freight, Stock, and Material Movers, Hand	6,470	13.04	8.82	15.14	11.91
53-7064	Packers and Packagers, Hand	2,010	11.71	8.18	13.48	10.24
53-7072	Pump Operators, Except Wellhead Pumpers	NA	15.06	11.30	16.94	12.04
53-7081	Refuse and Recyclable Material Collectors	470	15.86	12.23	17.67	15.97

# New Castle County

#### **New Castle County Top Occupations**

**Figure 2**- New Castle County occupations with the highest employment levels



#### **New Castle County Highest Paid Occupations**

CODE	OCCUPATIONAL TITLES	(\$)Mean	Empl
29-1061	Anesthesiologists	107.82	NA
29-1067	Surgeons	103.23	210
11-1011	Chief Executives	99.18	290
29-1063	Internists, General	96.34	160
29-1021	Dentists, General	95.29	280
29-1066	Psychiatrists	77.56	90
11-9121	Natural Sciences Managers	76.67	NA
23-1011	Lawyers	74.75	2,070
29-1062	Family and General Practitioners	72.60	270
11-3049	Human Resources Managers, All Other	69.77	130

Figure 3 - New Castle County occupations with the highest mean hourly wage

CODE	OCCUPATIONAL TITLES	Empl	(\$)Mean	(\$)Entry	(\$)Exp	(\$)Median
00-0000	Total all occupations	279,940	24.17	10.41	31.06	18.74
<u>11-0000</u>	Management Occupations	14,580	59.23	33.11	72.29	53.60
11-1011	Chief Executives	290	99.18	N/A	N/A	N/A
11-1021	General and Operations Managers	3,260	67.12	35.69	82.84	58.61
11-2021	Marketing Managers	830	62.79	37.51	75.44	59.99
11-2022	Sales Managers	550	68.02	38.09	82.99	65.10
11-2031	Public Relations Managers	160	60.80	36.33	73.03	57.45
11-3011	Administrative Services Managers	580	45.57	32.14	52.29	43.04
11-3021	Computer and Information Systems Managers	1,390	64.12	46.12	73.12	62.73
11-3031	Financial Managers	2,010	64.94	39.31	77.76	57.95
11-3041	Compensation and Benefits Managers	190	50.39	34.44	58.37	39.65
11-3042	Training and Development Managers	100	60.25	41.54	69.61	56.14
11-3049	Human Resources Managers, All Other	130	69.77	43.64	82.83	61.47
11-3051	Industrial Production Managers	290	55.79	37.68	64.84	52.08
11-3061	Purchasing Managers	130	52.80	34.67	61.86	50.89
11-3071	Transportation, Storage, and Distribution Managers	350	54.43	31.62	65.84	54.51
11-9021	Construction Managers	540	51.54	32.87	60.88	46.40
11-9031	Education Administrators, Preschool and Child Care Center/Program	200	22.23	14.87	25.91	19.09
11-9032	Education Administrators, Elementary and Secondary School	400	109,698	92,585	118,254	112,063
11-9033	Education Administrators, Postsecondary	250	42.28	25.98	50.44	35.75
11-9039	Education Administrators, All Other	60	27.36	17.58	32.25	22.87
11-9041	Engineering Managers	310	60.91	44.68	69.03	57.12
11-9051	Food Service Managers	220	35.13	25.70	39.85	34.80
11-9061	Funeral Directors	40	41.93	24.97	50.41	39.80
11-9081	Lodging Managers	40	27.90	21.74	30.97	27.00
11-9111	Medical and Health Services Managers	690	43.38	29.91	50.11	39.68
11-9121	Natural Sciences Managers	NA	76.67	49.76	90.13	72.00
11-9131	Postmasters and Mail Superintendents	20	33.64	23.75	38.59	35.35
11-9141	Property, Real Estate, and Community Association Managers	180	41.18	21.74	50.89	34.32
11-9151	Social and Community Service Managers	470	31.21	23.86	34.88	29.71
11-9199	Managers, All Other	450	58.59	37.91	68.92	54.84

CODE	OCCUPATIONAL TITLES	Empl	(\$)Mean	(\$)Entry	(\$)Exp	(\$)Median
40.0000	B. dans and Electrical Control Control	10.700	00.00	40.00	00.50	00.00
<u>13-0000</u>	Business and Financial Operations Occupations	18,790	32.80	19.26	39.58	29.92
13-1022	Wholesale and Retail Buyers, Except Farm Products	190	22.91	13.11	27.81	17.94
13-1023	Purchasing Agents, Except Wholesale, Retail, and Farm Products	610	31.94	22.01	36.90	29.78
13-1031	Claims Adjusters, Examiners, and Investigators	820	26.20	18.71	29.95	24.35
13-1032	Insurance Appraisers, Auto Damage	NA	29.79	24.97	32.20	30.28
13-1041	Compliance Officers, Except Ag., Const., Health and Safety, and Trans.	540	27.97	17.66	33.12	25.51
13-1051	Cost Estimators	420	32.86	21.68	38.46	31.21
13-1071	Employment, Recruitment, and Placement Specialists	570	28.66	17.07	34.45	25.27
13-1072		310	31.98	21.52	37.20	30.15
13-1073	Training and Development Specialists	660	31.08	20.16	36.53	30.54
13-1079	Human Resources, Training, and Labor Relations Specialists, All Other	NA	30.95	21.13	35.87	28.76
13-1081	Logisticians	390	40.32	27.99	46.49	39.23
13-1111	Management Analysts	1,720	42.61	26.66	50.59	41.66
13-1121	Meeting and Convention Planners	130	24.12	16.91	27.72	23.10
13-1199	Business Operations Specialists, All Other	990	29.25	15.91	35.93	27.75
13-2011	Accountants and Auditors	3,810	34.86	21.02	41.78	31.20
13-2021	Appraisers and Assessors of Real Estate	70	30.77	18.95	36.68	26.14
13-2031	Budget Analysts	80	31.72	24.25	35.45	31.88
13-2041	Credit Analysts	1,330	29.47	17.88	35.26	25.57
13-2051	Financial Analysts	1,850	39.30	25.37	46.27	36.89
13-2052	Personal Financial Advisors	860	36.16	22.36	43.06	31.43
13-2053	Insurance Underwriters	410	29.15	19.15	34.14	26.67
13-2061	Financial Examiners	150	40.47	25.40	48.00	37.98
13-2071	Loan Counselors	140	18.92	16.74	20.02	17.99
13-2072	Loan Officers	640	30.40	16.73	37.24	27.19
13-2082	Tax Preparers	NA	22.29	12.89	26.99	21.86
<u>15-0000</u>	Computer and Mathematical Occupations	10,210	38.27	23.37	45.71	37.29
15-1011	Computer and Information Scientists, Research	80	40.07	30.28	44.96	39.29
15-1021	Computer Programmers	1,130	36.58	23.82	42.96	35.76
15-1031	Computer Software Engineers, Applications	1,270	43.42	33.61	48.33	43.37
15-1032	• • • • • • • • • • • • • • • • • • • •	970	45.52	34.86	50.85	44.38
15-1041	Computer Support Specialists	1,370	27.07	18.77	31.22	24.97
15-1051	Computer Systems Analysts	2,760	40.36	22.86	49.12	38.35

CODE	OCCUPATIONAL TITLES	Empl	(\$)Mean	(\$)Entry	(\$)Exp	(\$)Median
15-1061	Database Administrators	580	40.82	26.18	48.15	41.68
15-1071	Network and Computer Systems Administrators	850	33.07	20.90	39.16	30.23
15-1081	Network Systems and Data Communications Analysts	560	41.67	28.77	48.12	41.43
15-1099	Computer Specialists, All Other	230	32.78	22.08	38.13	33.27
15-2011	Actuaries	140	48.19	31.59	56.49	46.22
15-2031	Operations Research Analysts	200	30.67	20.46	35.77	29.63
15-2041	Statisticians	60	40.43	26.16	47.57	40.44
17-0000	Architecture and Engineering Occupations	5,500	39.24	22.82	47.46	36.80
17-1011	Architects, Except Landscape and Naval	140	38.61	27.13	44.35	39.02
17-1012	Landscape Architects	110	22.14	13.17	26.63	21.48
17-1022	Surveyors	100	31.90	19.60	38.05	27.15
17-2041	Chemical Engineers	470	57.06	40.21	65.49	58.70
17-2051	Civil Engineers	750	42.51	28.67	49.43	42.13
17-2061	Computer Hardware Engineers	NA	31.86	22.21	36.68	30.06
17-2071	Electrical Engineers	680	44.38	29.42	51.86	44.12
17-2072	Electronics Engineers, Except Computer	NA	49.25	33.28	57.24	48.72
17-2081	Environmental Engineers	120	38.40	26.01	44.60	33.11
17-2111	Health and Safety Engineers, Except Mining	50	40.63	28.83	46.53	41.44
17-2112	Industrial Engineers	520	42.03	30.87	47.60	41.97
17-2141	Mechanical Engineers	410	41.39	27.93	48.12	37.90
17-2199	Engineers, All Other	NA	44.94	30.17	52.33	45.99
17-3011	Architectural and Civil Drafters	350	24.41	17.19	28.02	23.88
17-3012	Electrical and Electronics Drafters	110	29.56	19.78	34.46	32.61
17-3013	Mechanical Drafters	190	29.59	17.94	35.41	27.29
17-3019	Drafters, All Other	10	25.44	17.90	29.20	19.57
17-3022	Civil Engineering Technicians	150	20.52	15.95	22.81	20.46
17-3023	Electrical and Electronic Engineering Technicians	370	26.81	16.94	31.75	28.85
17-3025	Environmental Engineering Technicians	20	26.23	19.92	29.38	23.07
17-3026	Industrial Engineering Technicians	120	23.11	15.49	26.93	23.94
17-3027	Mechanical Engineering Technicians	140	28.37	21.48	31.81	28.79
17-3031	Surveying and Mapping Technicians	60	20.76	14.64	23.82	20.57

CODE	OCCUPATIONAL TITLES	Empl	(\$)Mean	(\$)Entry	(\$)Exp	(\$)Median
19-0000	Life, Physical, and Social Science Occupations	6,870	34.85	20.23	42.16	31.86
19-1013	Soil and Plant Scientists	70	26.48	20.94	29.25	26.78
19-1021	Biochemists and Biophysicists	160	45.43	23.92	56.19	35.43
19-1022	Microbiologists	70	33.16	24.39	37.55	30.00
19-1029	Biological Scientists, All Other	50	23.58	15.98	27.38	22.30
19-1042	Medical Scientists, Except Epidemiologists	NA	41.92	27.87	48.95	40.12
19-2012	Physicists	40	38.41	19.50	47.86	28.73
19-2031	Chemists	1,910	42.78	28.17	50.08	38.72
19-2041	Environmental Scientists and Specialists, Including Health	210	29.47	21.26	33.57	27.73
19-2042	Geoscientists, Except Hydrologists and Geographers	50	34.83	20.59	41.95	27.18
19-2043	Hydrologists	10	29.66	22.05	33.47	27.20
19-2099	Physical Scientists, All Other	NA	46.69	45.72	47.17	47.31
19-3011	Economists	50	38.53	30.87	42.37	37.50
19-3021	Market Research Analysts	1,440	35.91	21.17	43.28	34.72
19-3031	Clinical, Counseling, and School Psychologists	250	37.61	21.82	45.50	33.28
19-3051	Urban and Regional Planners	100	30.16	22.52	33.98	29.52
19-4021	Biological Technicians	210	20.53	14.23	23.68	21.46
19-4031	Chemical Technicians	810	26.37	19.41	29.85	27.80
19-4061	Social Science Research Assistants	280	14.83	14.28	15.11	14.65
19-4091	Environmental Science and Protection Technicians, Including Health	50	17.19	12.85	19.36	17.32
19-4099	Life, Physical, and Social Science Technicians, All Other	220	26.25	21.16	28.79	25.20
21-0000	Community and Social Services Occupations	3,750	20.15	13.44	23.51	19.29
21-1011	Substance Abuse and Behavioral Disorder Counselors	130	17.18	13.03	19.25	16.59
21-1012	Educational, Vocational, and School Counselors	520	26.86	19.70	30.44	25.62
21-1014	Mental Health Counselors	100	23.20	18.26	25.68	22.23
21-1015	Rehabilitation Counselors	230	15.55	11.14	17.75	14.18
21-1019	Counselors, All Other	20	21.34	13.47	25.28	19.03
21-1021	Child, Family, and School Social Workers	770	19.90	14.98	22.36	19.61
21-1022	Medical and Public Health Social Workers	230	24.28	18.47	27.18	23.92
21-1023	Mental Health and Substance Abuse Social Workers	460	20.15	15.27	22.59	19.15
21-1029	Social Workers, All Other	50	28.54	22.02	31.80	29.84
21-1091	Health Educators	70	22.14	15.77	25.32	21.76
21-1093	Social and Human Service Assistants	520	13.86	10.80	15.39	13.35
21-1099	Community and Social Service Specialists, All Other	280	17.25	11.85	19.96	15.99
21-2011	Clergy	30	22.83	16.58	25.96	19.91

CODE	OCCUPATIONAL TITLES	Empl	(\$)Mean	(\$)Entry	(\$)Exp	(\$)Median
23-0000	Legal Occupations	3,760	52.70	20.47	68.82	41.50
23-1011	Lawyers	2,070	74.75	42.40	90.92	71.49
23-1011	Judges, Magistrate Judges, and Magistrates	70	64.34	40.47	76.28	71.43
23-2011	Paralegals and Legal Assistants	1,040	26.10	18.90	29.71	24.70
23-2091	Court Reporters	50	26.18	14.33	32.10	30.51
23-2092	Law Clerks	400	18.23	13.55	20.57	17.37
23-2099	Legal Support Workers, All Other	60	23.51	15.63	27.45	22.11
<u>25-0000</u>	Education, Training, and Library Occupations	14,950	24.70	12.45	30.83	22.08
25-1011	Business Teachers, Postsecondary	170	107,772	63,607	129,854	100,280
25-1021	Computer Science Teachers, Postsecondary	60	109,121	64,854	131,254	100,350
25-1022	Mathematical Science Teachers, Postsecondary	70	84,528	60,029	96,778	68,397
25-1066	Psychology Teachers, Postsecondary	60	103,680	63,687	123,677	89,281
25-1067	Sociology Teachers, Postsecondary	60	86,936	51,067	104,871	78,317
25-1071	Health Specialties Teachers, Postsecondary	80	73,148	42,277	88,584	73,096
25-1112	Law Teachers, Postsecondary	NA	107,647	55,291	133,826	97,072
25-1123	English Language and Literature Teachers, Postsecondary	160	84,775	53,214	100,556	78,326
25-1194	Vocational Education Teachers, Postsecondary	190	21.34	16.50	23.76	19.78
25-2011	Preschool Teachers, Except Special Education	1,350	11.68	8.73	13.16	11.01
25-2012	Kindergarten Teachers, Except Special Education	330	49,662	36,947	56,019	45,661
25-2021	Elementary School Teachers, Except Special Education	2,250	51,957	36,576	59,647	48,692
25-2022	Middle School Teachers, Except Special and Vocational Education	1,800	54,633	39,241	62,330	52,050
25-2031	Secondary School Teachers, Except Special and Vocational Education	1,370	59,160	41,823	67,828	57,875
25-2041	Special Education Teachers, Preschool, Kindergarten, and Elem. School	640	52,393	36,245	60,468	48,693
25-2042	Special Education Teachers, Middle School	230	56,221	41,776	63,443	53,404
25-2043	Special Education Teachers, Secondary School	130	61,452	45,208	69,574	61,417
25-3011	Adult Literacy, Remedial Education, and GED Teachers and Instructors	150	26.43	19.90	29.69	26.49
25-3021	Self-Enrichment Education Teachers	290	16.03	10.86	18.62	13.28
25-3099	Teachers and Instructors, All Other	1,180	38,168	23,654	45,424	32,854
25-4012	Curators	50	24.12	18.00	27.18	22.98
25-4013	Museum Technicians and Conservators	80	17.11	11.78	19.78	16.16

CODE	OCCUPATIONAL TITLES	Empl	(\$)Mean	(\$)Entry	(\$)Exp	(\$)Median
25-4021	Librarians	310	30.16	20.12	35.18	30.26
25-4031	Library Technicians	190	19.16	14.52	21.48	19.18
25-9011	Audio-Visual Collections Specialists	10	18.49	13.55	20.96	17.62
25-9031	Instructional Coordinators	260	27.30	18.14	31.89	27.02
25-9041	Teacher Assistants	1,200	24,523	17,395	28,087	21,576
20 00 11	Todolio Modelano	1,200	_ 1,0_0	11,000	20,001	21,010
27-0000	Arts, Design, Entertainment, Sports, and Media Occupations	3,090	26.84	12.46	34.03	21.67
27-1011	Art Directors	50	37.93	26.78	43.51	35.11
27-1013	Fine Artists, Including Painters, Sculptors, and Illustrators	NA	66.23	48.15	75.27	75.32
27-1014	Multi-Media Artists and Animators	NA	21.58	16.46	24.15	19.23
27-1023	Floral Designers	80	12.60	10.26	13.77	11.84
27-1024	Graphic Designers	380	24.21	15.37	28.63	24.05
27-1025	Interior Designers	110	20.38	8.80	26.16	17.58
27-1026	Merchandise Displayers and Window Trimmers	200	12.69	9.57	14.25	12.79
27-1027	Set and Exhibit Designers	20	26.89	17.70	31.49	26.71
27-2012	Producers and Directors	NA	24.81	16.83	28.79	22.27
27-2022	Coaches and Scouts	230	38,357	20,842	47,114	31,161
27-2032	Choreographers	NA	15.36	12.38	16.85	14.13
27-3012	Public Address System and Other Announcers	50	14.04	8.59	16.76	15.62
27-3022	Reporters and Correspondents	50	23.76	12.05	29.61	18.83
27-3031	Public Relations Specialists	610	28.94	18.81	34.00	25.63
27-3041	Editors	150	31.07	21.35	35.93	28.06
27-3042	Technical Writers	80	28.68	20.24	32.91	29.12
27-3043	Writers and Authors	100	27.61	16.34	33.24	24.47
27-3091	Interpreters and Translators	NA	15.80	11.04	18.18	11.88
27-4011	Audio and Video Equipment Technicians	100	22.83	15.02	26.74	21.56
27-4012	Broadcast Technicians	40	22.32	12.68	27.14	21.79
27-4014	Sound Engineering Technicians	NA	23.62	9.61	30.62	24.17
27-4021	Photographers	80	18.67	9.99	23.02	18.83
27-4031	Camera Operators, Television, Video, and Motion Picture	NA	21.23	9.59	27.05	20.22
27-4032	Film and Video Editors	20	18.79	14.01	21.18	18.68
27-4099	Media and Communication Equipment Workers, All Other	NA	34.98	28.25	38.35	35.83

CODE	OCCUPATIONAL TITLES	Empl	(\$)Mean	(\$)Entry	(\$)Exp	(\$)Median
29-0000	Healthcare Practitioners and Technical Occupations	18,090	37.63	20.47	46.20	31.99
<u>29-1011</u>	Chiropractors	90	59.22	25.71	75.98	45.63
29-1021	Dentists, General	280	95.29	60.27	112.81	N/A
29-1031	Dietitians and Nutritionists	NA	26.88	21.29	29.68	27.58
29-1041	Optometrists	60	37.72	32.53	40.31	37.86
29-1051	Pharmacists	440	54.77	46.48	58.91	56.68
29-1061	Anesthesiologists	NA	107.82	N/A	N/A	N/A
29-1062	Family and General Practitioners	270	72.60	52.91	82.45	66.08
29-1063	Internists, General	160	96.34	N/A	N/A	N/A
29-1066	Psychiatrists	90	77.56	34.59	99.04	78.48
29-1067	Surgeons	210	103.23	N/A	N/A	N/A
29-1069	Physicians and Surgeons, All Other	1,050	67.14	18.33	91.54	74.64
29-1071	Physician Assistants	220	42.88	35.56	46.54	42.43
29-1081	Podiatrists	60	55.49	36.49	65.00	40.41
29-1111	Registered Nurses	7,510	34.68	27.36	38.34	33.72
29-1122	Occupational Therapists	240	34.67	24.97	39.52	34.70
29-1123	Physical Therapists	490	38.65	30.23	42.86	37.46
29-1125	Recreational Therapists	70	19.10	15.41	20.95	17.98
29-1126	Respiratory Therapists	410	28.87	25.57	30.52	28.79
29-1127	Speech-Language Pathologists	250	38.65	28.84	43.55	38.54
29-1129	Therapists, All Other	50	24.36	17.40	27.84	24.40
29-1131	Veterinarians	100	44.40	33.76	49.72	42.97
29-1199	Health Diagnosing and Treating Practitioners, All Other	10	31.92	26.56	34.60	32.68
29-2011	Medical and Clinical Laboratory Technologists	340	28.73	24.21	31.00	29.02
29-2012	Medical and Clinical Laboratory Technicians	140	20.86	14.64	23.98	21.39
29-2021	Dental Hygienists	440	34.90	29.08	37.81	36.61
29-2032	Diagnostic Medical Sonographers	80	31.11	26.03	33.65	31.63
29-2033	Nuclear Medicine Technologists	60	33.73	29.10	36.04	32.81
29-2034	Radiologic Technologists and Technicians	540	27.94	21.01	31.41	28.26
29-2041	Emergency Medical Technicians and Paramedics	320	20.17	13.72	23.40	17.89
29-2051	Dietetic Technicians	20	15.19	11.70	16.93	15.27
29-2052	Pharmacy Technicians	850	13.18	8.80	15.37	12.61
29-2053	Psychiatric Technicians	60	15.10	10.64	17.33	15.91
29-2055	Surgical Technologists	170	20.39	17.16	22.01	20.55

CODE	OCCUPATIONAL TITLES	Empl	(\$)Mean	(\$)Entry	(\$)Exp	(\$)Median
29-2056	Veterinary Technologists and Technicians	120	15.76	10.86	18.22	16.65
29-2061	Licensed Practical and Licensed Vocational Nurses	1,520	23.50	20.16	25.17	23.65
29-2071	Medical Records and Health Information Technicians	280	15.96	11.07	18.41	14.94
29-2081	Opticians, Dispensing	90	16.31	10.85	19.04	15.93
29-2099	Health Technologists and Technicians, All Other	NA	19.70	13.57	22.76	17.37
29-9011	Occupational Health and Safety Specialists	180	30.70	20.56	35.77	28.88
29-9091	Athletic Trainers	20	46,429	39,181	50,054	48,328
29-9099	Healthcare Practitioners and Technical Workers, All Other	50	27.79	15.02	34.17	21.65
31-0000	Healthcare Support Occupations	7,090	14.62	11.06	16.39	13.78
31-1011	Home Health Aides	1,350	12.31	10.09	13.43	11.94
31-1012	Nursing Aides, Orderlies, and Attendants	3,380	13.70	11.63	14.73	13.54
31-2011	Occupational Therapist Assistants	60	27.48	23.72	29.36	28.22
31-2021	Physical Therapist Assistants	120	26.15	20.22	29.11	25.68
31-2022	Physical Therapist Aides	110	11.86	8.89	13.35	10.85
31-9011	Massage Therapists	90	27.95	14.96	34.44	30.16
31-9091	Dental Assistants	530	18.70	13.21	21.45	18.34
31-9092	Medical Assistants	620	15.31	12.83	16.55	15.00
31-9093	Medical Equipment Preparers	130	17.45	14.03	19.16	17.17
31-9094	Medical Transcriptionists	140	17.64	14.69	19.11	17.62
31-9095	Pharmacy Aides	20	9.43	8.46	9.92	9.22
31-9096	Veterinary Assistants and Laboratory Animal Caretakers	160	11.20	8.62	12.48	10.76
31-9099	Healthcare Support Workers, All Other	210	17.89	14.90	19.38	17.85
<u>33-0000</u>	Protective Service Occupations	5,730	18.09	10.03	22.12	15.16
33-1099	First-Line Supervisors/Managers, Protective Service Workers, All Other	190	21.06	15.86	23.67	20.84
33-2011	Fire Fighters	310	24.82	16.31	29.08	26.82
33-2021	Fire Inspectors and Investigators	40	20.86	16.45	23.06	19.53
33-3021	Detectives and Criminal Investigators	110	38.47	31.83	41.78	38.65
33-3051	Police and Sheriff's Patrol Officers	NA	28.59	21.97	31.90	28.32
33-9021	Private Detectives and Investigators	30	30.96	22.16	35.36	29.90
33-9032	Security Guards	2,820	12.05	9.42	13.36	11.53
33-9099	Protective Service Workers, All Other	60	12.80	8.61	14.89	10.82

35-1011         Chefs and Head Cooks         90         26,75         20,08         30,08         24,52           35-1012         First-Line Supervisors/Managers of Food Preparation and Serving Workers         1,63         17,20         11,63         19,98         16,44           35-2012         Cooks, Fast Food         480         9,30         7,77         10,06         8.29           35-2012         Cooks, Institution and Cafeteria         1,000         13,85         11,44         15,05         13,62           35-2015         Cooks, Short Order         120         9,58         7,61         10,56         9,01           35-2015         Cooks, All Other         NA         12,23         8,13         14,28         11,41           35-2015         Cooks, All Other         NA         12,23         8,13         14,28         11,43           35-2015         Cooks, All Other         NA         12,23         8,13         14,28         11,14           35-2015         Cooks, All Other         NA         12,23         8,13         14,28         11,14           35-3015         Bartenders         1,040         11,10         8,23         12,53         9,93           35-3012         Combined Food Preparation and	CODE	OCCUPATIONAL TITLES	Empl	(\$)Mean	(\$)Entry	(\$)Exp	(\$)Median
35-1012       First-Line Supervisors/Managers of Food Preparation and Serving Workers       1,630       17.20       11.63       19.98       16.44         35-2011       Cooks, Fast Food       480       9.30       7.77       10.06       8.29         35-2012       Cooks, Institution and Cafeteria       1,000       13.85       11.44       15.05       13.62         35-2014       Cooks, Restaurant       2,020       11.89       8.71       13.49       10.33         35-2015       Cooks, Short Order       120       9.58       7.61       10.56       9.01         35-2019       Cooks, Short Order       NA       12.23       8.13       14.28       11.41         35-2021       Food Preparation Workers       1,040       11.10       7.86       11.23       9.56         35-3021       Combined Food Preparation and Serving Workers, Including Fast Food       4,520       8.64       7.82       9.05       8.11         35-3021       Combined Food Preparation and Serving Workers, Including Fast Food       4,520       8.64       7.82       9.05       8.11         35-3021       Walters and Waltressee       4,270       10.49       8.35       11.57       10.01         35-3031       Walters and Waltressee	<u>35-0000</u>	Food Preparation and Serving-Related Occupations	20,730	10.82	8.06	12.19	9.54
35-2011 Cooks, Fast Food         480         9.30         7.77         10.06         8.29           35-2012 Cooks, Institution and Cafeteria         1,000         13.85         11.44         15.05         13.62           35-2014 Cooks, Restaurant         2,020         11.89         8.71         13.49         10.33           35-2015 Cooks, Short Order         120         9.58         7.61         10.56         9.01           35-2017 Food Preparation Workers         1,040         10.11         7.86         11.23         9.56           35-3011 Bartenders         1,040         10.11         7.86         11.23         9.56           35-3021 Combined Food Preparation and Serving Workers, Including Fast Food         4,520         8.64         7.82         9.05         8.11           35-3021 Combined Food Preparation and Serving Workers, Including Fast Food         4,520         8.64         7.82         9.05         8.11           35-3021 Waiters and Waitresses         4,270         10.49         8.35         11.57         10.19         9.48           35-3021 Dishabaries         3,04         10.62         7.99         11.94         9.48           35-3041 Dishwashers         1,130         9.27         8.28         9.77         9.09	35-1011	Chefs and Head Cooks	90	26.75	20.08	30.08	24.52
35-2011 Cooks, Fast Food         480         9.30         7.77         10.06         8.29           35-2012 Cooks, Institution and Cafeteria         1,000         13.85         11.44         15.05         13.62           35-2015 Cooks, Restaurant         2,020         11.89         8.71         13.49         10.33           35-2015 Cooks, Short Order         120         9.58         7.61         10.56         9.01           35-2019 Cooks, All Other         NA         12.23         8.13         14.28         11.41           35-2019 Cooks, All Other         NA         12.23         8.13         14.28         11.41           35-3011 Bartenders         1,040         10.11         7.86         11.23         9.56           35-3011 Bartenders         1,040         11.10         8.22         12.53         9.93           35-3021 Combined Food Preparation and Serving Workers, Including Fast Food         4,520         8.64         7.82         9.05         8.11           35-3021 Combined Food Preparation and Serving Workers, Including Fast Food         4,520         8.64         7.82         9.05         8.11           35-3021 Dishabaris         1,530         10.62         7.99         11.94         4.83           35-901 Dishabaris </td <td>35-1012</td> <td>First-Line Supervisors/Managers of Food Preparation and Serving Workers</td> <td>1,630</td> <td>17.20</td> <td>11.63</td> <td>19.98</td> <td>16.44</td>	35-1012	First-Line Supervisors/Managers of Food Preparation and Serving Workers	1,630	17.20	11.63	19.98	16.44
35-2014 Cooks, Restaurant         2,020         11.89         8.71         13.49         10.93           35-2015 Cooks, Short Order         120         9.58         7.61         10.56         9.01           35-2019 Cooks, All Other         NA         12.23         8.13         14.28         11.41           45-2021 Food Preparation Workers         1,040         10.11         7.86         11.23         9.56           35-3011 Bartenders         1,040         11.10         8.23         12.53         9.98           35-3021 Combined Food Preparation and Serving Workers, Including Fast Food         4,520         8.64         7.82         9.05         8.11           35-3021 Combined Food Preparation and Serving Workers, Including Fast Food         4,520         8.64         7.82         9.05         8.11           35-3021 Waiters and Waitresses         4,270         10.49         8.35         11.57         10.01           35-9011 Dining Room and Cafeteria Attendants and Bartender Helpers         NA         8.86         7.56         9.51         8.57           35-9021 Dishwashers         1,130         9.27         8.28         9.77         9.09           35-9031 Hosts and Hostesses, Restaurant, Lounge, and Coffee Shop         920         9.13         8.04         9.	35-2011	Cooks, Fast Food	480	9.30	7.77	10.06	8.29
35-2015         Cooks, Short Order         120         9.58         7.61         10.56         9.01           35-2019         Cooks, All Other         NA         12.23         8.13         14.28         11.41           35-2012         Food Preparation Workers         1,040         10.11         7.86         11.23         9.56           35-3011         Bartenders         1,040         11.10         8.23         12.53         9.93           35-3021         Combined Food Preparation and Serving Workers, Including Fast Food         4,520         8.64         7.82         9.05         8.11           35-3021         Counter Attendants, Cafeteria, Food Concession, and Coffee Shop         1,530         10.62         7.99         11.94         9.48           35-3031         Waiters and Waitresses         4,270         10.49         8.35         11.57         10.01           35-3041         Food Servers, Nonrestaurant         360         11.15         8.57         12.43         10.81           35-9021         Dishwashers         NA         8.86         7.56         9.51         8.57           35-9021         Dishwashers         1,130         9.27         8.28         9.77         9.09           35-9031	35-2012	Cooks, Institution and Cafeteria	1,000	13.85	11.44	15.05	13.62
35-2019   Cooks, All Other   NA   12.23   8.13   14.28   11.41   15-2021   Food Preparation Workers   1,040   10.11   7.86   11.23   9.56   35-3011   Bartenders   1,040   11.10   8.23   12.53   9.99   35-3021   Combined Food Preparation and Serving Workers, Including Fast Food   4,520   8.64   7.82   9.05   8.11   35-3022   Counter Attendants, Cafeteria, Food Concession, and Coffee Shop   15.30   10.62   7.99   11.94   9.48   35-3031   Waiters and Waitresses   4,270   10.49   8.35   11.57   10.01   35-3041   Food Servers, Nonrestaurant   360   11.15   8.57   12.43   10.81   35-9011   Dining Room and Cafeteria Attendants and Bartender Helpers   NA   8.86   7.56   9.51   8.57   8.9011   Dining Room and Cafeteria Attendants and Bartender Helpers   NA   8.86   7.56   9.51   8.57   9.00   35-9021   Dishwashers   1,130   9.27   8.28   9.77   9.00   35-9031   Hosts and Hostesses, Restaurant, Lounge, and Coffee Shop   920   9.13   8.04   9.67   8.83   35-9099   Food Preparation and Serving Related Workers, All Other   40   12.03   9.69   13.20   12.39   37-0000   Building and Grounds Cleaning and Maintenance Occupations   8,830   12.11   8.26   14.04   10.86   37-1011   First-Line Supervisors/Managers of Housekeeping and Janitorial Workers   300   18.22   12.57   21.04   16.90   37-2011   Janitors and Cleaners, Except Maids and Housekeeping Cleaners   5,740   11.38   8.14   13.00   10.09   37-2011   Janitors and Cleaners, Except Maids and Housekeeping Cleaners   1,470   12.51   9.29   14.12   12.34   37-3011   Landscaping and Groundskeeping Workers   1,470   12.51   9.29   14.12   12.34   37-3011   Landscaping and Fruners   1,470   12.51   9.29   14.12   12.34   37-3011   Landscaping and Fruners   5,60   18.06   13.67   20.26   17.80   39-2011   Animal Trainers   50   18.06   13.67   20.26   17.80   39-2011   Animal Trainers   50   18.06   13.67   20.26   17.80   39-2011   Animal Trainers   50   18.06   13.67   20.26   17.80   39-3093   Locker Room, Coatroom, and Dressing Room Attendants   20   9.75   8.06   10.60	35-2014	Cooks, Restaurant	2,020	11.89	8.71	13.49	10.93
35-2021       Food Preparation Workers       1,040       10.11       7.86       11.23       9.56         35-3011       Bartenders       1,040       11.10       8.23       12.53       9.99         35-3021       Combined Food Preparation and Serving Workers, Including Fast Food       4,520       8.64       7.82       9.05       8.11         35-3022       Counter Attendants, Cafeteria, Food Concession, and Coffee Shop       1,530       10.62       7.99       11.94       9.48         35-3031       Waiters and Waitresses       4,270       10.49       8.35       11.57       10.01         35-3041       Food Servers, Nonrestaurant       360       11.15       8.57       12.43       10.81         35-9011       Diining Room and Cafeteria Attendants and Bartender Helpers       NA       8.86       7.56       9.51       8.57         35-9021       Dishwashers       1,130       9.27       8.28       9.77       9.09         35-9031       Hosts and Hostesses, Restaurant, Lounge, and Coffee Shop       920       9.13       8.04       9.67       8.83         35-9099       Food Preparation and Serving Related Workers, All Other       40       12.03       9.69       13.20       12.03       9.69       13.20       12.34	35-2015	Cooks, Short Order	120	9.58	7.61	10.56	9.01
35-3011 Bartenders         1,040         11.10         8.23         12.53         9.98           35-3021 Combined Food Preparation and Serving Workers, Including Fast Food         4,520         8.64         7.82         9.05         8.11           35-3022 Counter Attendants, Cafeteria, Food Concession, and Coffee Shop         1,530         10.62         7.99         11.94         9.48           35-3031 Waiters and Waitresses         4,270         10.49         8.35         11.57         10.01           35-3041 Food Servers, Nonrestaurant         360         11.15         8.57         12.43         10.81           35-9011 Dining Room and Cafeteria Attendants and Bartender Helpers         NA         8.86         7.56         9.51         8.57           35-9021 Dishwashers         1,130         9.27         8.28         9.77         9.09           35-9031 Hosts and Hostesses, Restaurant, Lounge, and Coffee Shop         920         9.13         8.04         9.67         8.83           35-9099 Food Preparation and Serving Related Workers, All Other         40         12.03         9.69         13.20         12.39           37-0010 Building and Grounds Cleaning and Maintenance Occupations         8.830         12.11         8.26         14.04         10.86           37-1011 First-Line Supervisors/M	35-2019	Cooks, All Other	NA	12.23	8.13	14.28	11.41
35-3021         Combined Food Preparation and Serving Workers, Including Fast Food         4,520         8.64         7.82         9.05         8.11           35-3022         Counter Attendants, Cafeteria, Food Concession, and Coffee Shop         1,530         10.62         7.99         11.94         9.48           35-3031         Waiters and Waitresses         4,270         10.49         8.35         11.57         10.01           35-3041         Food Servers, Nonrestaurant         360         11.15         8.57         12.43         10.81           35-9011         Dining Room and Cafeteria Attendants and Bartender Helpers         NA         8.86         7.56         9.51         8.57           35-9021         Dishwashers         1,130         9.27         8.28         9.77         9.09           35-9021         Dishwashers         1,130         9.27         8.28         9.77         9.09           35-9031         Hosts and Hostesses, Restaurant, Lounge, and Coffee Shop         920         9.13         8.04         9.67         9.69           35-9099         Food Preparation and Serving Related Workers, All Other         40         12.03         9.69         13.20         12.39           37-0010         Building and Grounds Cleaning and Maintenance Occupations	35-2021	Food Preparation Workers	1,040	10.11	7.86	11.23	9.56
35-3022         Counter Attendants, Cafeteria, Food Concession, and Coffee Shop         1,530         10.62         7.99         11.94         9.48           35-3031         Waiters and Waitersese         4,270         10.49         8.35         11.57         10.01           35-3041         Food Servers, Nonrestaurant         360         11.15         8.57         12.43         10.81           35-9011         Dining Room and Cafeteria Attendants and Bartender Helpers         NA         8.86         7.56         9.51         8.57           35-9021         Dishwashers         1,130         9.27         8.28         9.77         9.09           35-9031         Hosts and Hostesses, Restaurant, Lounge, and Coffee Shop         920         9.13         8.04         9.67         8.83           35-9099         Food Preparation and Serving Related Workers, All Other         40         12.03         9.69         13.20         12.39           37-0010         Building and Grounds Cleaning and Maintenance Occupations         8,830         12.11         8.26         14.04         10.86           37-1011         First-Line Supervisors/Managers of Housekeeping and Jamitorial Workers         300         18.22         12.57         21.04         16.92           37-2012         First-Line Super	35-3011	Bartenders	1,040	11.10	8.23	12.53	9.99
35-3031       Waiters and Waitresses       4,270       10.49       8.35       11.57       10.01         35-3041       Food Servers, Nonrestaurant       360       11.15       8.57       12.43       10.81         35-9011       Dining Room and Cafeteria Attendants and Bartender Helpers       NA       8.86       7.56       9.51       8.25         35-9021       Dishwashers       1,130       9.27       8.28       9.77       9.09         35-9031       Hosts and Hostesses, Restaurant, Lounge, and Coffee Shop       920       9.13       8.04       9.67       8.83         35-9099       Food Preparation and Serving Related Workers, All Other       40       12.03       9.69       13.20       12.39         37-0000       Building and Grounds Cleaning and Maintenance Occupations       8,830       12.11       8.26       14.04       10.86         37-1011       First-Line Supervisors/Managers of Housekeeping and Janitorial Workers       300       18.22       12.57       21.04       16.90         37-2011       Janitors and Cleaners, Except Maids and Housekeeping Cleaners       5,740       11.38       8.14       13.00       14.92         37-2012       Maids and Housekeeping Cleaners       900       9.93       8.43       10.68       9.62	35-3021	Combined Food Preparation and Serving Workers, Including Fast Food	4,520	8.64	7.82	9.05	8.11
35-3041       Food Servers, Nonrestaurant       360       11.15       8.57       12.43       10.81         35-9011       Dining Room and Cafeteria Attendants and Bartender Helpers       NA       8.86       7.56       9.51       8.57         35-9021       Dishwashers       1,130       9.27       8.28       9.77       9.09         35-9031       Hosts and Hostesses, Restaurant, Lounge, and Coffee Shop       920       9.13       8.04       9.67       8.83         35-9099       Food Preparation and Serving Related Workers, All Other       40       12.03       9.69       13.20       12.39         37-0000       Building and Grounds Cleaning and Maintenance Occupations       8,830       12.11       8.26       14.04       10.86         37-1011       First-Line Supervisors/Managers of Housekeeping and Janitorial Workers       300       18.22       12.57       21.04       16.90         37-1012       First-Line Supervisors/Managers of Landscaping and Lawn Service       130       26.28       18.74       30.04       27.27         37-2011       Janitors and Cleaners, Except Maids and Housekeeping Cleaners       5,740       11.38       8.14       13.00       10.09         37-2012       Maids and Housekeeping Cleaners       10.00       9.93       8.43	35-3022	Counter Attendants, Cafeteria, Food Concession, and Coffee Shop	1,530	10.62	7.99	11.94	9.48
35-9011         Dining Room and Cafeteria Attendants and Bartender Helpers         NA         8.86         7.56         9.51         8.57           35-9021         Dishwashers         1,130         9.27         8.28         9.77         9.08           35-9031         Hosts and Hostesses, Restaurant, Lounge, and Coffee Shop         920         9.13         8.04         9.67         8.83           35-9099         Food Preparation and Serving Related Workers, All Other         40         12.03         9.69         13.20         12.39           37-0000         Building and Grounds Cleaning and Maintenance Occupations         8,830         12.11         8.26         14.04         10.86           37-1011         First-Line Supervisors/Managers of Housekeeping and Janitorial Workers         300         18.22         12.57         21.04         16.90           37-2012         First-Line Supervisors/Managers of Landscaping and Lawn Service         130         26.28         18.74         30.04         27.27           37-2012         Maids and Housekeeping Cleaners         5,740         11.38         8.14         13.00         10.09           37-2012         Pest Control Workers         100         16.12         11.90         18.22         15.21           37-3011         Landscaping a	35-3031	Waiters and Waitresses	4,270	10.49	8.35	11.57	10.01
35-9021       Dishwashers       1,130       9.27       8.28       9.77       9.09         35-9031       Hosts and Hostesses, Restaurant, Lounge, and Coffee Shop       920       9.13       8.04       9.67       8.83         35-9099       Food Preparation and Serving Related Workers, All Other       40       12.03       9.69       13.20       12.39         37-9000       Building and Grounds Cleaning and Maintenance Occupations       8,830       12.11       8.26       14.04       10.86         37-1011       First-Line Supervisors/Managers of Housekeeping and Janitorial Workers       300       18.22       12.57       21.04       16.90         37-1012       First-Line Supervisors/Managers of Landscaping and Lawn Service       130       26.28       18.74       30.04       27.27         37-2011       Janitors and Cleaners, Except Maids and Housekeeping Cleaners       5,740       11.38       8.14       13.00       10.09         37-2012       Maids and Housekeeping Cleaners       900       9.93       8.43       10.68       9.62         37-2012       Pest Control Workers       100       16.12       11.90       18.22       15.21         37-3011       Landscaping and Groundskeeping Workers       1,470       12.51       9.29       14.12	35-3041	Food Servers, Nonrestaurant	360	11.15	8.57	12.43	10.81
35-9031       Hosts and Hostesses, Restaurant, Lounge, and Coffee Shop       920       9.13       8.04       9.67       8.83         35-9099       Food Preparation and Serving Related Workers, All Other       40       12.03       9.69       13.20       12.39         37-9000       Building and Grounds Cleaning and Maintenance Occupations       8,830       12.11       8.26       14.04       10.86         37-1011       First-Line Supervisors/Managers of Housekeeping and Janitorial Workers       300       18.22       12.57       21.04       16.90         37-1012       First-Line Supervisors/Managers of Landscaping and Lawn Service       130       26.28       18.74       30.04       27.27         37-2011       Janitors and Cleaners, Except Maids and Housekeeping Cleaners       5,740       11.38       8.14       13.00       10.09         37-2012       Maids and Housekeeping Cleaners       900       9.93       8.43       10.68       9.62         37-2021       Pest Control Workers       100       16.12       11.90       18.22       15.21         37-3011       Landscaping and Groundskeeping Workers       1,470       12.51       9.29       14.12       12.34         37-3012       Pesticontrol Workers       10       16.12       11.90       18	35-9011	Dining Room and Cafeteria Attendants and Bartender Helpers	NA	8.86	7.56	9.51	8.57
35-9099       Food Preparation and Serving Related Workers, All Other       40       12.03       9.69       13.20       12.39         37-0000       Building and Grounds Cleaning and Maintenance Occupations       8,830       12.11       8.26       14.04       10.86         37-1011       First-Line Supervisors/Managers of Housekeeping and Janitorial Workers       300       18.22       12.57       21.04       16.90         37-1012       First-Line Supervisors/Managers of Landscaping and Lawn Service       130       26.28       18.74       30.04       27.27         37-2011       Janitors and Cleaners, Except Maids and Housekeeping Cleaners       5,740       11.38       8.14       13.00       10.09         37-2012       Maids and Housekeeping Cleaners       900       9.93       8.43       10.68       9.62         37-2021       Pest Control Workers       100       16.12       11.90       18.22       15.21         37-3011       Landscaping and Groundskeeping Workers       1,470       12.51       9.29       14.12       12.34         37-3012       Pesticide Handlers, Sprayers, and Applicators, Vegetation       80       19.09       14.43       21.43       20.22         37-3013       Tree Trimmers and Pruners       5,630       12.90       8.37	35-9021	Dishwashers	1,130	9.27	8.28	9.77	9.09
37-0000         Building and Grounds Cleaning and Maintenance Occupations         8,830         12.11         8.26         14.04         10.86           37-1011         First-Line Supervisors/Managers of Housekeeping and Janitorial Workers         300         18.22         12.57         21.04         16.90           37-1012         First-Line Supervisors/Managers of Landscaping and Lawn Service         130         26.28         18.74         30.04         27.27           37-2011         Janitors and Cleaners, Except Maids and Housekeeping Cleaners         5,740         11.38         8.14         13.00         10.09           37-2012         Maids and Housekeeping Cleaners         900         9.93         8.43         10.68         9.62           37-2012         Pest Control Workers         100         16.12         11.90         18.22         15.21           37-3011         Landscaping and Groundskeeping Workers         1,470         12.51         9.29         14.12         12.34           37-3012         Pesticide Handlers, Sprayers, and Applicators, Vegetation         80         19.09         14.43         21.43         20.22           37-3013         Tree Trimmers and Pruners         NA         23.05         17.77         25.70         22.84           39-0001         Per	35-9031	Hosts and Hostesses, Restaurant, Lounge, and Coffee Shop	920	9.13	8.04	9.67	8.83
37-1011       First-Line Supervisors/Managers of Housekeeping and Janitorial Workers       300       18.22       12.57       21.04       16.90         37-1012       First-Line Supervisors/Managers of Landscaping and Lawn Service       130       26.28       18.74       30.04       27.27         37-2011       Janitors and Cleaners, Except Maids and Housekeeping Cleaners       5,740       11.38       8.14       13.00       10.09         37-2012       Maids and Housekeeping Cleaners       900       9.93       8.43       10.68       9.62         37-2021       Pest Control Workers       100       16.12       11.90       18.22       15.21         37-3011       Landscaping and Groundskeeping Workers       1,470       12.51       9.29       14.12       12.34         37-3012       Pesticide Handlers, Sprayers, and Applicators, Vegetation       80       19.09       14.43       21.43       20.22         37-3013       Tree Trimmers and Pruners       NA       23.05       17.77       25.70       22.84         39-0000       Personal Care and Service Occupations       5,630       12.90       8.37       15.17       10.92         39-2021       Nonfarm Animal Trainers       50       18.06       13.67       20.26       17.80	35-9099	Food Preparation and Serving Related Workers, All Other	40	12.03	9.69	13.20	12.39
37-1011       First-Line Supervisors/Managers of Housekeeping and Janitorial Workers       300       18.22       12.57       21.04       16.90         37-1012       First-Line Supervisors/Managers of Landscaping and Lawn Service       130       26.28       18.74       30.04       27.27         37-2011       Janitors and Cleaners, Except Maids and Housekeeping Cleaners       5,740       11.38       8.14       13.00       10.09         37-2012       Maids and Housekeeping Cleaners       900       9.93       8.43       10.68       9.62         37-2021       Pest Control Workers       100       16.12       11.90       18.22       15.21         37-3011       Landscaping and Groundskeeping Workers       1,470       12.51       9.29       14.12       12.34         37-3012       Pesticide Handlers, Sprayers, and Applicators, Vegetation       80       19.09       14.43       21.43       20.22         37-3013       Tree Trimmers and Pruners       NA       23.05       17.77       25.70       22.84         39-0000       Personal Care and Service Occupations       5,630       12.90       8.37       15.17       10.92         39-2021       Nonfarm Animal Trainers       50       18.06       13.67       20.26       17.80	37-0000	Building and Grounds Cleaning and Maintenance Occupations	8.830	12.11	8.26	14.04	10.86
37-1012       First-Line Supervisors/Managers of Landscaping and Lawn Service       130       26.28       18.74       30.04       27.27         37-2011       Janitors and Cleaners, Except Maids and Housekeeping Cleaners       5,740       11.38       8.14       13.00       10.09         37-2012       Maids and Housekeeping Cleaners       900       9.93       8.43       10.68       9.62         37-2021       Pest Control Workers       100       16.12       11.90       18.22       15.21         37-3011       Landscaping and Groundskeeping Workers       1,470       12.51       9.29       14.12       12.34         37-3012       Pesticide Handlers, Sprayers, and Applicators, Vegetation       80       19.09       14.43       21.43       20.22         37-3013       Tree Trimmers and Pruners       NA       23.05       17.77       25.70       22.84         39-0000       Personal Care and Service Occupations       5,630       12.90       8.37       15.17       10.92         39-1021       First-Line Supervisors/Managers of Personal Service Workers       290       19.18       12.05       22.75       17.80         39-2021       Nonfarm Animal Caretakers       360       12.61       8.26       14.79       9.56			· · · · · · · · · · · · · · · · · · ·				
37-2011       Janitors and Cleaners, Except Maids and Housekeeping Cleaners       5,740       11.38       8.14       13.00       10.09         37-2012       Maids and Housekeeping Cleaners       900       9.93       8.43       10.68       9.62         37-2021       Pest Control Workers       100       16.12       11.90       18.22       15.21         37-3011       Landscaping and Groundskeeping Workers       1,470       12.51       9.29       14.12       12.34         37-3012       Pesticide Handlers, Sprayers, and Applicators, Vegetation       80       19.09       14.43       21.43       20.22         37-3013       Tree Trimmers and Pruners       NA       23.05       17.77       25.70       22.84         39-0000       Personal Care and Service Occupations       5,630       12.90       8.37       15.17       10.92         39-1021       First-Line Supervisors/Managers of Personal Service Workers       290       19.18       12.05       22.75       17.94         39-2021       Animal Trainers       50       18.06       13.67       20.26       17.80         39-3091       Amusement and Recreation Attendants       370       9.19       7.80       9.88       8.73         39-3093       Locker Room		, , , , , , , , , , , , , , , , , , , ,					
37-2012       Maids and Housekeeping Cleaners       900       9.93       8.43       10.68       9.62         37-2021       Pest Control Workers       100       16.12       11.90       18.22       15.21         37-3011       Landscaping and Groundskeeping Workers       1,470       12.51       9.29       14.12       12.34         37-3012       Pesticide Handlers, Sprayers, and Applicators, Vegetation       80       19.09       14.43       21.43       20.22         37-3013       Tree Trimmers and Pruners       NA       23.05       17.77       25.70       22.84         39-0000       Personal Care and Service Occupations       5,630       12.90       8.37       15.17       10.92         39-1021       First-Line Supervisors/Managers of Personal Service Workers       290       19.18       12.05       22.75       17.94         39-2011       Animal Trainers       50       18.06       13.67       20.26       17.80         39-3091       Amusement and Recreation Attendants       370       9.19       7.80       9.88       8.73         39-3093       Locker Room, Coatroom, and Dressing Room Attendants       20       9.75       8.06       10.60       9.21		, , , , , , , , , , , , , , , , , , , ,					
37-2021       Pest Control Workers       100       16.12       11.90       18.22       15.21         37-3011       Landscaping and Groundskeeping Workers       1,470       12.51       9.29       14.12       12.34         37-3012       Pesticide Handlers, Sprayers, and Applicators, Vegetation       80       19.09       14.43       21.43       20.22         37-3013       Tree Trimmers and Pruners       NA       23.05       17.77       25.70       22.84         39-0000       Personal Care and Service Occupations       5,630       12.90       8.37       15.17       10.92         39-1021       First-Line Supervisors/Managers of Personal Service Workers       290       19.18       12.05       22.75       17.94         39-2011       Animal Trainers       50       18.06       13.67       20.26       17.80         39-2021       Nonfarm Animal Caretakers       360       12.61       8.26       14.79       9.56         39-3091       Amusement and Recreation Attendants       370       9.19       7.80       9.88       8.73         39-3093       Locker Room, Coatroom, and Dressing Room Attendants       20       9.75       8.06       10.60       9.21							9.62
37-3011 Landscaping and Groundskeeping Workers       1,470       12.51       9.29       14.12       12.34         37-3012 Pesticide Handlers, Sprayers, and Applicators, Vegetation       80       19.09       14.43       21.43       20.22         37-3013 Tree Trimmers and Pruners       NA       23.05       17.77       25.70       22.84         39-0000 Personal Care and Service Occupations       5,630       12.90       8.37       15.17       10.92         39-1021 First-Line Supervisors/Managers of Personal Service Workers       290       19.18       12.05       22.75       17.94         39-2011 Animal Trainers       50       18.06       13.67       20.26       17.80         39-2021 Nonfarm Animal Caretakers       360       12.61       8.26       14.79       9.56         39-3091 Amusement and Recreation Attendants       370       9.19       7.80       9.88       8.73         39-3093 Locker Room, Coatroom, and Dressing Room Attendants       20       9.75       8.06       10.60       9.21							
37-3012       Pesticide Handlers, Sprayers, and Applicators, Vegetation       80       19.09       14.43       21.43       20.22         37-3013       Tree Trimmers and Pruners       NA       23.05       17.77       25.70       22.84         39-0000       Personal Care and Service Occupations       5,630       12.90       8.37       15.17       10.92         39-1021       First-Line Supervisors/Managers of Personal Service Workers       290       19.18       12.05       22.75       17.94         39-2011       Animal Trainers       50       18.06       13.67       20.26       17.80         39-2021       Nonfarm Animal Caretakers       360       12.61       8.26       14.79       9.56         39-3091       Amusement and Recreation Attendants       370       9.19       7.80       9.88       8.73         39-3093       Locker Room, Coatroom, and Dressing Room Attendants       20       9.75       8.06       10.60       9.21							12.34
37-3013       Tree Trimmers and Pruners       NA       23.05       17.77       25.70       22.84         39-0000       Personal Care and Service Occupations       5,630       12.90       8.37       15.17       10.92         39-1021       First-Line Supervisors/Managers of Personal Service Workers       290       19.18       12.05       22.75       17.94         39-2011       Animal Trainers       50       18.06       13.67       20.26       17.80         39-2021       Nonfarm Animal Caretakers       360       12.61       8.26       14.79       9.56         39-3091       Amusement and Recreation Attendants       370       9.19       7.80       9.88       8.73         39-3093       Locker Room, Coatroom, and Dressing Room Attendants       20       9.75       8.06       10.60       9.21							20.22
39-1021       First-Line Supervisors/Managers of Personal Service Workers       290       19.18       12.05       22.75       17.94         39-2011       Animal Trainers       50       18.06       13.67       20.26       17.80         39-2021       Nonfarm Animal Caretakers       360       12.61       8.26       14.79       9.56         39-3091       Amusement and Recreation Attendants       370       9.19       7.80       9.88       8.73         39-3093       Locker Room, Coatroom, and Dressing Room Attendants       20       9.75       8.06       10.60       9.21	37-3013	· · · · · · · · · · · · · · · · · · ·	NA	23.05		25.70	22.84
39-1021       First-Line Supervisors/Managers of Personal Service Workers       290       19.18       12.05       22.75       17.94         39-2011       Animal Trainers       50       18.06       13.67       20.26       17.80         39-2021       Nonfarm Animal Caretakers       360       12.61       8.26       14.79       9.56         39-3091       Amusement and Recreation Attendants       370       9.19       7.80       9.88       8.73         39-3093       Locker Room, Coatroom, and Dressing Room Attendants       20       9.75       8.06       10.60       9.21	39-0000	Personal Care and Service Occupations	5,630	12.90	8.37	15.17	10.92
39-2011 Animal Trainers       50       18.06       13.67       20.26       17.80         39-2021 Nonfarm Animal Caretakers       360       12.61       8.26       14.79       9.56         39-3091 Amusement and Recreation Attendants       370       9.19       7.80       9.88       8.73         39-3093 Locker Room, Coatroom, and Dressing Room Attendants       20       9.75       8.06       10.60       9.21							17.94
39-2021 Nonfarm Animal Caretakers       360       12.61       8.26       14.79       9.56         39-3091 Amusement and Recreation Attendants       370       9.19       7.80       9.88       8.73         39-3093 Locker Room, Coatroom, and Dressing Room Attendants       20       9.75       8.06       10.60       9.21		· •					17.80
39-3091 Amusement and Recreation Attendants       370       9.19       7.80       9.88       8.73         39-3093 Locker Room, Coatroom, and Dressing Room Attendants       20       9.75       8.06       10.60       9.21							9.56
39-3093 Locker Room, Coatroom, and Dressing Room Attendants 20 9.75 8.06 10.60 9.21							8.73
							9.21
	39-4011	Embalmers	NA	22.43	12.21	27.55	18.00

CODE	OCCUPATIONAL TITLES	Empl	(\$)Mean	(\$)Entry	(\$)Exp	(\$)Median
39-4021	Funeral Attendants	80	14.93	9.84	17.47	12.46
39-5012	Hairdressers, Hairstylists, and Cosmetologists	860	16.56	10.06	19.81	15.44
39-5092	Manicurists and Pedicurists	40	12.00	8.61	13.69	12.96
39-5093	Shampooers	300	8.42	7.61	8.83	8.11
39-5094	Skin Care Specialists	90	18.01	11.17	21.43	18.06
39-6011	Baggage Porters and Bellhops	10	9.94	8.17	10.83	9.89
39-6021	Tour Guides and Escorts	160	11.74	8.66	13.28	10.97
39-6032	Transportation Attendants, Except Flight Attendants and Baggage Porters	30	11.42	8.70	12.77	11.37
39-9011	Child Care Workers	830	9.23	8.16	9.77	8.89
39-9021	Personal and Home Care Aides	NA	10.39	8.43	11.38	10.52
39-9031	Fitness Trainers and Aerobics Instructors	820	13.03	9.06	15.01	11.70
39-9032	Recreation Workers	540	11.80	8.64	13.39	10.86
39-9099	Personal Care and Service Workers, All Other	20	11.15	8.18	12.64	9.65
<u>41-0000</u>	Sales and Related Occupations	30,330	18.45	8.23	23.56	12.36
41-1011	First-Line Supervisors/Managers of Retail Sales Workers	2,360	20.93	14.05	24.37	19.38
41-1012	First-Line Supervisors/Managers of Non-Retail Sales Workers	440	37.83	22.04	45.72	31.43
41-2011	Cashiers	7,780	9.60	8.07	10.36	8.99
41-2021	Counter and Rental Clerks	1,030	12.72	8.05	15.05	10.76
41-2022	Parts Salespersons	450	13.44	8.40	15.96	11.87
41-2031	Retail Salespersons	9,250	11.70	8.11	13.49	9.82
41-3011	Advertising Sales Agents	130	26.75	12.16	34.05	20.00
41-3021	Insurance Sales Agents	810	28.45	16.91	34.22	23.38
41-3031	Securities, Commodities, and Financial Services Sales Agents	1,350	46.35	19.50	59.77	40.20
41-3041	Travel Agents	120	14.77	10.93	16.69	14.12
41-3099	Sales Representatives, Services, All Other	1,760	28.84	16.85	34.84	26.36
41-4011	Sales Reps., Wholesale and Manuf., Technical and Scientific Products	1,400	41.41	25.89	49.17	38.25
41-4012	Sales Reps., Wholesale and Manuf., Except Tech. and Scientific Products	1,700	33.95	18.91	41.46	29.83
41-9011	Demonstrators and Product Promoters	260	13.07	8.19	15.51	9.52
41-9022	Real Estate Sales Agents	470	22.52	15.20	26.19	19.90
41-9031	Sales Engineers	180	41.38	27.17	48.49	43.89
41-9041	Telemarketers	470	13.53	10.86	14.86	13.66
41-9091	Door-to-Door Sales Workers, News and Street Vendors, and Related Workers	160	9.91	8.16	10.78	9.29
41-9099	Sales and Related Workers, All Other	NA	27.28	14.43	33.70	26.87

CODE	OCCUPATIONAL TITLES	Empl	(\$)Mean	(\$)Entry	(\$)Exp	(\$)Median
43-0000	Office and Administrative Support Occupations	55,070	17.15	10.84	20.31	16.04
43-1011	First-Line Supervisors/Managers of Office and Admin. Support Workers	3,380	26.45	17.99	30.68	25.26
43-2011	Switchboard Operators, Including Answering Service	280	13.06	9.71	14.74	12.97
43-3011	Bill and Account Collectors	2,210	16.24	12.79	17.96	15.58
43-3021	Billing and Posting Clerks and Machine Operators	1,600	17.05	12.98	19.09	16.97
43-3031	Bookkeeping, Accounting, and Auditing Clerks	4,200	17.96	13.04	20.42	17.54
43-3051	Payroll and Timekeeping Clerks	240	18.48	14.44	20.50	18.67
43-3061	Procurement Clerks	130	17.34	11.82	20.10	18.14
43-3071	Tellers	1,220	12.25	10.33	13.21	11.98
43-4011	Brokerage Clerks	140	21.88	15.12	25.26	21.07
43-4021	Correspondence Clerks	90	16.34	12.93	18.04	16.46
43-4031	Court, Municipal, and License Clerks	100	16.14	11.74	18.34	15.79
43-4041	Credit Authorizers, Checkers, and Clerks	640	18.17	14.79	19.86	17.90
43-4051	Customer Service Representatives	7,380	18.69	12.02	22.02	17.06
43-4061	Eligibility Interviewers, Government Programs	70	17.84	13.96	19.79	17.56
43-4071	File Clerks	560	12.89	9.52	14.57	12.31
43-4081	Hotel, Motel, and Resort Desk Clerks	260	10.35	8.54	11.25	10.38
43-4111	Interviewers, Except Eligibility and Loan	350	16.57	14.04	17.84	16.60
43-4121	Library Assistants, Clerical	230	9.80	8.08	10.66	8.86
43-4131	Loan Interviewers and Clerks	960	19.30	13.81	22.04	18.83
43-4141	New Accounts Clerks	300	16.11	13.35	17.49	16.23
43-4151	Order Clerks	640	18.74	11.63	22.30	21.06
43-4161	Human Resources Assistants, Except Payroll and Timekeeping	240	18.14	13.99	20.21	17.93
43-4171	Receptionists and Information Clerks	2,430	12.24	9.25	13.73	11.96
43-4181	Reservation and Transportation Ticket Agents and Travel Clerks	90	10.67	9.05	11.47	9.62
43-4199	Information and Record Clerks, All Other	210	19.21	15.37	21.13	19.04
43-5021	Couriers and Messengers	260	12.81	9.26	14.58	11.58
43-5032	Dispatchers, Except Police, Fire, and Ambulance	600	20.53	12.16	24.72	19.57
43-5041	Meter Readers, Utilities	130	21.81	17.78	23.82	22.11
43-5051	Postal Service Clerks	140	24.95	23.80	25.52	25.26
43-5052	Postal Service Mail Carriers	630	24.06	20.99	25.59	25.27
43-5053	Postal Service Mail Sorters, Processors, and Processing Machine Operators	450	24.49	22.82	25.32	25.25
43-5061	Production, Planning, and Expediting Clerks	400	21.13	12.64	25.37	21.13
43-5071	Shipping, Receiving, and Traffic Clerks	1,470	14.50	9.39	17.05	13.64
43-5081	Stock Clerks and Order Fillers	3,790	11.36	8.29	12.90	10.56
43-5111	Weighers, Measurers, Checkers, and Samplers, Recordkeeping	100	14.31	9.02	16.96	13.53

CODE	OCCUPATIONAL TITLES	Empl	(\$)Mean	(\$)Entry	(\$)Exp	(\$)Median
43-6011	Executive Secretaries and Administrative Assistants	2,890	23.23	17.38	26.16	22.99
43-6012	Legal Secretaries	950	24.24	18.33	27.20	24.56
43-6013	Medical Secretaries	1,950	16.62	12.79	18.54	16.47
43-6014	Secretaries, Except Legal, Medical, and Executive	3,440	16.39	12.11	18.53	15.92
43-9011	Computer Operators	280	18.51	13.98	20.77	18.04
43-9021	Data Entry Keyers	840	12.89	9.41	14.62	12.69
43-9022	Word Processors and Typists	190	17.14	12.03	19.69	16.05
43-9031	Desktop Publishers	30	21.85	15.53	25.01	21.72
43-9041	Insurance Claims and Policy Processing Clerks	670	18.35	14.03	20.50	17.84
43-9051	Mail Clerks and Mail Machine Operators, Except Postal Service	290	12.62	8.64	14.60	12.11
43-9061	Office Clerks, General	6,960	13.56	8.86	15.91	13.05
43-9071	Office Machine Operators, Except Computer	160	12.90	8.26	15.22	13.19
43-9081	Proofreaders and Copy Markers	10	21.12	16.75	23.30	20.85
43-9199	Office and Administrative Support Workers, All Other	280	15.40	10.82	17.69	14.38
<u>45-0000</u>	Farming, Fishing, and Forestry Occupations	140	15.62	10.64	18.10	15.24
45-2092	Farmworkers and Laborers, Crop, Nursery, and Greenhouse	10	12.61	8.85	14.49	11.44
45-2093	Farmworkers, Farm and Ranch Animals	NA	13.83	10.26	15.62	13.10
<u>47-0000</u>	Construction and Extraction Occupations	11,210	22.54	14.01	26.81	21.11
47-1011	First-Line Super./Managers of Construction Trades and Extraction Workers	1,380	32.05	23.93	36.11	31.16
47-2021	Brickmasons and Blockmasons	200	23.92	19.37	26.20	23.52
47-2031	Carpenters	1,290	23.96	17.09	27.40	22.40
47-2041	Carpet Installers	50	20.94	15.57	23.62	21.34
47-2044	Tile and Marble Setters	NA	25.52	19.88	28.34	25.54
47-2051	Cement Masons and Concrete Finishers	350	22.64	16.55	25.68	22.34
47-2061	Construction Laborers	1,790	15.22	10.78	17.45	14.44
47-2071	Paving, Surfacing, and Tamping Equipment Operators	200	19.96	15.18	22.35	18.66
47-2073	Operating Engineers and Other Construction Equipment Operators	740	22.27	15.02	25.89	20.39
47-2081	Drywall and Ceiling Tile Installers	190	23.07	16.74	26.24	23.45
47-2111	Electricians	1,230	24.86	16.06	29.26	24.13
47-2131	Insulation Workers, Floor, Ceiling, and Wall	NA	16.16	14.04	17.22	
47-2132	Insulation Workers, Mechanical	120	20.42	14.72	23.27	19.45
47-2141	Painters, Construction and Maintenance	530	18.13	13.41	20.49	17.27

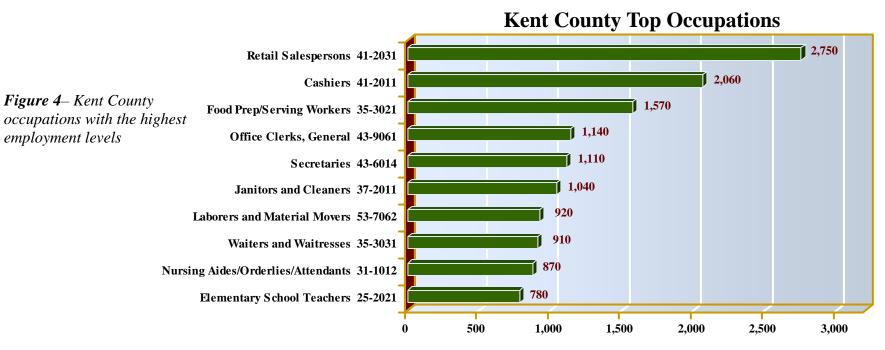
CODE	OCCUPATIONAL TITLES	Empl	(\$)Mean	(\$)Entry	(\$)Exp	(\$)Median
47-2151	Pipelayers	50	19.09	15.20	21.03	17.99
47-2152	Plumbers, Pipefitters, and Steamfitters	1,190	25.60	17.74	29.53	25.57
47-2161	Plasterers and Stucco Masons	NA	20.04	18.29	20.91	20.47
47-2181	Roofers	190	19.30	13.89	22.01	17.68
47-2211	Sheet Metal Workers	270	24.15	15.80	28.32	23.66
47-2221	Structural Iron and Steel Workers	120	21.04	17.50	22.81	19.76
47-3011	HelpersBrick-, Block-, Stonemasons, and Tile and Marble Setters	80	13.94	11.13	15.34	14.14
47-3012	HelpersCarpenters	110	12.48	9.08	14.19	12.02
47-3013	HelpersElectricians	200	13.36	9.87	15.10	13.17
47-3015	HelpersPipelayers, Plumbers, Pipefitters, and Steamfitters	70	11.64	9.81	12.56	11.43
47-3019	Helpers, Construction Trades, All Other	NA	11.53	9.93	12.33	11.44
47-4011	Construction and Building Inspectors	260	22.99	17.45	25.76	21.91
47-4041	Hazardous Materials Removal Workers	120	20.72	15.27	23.45	21.47
47-4051	Highway Maintenance Workers	NA	14.49	13.71	14.88	14.53
47-4071	Septic Tank Servicers and Sewer Pipe Cleaners	20	18.11	14.36	19.99	18.00
47-4099	Construction and Related Workers, All Other	10	13.44	10.95	14.68	13.40
<u>49-0000</u>	Installation, Maintenance, and Repair Occupations	10,160	22.61	13.67	27.08	22.24
49-1011	First-Line Supervisors/Managers of Mechanics, Installers, and Repairers	650	32.50	23.09	37.20	32.38
49-2011	Computer, Automated Teller, and Office Machine Repairers	120	16.49	8.87	20.30	13.57
49-2022	Telecom. Equipment Installers and Repairers, Except Line Installers	210	22.86	12.29	28.15	25.24
49-2091	Avionics Technicians	30	24.57	18.69	27.51	25.16
49-2094	Electrical and Electronics Repairers, Commercial and Industrial Equipment	270	29.62	22.94	32.95	30.24
49-2095	Electrical and Electronics Repairers, Powerhouse, Substation, and Relay	280	32.29	28.47	34.19	32.46
49-2096	Electronic Equipment Installers and Repairers, Motor Vehicles	40	13.72	11.18	14.99	13.99
49-2097	Electronic Home Entertainment Equipment Installers and Repairers	100	13.42	10.99	14.63	12.89
49-2098	Security and Fire Alarm Systems Installers	NA	24.70	17.79	28.16	22.96
49-3011	Aircraft Mechanics and Service Technicians	220	27.54	20.08	31.28	27.44
49-3021	Automotive Body and Related Repairers	240	19.54	11.82	23.40	18.18
49-3023	Automotive Service Technicians and Mechanics	1,300	20.34	13.66	23.68	19.57
49-3031	Bus and Truck Mechanics and Diesel Engine Specialists	230	23.65	17.86	26.54	23.03
49-3042	Mobile Heavy Equipment Mechanics, Except Engines	280	22.67	17.34	25.33	23.17
49-3051	Motorboat Mechanics	20	19.75	15.43	21.92	19.72
49-3053	Outdoor Power Equipment and Other Small Engine Mechanics	NA	18.99	14.74	21.11	18.44
49-3093	Tire Repairers and Changers	150	12.53	8.66	14.46	11.03

49-9011   Mechanical Door Repairers   NA   18.04   16.94   18.59   17.76	CODE	OCCUPATIONAL TITLES	Empl	(\$)Mean	(\$)Entry	(\$)Exp	(\$)Median
49-9021         Heating, Air Conditioning, and Refrigeration Mechanics and Installers         870         21.98         16.10         24.92         21.43           49-9031         Horne Appliance Repairers         50         15.82         9.60         18.93         14.29           49-9041         Muldustrial Machinery Mechanics         340         26.23         19.44         29.62         25.64           49-9042         Maintenance and Repair Workers, General         2.020         18.40         11.55         21.82         17.60           49-9043         Maintenance Workers, Machinery         NA         22.00         18.11         23.95         21.82           49-9044         Maintenance and Repair Morkers, Machinery         NA         22.00         18.11         23.95         21.82           49-9051         Electrical Power-Line Installers and Repairers         260         30.89         24.22         34.22         30.82           49-9052         Medical Equipment Repairers         12.00         21.55         16.84         23.91         20.82           49-9069         Precision Instrument and Equipment Repairers         NA         12.30         9.21         13.84         11.55           49-9091         Locksmiths and Safe Repairers         NA         18.62<	49-9011	Mechanical Door Repairers	NA	18.04	16.94	18.59	17.76
49-9031         Home Appliance Repairers         50         15.82         9.60         18.93         14.29           49-9041         Industrian Machinery Mechanics         34         26.23         19.44         29.62         25.64           49-9042         Maintenance and Repair Workers, General         2,000         18.40         11.55         21.82         17.60           49-9043         Maintenance Workers, Machinery         NA         22.00         18.11         23.95         21.82           49-9044         Maillwrights         80         28.66         18.64         33.76         31.57           49-9051         Electrical Power-Line Installers and Repairers         260         30.89         24.22         34.22         30.82           49-9051         Electrical Power-Line Installers and Repairers         1,20         26.10         19.72         29.58         27.63           49-9052         Telecommunications Line Installers and Repairers         1,20         26.10         19.72         29.58         27.63           49-9051         Civic vending and Mausement Machines Provisors All Other         40         25.30         19.55         28.17         28.19           49-9094         Locksmiths and Safe Repairers         All Other         25.00         <	49-9012	Control and Valve Installers and Repairers, Except Mechanical Door	90	30.56	26.67	32.51	31.98
49-9041         Industrial Machinery Mechanics         340         26.23         19.44         29.62         25.64           49-9042         Maintenance and Repair Workers, General         2,020         18.40         11.55         21.82         17.60           49-9044         Maintenance workers, Machinery         NA         22.00         18.11         23.95         21.82           49-9045         Electrical Power-Line Installers and Repairers         260         30.89         24.22         34.22         30.82           49-9052         Telecommunications Line Installers and Repairers         1,230         26.30         19.72         29.58         27.63           49-9052         Medical Equipment Repairers         120         21.55         16.84         23.91         20.85           49-9062         Medical Equipment Repairers         110 ther         40         25.30         19.55         28.17         26.89           49-9081         Coin, Vending, and Amusement Machine Servicers and Repairers         NA         12.30         9.21         13.84         11.55           49-9094         Locksmiths and Safe Repairers         NA         18.62         9.39         23.23         18.49           49-9099         Installation, Maintenance, and Repair Workers	49-9021	Heating, Air Conditioning, and Refrigeration Mechanics and Installers	870	21.98	16.10	24.92	21.43
49-9042         Maintenance and Repair Workers, General         2,020         18.40         11.55         21.82         17.60           49-9043         Maintenance Workers, Machinery         NA         22.00         18.11         23.95         21.82           49-9044         Millwrights         80         28.66         18.46         33.76         31.57           49-9051         Electrical Power-Line Installers and Repairers         20         30.89         24.22         34.22         30.82           49-9052         Telecommunications Line Installers and Repairers         120         21.55         16.84         23.91         20.85           49-9069         Precision Instrument Repairers         110         25.30         19.75         28.17         26.19           49-9091         Coin, Vending, and Amusement Machine Servicers and Repairers         NA         12.30         9.21         13.84         11.55           49-9098         Locksmiths and Safe Repairers         NA         18.62         9.93         23.23         18.49           49-9098         Installation, Maintenance, and Repair Workers         270         13.91         9.43         16.16         12.81           49-9099         Installation, Maintenance, and Repair Workers, All Other         20         <	49-9031	Home Appliance Repairers	50	15.82	9.60	18.93	14.29
49-9043 Maintenance Workers, Machinery         NA         22.00         18.11         23.95         21.82           49-9044 Millwrights         80         28.66         18.46         33.76         31.57           49-9051 Electrical Power-Line Installers and Repairers         260         30.89         24.22         34.22         30.82           49-9052 Telecommunications Line Installers and Repairers         1,230         26.30         19.72         29.58         27.63           49-9052 Medical Equipment Repairers All Other         40         25.30         19.55         28.17         26.19           49-9069 Precision Instrument and Equipment Repairers, All Other         40         25.30         19.55         28.17         26.19           49-9091 Coin, Vending, and Amusement Machine Servicers and Repairers         NA         12.30         9.21         13.84         11.55           49-9092 Locksmiths and Safe Repairers         NA         18.62         9.39         23.23         18.15           49-9099 Installation, Maintenance, and Repair Workers         270         13.91         9.43         16.16         12.81           49-9099 Installation, Maintenance, and Repair Workers, All Other         200         18.73         12.55         21.82         18.52           51-000 Production Occupations <td>49-9041</td> <td>Industrial Machinery Mechanics</td> <td>340</td> <td>26.23</td> <td>19.44</td> <td>29.62</td> <td>25.64</td>	49-9041	Industrial Machinery Mechanics	340	26.23	19.44	29.62	25.64
49-9044         Millwrights         80         28.66         18.46         33.76         31.57           49-9051         Electrical Power-Line Installers and Repairers         1,230         26.30         19.72         29.58         27.63           49-9052         Medical Equipment Repairers         1,230         26.30         19.72         29.58         27.63           49-9062         Medical Equipment Repairers         120         21.55         16.84         23.91         20.85           49-9069         Precision Instrument and Equipment Repairers, All Other         40         25.30         19.55         28.17         26.19           49-9091         Coin, Vending, and Amusement Machine Servicers and Repairers         NA         18.62         9.39         23.23         18.49           49-9094         Locksmiths and Safe Repairers         NA         18.62         9.39         23.23         18.49           49-9098         HelpersInstallation, Maintenance, and Repair Workers         270         13.91         9.43         16.16         12.81           49-9098         Installation, Maintenance, and Repair Workers, All Other         10.92         19.39         10.46         23.85         17.80           51-0001         Froduction Occupations         10.92	49-9042	Maintenance and Repair Workers, General	2,020	18.40	11.55	21.82	17.60
49-9051         Electrical Power-Line Installers and Repairers         260         30.89         24.22         34.22         30.82           49-9052         Telecommunications Line Installers and Repairers         1,230         26.30         19.72         29.58         27.63           49-9069         Precision Instrument and Equipment Repairers, All Other         40         25.30         19.55         28.17         26.19           49-9091         Coin, Vending, and Amusement Machine Servicers and Repairers         NA         12.30         9.21         13.84         11.55           49-9094         Locksmiths and Safe Repairers         NA         18.62         9.39         23.23         18.49           49-9098         HelpersInstallation, Maintenance, and Repair Workers         270         13.91         9.43         16.16         12.81           49-9099         Installation, Maintenance, and Repair Workers, All Other         200         18.73         12.55         21.82         18.52           51-000         Production Occupations         10,920         19.39         10.46         23.85         17.85           51-001         First-Line Supervisors/Managers of Production and Operating Workers         830         31.73         23.10         36.04         30.29           51-2012	49-9043	Maintenance Workers, Machinery	NA	22.00	18.11	23.95	21.82
49-952 Telecommunications Line Installers and Repairers         1,230         26.30         19.72         29.58         27.63           49-9062 Medical Equipment Repairers         120         21.55         16.84         23.91         20.85           49-9069 Precision Instrument and Equipment Repairers All Other         40         25.30         19.55         28.17         26.19           49-9091 Coin, Vending, and Amusement Machine Servicers and Repairers         NA         12.30         9.21         13.84         11.55           49-9094 Locksmiths and Safe Repairers         NA         18.62         9.39         23.23         18.49           49-9099 Installation, Maintenance, and Repair Workers         270         13.91         9.43         16.16         12.81           49-9099 Installation, Maintenance, and Repair Workers, All Other         200         18.73         12.55         21.82         18.52           51-000 Production Occupations         10,920         19.39         10.46         23.85         17.85           51-1011 First-Line Supervisors/Managers of Production and Operating Workers         830         31.73         23.10         36.04         30.29           51-2021 Electrical and Electronic Equipment Assemblers         370         17.97         12.35         20.78         18.15	49-9044	Millwrights	80	28.66	18.46	33.76	31.57
49-952 Telecommunications Line Installers and Repairers         1,230         26.30         19.72         29.58         27.63           49-9062 Medical Equipment Repairers         120         21.55         16.84         23.91         20.85           49-9069 Precision Instrument and Equipment Repairers All Other         40         25.30         19.55         28.17         26.19           49-9091 Coin, Vending, and Amusement Machine Servicers and Repairers         NA         12.30         9.21         13.84         11.55           49-9094 Locksmiths and Safe Repairers         NA         18.62         9.39         23.23         18.49           49-9099 Installation, Maintenance, and Repair Workers         270         13.91         9.43         16.16         12.81           49-9099 Installation, Maintenance, and Repair Workers, All Other         200         18.73         12.55         21.82         18.52           51-000 Production Occupations         10,920         19.39         10.46         23.85         17.85           51-1011 First-Line Supervisors/Managers of Production and Operating Workers         830         31.73         23.10         36.04         30.29           51-2021 Electrical and Electronic Equipment Assemblers         370         17.97         12.35         20.78         18.15	49-9051	Electrical Power-Line Installers and Repairers	260	30.89	24.22	34.22	30.82
49-9069         Precision Instrument and Equipment Repairers, All Other         40         25.30         19.55         28.17         26.19           49-9091         Coin, Vending, and Amusement Machine Servicers and Repairers         NA         12.30         9.21         13.84         11.55           49-9094         Locksmiths and Safe Repairers         NA         18.62         9.39         23.23         18.49           49-9098         HelpersInstallation, Maintenance, and Repair Workers         270         13.91         9.43         16.16         12.81           49-9099         Installation, Maintenance, and Repair Workers, All Other         200         18.73         12.55         21.82         18.52           51-000         Production Occupations         10,920         19.39         10.46         23.85         17.85           51-1011         First-Line Supervisors/Managers of Production and Operating Workers         830         31.73         23.10         36.04         30.29           51-2022         Electrical and Electronic Equipment Assemblers         370         17.97         12.35         20.78         18.15           51-2021         Electrical Metal Fabricators and Fitters         150         18.50         14.20         20.66         17.80           51-2022 <t< td=""><td>49-9052</td><td></td><td>1,230</td><td>26.30</td><td>19.72</td><td>29.58</td><td>27.63</td></t<>	49-9052		1,230	26.30	19.72	29.58	27.63
49-9091         Coin, Vending, and Amusement Machine Servicers and Repairers         NA         12.30         9.21         13.84         11.55           49-9094         Locksmiths and Safe Repairers         NA         18.62         9.39         23.23         18.49           49-9089         HelpersInstallation, Maintenance, and Repair Workers         270         13.91         9.43         16.16         12.81           49-9099         Installation, Maintenance, and Repair Workers, All Other         200         18.73         12.55         21.82         18.52           51-0000         Production Occupations         10,920         19.39         10.46         23.85         17.85           51-1011         First-Line Supervisors/Managers of Production and Operating Workers         830         31.73         23.10         36.04         30.29           51-2022         Electrical and Electronic Equipment Assemblers         370         17.97         12.35         20.78         18.15           51-2021         Structural Metal Fabricators and Fitters         150         18.50         14.20         20.66         17.80           51-2091         Assemblers and Fabricators, All Other         1,330         23.77         13.67         28.81         27.85           51-3011         Bakers	49-9062	Medical Equipment Repairers	120	21.55	16.84	23.91	20.85
49-9094         Locksmiths and Safe Repairers         NA         18.62         9.39         23.23         18.49           49-9098         HelpersInstallation, Maintenance, and Repair Workers         270         13.91         9.43         16.16         12.81           49-9099         Installation, Maintenance, and Repair Workers, All Other         200         18.73         12.55         21.82         18.52           51-0000         Production Occupations         10,920         19.39         10.46         23.85         17.85           51-1011         First-Line Supervisors/Managers of Production and Operating Workers         830         31.73         23.10         36.04         30.29           51-2021         Electrical and Electronic Equipment Assemblers         370         17.97         12.35         20.78         18.15           51-2012         Structural Metal Fabricators and Fitters         150         18.50         14.20         20.66         17.80           51-2012         Team Assemblers         400         15.25         10.67         17.54         15.24           51-2029         Assemblers and Fabricators, All Other         1,330         23.77         13.67         28.81         27.85           51-3021         Butchers and Meat Cutters         120	49-9069	Precision Instrument and Equipment Repairers, All Other	40	25.30	19.55	28.17	26.19
49-9098         HelpersInstallation, Maintenance, and Repair Workers         270         13.91         9.43         16.16         12.81           49-9099         Installation, Maintenance, and Repair Workers, All Other         200         18.73         12.55         21.82         18.52           51-0000         Production Occupations         10,920         19.39         10.46         23.85         17.85           51-1011         First-Line Supervisors/Managers of Production and Operating Workers         830         31.73         23.10         36.04         30.29           51-2022         Electrical and Electronic Equipment Assemblers         370         17.97         12.35         20.78         18.15           51-2041         Structural Metal Fabricators and Fitters         150         18.50         14.20         20.66         17.80           51-2092         Team Assemblers         400         15.25         10.67         17.54         15.24           51-2093         Assemblers and Fabricators, All Other         1,330         23.77         13.67         28.81         27.85           51-3011         Bakers         180         13.78         10.11         15.62         13.06           51-3021         Butchers and Meat Cutters         120         16.22	49-9091	Coin, Vending, and Amusement Machine Servicers and Repairers	NA	12.30	9.21	13.84	11.55
49-9099         Installation, Maintenance, and Repair Workers, All Other         200         18.73         12.55         21.82         18.52           51-0000         Production Occupations         10,920         19.39         10.46         23.85         17.85           51-1011         First-Line Supervisors/Managers of Production and Operating Workers         830         31.73         23.10         36.04         30.29           51-2021         Electrical and Electronic Equipment Assemblers         370         17.97         12.35         20.78         18.15           51-2041         Structural Metal Fabricators and Fitters         150         18.50         14.20         20.66         17.80           51-2041         Structural Metal Fabricators and Fitters         150         18.50         14.20         20.66         17.80           51-2021         Team Assemblers         400         15.25         10.67         17.54         15.24           51-2092         Team Assemblers and Fabricators, All Other         1,330         23.77         13.67         28.81         27.85           51-3011         Bakers         180         13.78         10.11         15.62         13.06           51-3021         Butchers and Meat Cutters         120         16.22         <	49-9094	Locksmiths and Safe Repairers	NA	18.62	9.39	23.23	18.49
51-0000         Production Occupations         10,920         19.39         10.46         23.85         17.85           51-1011         First-Line Supervisors/Managers of Production and Operating Workers         830         31.73         23.10         36.04         30.29           51-2022         Electrical and Electronic Equipment Assemblers         370         17.97         12.35         20.78         18.15           51-2041         Structural Metal Fabricators and Fitters         150         18.50         14.20         20.66         17.80           51-2092         Team Assemblers         400         15.25         10.67         17.54         15.24           51-2099         Assemblers and Fabricators, All Other         1,330         23.77         13.67         28.81         27.85           51-3011         Bakers         180         13.78         10.11         15.62         13.06           51-3021         Butchers and Meat Cutters         120         16.22         12.12         18.27         16.06           51-4011         Computer-Controlled Machine Tool Operators, Metal and Plastic         10         23.00         15.99         26.51         20.65           51-4022         Rolling Machine Setters, Operators, and Tenders, Metal and Plastic         NA	49-9098	HelpersInstallation, Maintenance, and Repair Workers	270	13.91	9.43	16.16	12.81
51-1011       First-Line Supervisors/Managers of Production and Operating Workers       830       31.73       23.10       36.04       30.29         51-2022       Electrical and Electronic Equipment Assemblers       370       17.97       12.35       20.78       18.15         51-2041       Structural Metal Fabricators and Fitters       150       18.50       14.20       20.66       17.80         51-2092       Team Assemblers       400       15.25       10.67       17.54       15.24         51-2099       Assemblers and Fabricators, All Other       1,330       23.77       13.67       28.81       27.85         51-3011       Bakers       180       13.78       10.11       15.62       13.06         51-3021       Butchers and Meat Cutters       120       16.22       12.12       18.27       16.06         51-4011       Computer-Controlled Machine Tool Operators, Metal and Plastic       120       17.00       12.38       19.31       15.47         51-4012       Numerical Tool and Process Control Programmers       10       23.00       15.99       26.51       20.64         51-4023       Rolling Machine Setters, Operators, and Tenders, Metal and Plastic       NA       14.80       10.62       16.89       13.26	49-9099	Installation, Maintenance, and Repair Workers, All Other	200	18.73	12.55	21.82	18.52
51-1011       First-Line Supervisors/Managers of Production and Operating Workers       830       31.73       23.10       36.04       30.29         51-2022       Electrical and Electronic Equipment Assemblers       370       17.97       12.35       20.78       18.15         51-2041       Structural Metal Fabricators and Fitters       150       18.50       14.20       20.66       17.80         51-2092       Team Assemblers       400       15.25       10.67       17.54       15.24         51-2099       Assemblers and Fabricators, All Other       1,330       23.77       13.67       28.81       27.85         51-3011       Bakers       180       13.78       10.11       15.62       13.06         51-3021       Butchers and Meat Cutters       120       16.22       12.12       18.27       16.06         51-4011       Computer-Controlled Machine Tool Operators, Metal and Plastic       120       17.00       12.38       19.31       15.47         51-4012       Numerical Tool and Process Control Programmers       10       23.00       15.99       26.51       20.64         51-4023       Rolling Machine Setters, Operators, and Tenders, Metal and Plastic       NA       14.80       10.62       16.89       13.26	51-0000	Production Occupations	10 920	19 39	10 46	23.85	17 85
51-2022       Electrical and Electronic Equipment Assemblers       370       17.97       12.35       20.78       18.15         51-2041       Structural Metal Fabricators and Fitters       150       18.50       14.20       20.66       17.80         51-2092       Team Assemblers       400       15.25       10.67       17.54       15.24         51-2099       Assemblers and Fabricators, All Other       1,330       23.77       13.67       28.81       27.85         51-3011       Bakers       180       13.78       10.11       15.62       13.06         51-3021       Butchers and Meat Cutters       120       16.22       12.12       18.27       16.06         51-3021       Butchers and Meat Cutters       120       16.22       12.12       18.27       16.06         51-3021       Butchers and Meat Cutters       120       16.22       12.12       18.27       16.06         51-4011       Computer-Controlled Machine Tool Operators, Metal and Plastic       120       17.00       12.38       19.31       15.47         51-4023       Rolling Machine Setters, Operators, and Tenders, Metal and Plastic       NA       14.80       10.62       16.89       13.26         51-4031       Cutting, Punching, and Press Machin							
51-2041       Structural Metal Fabricators and Fitters       150       18.50       14.20       20.66       17.80         51-2092       Team Assemblers       400       15.25       10.67       17.54       15.24         51-2099       Assemblers and Fabricators, All Other       1,330       23.77       13.67       28.81       27.85         51-3011       Bakers       180       13.78       10.11       15.62       13.06         51-3021       Butchers and Meat Cutters       120       16.22       12.12       18.27       16.06         51-4011       Computer-Controlled Machine Tool Operators, Metal and Plastic       120       17.00       12.38       19.31       15.47         51-4012       Numerical Tool and Process Control Programmers       10       23.00       15.99       26.51       20.64         51-4023       Rolling Machine Setters, Operators, and Tenders, Metal and Plastic       NA       14.80       10.62       16.89       13.26         51-4031       Cutting, Punching, and Press Machine Operators, Metal and Plastic       200       14.05       10.92       15.62       13.79         51-4032       Drilling and Boring Machine Tool Operators and Tenders, Metal and Plastic       40       14.51       12.87       15.33       13.48		· · · · · · · · · · · · · · · · · · ·					
51-2092       Team Assemblers       400       15.25       10.67       17.54       15.24         51-2099       Assemblers and Fabricators, All Other       1,330       23.77       13.67       28.81       27.85         51-3011       Bakers       180       13.78       10.11       15.62       13.06         51-3021       Butchers and Meat Cutters       120       16.22       12.12       18.27       16.06         51-4011       Computer-Controlled Machine Tool Operators, Metal and Plastic       120       17.00       12.38       19.31       15.47         51-4012       Numerical Tool and Process Control Programmers       10       23.00       15.99       26.51       20.64         51-4023       Rolling Machine Setters, Operators, and Tenders, Metal and Plastic       NA       14.80       10.62       16.89       13.26         51-4031       Cutting, Punching, and Press Machine Operators, Metal and Plastic       200       14.05       10.92       15.62       13.79         51-4032       Drilling and Boring Machine Tool Operators and Tenders, Metal and Plastic       40       14.51       12.87       15.33       13.48         51-4041       Machinists       160       22.53       16.26       25.66       22.85         51		' '					
51-2099       Assemblers and Fabricators, All Other       1,330       23.77       13.67       28.81       27.85         51-3011       Bakers       180       13.78       10.11       15.62       13.06         51-3021       Butchers and Meat Cutters       120       16.22       12.12       18.27       16.06         51-4011       Computer-Controlled Machine Tool Operators, Metal and Plastic       120       17.00       12.38       19.31       15.47         51-4012       Numerical Tool and Process Control Programmers       10       23.00       15.99       26.51       20.64         51-4023       Rolling Machine Setters, Operators, and Tenders, Metal and Plastic       NA       14.80       10.62       16.89       13.26         51-4031       Cutting, Punching, and Press Machine Operators, Metal and Plastic       200       14.05       10.92       15.62       13.79         51-4032       Drilling and Boring Machine Tool Operators and Tenders, Metal and Plastic       40       14.51       12.87       15.33       13.48         51-4041       Machinists       160       22.53       16.26       25.66       22.85         51-4121       Welders, Cutters, Solderers, and Brazers       350       21.04       15.52       23.80       19.53 </td <td></td> <td></td> <td></td> <td></td> <td></td> <td></td> <td></td>							
51-3011       Bakers       180       13.78       10.11       15.62       13.06         51-3021       Butchers and Meat Cutters       120       16.22       12.12       18.27       16.06         51-4011       Computer-Controlled Machine Tool Operators, Metal and Plastic       120       17.00       12.38       19.31       15.47         51-4012       Numerical Tool and Process Control Programmers       10       23.00       15.99       26.51       20.64         51-4023       Rolling Machine Setters, Operators, and Tenders, Metal and Plastic       NA       14.80       10.62       16.89       13.26         51-4031       Cutting, Punching, and Press Machine Operators, Metal and Plastic       200       14.05       10.92       15.62       13.79         51-4032       Drilling and Boring Machine Tool Operators and Tenders, Metal and Plastic       40       14.51       12.87       15.33       13.48         51-4041       Machinists       160       22.53       16.26       25.66       22.85         51-4121       Welders, Cutters, Solderers, and Brazers       350       21.04       15.52       23.80       19.53         51-4192       Lay-Out Workers, Metal and Plastic       10       18.62       16.40       19.73       18.29							
51-3021       Butchers and Meat Cutters       120       16.22       12.12       18.27       16.06         51-4011       Computer-Controlled Machine Tool Operators, Metal and Plastic       120       17.00       12.38       19.31       15.47         51-4012       Numerical Tool and Process Control Programmers       10       23.00       15.99       26.51       20.64         51-4023       Rolling Machine Setters, Operators, and Tenders, Metal and Plastic       NA       14.80       10.62       16.89       13.26         51-4031       Cutting, Punching, and Press Machine Operators, Metal and Plastic       200       14.05       10.92       15.62       13.79         51-4032       Drilling and Boring Machine Tool Operators and Tenders, Metal and Plastic       40       14.51       12.87       15.33       13.48         51-4041       Machinists       160       22.53       16.26       25.66       22.85         51-4121       Welders, Cutters, Solderers, and Brazers       350       21.04       15.52       23.80       19.53         51-4192       Lay-Out Workers, Metal and Plastic       10       18.62       16.40       19.73       18.29         51-5011       Bindery Workers       70       14.91       10.24       17.25       14.92							
51-4011       Computer-Controlled Machine Tool Operators, Metal and Plastic       120       17.00       12.38       19.31       15.47         51-4012       Numerical Tool and Process Control Programmers       10       23.00       15.99       26.51       20.64         51-4023       Rolling Machine Setters, Operators, and Tenders, Metal and Plastic       NA       14.80       10.62       16.89       13.26         51-4031       Cutting, Punching, and Press Machine Operators, Metal and Plastic       200       14.05       10.92       15.62       13.79         51-4032       Drilling and Boring Machine Tool Operators and Tenders, Metal and Plastic       40       14.51       12.87       15.33       13.48         51-4041       Machinists       160       22.53       16.26       25.66       22.85         51-4121       Welders, Cutters, Solderers, and Brazers       350       21.04       15.52       23.80       19.53         51-4192       Lay-Out Workers, Metal and Plastic       10       18.62       16.40       19.73       18.29         51-4199       Metal Workers and Plastic Workers, All Other       170       19.54       12.36       23.12       21.04         51-5011       Bindery Workers       70       14.91       10.24       17.25							
51-4012       Numerical Tool and Process Control Programmers       10       23.00       15.99       26.51       20.64         51-4023       Rolling Machine Setters, Operators, and Tenders, Metal and Plastic       NA       14.80       10.62       16.89       13.26         51-4031       Cutting, Punching, and Press Machine Operators, Metal and Plastic       200       14.05       10.92       15.62       13.79         51-4032       Drilling and Boring Machine Tool Operators and Tenders, Metal and Plastic       40       14.51       12.87       15.33       13.48         51-4041       Machinists       160       22.53       16.26       25.66       22.85         51-4121       Welders, Cutters, Solderers, and Brazers       350       21.04       15.52       23.80       19.53         51-4192       Lay-Out Workers, Metal and Plastic       10       18.62       16.40       19.73       18.29         51-4199       Metal Workers and Plastic Workers, All Other       170       19.54       12.36       23.12       21.04         51-5011       Bindery Workers       70       14.91       10.24       17.25       14.92							
51-4023       Rolling Machine Setters, Operators, and Tenders, Metal and Plastic       NA       14.80       10.62       16.89       13.26         51-4031       Cutting, Punching, and Press Machine Operators, Metal and Plastic       200       14.05       10.92       15.62       13.79         51-4032       Drilling and Boring Machine Tool Operators and Tenders, Metal and Plastic       40       14.51       12.87       15.33       13.48         51-4041       Machinists       160       22.53       16.26       25.66       22.85         51-4121       Welders, Cutters, Solderers, and Brazers       350       21.04       15.52       23.80       19.53         51-4192       Lay-Out Workers, Metal and Plastic       10       18.62       16.40       19.73       18.29         51-4199       Metal Workers and Plastic Workers, All Other       170       19.54       12.36       23.12       21.04         51-5011       Bindery Workers       70       14.91       10.24       17.25       14.92		·					
51-4031       Cutting, Punching, and Press Machine Operators, Metal and Plastic       200       14.05       10.92       15.62       13.79         51-4032       Drilling and Boring Machine Tool Operators and Tenders, Metal and Plastic       40       14.51       12.87       15.33       13.48         51-4041       Machinists       160       22.53       16.26       25.66       22.85         51-4121       Welders, Cutters, Solderers, and Brazers       350       21.04       15.52       23.80       19.53         51-4192       Lay-Out Workers, Metal and Plastic       10       18.62       16.40       19.73       18.29         51-4199       Metal Workers and Plastic Workers, All Other       170       19.54       12.36       23.12       21.04         51-5011       Bindery Workers       70       14.91       10.24       17.25       14.92		<u> </u>					
51-4032       Drilling and Boring Machine Tool Operators and Tenders, Metal and Plastic       40       14.51       12.87       15.33       13.48         51-4041       Machinists       160       22.53       16.26       25.66       22.85         51-4121       Welders, Cutters, Solderers, and Brazers       350       21.04       15.52       23.80       19.53         51-4192       Lay-Out Workers, Metal and Plastic       10       18.62       16.40       19.73       18.29         51-4199       Metal Workers and Plastic Workers, All Other       170       19.54       12.36       23.12       21.04         51-5011       Bindery Workers       70       14.91       10.24       17.25       14.92		•					
51-4041       Machinists       160       22.53       16.26       25.66       22.85         51-4121       Welders, Cutters, Solderers, and Brazers       350       21.04       15.52       23.80       19.53         51-4192       Lay-Out Workers, Metal and Plastic       10       18.62       16.40       19.73       18.29         51-4199       Metal Workers and Plastic Workers, All Other       170       19.54       12.36       23.12       21.04         51-5011       Bindery Workers       70       14.91       10.24       17.25       14.92		·					
51-4121       Welders, Cutters, Solderers, and Brazers       350       21.04       15.52       23.80       19.53         51-4192       Lay-Out Workers, Metal and Plastic       10       18.62       16.40       19.73       18.29         51-4199       Metal Workers and Plastic Workers, All Other       170       19.54       12.36       23.12       21.04         51-5011       Bindery Workers       70       14.91       10.24       17.25       14.92		· · · · · · · · · · · · · · · · · · ·					
51-4192       Lay-Out Workers, Metal and Plastic       10       18.62       16.40       19.73       18.29         51-4199       Metal Workers and Plastic Workers, All Other       170       19.54       12.36       23.12       21.04         51-5011       Bindery Workers       70       14.91       10.24       17.25       14.92							
51-4199       Metal Workers and Plastic Workers, All Other       170       19.54       12.36       23.12       21.04         51-5011       Bindery Workers       70       14.91       10.24       17.25       14.92							
51-5011 Bindery Workers 70 14.91 10.24 17.25 14.92		•					
·							
	51-5021	Job Printers	20	17.75	13.90	19.67	17.30

CODE	OCCUPATIONAL TITLES	Empl	(\$)Mean	(\$)Entry	(\$)Exp	(\$)Median
51-5022	Prepress Technicians and Workers	NA	18.77	9.12	23.60	20.97
51-5023	Printing Machine Operators	170	20.61	15.24	23.29	19.59
51-6011	Laundry and Dry-Cleaning Workers	480	9.93	7.99	10.90	9.08
51-6031	Sewing Machine Operators	30	13.81	9.09	16.17	14.26
51-6052	Tailors, Dressmakers, and Custom Sewers	NA	13.51	11.72	14.40	13.89
51-6093	Upholsterers	NA	24.87	16.41	29.10	27.68
51-7011	Cabinetmakers and Bench Carpenters	100	17.40	12.91	19.65	17.17
51-7021	Furniture Finishers	10	20.81	17.51	22.47	21.11
51-8013	Power Plant Operators	170	33.68	27.95	36.54	33.92
51-8031	Water and Liquid Waste Treatment Plant and System Operators	110	21.43	13.76	25.27	19.66
51-8091	Chemical Plant and System Operators	100	27.02	21.90	29.57	27.67
51-8092	Gas Plant Operators	20	31.21	21.65	35.99	34.48
51-8093	Petroleum Pump System Operators, Refinery Operators, and Gaugers	30	22.62	14.72	26.57	25.90
51-9011	Chemical Equipment Operators and Tenders	470	26.12	21.03	28.67	27.02
51-9021	Crushing, Grinding, and Polishing Machine Setters, Operators, and Tenders	70	14.54	10.52	16.55	15.22
51-9023	Mixing and Blending Machine Setters, Operators, and Tenders	140	19.54	14.71	21.95	20.71
51-9032	Cutting and Slicing Machine Setters, Operators, and Tenders	90	17.82	12.95	20.25	18.49
51-9041	Extruding, Forming, Pressing, and Compacting Machine Operators	70	16.80	12.90	18.74	16.69
51-9051	Furnace, Kiln, Oven, Drier, and Kettle Operators and Tenders	10	20.67	18.34	21.83	21.33
51-9061	Inspectors, Testers, Sorters, Samplers, and Weighers	480	19.21	12.08	22.77	18.62
51-9081	Dental Laboratory Technicians	110	20.34	11.63	24.69	18.16
51-9083	Ophthalmic Laboratory Technicians	10	16.84	11.74	19.39	17.03
51-9121	Coating, Painting, and Spraying Machine Setters, Operators, and Tenders	NA	17.74	13.80	19.71	17.19
51-9122	Painters, Transportation Equipment	70	21.30	15.72	24.09	19.12
51-9131	Photographic Process Workers	NA	12.90	9.49	14.61	10.72
51-9132	Photographic Processing Machine Operators	NA	8.96	8.19	9.34	8.64
51-9195	Molders, Shapers, and Casters, Except Metal and Plastic	90	17.76	15.34	18.96	17.54
51-9198	HelpersProduction Workers	580	11.14	8.58	12.42	10.83
<u>53-0000</u>	Transportation and Material Moving Occupations	14,510	15.93	9.46	19.17	14.37
53-1021	First-Line Super./Managers of Helpers, Laborers, and Material Movers, Hand	240	23.40	15.21	27.50	23.12
53-1031	First-Line Supervisors/Managers of Transportation Vehicle Operators	400	28.84	20.10	33.21	27.57
53-2012	Commercial Pilots	60	78,354	49,098	92,982	74,412
53-3011	Ambulance Drivers and Attendants, Except Emergency Medical Technicians	100	11.84	10.03	12.75	11.00
53-3021	Bus Drivers, Transit and Intercity	80	14.57	13.16	15.28	14.41
53-3022	Bus Drivers, School	710	13.67	12.73	14.14	13.81

CODE	OCCUPATIONAL TITLES	Empl	(\$)Mean	(\$)Entry	(\$)Exp	(\$)Median
53-3031	Driver/Sales Workers	950	13.11	7.68	15.82	10.40
53-3032	Truck Drivers, Heavy and Tractor-Trailer	2,220	21.59	15.96	24.41	20.54
53-3033	Truck Drivers, Light or Delivery Services	1,690	16.45	9.69	19.83	14.44
53-3041	Taxi Drivers and Chauffeurs	340	12.11	8.75	13.79	11.28
53-3099	Motor Vehicle Operators, All Other	190	13.05	8.93	15.11	12.59
53-5021	Captains, Mates, and Pilots of Water Vessels	20	51.19	21.85	65.86	36.70
53-6021	Parking Lot Attendants	230	10.27	8.32	11.25	9.81
53-6051	Transportation Inspectors	90	17.08	13.78	18.73	16.35
53-6099	Transportation Workers, All Other	NA	11.50	8.50	13.00	10.78
53-7021	Crane and Tower Operators	NA	18.98	17.03	19.96	18.55
53-7032	Excavating and Loading Machine and Dragline Operators	70	23.57	17.41	26.65	22.73
53-7051	Industrial Truck and Tractor Operators	730	15.19	11.84	16.86	14.69
53-7061	Cleaners of Vehicles and Equipment	570	10.40	8.18	11.51	9.53
53-7062	Laborers and Freight, Stock, and Material Movers, Hand	4,260	14.10	9.61	16.34	13.52
53-7064	Packers and Packagers, Hand	1,090	11.96	7.99	13.94	9.77
53-7081	Refuse and Recyclable Material Collectors	240	15.22	11.73	16.97	15.13

# Kent County



#### **Kent County Highest Paid Occupations**

CODE	OCCUPATIONAL TITLES	(\$)Mean	Empl
29-1067	Surgeons	111.89	40
29-1069	Physicians and Surgeons, All Other	106.07	NA
29-1021	Dentists, General	97.12	60
11-1011	Chief Executives	93.34	100
29-1062	Family and General Practitioners	86.64	50
29-1063	Internists, General	60.96	NA
29-1081	Podiatrists	60.86	10
11-9041	Engineering Managers	58.46	30
23-1011	Lawyers	58.28	170
29-1131	Veterinarians	57.29	30

Figure 5 - Kent County occupations with the highest mean hourly wage

employment levels

CODE	OCCUPATIONAL TITLES	Empl	(\$)Mean	(\$)Entry	(\$)Exp	(\$)Median
00-0000	Total all occupations	59,300	18.79	9.17	23.61	15.46
<u>11-0000</u>	Management Occupations	2,040	45.47	27.47	54.47	41.50
11-1011	Chief Executives	100	93.34	60.17	109.93	N/A
11-1021	General and Operations Managers	470	49.32	30.35	58.80	44.83
11-2021	Marketing Managers	10	56.21	31.50	68.57	61.68
11-2022	Sales Managers	50	47.41	32.00	55.12	49.34
11-3011	Administrative Services Managers	100	41.16	30.10	46.68	40.10
11-3021	Computer and Information Systems Managers	110	42.18	32.16	47.19	40.16
11-3031	Financial Managers	140	46.42	29.49	54.89	42.58
11-3049	Human Resources Managers, All Other	20	44.03	35.28	48.40	41.58
	Industrial Production Managers	50	45.23	24.03	55.82	41.45
11-3061	Purchasing Managers	10	49.76	36.91	56.18	49.29
	Transportation, Storage, and Distribution Managers	50	38.04	24.84	44.63	34.01
	Construction Managers	90	40.57	26.87	47.42	38.19
11-9031	Education Administrators, Preschool and Child Care Center/Program	10	24.67	13.90	30.05	19.45
	Education Administrators, Postsecondary	110	45.08	26.79	54.22	38.23
	Engineering Managers	30	58.46	48.66	63.35	54.65
	Food Service Managers	60	32.85	23.35	37.60	33.81
	Funeral Directors	40	29.50	18.25	35.13	28.87
	Lodging Managers	20	27.85	24.13	29.70	27.54
	Medical and Health Services Managers	180	40.72	30.68	45.74	38.12
	Natural Sciences Managers	NA	46.88	40.01	50.31	48.03
	Postmasters and Mail Superintendents	20	31.65	25.42	34.76	31.79
	Property, Real Estate, and Community Association Managers	30	23.83	12.49	29.50	20.42
	Social and Community Service Managers	110	29.92	24.19	32.79	28.37
11-9199	Managers, All Other	60	43.45	28.58	50.88	41.37
13-0000	Business and Financial Operations Occupations	2,480	26.19	17.45	30.56	24.46
	Wholesale and Retail Buyers, Except Farm Products	30	29.62	18.65	35.11	24.18
	Purchasing Agents, Except Wholesale, Retail, and Farm Products	100	26.09	18.62	29.83	25.15
	Compliance Officers, Except Agr., Const., Health and Safety, and Trans.	200	20.76	14.24	24.02	20.14
	Cost Estimators	70	24.66	14.24	29.87	23.37
	Employment, Recruitment, and Placement Specialists	70	21.71	18.32	23.40	21.04
	Compensation, Benefits, and Job Analysis Specialists	30	24.70	18.43	27.84	23.63
	Training and Development Specialists	120	24.86	18.93	27.83	24.83

CODE	OCCUPATIONAL TITLES	Empl	(\$)Mean	(\$)Entry	(\$)Exp	(\$)Median
13-1079	Human Resources, Training, and Labor Relations Specialists, All Other	150	25.64	19.73	28.60	25.46
13-1081	Logisticians	70	28.30	21.27	31.81	27.56
13-1111	Management Analysts	180	29.30	22.89	32.50	26.77
13-1199	Business Operations Specialists, All Other	280	30.43	20.72	35.29	30.83
13-2011	Accountants and Auditors	570	27.29	18.25	31.80	23.94
13-2021	Appraisers and Assessors of Real Estate	50	25.65	16.67	30.14	22.69
13-2031	Budget Analysts	50	26.15	19.66	29.40	25.47
13-2051	Financial Analysts	30	38.17	17.69	48.42	32.25
13-2052	Personal Financial Advisors	NA	26.12	17.72	30.32	23.86
13-2053	Insurance Underwriters	NA	24.34	16.88	28.07	21.71
13-2061	Financial Examiners	20	31.71	22.25	36.43	33.38
13-2071	Loan Counselors	NA	18.98	15.94	20.51	18.84
13-2072	Loan Officers	100	24.98	13.71	30.62	25.01
13-2082	Tax Preparers	50	16.83	12.72	18.88	15.05
13-2099	Financial Specialists, All Other	30	25.55	18.88	28.89	23.88
<u>15-0000</u>	Computer and Mathematical Occupations	890	30.47	19.78	35.81	28.60
15-1021	Computer Programmers	NA	31.31	19.77	37.07	31.04
15-1031	Computer Software Engineers, Applications	30	53.84	42.27	59.63	55.21
15-1041	Computer Support Specialists	190	24.52	18.17	27.70	24.79
15-1051	Computer Systems Analysts	170	33.30	20.73	39.58	32.94
15-1061	Database Administrators	20	26.75	20.56	29.84	26.68
15-1071	Network and Computer Systems Administrators	150	24.46	19.28	27.05	24.30
15-1081	Network Systems and Data Communications Analysts	110	36.80	25.15	42.62	37.82
15-1099	Computer Specialists, All Other	20	25.04	10.51	32.31	29.85
15-2041	Statisticians	10	25.63	15.63	30.64	24.04
17-0000	Architecture and Engineering Occupations	970	28.52	15.63	34.97	27.10
17-1011	Architects, Except Landscape and Naval	NA	39.39	28.89	44.64	42.53
17-1011	Surveyors	20	23.97	19.79	26.07	23.07
	•					33.13
17-2051	Civil Engineers	190	35.50	/n .5/	40 09	
17-2051 17-2071	Civil Engineers Electrical Engineers	190 20	35.50 36.80	26.32 34.16	40.09 38.13	
17-2051 17-2071 17-2081	Civil Engineers  Electrical Engineers  Environmental Engineers	190 20 40	36.80 33.51	34.16 26.39	38.13 37.07	36.91 32.96

CODE	OCCUPATIONAL TITLES	Empl	(\$)Mean	(\$)Entry	(\$)Exp	(\$)Median
17-2141	Mechanical Engineers	20	31.22	16.72	38.47	33.94
17-3011	Architectural and Civil Drafters	60	20.95	14.51	24.17	19.94
17-3013	Mechanical Drafters	NA	24.05	15.68	28.24	20.08
17-3022	Civil Engineering Technicians	180	20.39	14.97	23.10	20.40
17-3031	Surveying and Mapping Technicians	20	19.37	15.81	21.14	19.17
19-0000	Life, Physical, and Social Science Occupations	630	25.69	16.31	30.37	24.49
	· · · · · · · · · · · · · · · · · · ·	20	23.33	19.94	25.03	21.12
19-1022 19-2031	Microbiologists Chemists	40	30.26	21.99	34.39	26.97
19-2031		130	28.30	21.99	34.39	26.97
19-2041	Environmental Scientists and Specialists, Including Health Market Research Analysts	40	20.30	17.91	22.88	19.70
19-3021	Clinical, Counseling, and School Psychologists	30	35.80	26.68	40.37	37.91
19-4021	Biological Technicians	30	15.89	10.39	18.64	15.02
19-4021	Chemical Technicians	NA	15.43	10.59	17.83	14.24
19-4099	Life, Physical, and Social Science Technicians, All Other	20	23.21	17.40	26.12	21.66
19-4099	Life, I Trysical, and Social Science Technicians, All Other	20	25.21	17.40	20.12	21.00
21-0000	Community and Social Services Occupations	1,350	20.92	13.69	24.53	20.22
21-1012	Educational, Vocational, and School Counselors	240	22.84	12.64	27.93	21.62
21-1014	Mental Health Counselors	20	22.67	19.04	24.49	23.58
21-1015	Rehabilitation Counselors	100	16.96	13.85	18.52	16.73
21-1021	Child, Family, and School Social Workers	270	19.22	14.20	21.73	19.42
21-1022	Medical and Public Health Social Workers	60	21.03	16.26	23.41	20.89
21-1093		170	13.80	10.25	15.58	13.75
23-0000	Legal Occupations	480	35.57	15.41	45.65	24.66
23-1011	Lawyers	170	58.28	33.39	70.72	48.56
23-2011	Paralegals and Legal Assistants	80	19.27	14.93	21.45	18.71
23-2092	Law Clerks	130	18.50	14.87	20.32	17.76
<b>25-0000</b>	Education, Training, and Library Occupations	4,460	24.21	14.31	29.16	22.78
25-2011	Preschool Teachers, Except Special Education	260	10.43	8.42	11.44	9.76
25-2021	Elementary School Teachers, Except Special Education	780	44,819	26,294	54,081	45,283
25-3021	Self-Enrichment Education Teachers	50	28.78	15.96	35.19	28.75
25-3099	Teachers and Instructors, All Other	130	55,768	31,464	67,920	56,274

CODE	OCCUPATIONAL TITLES	Empl	(\$)Mean	(\$)Entry	(\$)Exp	(\$)Median
		-				
25-4021	Librarians	80	28.83	20.07	33.22	29.13
25-4031	Library Technicians	50	16.82	11.51	19.48	16.57
25-9031	Instructional Coordinators	90	30.02	21.59	34.23	27.00
25-9041	Teacher Assistants	310	28,226	17,412	33,632	25,907
27-0000	Arts, Design, Entertainment, Sports, and Media Occupations	500	20.17	10.00	25.26	17.42
27-1023	Floral Designers	20	10.82	8.16	12.15	10.74
27-1024	Graphic Designers	50	18.70	12.50	21.81	17.22
27-1026	Merchandise Displayers and Window Trimmers	40	14.50	12.24	15.64	13.50
27-2022	Coaches and Scouts	130	46,697	18,731	60,681	33,390
27-3022	Reporters and Correspondents	NA	16.25	11.58	18.58	15.41
27-3031	Public Relations Specialists	90	26.38	18.84	30.15	23.19
27-3041	Editors	20	24.81	18.09	28.17	26.46
27-4021	Photographers	40	12.43	8.37	14.46	10.03
29-0000	Healthcare Practitioners and Technical Occupations	3,170	33.64	17.56	41.68	29.46
29-1021	Dentists, General	60	97.12	N/A	N/A	N/A
29-1051	Pharmacists	NA	51.69	49.98	52.54	52.37
29-1062	Family and General Practitioners	50	86.64	59.72	100.09	N/A
29-1063	Internists, General	NA	60.96	40.50	71.19	44.07
29-1067	Surgeons	40	111.89	N/A	N/A	N/A
29-1069	Physicians and Surgeons, All Other	NA	106.07	N/A	N/A	N/A
29-1071	Physician Assistants	50	44.93	38.48	48.16	45.20
29-1081	Podiatrists	10	60.86	31.82	75.38	56.43
29-1122	Occupational Therapists	30	25.25	17.74	29.00	20.67
29-1123	Physical Therapists	60	39.10	28.67	44.31	34.96
29-1127	Speech-Language Pathologists	30	32.27	25.76	35.52	30.81
29-1131	Veterinarians	30	57.29	36.29	67.79	59.68
29-2021	Dental Hygienists	70	31.74	24.67	35.28	32.10
29-2032	Diagnostic Medical Sonographers	NA	32.08	27.62	34.30	32.57
29-2033	Nuclear Medicine Technologists	10	29.54	27.54	30.54	29.35
29-2034	Radiologic Technologists and Technicians	NA	30.29	22.48	34.20	28.20
29-2041	Emergency Medical Technicians and Paramedics	100	19.43	14.43	21.93	18.84
29-2051	Dietetic Technicians	40	10.70	8.88	11.61	10.44
29-2052	Pharmacy Technicians	170	14.64	10.75	16.59	13.53
29-2055	Surgical Technologists	30	18.33	12.94	21.02	18.02

CODE	OCCUPATIONAL TITLES	Empl	(\$)Mean	(\$)Entry	(\$)Exp	(\$)Median
29-2056	Veterinary Technologists and Technicians	50	14.25	10.42	16.16	13.56
29-2061	Licensed Practical and Licensed Vocational Nurses	360	21.97	16.59	24.65	21.14
29-2081	Opticians, Dispensing	90	18.76	13.68	21.29	19.73
29-2099	Health Technologists and Technicians, All Other	30	31.05	24.03	34.55	33.33
29-9011	Occupational Health and Safety Specialists	70	22.21	17.04	24.79	21.51
<u>31-0000</u>	Healthcare Support Occupations	1,860	13.23	10.17	14.76	12.94
31-1012	Nursing Aides, Orderlies, and Attendants	870	13.02	10.49	14.28	12.96
31-2021	Physical Therapist Assistants	10	24.59	20.37	26.70	22.62
31-2022	Physical Therapist Aides	30	12.59	9.28	14.25	11.82
31-9011	Massage Therapists	NA	23.68	8.46	31.29	29.62
31-9091	Dental Assistants	140	15.97	11.83	18.03	15.90
31-9092	Medical Assistants	280	13.56	10.65	15.02	13.42
31-9094	Medical Transcriptionists	50	15.22	13.50	16.07	15.04
31-9096	Veterinary Assistants and Laboratory Animal Caretakers	40	10.32	8.61	11.17	9.60
<u>33-0000</u>	Protective Service Occupations	2,070	20.52	13.09	24.23	19.13
33-1012	First-Line Supervisors/Managers of Police and Detectives	90	41.69	30.47	47.30	42.89
33-1099	First-Line Supervisors/Managers, Protective Service Workers, All Other	40	20.54	12.86	24.38	20.21
33-3051	Police and Sheriff's Patrol Officers	310	27.85	19.71	31.92	27.26
33-9032	Security Guards	260	12.53	10.11	13.74	12.27
33-9091	Crossing Guards	160	13.11	10.39	14.47	13.38
<u>35-0000</u>	Food Preparation and Serving-Related Occupations	5,700	10.04	7.81	11.16	8.77
35-1011	Chefs and Head Cooks	30	20.09	16.51	21.87	18.52
35-1012	First-Line Supervisors/Managers of Food Preparation and Serving Workers	460	16.05	11.39	18.37	15.39
35-2011	Cooks, Fast Food	140	8.97	7.83	9.53	8.06
35-2012	Cooks, Institution and Cafeteria	360	12.91	10.34	14.19	13.01
35-2014	Cooks, Restaurant	400	11.45	8.66	12.84	10.94
35-2015	Cooks, Short Order	60	11.02	8.58	12.24	10.07
35-2021	Food Preparation Workers	520	9.42	8.00	10.13	8.86
35-3011	Bartenders	210	9.92	8.09	10.84	8.86
35-3021	Combined Food Preparation and Serving Workers, Including Fast Food	1,570	8.17	7.69	8.40	7.78
35-3022	Counter Attendants, Cafeteria, Food Concession, and Coffee Shop	400	9.45	8.12	10.11	8.84

CODE	OCCUPATIONAL TITLES	Empl	(\$)Mean	(\$)Entry	(\$)Exp	(\$)Median
35-3031	Waiters and Waitresses	910	9.87	7.93	10.84	8.96
35-3041	Food Servers, Nonrestaurant	60	9.08	8.11	9.57	8.74
35-9011	Dining Room and Cafeteria Attendants and Bartender Helpers	160	8.43	7.54	8.87	7.89
35-9021	Dishwashers	230	8.46	7.93	8.73	8.37
35-9031	Hosts and Hostesses, Restaurant, Lounge, and Coffee Shop	180	8.86	7.97	9.31	8.57
<u>37-0000</u>	Building and Grounds Cleaning and Maintenance Occupations	1,910	12.07	8.31	13.95	10.61
37-1011	First-Line Supervisors/Managers of Housekeeping and Janitorial Workers	90	16.37	13.06	18.03	15.32
37-1012	First-Line Supervisors/Managers of Landscaping and Lawn Service	50	24.29	16.26	28.30	26.41
37-2011	Janitors and Cleaners, Except Maids and Housekeeping Cleaners	1,040	11.82	8.54	13.46	10.95
37-2012	Maids and Housekeeping Cleaners	310	9.12	7.77	9.80	8.63
37-2021	Pest Control Workers	10	19.68	13.74	22.65	20.02
37-3011	Landscaping and Groundskeeping Workers	380	11.00	8.25	12.38	10.15
<u>39-0000</u>	Personal Care and Service Occupations	1,620	12.22	8.28	14.18	10.73
39-1021	First-Line Supervisors/Managers of Personal Service Workers	100	17.20	11.55	20.02	16.51
39-2021	Nonfarm Animal Caretakers	80	10.47	8.04	11.68	9.22
39-3091	Amusement and Recreation Attendants	110	10.02	7.96	11.05	8.97
39-5012	Hairdressers, Hairstylists, and Cosmetologists	230	12.83	8.72	14.89	11.32
39-9011	Child Care Workers	310	10.73	8.11	12.04	10.64
39-9031	Fitness Trainers and Aerobics Instructors	NA	14.21	8.43	17.10	12.11
39-9032	Recreation Workers	100	13.68	9.22	15.91	12.05
41-0000	Sales and Related Occupations	6,780	13.10	7.96	15.67	10.05
41-1011	First-Line Supervisors/Managers of Retail Sales Workers	560	18.63	12.27	21.81	17.35
41-1012	First-Line Supervisors/Managers of Non-Retail Sales Workers	60	35.00	15.84	44.58	27.90
41-2011	Cashiers	2,060	9.01	7.78	9.62	8.49
41-2021	Counter and Rental Clerks	260	11.26	7.38	13.20	10.07
41-2022	Parts Salespersons	120	14.30	8.86	17.02	13.28
41-2031	Retail Salespersons	2,750	11.33	7.96	13.02	9.50
41-3011	Advertising Sales Agents	NA	19.52	10.81	23.87	16.15
41-3021	Insurance Sales Agents	130	27.07	13.82	33.69	20.47
41-3031	Securities, Commodities, and Financial Services Sales Agents	40	30.58	17.94	36.90	24.51
41-3041	Travel Agents	20	17.56	15.46	18.61	17.55
41-3099	Sales Representatives, Services, All Other	180	23.91	14.71	28.51	22.92
41-4011	Sales Reps., Wholesale and Manuf., Technical and Scientific Products	40	43.21	17.94	55.85	43.65

CODE	OCCUPATIONAL TITLES	Empl	(\$)Mean	(\$)Entry	(\$)Exp	(\$)Median
44 4040	Octor Dans Whaterele and Manuf. Frank Took and Octor Offic Dandwets	000	00.04	40.00	05.57	40.50
	Sales Reps., Wholesale and Manuf., Except Tech. and Scientific Products	290	22.61	16.69	25.57	19.52
41-9011	Demonstrators and Product Promoters	NA 70	12.78	9.93	14.21	12.22
41-9022	•	70	16.98	11.63	19.65	15.85
41-9041	Telemarketers	NA	14.97	10.42	17.24	12.38
41-9099	Sales and Related Workers, All Other	30	24.54	12.39	30.61	18.67
<u>43-0000</u>	Office and Administrative Support Occupations	9,390	14.81	9.72	17.35	13.92
43-1011	First-Line Supervisors/Managers of Office and Administrative Support Workers	540	21.61	15.00	24.91	20.43
43-2011	Switchboard Operators, Including Answering Service	90	11.24	9.54	12.09	11.14
43-3011	Bill and Account Collectors	210	15.21	11.41	17.11	14.27
43-3021	Billing and Posting Clerks and Machine Operators	150	14.42	10.63	16.31	14.34
43-3031	Bookkeeping, Accounting, and Auditing Clerks	710	15.35	10.70	17.68	14.84
43-3051	Payroll and Timekeeping Clerks	70	17.04	11.57	19.77	17.32
43-3061	Procurement Clerks	40	16.01	10.40	18.82	16.46
43-3071	Tellers	210	10.67	9.34	11.34	10.60
43-4051	Customer Service Representatives	780	13.41	9.63	15.30	12.84
43-4071	File Clerks	100	13.48	9.93	15.26	13.54
43-4081	Hotel, Motel, and Resort Desk Clerks	100	9.56	8.37	10.15	9.17
43-4121	Library Assistants, Clerical	20	10.85	8.73	11.92	10.14
43-4131	Loan Interviewers and Clerks	90	13.67	10.57	15.22	13.42
43-4141	New Accounts Clerks	30	15.07	13.05	16.08	14.35
43-4151	Order Clerks	100	13.31	8.93	15.50	12.49
43-4161	Human Resources Assistants, Except Payroll and Timekeeping	120	16.91	13.91	18.40	17.05
43-4171	Receptionists and Information Clerks	400	10.96	8.91	11.99	10.82
43-4199	Information and Record Clerks, All Other	90	19.14	14.62	21.41	19.65
43-5011	Cargo and Freight Agents	10	19.68	15.31	21.86	19.43
43-5021	Couriers and Messengers	20	12.70	10.44	13.83	11.64
43-5032	Dispatchers, Except Police, Fire, and Ambulance	40	18.75	15.57	20.34	18.58
43-5041	Meter Readers, Utilities	20	15.40	11.14	17.53	15.08
43-5051	Postal Service Clerks	30	24.96	22.82	26.03	25.26
43-5052	Postal Service Mail Carriers	170	22.26	17.85	24.46	23.13
43-5053	Postal Service Mail Sorters, Processors, and Processing Machine Operators	20	20.19	13.73	23.41	22.69
43-5061	Production, Planning, and Expediting Clerks	80	20.15	13.38	23.54	21.58
43-5071	Shipping, Receiving, and Traffic Clerks	310	16.58	9.70	20.01	17.30
43-5081	Stock Clerks and Order Fillers	700	10.64	8.27	11.82	9.50
43-5111	Weighers, Measurers, Checkers, and Samplers, Recordkeeping	30	15.87	10.99	18.31	16.27

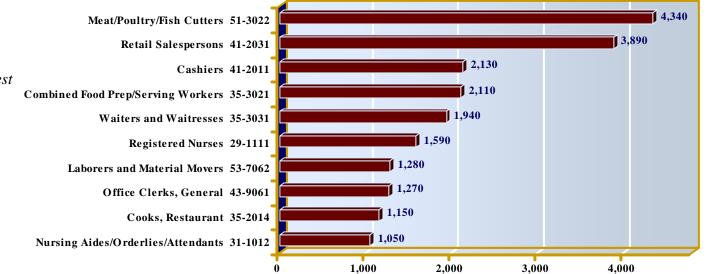
CODE	OCCUPATIONAL TITLES	Empl	(\$)Mean	(\$)Entry	(\$)Exp	(\$)Median
43-6011	Executive Secretaries and Administrative Assistants	240	20.13	15.28	22.56	19.16
43-6012		140	16.01	12.67	17.67	15.15
43-6013	<u> </u>	610	13.03	10.38	14.35	
43-6014		1,110	16.75	12.68	18.78	16.68
43-9011	Computer Operators	40	18.15	12.81	20.82	
43-9021	Data Entry Keyers	150	12.95	9.96	14.44	12.82
43-9022		100	15.93	12.77	17.51	15.46
43-9041	Insurance Claims and Policy Processing Clerks	60	15.17	12.46	16.52	
43-9051	Mail Clerks and Mail Machine Operators, Except Postal Service	100	9.23	7.95	9.86	8.88
43-9061	Office Clerks, General	1,140	12.88	8.85	14.90	11.98
43-9199	Office and Administrative Support Workers, All Other	70	17.87	12.94	20.33	18.30
<u>45-0000</u>	Farming, Fishing, and Forestry Occupations	120	17.87	11.46	21.07	18.17
45-2093	Farmworkers, Farm and Ranch Animals	10	9.14	7.85	9.78	8.66
47-0000	Construction and Extraction Occupations	2,370	18.70	12.26	21.92	17.35
47-1011	First-Line Supervisors/Managers of Construction Trades and Extraction Workers	290	27.81	20.13	31.65	27.01
47-2021	Brickmasons and Blockmasons	20	20.02	16.95	21.55	20.67
47-2031	Carpenters	300	16.53	12.80	18.40	16.17
47-2051	Cement Masons and Concrete Finishers	60	19.42	15.10	21.58	19.64
47-2061	Construction Laborers	350	13.16	10.36	14.57	12.43
47-2071	Paving, Surfacing, and Tamping Equipment Operators	20	16.72	11.31	19.43	14.34
47-2073		210	17.69	13.31	19.88	16.94
47-2111	Electricians	360	20.02	13.79	23.13	18.89
47-2141	Painters, Construction and Maintenance	50	14.58	11.07	16.34	14.86
47-2151	Pipelayers	20	18.56	15.42	20.13	
47-2152		NA	23.60	15.82	27.50	22.59
47-2181	Roofers	10	17.44	8.59	21.87	12.49
47-3012	· · · · · · · · · · · · · · · · · · ·	40	11.39	9.91	12.13	11.49
47-4011	Construction and Building Inspectors	60	21.73	16.84	24.17	21.88
47-4071	Septic Tank Servicers and Sewer Pipe Cleaners	NA	14.51	11.65	15.93	15.25
<u>49-0000</u>	Installation, Maintenance, and Repair Occupations	2,850	21.41	13.44	25.39	20.69
49-1011	First-Line Supervisors/Managers of Mechanics, Installers, and Repairers	240	29.82	21.18	34.14	29.68
49-2022	Telecom. Equipment Installers and Repairers, Except Line Installers	50	21.91	19.38	23.18	21.73
49-2097	Electronic Home Entertainment Equipment Installers and Repairers	NA	12.42	10.74	13.26	11.23

CODE	OCCUPATIONAL TITLES	Empl	(\$)Mean	(\$)Entry	(\$)Exp	(\$)Median
40.2024	Automotive Redu and Related Denairors	70	10 10	10.06	24.54	18.16
49-3021	Automotive Body and Related Repairers Automotive Service Technicians and Mechanics	70	18.48 16.72	12.36 11.13	21.54 19.52	16.16
49-3023 49-3031		380 60	19.25	14.27	21.74	18.47
	Bus and Truck Mechanics and Diesel Engine Specialists					18.73
49-3042	Mobile Heavy Equipment Mechanics, Except Engines	60	19.28	13.91	21.97	13.83
49-3092	Recreational Vehicle Service Technicians	20	14.30	11.91	15.49	
49-3093	Tire Repairers and Changers	60	14.73	9.78	17.20	13.79
49-9021	Heating, Air Conditioning, and Refrigeration Mechanics and Installers	90	20.27	17.31	21.75	20.09
49-9041	Industrial Machinery Mechanics	200	24.96	20.21	27.33	25.69
49-9042	Maintenance and Repair Workers, General	520	18.16	12.86	20.80	16.93
49-9052	Telecommunications Line Installers and Repairers	320	27.77	21.93	30.69	29.47
49-9069	Precision Instrument and Equipment Repairers, All Other	20	24.02	20.34	25.85	21.92
49-9091	Coin, Vending, and Amusement Machine Servicers and Repairers	70	16.21	12.88	17.88	16.61
49-9098	HelpersInstallation, Maintenance, and Repair Workers	60	12.92	10.33	14.21	12.29
49-9099	Installation, Maintenance, and Repair Workers, All Other	60	21.94	15.04	25.38	19.58
<b>T</b> 4 0000	Part offer Occupation	0.070	45.07	0.44	40.00	4.4.00
<u>51-0000</u>	Production Occupations	3,370	15.67	9.14	18.93	14.26
51-1011	First-Line Supervisors/Managers of Production and Operating Workers	200	27.99	18.12	32.92	27.79
51-2092	Team Assemblers	270	12.86	10.07	14.26	11.78
51-2099	Assemblers and Fabricators, All Other	170	15.76	11.06	18.11	15.12
51-3011	Bakers	50	12.41	8.89	14.16	12.86
51-3021	Butchers and Meat Cutters	60	17.71	12.48	20.32	18.87
51-3093	Food Cooking Machine Operators and Tenders	NA	10.49	8.68	11.39	10.46
51-4011	Computer-Controlled Machine Tool Operators, Metal and Plastic	NA	16.01	14.34	16.85	15.18
51-4031	Cutting, Punching, and Press Machine Operators, Metal and Plastic	NA	19.40	17.95	20.12	19.04
51-4041	Machinists	70	15.80	11.02	18.19	13.80
51-4121	Welders, Cutters, Solderers, and Brazers	70	19.02	15.72	20.66	18.61
51-5023	Printing Machine Operators	60	14.87	10.07	17.28	14.47
51-6011	Laundry and Dry-Cleaning Workers	260	8.89	8.09	9.28	8.61
51-6031	Sewing Machine Operators	50	12.00	9.71	13.14	11.55
51-8031	Water and Liquid Waste Treatment Plant and System Operators	30	17.60	13.95	19.43	15.97
51-9023	Mixing and Blending Machine Setters, Operators, and Tenders	40	21.32	18.60	22.69	22.23
51-9061	Inspectors, Testers, Sorters, Samplers, and Weighers	110	19.33	13.38	22.30	19.91
51-9081	Dental Laboratory Technicians	NA	10.77	8.81	11.75	10.16

CODE	OCCUPATIONAL TITLES	Empl	(\$)Mean	(\$)Entry	(\$)Exp	(\$)Median
51-9083	Ophthalmic Laboratory Technicians	20	12.44	9.29	14.01	12.10
51-9111	Packaging and Filling Machine Operators and Tenders	210	12.92	8.90	14.93	11.55
51-9122	Painters, Transportation Equipment	NA	16.58	14.35	17.70	16.88
51-9132	Photographic Processing Machine Operators	NA	10.00	8.70	10.65	9.84
<u>53-0000</u>	Transportation and Material Moving Occupations	4,290	14.51	8.59	17.48	12.61
53-1021	First-Line Super./Managers of Helpers, Laborers, and Material Movers, Hand	90	21.93	17.06	24.37	22.03
53-1031	First-Line Super./Managers of Transportation Vehicle Operators	100	24.50	16.66	28.42	23.21
53-3021	Bus Drivers, Transit and Intercity	40	11.12	8.48	12.43	8.91
53-3022	Bus Drivers, School	360	10.05	7.47	11.34	8.80
53-3031	Driver/Sales Workers	300	10.98	7.81	12.56	8.78
53-3032	Truck Drivers, Heavy and Tractor-Trailer	540	16.81	12.06	19.18	16.58
53-3033	Truck Drivers, Light or Delivery Services	340	18.95	9.90	23.47	18.34
53-3041	Taxi Drivers and Chauffeurs	100	11.01	8.88	12.07	10.65
53-3099	Motor Vehicle Operators, All Other	90	15.81	10.75	18.33	11.89
53-6021	Parking Lot Attendants	100	9.20	7.71	9.95	8.71
53-7032	Excavating and Loading Machine and Dragline Operators	NA	14.26	11.03	15.88	13.17
53-7051	Industrial Truck and Tractor Operators	260	15.28	11.42	17.22	14.51
53-7061	Cleaners of Vehicles and Equipment	170	9.34	7.84	10.09	8.77
53-7062	Laborers and Freight, Stock, and Material Movers, Hand	920	12.31	8.47	14.23	10.75
53-7064	Packers and Packagers, Hand	490	12.55	8.25	14.70	12.30
53-7081	Refuse and Recyclable Material Collectors	40	17.60	14.42	19.20	17.11

## Sussex County

## **Sussex County Top Occupations**



**Figure 6**– Sussex County occupations with the highest employment levels

#### **Sussex County Highest Paid Occupations**

CODE	OCCUPATIONAL TITLES	(\$)Mean	Empl
29-1069	Physicians and Surgeons, All Other	104.28	160
29-1067	Surgeons	84.32	40
29-1063	Internists, General	74.15	20
29-1062	Family and General Practitioners	64.22	NA
11-3049	Human Resources Managers, All Other	57.63	10
11-2021	Marketing Managers	54.05	20
11-9041	Engineering Managers	52.95	20
11-3031	Financial Managers	52.71	90
11-3021	Computer and Information Systems Managers	51.30	30
11-2022	Sales Managers	50.22	70

Figure 7 - Sussex County occupations with the highest mean hourly wage

CODE	OCCUPATIONAL TITLES	Empl	(\$)Mean	(\$)Entry	(\$)Exp	(\$)Median
00-0000	Total all occupations	68,210	17.20	9.19	21.21	13.43
11-0000	Management Occupations	2,030	43.89	23.52	54.07	40.38
11-1021	General and Operations Managers	620	50.18	26.73	61.90	41.87
11-2021	Marketing Managers	20	54.05	42.03	60.07	53.45
11-2022	Sales Managers	70	50.22	25.40	62.64	45.61
11-3011	Administrative Services Managers	100	39.54	26.76	45.93	40.92
11-3021	Computer and Information Systems Managers	30	51.30	36.55	58.67	50.86
11-3031	Financial Managers	90	52.71	36.89	60.61	52.05
11-3041	Compensation and Benefits Managers	20	47.98	38.32	52.80	47.86
11-3049	Human Resources Managers, All Other	10	57.63	39.47	66.71	60.98
11-3051	Industrial Production Managers	110	42.34	23.94	51.54	41.11
11-3061	Purchasing Managers	10	44.24	31.20	50.75	44.09
11-3071	Transportation, Storage, and Distribution Managers	30	39.56	26.27	46.21	40.23
11-9021	Construction Managers	140	39.75	21.67	48.80	35.15
11-9031	Education Administrators, Preschool and Child Care Center/Program	80	16.65	14.31	17.81	15.21
11-9032	Education Administrators, Elementary and Secondary School	120	89,741	71,160	99,031	89,824
11-9033	Education Administrators, Postsecondary	20	39.92	31.02	44.37	37.70
11-9041	Engineering Managers	20	52.95	44.58	57.13	54.23
11-9051	Food Service Managers	60	28.07	20.12	32.05	25.97
11-9081	Lodging Managers	NA	37.59	27.87	42.45	39.03
11-9111	Medical and Health Services Managers	140	44.34	30.20	51.41	43.12
11-9131	Postmasters and Mail Superintendents	20	34.72	29.14	37.51	35.35
11-9141	Property, Real Estate, and Community Association Managers	110	43.58	25.29	52.73	41.91
11-9199	Managers, All Other	20	41.60	24.15	50.33	46.28
<u>13-0000</u>	Business and Financial Operations Occupations	1,840	25.85	15.95	30.79	23.56
13-1022	Wholesale and Retail Buyers, Except Farm Products	20	22.81	14.27	27.08	25.05
13-1023	Purchasing Agents, Except Wholesale, Retail, and Farm Products	120	25.81	17.59	29.92	23.44
13-1031	Claims Adjusters, Examiners, and Investigators	40	28.47	16.20	34.61	30.73
13-1051	Cost Estimators	170	22.99	14.19	27.38	20.51
13-1072	Compensation, Benefits, and Job Analysis Specialists	80	28.80	20.06	33.17	25.49
13-1079	Human Resources, Training, and Labor Relations Specialists, All Other	50	25.21	17.25	29.19	25.38
13-1081	Logisticians	50	31.40	25.32	34.45	31.02
13-1121	Meeting and Convention Planners	30	19.45	15.60	21.37	18.75
13-1199	Business Operations Specialists, All Other	100	26.92	14.46	33.15	21.27

15-0000         Computer and Mathematical Occupations         570         30.93         19.24         36.78         29.02           15-1021         Computer Programmers         100         32.48         22.30         37.57         29.23           15-1031         Computer Software Engineers, Applications         NA         41.20         34.57         44.51         42.22           15-1032         Computer Software Engineers, Systems Software         20         40.81         29.31         46.55         42.22           15-1041         Computer Support Specialists         170         21.45         15.73         24.30         22.0°           15-1051         Computer Systems Analysts         110         38.34         30.29         42.36         37.8°           15-1061         Database Administrators         10         35.48         21.35         42.54         36.9°           15-1071         Network and Computer Systems Administrators         80         28.80         19.62         33.38         28.22           15-1081         Network Systems and Data Communications Analysts         40         34.43         18.98         42.16         32.8°           17-0000         Architecture and Engineering Occupations         460         29.80         16.20	CODE	OCCUPATIONAL TITLES	Empl	(\$)Mean	(\$)Entry	(\$)Exp	(\$)Median
13-2021       Appraisers and Assessors of Real Estate       30       26.65       15.06       32.45       20.34         13-2041       Credit Analysts       180       18.69       14.14       20.96       18.17         13-2052       Personal Financial Advisors       NA       34.31       21.76       40.59       28.33         13-2072       Loan Officers       120       29.58       16.06       36.33       23.64         13-2082       Tax Preparers       50       16.96       11.31       19.79       14.44         15-000       Computer and Mathematical Occupations       570       30.93       19.24       36.78       29.02         15-1021       Computer Programmers       100       32.48       22.30       37.57       29.22         15-1031       Computer Software Engineers, Applications       NA       41.20       34.57       44.51       42.22         15-1032       Computer Software Engineers, Systems Software       20       40.81       29.31       46.55       42.22         15-1041       Computer Support Specialists       170       21.45       15.73       24.30       22.07         15-1051       Computer Systems Analysts       110       38.34       30.29       42.36 <td></td> <td></td> <td></td> <td></td> <td></td> <td></td> <td></td>							
13-2041       Credit Analysts       180       18.69       14.14       20.96       18.17         13-2052       Personal Financial Advisors       NA       34.31       21.76       40.59       28.31         13-2072       Loan Officers       120       29.58       16.06       36.33       23.64         13-2082       Tax Preparers       50       16.96       11.31       19.79       14.44         15-000       Computer and Mathematical Occupations       570       30.93       19.24       36.78       29.02         15-1021       Computer Programmers       100       32.48       22.30       37.57       29.22         15-1031       Computer Software Engineers, Applications       NA       41.20       34.57       44.51       42.22         15-1032       Computer Software Engineers, Systems Software       20       40.81       29.31       46.55       42.22         15-1041       Computer Support Specialists       170       21.45       15.73       24.30       22.0         15-1051       Computer Systems Analysts       110       38.34       30.29       42.36       37.8°         15-1051       Databases Administrators       10       35.48       21.35       42.54       36.							
13-2052       Personal Financial Advisors       NA       34.31       21.76       40.59       28.33         13-2072       Loan Officers       120       29.58       16.06       36.33       23.64         13-2082       Tax Preparers       50       16.96       11.31       19.79       14.44         15-0000       Computer and Mathematical Occupations       570       30.93       19.24       36.78       29.02         15-1021       Computer Programmers       100       32.48       22.30       37.57       29.23         15-1031       Computer Software Engineers, Applications       NA       41.20       34.57       44.51       42.22         15-1032       Computer Software Engineers, Systems Software       20       40.81       29.31       46.55       42.22         15-1041       Computer Systems Analysts       170       21.45       15.73       24.30       22.0         15-1051       Computer Systems Analysts       110       38.34       30.29       42.36       37.85         15-1051       Network and Computer Systems Administrators       80       28.80       19.62       33.38       28.22         15-1071       Network Systems and Data Communications Analysts       40       34.43							
13-2072       Loan Officers       120       29.58       16.06       36.33       23.64         13-2082       Tax Preparers       50       16.96       11.31       19.79       14.44         15-0000       Computer and Mathematical Occupations       570       30.93       19.24       36.78       29.02         15-1021       Computer Programmers       100       32.48       22.30       37.57       29.23         15-1031       Computer Software Engineers, Applications       NA       41.20       34.57       44.51       42.22         15-1032       Computer Software Engineers, Systems Software       20       40.81       29.31       46.55       42.22         15-1041       Computer Support Specialists       170       21.45       15.73       24.30       22.01         15-1051       Computer Systems Analysts       110       38.34       30.29       42.36       37.83         15-1051       Database Administrators       80       28.80       19.62       33.38       28.22         15-1051       Network and Computer Systems Administrators       80       28.80       19.62       33.38       28.22         15-1081       Network Systems and Data Communications Analysts       40       34.43		•					
13-2082       Tax Preparers       50       16.96       11.31       19.79       14.44         15-0000       Computer and Mathematical Occupations       570       30.93       19.24       36.78       29.02         15-1021       Computer Programmers       100       32.48       22.30       37.57       29.23         15-1031       Computer Software Engineers, Applications       NA       41.20       34.57       44.51       42.22         15-1032       Computer Software Engineers, Systems Software       20       40.81       29.31       46.55       42.22         15-1041       Computer Support Specialists       170       21.45       15.73       24.30       22.01         15-1051       Computer Systems Analysts       110       38.34       30.29       42.36       37.87         15-1061       Database Administrators       10       35.48       21.35       42.54       36.92         15-1071       Network and Computer Systems Administrators       80       28.80       19.62       33.38       28.22         15-1081       Network Systems and Data Communications Analysts       40       34.43       18.98       42.16       32.83         17-10101       Architecture and Engineering Occupations       460							
15-0000         Computer and Mathematical Occupations         570         30.93         19.24         36.78         29.02           15-1021         Computer Programmers         100         32.48         22.30         37.57         29.23           15-1031         Computer Software Engineers, Applications         NA         41.20         34.57         44.51         42.22           15-1032         Computer Software Engineers, Systems Software         20         40.81         29.31         46.55         42.22           15-1041         Computer Support Specialists         170         21.45         15.73         24.30         22.01           15-1051         Computer Systems Analysts         110         38.34         30.29         42.36         37.87           15-1061         Database Administrators         10         35.48         21.35         42.54         36.92           15-1071         Network and Computer Systems Administrators         80         28.80         19.62         33.38         28.22           15-1081         Network Systems and Data Communications Analysts         40         34.43         18.98         42.16         32.83           17-0000         Architecture and Engineering Occupations         460         29.80         16.20							
15-1021       Computer Programmers       100       32.48       22.30       37.57       29.23         15-1031       Computer Software Engineers, Applications       NA       41.20       34.57       44.51       42.22         15-1032       Computer Software Engineers, Systems Software       20       40.81       29.31       46.55       42.22         15-1041       Computer Support Specialists       170       21.45       15.73       24.30       22.07         15-1051       Computer Systems Analysts       110       38.34       30.29       42.36       37.87         15-1061       Database Administrators       10       35.48       21.35       42.54       36.92         15-1071       Network and Computer Systems Administrators       80       28.80       19.62       33.38       28.22         15-1081       Network Systems and Data Communications Analysts       40       34.43       18.98       42.16       32.83         17-0000       Architecture and Engineering Occupations       460       29.80       16.20       36.60       29.06         17-1011       Architects, Except Landscape and Naval       20       38.59       29.55       43.11       40.04         17-1012       Landscape Architects       1	13-2082	Tax Preparers	50	16.96	11.31	19.79	14.44
15-1031       Computer Software Engineers, Applications       NA       41.20       34.57       44.51       42.22         15-1032       Computer Software Engineers, Systems Software       20       40.81       29.31       46.55       42.22         15-1041       Computer Support Specialists       170       21.45       15.73       24.30       22.07         15-1051       Computer Systems Analysts       110       38.34       30.29       42.36       37.87         15-1061       Database Administrators       10       35.48       21.35       42.54       36.92         15-1071       Network and Computer Systems Administrators       80       28.80       19.62       33.38       28.22         15-1081       Network Systems and Data Communications Analysts       40       34.43       18.98       42.16       32.83         17-0000       Architecture and Engineering Occupations       460       29.80       16.20       36.60       29.06         17-1011       Architects, Except Landscape and Naval       20       38.59       29.55       43.11       40.04         17-1012       Landscape Architects       10       24.92       17.24       28.75       25.26         17-1022       Surveyors       40	15-0000	Computer and Mathematical Occupations	570	30.93	19.24	36.78	29.02
15-1032       Computer Software Engineers, Systems Software       20       40.81       29.31       46.55       42.22         15-1041       Computer Support Specialists       170       21.45       15.73       24.30       22.07         15-1051       Computer Systems Analysts       110       38.34       30.29       42.36       37.87         15-1061       Database Administrators       10       35.48       21.35       42.54       36.92         15-1071       Network and Computer Systems Administrators       80       28.80       19.62       33.38       28.22         15-1081       Network Systems and Data Communications Analysts       40       34.43       18.98       42.16       32.83         17-0000       Architecture and Engineering Occupations       460       29.80       16.20       36.60       29.06         17-1011       Architects, Except Landscape and Naval       20       38.59       29.55       43.11       40.04         17-1012       Landscape Architects       10       24.92       17.24       28.75       25.28         17-1022       Surveyors       40       27.78       18.32       32.51       27.60         17-2041       Chemical Engineers       NA       43.65       <	15-1021	Computer Programmers	100	32.48	22.30	37.57	29.23
15-1041       Computer Support Specialists       170       21.45       15.73       24.30       22.07         15-1051       Computer Systems Analysts       110       38.34       30.29       42.36       37.87         15-1061       Database Administrators       10       35.48       21.35       42.54       36.92         15-1071       Network and Computer Systems Administrators       80       28.80       19.62       33.38       28.22         15-1081       Network Systems and Data Communications Analysts       40       34.43       18.98       42.16       32.83         17-0000       Architecture and Engineering Occupations       460       29.80       16.20       36.60       29.06         17-1011       Architects, Except Landscape and Naval       20       38.59       29.55       43.11       40.04         17-1012       Landscape Architects       10       24.92       17.24       28.75       25.28         17-1022       Surveyors       40       27.78       18.32       32.51       27.60         17-2041       Chemical Engineers       NA       43.65       32.91       49.02       42.86	15-1031	Computer Software Engineers, Applications	NA	41.20	34.57	44.51	42.22
15-1051       Computer Systems Analysts       110       38.34       30.29       42.36       37.83         15-1061       Database Administrators       10       35.48       21.35       42.54       36.92         15-1071       Network and Computer Systems Administrators       80       28.80       19.62       33.38       28.22         15-1081       Network Systems and Data Communications Analysts       40       34.43       18.98       42.16       32.83         17-0000       Architecture and Engineering Occupations       460       29.80       16.20       36.60       29.06         17-1011       Architects, Except Landscape and Naval       20       38.59       29.55       43.11       40.04         17-1012       Landscape Architects       10       24.92       17.24       28.75       25.26         17-1022       Surveyors       40       27.78       18.32       32.51       27.60         17-2041       Chemical Engineers       NA       43.65       32.91       49.02       42.85	15-1032	Computer Software Engineers, Systems Software	20	40.81	29.31	46.55	42.22
15-1061       Database Administrators       10       35.48       21.35       42.54       36.92         15-1071       Network and Computer Systems Administrators       80       28.80       19.62       33.38       28.22         15-1081       Network Systems and Data Communications Analysts       40       34.43       18.98       42.16       32.83         17-0000       Architecture and Engineering Occupations       460       29.80       16.20       36.60       29.06         17-1011       Architects, Except Landscape and Naval       20       38.59       29.55       43.11       40.04         17-1012       Landscape Architects       10       24.92       17.24       28.75       25.28         17-1022       Surveyors       40       27.78       18.32       32.51       27.60         17-2041       Chemical Engineers       NA       43.65       32.91       49.02       42.88	15-1041	Computer Support Specialists	170	21.45	15.73	24.30	22.01
15-1071       Network and Computer Systems Administrators       80       28.80       19.62       33.38       28.22         15-1081       Network Systems and Data Communications Analysts       40       34.43       18.98       42.16       32.83         17-0000       Architecture and Engineering Occupations       460       29.80       16.20       36.60       29.06         17-1011       Architects, Except Landscape and Naval       20       38.59       29.55       43.11       40.04         17-1012       Landscape Architects       10       24.92       17.24       28.75       25.28         17-1022       Surveyors       40       27.78       18.32       32.51       27.60         17-2041       Chemical Engineers       NA       43.65       32.91       49.02       42.89	15-1051	Computer Systems Analysts	110	38.34	30.29	42.36	37.81
15-1081       Network Systems and Data Communications Analysts       40       34.43       18.98       42.16       32.83         17-0000       Architecture and Engineering Occupations       460       29.80       16.20       36.60       29.06         17-1011       Architects, Except Landscape and Naval       20       38.59       29.55       43.11       40.04         17-1012       Landscape Architects       10       24.92       17.24       28.75       25.28         17-1022       Surveyors       40       27.78       18.32       32.51       27.60         17-2041       Chemical Engineers       NA       43.65       32.91       49.02       42.89	15-1061	Database Administrators	10	35.48	21.35	42.54	36.92
17-0000       Architecture and Engineering Occupations       460       29.80       16.20       36.60       29.06         17-1011       Architects, Except Landscape and Naval       20       38.59       29.55       43.11       40.04         17-1012       Landscape Architects       10       24.92       17.24       28.75       25.28         17-1022       Surveyors       40       27.78       18.32       32.51       27.60         17-2041       Chemical Engineers       NA       43.65       32.91       49.02       42.89	15-1071	Network and Computer Systems Administrators	80	28.80	19.62	33.38	28.22
17-1011       Architects, Except Landscape and Naval       20       38.59       29.55       43.11       40.04         17-1012       Landscape Architects       10       24.92       17.24       28.75       25.28         17-1022       Surveyors       40       27.78       18.32       32.51       27.60         17-2041       Chemical Engineers       NA       43.65       32.91       49.02       42.89	15-1081	Network Systems and Data Communications Analysts	40	34.43	18.98	42.16	32.83
17-1011       Architects, Except Landscape and Naval       20       38.59       29.55       43.11       40.04         17-1012       Landscape Architects       10       24.92       17.24       28.75       25.28         17-1022       Surveyors       40       27.78       18.32       32.51       27.60         17-2041       Chemical Engineers       NA       43.65       32.91       49.02       42.89							
17-1012 Landscape Architects       10       24.92       17.24       28.75       25.28         17-1022 Surveyors       40       27.78       18.32       32.51       27.60         17-2041 Chemical Engineers       NA       43.65       32.91       49.02       42.89	<u>17-0000</u>	Architecture and Engineering Occupations	460	29.80	16.20	36.60	29.06
17-1022 Surveyors     40     27.78     18.32     32.51     27.60       17-2041 Chemical Engineers     NA     43.65     32.91     49.02     42.89	17-1011	Architects, Except Landscape and Naval	20	38.59	29.55	43.11	40.04
17-2041 Chemical Engineers NA 43.65 32.91 49.02 42.89	17-1012	Landscape Architects	10	24.92	17.24	28.75	25.28
	17-1022	Surveyors	40	27.78	18.32	32.51	27.60
17-2071 Electrical Engineers 20 38.07 30.25 41.97 38.28	17-2041	Chemical Engineers	NA	43.65	32.91	49.02	42.89
<b>∀</b>	17-2071	<u> </u>	20	38.07	30.25	41.97	38.28
17-2112 Industrial Engineers 50 40.63 32.99 44.46 39.98	17-2112	Industrial Engineers	50	40.63	32.99	44.46	39.98
O Company of the Comp		•					33.48
							17.28
	17-3013	Mechanical Drafters	10		13.05	19.63	18.29
17-3031 Surveying and Mapping Technicians 40 15.70 13.31 16.89 15.73	17-3031	Surveying and Mapping Technicians	40	15.70	13.31	16.89	15.73
<b>19-0000</b> Life, Physical, and Social Science Occupations 340 30.00 18.26 35.87 27.93	19-0000	Life, Physical, and Social Science Occupations	340	30.00	18 26	35 87	27.93
							38.81
							29.31
,							18.34
· ·		•					25.44

CODE	OCCUPATIONAL TITLES	Empl	(\$)Mean	(\$)Entry	(\$)Exp	(\$)Median
21-0000	Community and Social Services Occupations	NA	N/A	N/A	N/A	N/A
21-1023	Mental Health and Substance Abuse Social Workers	NA NA	23.32	13.98	27.99	18.69
21-1023	Welltai Health and Substance Abuse Social Workers	INA	25.52	13.30	21.33	10.09
23-0000	Legal Occupations	NA	N/A	N/A	N/A	N/A
23-2093	Title Examiners, Abstractors, and Searchers	NA	15.78	15.24	16.04	15.87
<u>25-0000</u>	Education, Training, and Library Occupations	3,880	23.00	14.18	27.42	22.31
25-2011	Preschool Teachers, Except Special Education	180	11.76	8.67	13.30	11.40
25-2031	Secondary School Teachers, Except Special and Vocational Education	410	57,963	41,491	66,199	58,424
25-4021	Librarians	90	21.74	15.62	24.80	18.36
25-4031	Library Technicians	70	13.82	9.08	16.19	13.24
25-9031	Instructional Coordinators	50	27.00	20.27	30.36	25.62
25-9041	Teacher Assistants	270	28,641	19,330	33,297	28,332
27-0000	Arte Decign Entertainment Sports and Media Occupations	390	17.94	10.00	21.90	15.79
	Arts, Design, Entertainment, Sports, and Media Occupations					
27-1023	Floral Designers	20	13.73	10.57 16.20	15.30	13.33
27-1024	Graphic Designers	50 30	21.07	11.77	23.51	18.44
27-1025	Interior Designers  Merchandiae Displayers and Window Trimmers		22.96 13.08	11.77	28.56	20.15 13.13
27-1026	Merchandise Displayers and Window Trimmers Coaches and Scouts	NA 40			13.99	
27-2022		40	27,371	18,816	31,649	27,228
27-3022 27-3031	Reporters and Correspondents	10	16.34 25.26	13.32 19.47	17.85	15.62 24.73
27-3031	Public Relations Specialists	30 20			28.15 23.91	
27-3041	Editors	20	22.54	19.81	23.91	23.05
<u>29-0000</u>	Healthcare Practitioners and Technical Occupations	4,220	32.52	16.63	40.47	28.52
29-1011	Chiropractors	20	36.07	33.17	37.52	36.42
29-1031	Dietitians and Nutritionists	20	24.17	18.77	26.87	25.30
29-1051	Pharmacists	150	49.41	42.44	52.90	51.02
29-1062	Family and General Practitioners	NA	64.22	54.61	69.02	64.31
29-1063	Internists, General	20	74.15	54.29	84.09	72.74
29-1067	Surgeons	40	84.32	71.56	90.71	76.97
29-1069	Physicians and Surgeons, All Other	160	104.28	N/A	N/A	N/A
29-1111	Registered Nurses	1,590	32.66	25.71	36.13	33.14
29-1122	Occupational Therapists	NA	28.63	21.43	32.23	24.84
29-1123	Physical Therapists	60	48.64	32.94	56.49	40.06
29-1126	Respiratory Therapists	NA	27.11	22.30	29.51	27.14

CODE	OCCUPATIONAL TITLES	Empl	(\$)Mean	(\$)Entry	(\$)Exp	(\$)Median
29-1127	Speech-Language Pathologists	80	33.23	23.98	37.86	34.88
29-1127	Veterinarians	30	48.54	31.73	56.95	42.25
29-2011	Medical and Clinical Laboratory Technologists	NA	26.97	22.26	29.33	27.76
29-2011	Medical and Clinical Laboratory Technicians	110	19.78	11.92	23.71	21.47
29-2012	Dental Hygienists	40	28.56	23.78	30.95	28.23
29-2021	Cardiovascular Technologists and Technicians	40	28.23	16.10	34.30	31.89
29-2031	Diagnostic Medical Sonographers	60	24.20	12.79	29.91	25.79
29-2034	Radiologic Technologists and Technicians	150	28.24	21.25	31.74	28.36
29-2034	Emergency Medical Technicians and Paramedics	340	15.56	11.19	17.75	14.25
29-2041	Dietetic Technicians	80	13.65	10.30	15.32	12.99
29-2052	Pharmacy Technicians	160	15.88	10.30	18.77	14.10
29-2055	Surgical Technologists	70	17.89	14.07	19.81	18.05
29-2056	Veterinary Technologists and Technicians	60	14.00	11.68	15.17	13.77
29-2061	Licensed Practical and Licensed Vocational Nurses	490	20.80	16.22	23.10	20.29
29-2071	Medical Records and Health Information Technicians	70	14.64	10.86	16.53	13.87
20 201 1	Moded Noords and Fiedith Michigan Fedimination	70	14.04	10.00	10.00	10.07
31-0000	Healthcare Support Occupations	1,910	13.17	9.58	14.96	12.80
31-1011	Home Health Aides	NA	11.38	9.04	12.55	11.35
31-1012	Nursing Aides, Orderlies, and Attendants	1,050	12.74	9.45	14.38	12.53
31-2011	Occupational Therapist Assistants	20	24.02	20.14	25.96	23.76
31-2021	Physical Therapist Assistants	50	24.30	20.45	26.22	23.37
31-9011	Massage Therapists	30	13.18	7.70	15.93	13.80
31-9091	Dental Assistants	50	16.32	13.96	17.50	15.55
31-9092	Medical Assistants	170	14.23	10.58	16.05	14.36
31-9093	Medical Equipment Preparers	NA	11.90	8.77	13.46	11.78
31-9094	Medical Transcriptionists	30	14.85	12.81	15.87	14.60
31-9096	Veterinary Assistants and Laboratory Animal Caretakers	60	13.12	10.20	14.58	12.14
31-9099	Healthcare Support Workers, All Other	NA	13.05	10.72	14.21	13.06
33-0000	Protective Service Occupations	NA	N/A	N/A	N/A	N/A
33-3041	Parking Enforcement Workers	10	11.39	8.57	12.80	9.53
33-9032	Security Guards	170	11.93	10.11	12.84	11.54
33-9092	Lifeguards, Ski Patrol, and Other Recreational Protective Service Workers	140	11.19	8.71	12.43	11.68

CODE	OCCUPATIONAL TITLES	Empl	(\$)Mean	(\$)Entry	(\$)Exp	(\$)Median
25 0000	Food Dropovation and Coming Related Occupations	0.640	10.77	7.00	40.00	0.55
<u>35-0000</u>	Food Preparation and Serving-Related Occupations	8,610	10.77	7.86	12.23	
35-1011	Chefs and Head Cooks	40	24.87	14.30	30.15	
35-1012	First-Line Supervisors/Managers of Food Preparation and Serving Workers	670	15.76	11.32	17.99	15.01
35-2011	Cooks, Fast Food	220	10.42	8.08	11.58	
35-2012	,	240	13.08	10.30	14.47	13.23
35-2014	Cooks, Restaurant	1,150	12.28	9.82	13.51	12.24
35-2015	Cooks, Short Order	90	9.74	8.47	10.37	9.68
35-2021	Food Preparation Workers	440	10.21	8.17	11.23	
35-3011	Bartenders	460	11.80	7.79	13.80	
35-3021	Combined Food Preparation and Serving Workers, Including Fast Food	2,110	8.33	7.67	8.66	
35-3031	Waiters and Waitresses	1,940	10.76	7.74	12.27	10.18
35-3041	Food Servers, Nonrestaurant	70	8.90	7.68	9.51	8.63
35-9011	Dining Room and Cafeteria Attendants and Bartender Helpers	190	9.07	7.68	9.77	8.77
35-9021	Dishwashers	320	8.91	7.77	9.48	8.57
35-9031	Hosts and Hostesses, Restaurant, Lounge, and Coffee Shop	330	8.46	7.61	8.88	7.84
35-9099	Food Preparation and Serving Related Workers, All Other	10	10.82	7.91	12.27	10.53
07.000	Duilding and Crounds Classing and Maintenance Conventions	0.000	44.07	0.54	40.00	40.00
<u>37-0000</u>	Building and Grounds Cleaning and Maintenance Occupations	2,800	11.97	8.54	13.69	10.86
37-1011	First-Line Supervisors/Managers of Housekeeping and Janitorial Workers	60	14.56	10.72	16.49	12.70
37-1012	First-Line Supervisors/Managers of Landscaping and Lawn Service Workers	80	25.06	17.24	28.97	23.20
37-2011	Janitors and Cleaners, Except Maids and Housekeeping Cleaners	920	12.12	8.68	13.84	
37-2012	Maids and Housekeeping Cleaners	790	9.48	8.45	10.00	
37-2021	Pest Control Workers	60	14.92	11.47	16.64	13.76
37-3011	Landscaping and Groundskeeping Workers	830	12.24	8.84	13.95	11.64
37-3012	Pesticide Handlers, Sprayers, and Applicators, Vegetation	NA	15.24	11.36	17.18	15.17
39-0000	Personal Care and Service Occupations	1,290	12.33	8.29	14.35	10.48
39-1021	First-Line Supervisors/Managers of Personal Service Workers	40	17.82	11.64	20.91	16.68
39-2011	Animal Trainers	NA	13.84	10.40	15.56	12.20
39-2021	Nonfarm Animal Caretakers	100	9.79	8.29	10.53	9.05
39-3091	Amusement and Recreation Attendants	80	9.05	7.57	9.79	8.07
39-5012	Hairdressers, Hairstylists, and Cosmetologists	200	18.70	11.60	22.25	15.78
39-5092	Manicurists and Pedicurists	20	10.94	8.21	12.31	10.46

CODE	OCCUPATIONAL TITLES	Empl	(\$)Mean	(\$)Entry	(\$)Exp	(\$)Median
39-9011	Child Care Workers	280	9.50	7.99	10.25	9.14
39-9031	Fitness Trainers and Aerobics Instructors	NA	12.22	8.54	14.06	10.85
39-9032	Recreation Workers	120	11.69	8.78	13.15	10.29
39-9099	Personal Care and Service Workers, All Other	NA	11.52	11.03	11.76	11.27
41-0000	Sales and Related Occupations	8,890	15.38	8.20	18.97	11.17
41-1011	First-Line Supervisors/Managers of Retail Sales Workers	890	19.01	13.53	21.75	18.98
41-1012	First-Line Supervisors/Managers of Non-Retail Sales Workers	70	30.90	19.38	36.67	27.45
41-2011	Cashiers	2,130	9.57	7.98	10.37	9.08
41-2021	Counter and Rental Clerks	160	11.46	7.98	13.20	10.60
41-2022	Parts Salespersons	150	13.84	8.93	16.29	12.32
41-2031	Retail Salespersons	3,890	12.17	8.17	14.16	10.17
41-3011	Advertising Sales Agents	50	20.05	12.67	23.74	17.86
41-3021	Insurance Sales Agents	110	23.34	13.01	28.51	21.13
41-3031	Securities, Commodities, and Financial Services Sales Agents	70	35.62	24.26	41.30	31.98
41-3099	Sales Representatives, Services, All Other	210	23.27	15.28	27.27	19.87
41-4011	Sales Reps., Wholesale and Manuf., Technical and Scientific Products	160	36.01	24.72	41.66	34.39
41-4012	Sales Reps., Wholesale and Manuf., Except Technical and Scientific Products	560	27.61	14.24	34.30	23.64
41-9021	Real Estate Brokers	NA	28.63	17.13	34.37	26.88
41-9022	Real Estate Sales Agents	250	42.81	18.62	54.91	24.55
41-9041	Telemarketers	NA	13.77	8.18	16.56	14.05
41-9099	Sales and Related Workers, All Other	20	13.96	10.97	15.45	13.82
43-0000	Office and Administrative Support Occupations	9,820	14.69	9.86	17.11	13.76
43-1011	First-Line Supervisors/Managers of Office and Administrative Support Workers	470	21.46	14.07	25.15	20.62
43-2011	Switchboard Operators, Including Answering Service	60	10.97	9.45	11.74	10.99
43-3011	Bill and Account Collectors	70	16.14	12.29	18.06	15.18
43-3021	Billing and Posting Clerks and Machine Operators	270	16.41	11.07	19.08	15.09
43-3031	Bookkeeping, Accounting, and Auditing Clerks	940	15.86	11.59	17.99	15.56
43-3051	Payroll and Timekeeping Clerks	50	17.36	13.24	19.42	17.78
43-3061	Procurement Clerks	60	15.57	10.80	17.95	14.82
43-3071	Tellers	400	12.26	10.25	13.26	11.92
43-4051	Customer Service Representatives	920	15.10	10.26	17.52	14.35
43-4071	File Clerks	60	11.47	9.26	12.58	11.18
43-4081	Hotel, Motel, and Resort Desk Clerks	290	11.07	8.73	12.24	10.46
43-4111	Interviewers, Except Eligibility and Loan	NA	13.89	10.45	15.61	13.53

CODE	OCCUPATIONAL TITLES	Empl	(\$)Mean	(\$)Entry	(\$)Exp	(\$)Median
43-4121	Library Assistants, Clerical	60	11.03	8.22	12.44	10.41
43-4131	Loan Interviewers and Clerks	40	15.00	10.60	17.20	15.61
43-4141	New Accounts Clerks	120	16.27	13.12	17.84	16.26
43-4151	Order Clerks	NA	18.38	14.67	20.24	18.24
43-4161	Human Resources Assistants, Except Payroll and Timekeeping	50	15.34	12.57	16.72	15.23
43-4171	Receptionists and Information Clerks	500	11.16	8.50	12.50	10.86
43-5021	Couriers and Messengers	20	14.82	11.04	16.71	11.74
43-5032	Dispatchers, Except Police, Fire, and Ambulance	100	18.35	13.18	20.94	17.47
43-5041	Meter Readers, Utilities	10	21.90	16.32	24.69	23.32
43-5051	Postal Service Clerks	70	24.46	22.17	25.60	25.25
43-5052	Postal Service Mail Carriers	260	21.77	17.50	23.91	21.87
43-5053	Postal Service Mail Sorters, Processors, and Processing Machine Operators	10	13.02	11.05	14.01	12.34
43-5061	Production, Planning, and Expediting Clerks	100	20.29	13.31	23.78	20.00
43-5071	Shipping, Receiving, and Traffic Clerks	210	13.79	9.17	16.10	13.35
43-5081	Stock Clerks and Order Fillers	850	11.00	8.38	12.31	10.36
43-5111	Weighers, Measurers, Checkers, and Samplers, Recordkeeping	30	13.18	11.10	14.21	11.67
43-6011	Executive Secretaries and Administrative Assistants	210	20.58	14.47	23.64	20.80
43-6012	Legal Secretaries	100	15.48	13.10	16.66	14.89
43-6013	Medical Secretaries	650	13.60	10.33	15.23	12.89
43-6014	Secretaries, Except Legal, Medical, and Executive	1,010	14.43	10.52	16.38	14.07
43-9011	Computer Operators	NA	16.09	11.13	18.56	15.16
43-9041	Insurance Claims and Policy Processing Clerks	70	18.43	14.32	20.48	19.00
43-9051	Mail Clerks and Mail Machine Operators, Except Postal Service	30	12.72	10.66	13.75	13.21
43-9061	Office Clerks, General	1,270	13.02	9.31	14.87	12.38
45-0000	Farming, Fishing, and Forestry Occupations	420	14.48	9.86	16.79	13.65
45-2093	Farmworkers, Farm and Ranch Animals	260	13.19	9.90	14.84	13.14
47-0000	Construction and Extraction Occupations	3,110	17.78	12.24	20.54	16.33
47-1011	First-Line Supervisors/Managers of Construction Trades and Extraction Workers	270	29.03	18.64	34.22	24.33
47-2021	Brickmasons and Blockmasons	140	22.03	13.83	26.13	20.98
47-2031	Carpenters	530	18.42	14.34	20.46	17.35
47-2051	Cement Masons and Concrete Finishers	90	16.39	12.93	18.12	15.38
47-2061	Construction Laborers	610	13.83	10.76	15.37	13.43
47-2071	Paving, Surfacing, and Tamping Equipment Operators	30	14.12	10.80	15.79	12.75
47-2081	Drywall and Ceiling Tile Installers	70	16.05	13.11	17.52	15.48

61

CODE	OCCUPATIONAL TITLES	Empl	(\$)Mean	(\$)Entry	(\$)Exp	(\$)Median
47-2111	Electricians	170	17.33	12.12	19.94	17.29
47-2141	Painters, Construction and Maintenance	100	15.64	11.56	17.68	14.90
47-2151	Pipelayers	30	18.77	15.81	20.24	18.79
47-2152	• •	280	18.39	12.59	21.30	18.55
47-2211	Sheet Metal Workers	130	17.62	13.46	19.71	17.34
47-2221	Structural Iron and Steel Workers	NA	18.27	16.25	19.27	18.33
47-3012	HelpersCarpenters	60	13.80	10.59	15.40	14.41
47-3013	HelpersElectricians	NA	12.16	10.71	12.89	12.29
47-3015	HelpersPipelayers, Plumbers, Pipefitters, and Steamfitters	60	11.74	10.15	12.54	11.31
47-4011	Construction and Building Inspectors	40	18.05	13.36	20.40	17.90
47-4051	Highway Maintenance Workers	10	13.25	11.76	14.00	13.36
<u>49-0000</u>	Installation, Maintenance, and Repair Occupations	3,120	18.15	11.80	21.33	16.78
49-1011	First-Line Supervisors/Managers of Mechanics, Installers, and Repairers	220	27.73	18.41	32.38	25.70
49-2094	Electrical and Electronics Repairers, Commercial and Industrial Equipment	NA	23.13	19.28	25.05	22.94
49-3021	Automotive Body and Related Repairers	60	19.74	13.55	22.83	19.12
49-3023	Automotive Service Technicians and Mechanics	380	15.71	10.93	18.09	15.89
49-3031	Bus and Truck Mechanics and Diesel Engine Specialists	120	17.43	12.52	19.88	16.20
49-3041	Farm Equipment Mechanics	NA	15.77	14.08	16.62	16.39
49-3051	Motorboat Mechanics	80	15.54	12.91	16.86	15.90
49-3053	Outdoor Power Equipment and Other Small Engine Mechanics	NA	15.13	11.57	16.92	15.81
49-3093	Tire Repairers and Changers	NA	10.03	8.41	10.84	9.62
49-9021	Heating, Air Conditioning, and Refrigeration Mechanics and Installers	280	17.65	13.74	19.60	17.24
49-9041	Industrial Machinery Mechanics	50	23.62	14.50	28.18	21.80
49-9042	Maintenance and Repair Workers, General	950	15.95	11.55	18.15	15.41
49-9043	Maintenance Workers, Machinery	20	18.15	12.69	20.87	16.47
49-9044	Millwrights	10	17.76	13.52	19.88	17.64
49-9052	Telecommunications Line Installers and Repairers	170	25.26	15.72	30.04	28.45
49-9091	Coin, Vending, and Amusement Machine Servicers and Repairers	50	12.74	8.13	15.04	13.82
49-9095	Manufactured Building and Mobile Home Installers	60	15.95	13.40	17.23	15.11
49-9098	HelpersInstallation, Maintenance, and Repair Workers	100	14.16	9.19	16.65	13.05
49-9099	Installation, Maintenance, and Repair Workers, All Other	70	16.07	8.64	19.79	13.95
<u>51-0000</u>	Production Occupations	8,350	12.44	9.65	13.83	11.41
51-1011	First-Line Supervisors/Managers of Production and Operating Workers	460	22.04	16.13	25.00	19.72
51-2022	Electrical and Electronic Equipment Assemblers	20	13.55	11.04	14.81	13.73

CODE	OCCUPATIONAL TITLES	Empl	(\$)Mean	(\$)Entry	(\$)Exp	(\$)Median
51-2092	Team Assemblers	30	13.01	9.40	14.82	11.89
51-2099	Assemblers and Fabricators, All Other	100	14.12	10.36	16.00	14.05
51-3011	Bakers	120	10.08	8.60	10.82	9.38
51-3021	Butchers and Meat Cutters	NA	16.43	12.27	18.51	15.88
51-3022	Meat, Poultry, and Fish Cutters and Trimmers	4,340	11.00	9.27	11.87	10.99
51-3093	Food Cooking Machine Operators and Tenders	NA	10.10	8.78	10.76	9.89
51-4031	Cutting, Punching, and Press Machine Operators, Metal and Plastic	50	15.99	11.52	18.23	14.79
51-4041	Machinists	50	20.86	12.13	25.23	18.26
51-4121	Welders, Cutters, Solderers, and Brazers	NA	18.76	15.53	20.38	17.15
51-5022	Prepress Technicians and Workers	30	13.03	10.23	14.43	12.04
51-5023	· ·	40	18.64	12.97	21.48	18.05
51-6011	Laundry and Dry-Cleaning Workers	100	12.70	8.15	14.98	12.15
51-6093	Upholsterers	30	19.18	12.51	22.52	18.36
51-7011	Cabinetmakers and Bench Carpenters	40	17.24	12.58	19.57	16.77
51-7021	Furniture Finishers	10	12.00	9.59	13.21	11.53
51-7042	Woodworking Machine Setters, Operators, and Tenders, Except Sawing	100	12.62	9.53	14.16	12.93
51-8031	Water and Liquid Waste Treatment Plant and System Operators	90	17.04	12.97	19.07	16.81
51-9023	Mixing and Blending Machine Setters, Operators, and Tenders	20	16.28	13.58	17.63	15.69
51-9061	Inspectors, Testers, Sorters, Samplers, and Weighers	210	13.76	10.72	15.28	12.53
51-9111	Packaging and Filling Machine Operators and Tenders	NA	10.99	8.36	12.30	10.77
51-9122	· · · · · · · · · · · · · · · · · · ·	10	19.40	10.33	23.93	15.50
51-9123	• • • •	20	11.60	10.66	12.06	11.49
51-9131	Photographic Process Workers	NA	14.59	12.22	15.78	15.05
51-9195	Molders, Shapers, and Casters, Except Metal and Plastic	30	15.10	11.63	16.83	14.21
51-9198	HelpersProduction Workers	NA	9.24	7.70	10.01	8.56
<u>53-0000</u>	Transportation and Material Moving Occupations	4,940	13.09	8.53	15.37	11.96
53-1021	First-Line Super./Managers of Helpers, Laborers, and Material Movers, Hand	90	18.01	11.30	21.37	16.21
53-1031	First-Line Supervisors/Managers of Transportation Vehicle Operators	80	26.10	15.50	31.40	25.36
53-3011	Ambulance Drivers and Attendants, Except Emergency Medical Technicians	NA	10.70	8.39	11.86	10.84
53-3022	Bus Drivers, School	450	11.65	8.17	13.38	12.56
53-3031	Driver/Sales Workers	310	10.38	7.51	11.82	7.66
53-3032		790	16.82	13.17	18.64	16.08
53-3033	Truck Drivers, Light or Delivery Services	480	13.86	10.23	15.67	13.20
53-6021	Parking Lot Attendants	30	8.30	7.45	8.73	8.08
53-7011	Conveyor Operators and Tenders	NA	13.93	11.49	15.14	13.90

CODE	OCCUPATIONAL TITLES	Empl	(\$)Mean	(\$)Entry	(\$)Exp	(\$)Median
53-7032	Excavating and Loading Machine and Dragline Operators	NA	16.45	11.51	18.92	15.22
53-7051	Industrial Truck and Tractor Operators	220	13.57	10.85	14.94	13.51
53-7061	Cleaners of Vehicles and Equipment	220	11.39	10.36	11.91	11.40
53-7062	Laborers and Freight, Stock, and Material Movers, Hand	1,280	10.02	8.21	10.93	9.21
53-7063	Machine Feeders and Offbearers	20	12.61	10.39	13.72	12.83
53-7064	Packers and Packagers, Hand	430	10.14	8.57	10.92	10.20
53-7081	Refuse and Recyclable Material Collectors	190	16.35	13.36	17.84	16.52

## **ACKNOWLEDGEMENTS**

This report was written by George A. Sharpley, Ph. D., Economist and Chief. The data were gathered and analyzed by Kim Johnstone, Ellen Yates, Joylynn Upshaw, and Jamaal Joseph. Kim Johnstone and Ellen Yates assisted in the layout of the publication.

We would like to extend our sincere gratitude to all of the employers who participated in the survey; without their support, this publication could not exist.

Please direct comments, suggestions and requests for publications to George Sharpley at:

Delaware Department of Labor
Office of Occupational & Labor Market Information
19 West Lea Blvd.
Wilmington, DE 19802
(302) 761-8060

george.sharpley@state.de.us

All publications are available online at www.oolmi.net.



Delaware Department of Labor
Office of Occupational & Labor Market Information
19 West Lea Boulevard
Wilmington, Delaware 19802
www.oolmi.net
www.delawareworks.com