Delaware Wages 2012 Occupational Employment Statistics

Office of Occupational & Labor Market Information

Delaware Department of Labor

John J. McMahon, Jr., Secretary

June 2013

TABLE OF CONTENTS

Introduction	1
Statewide Wage Data	3
New Castle County Wage Data	23
Kent County Wage Data	41
Sussex County Wage Data	53
Acknowledgements	Inside back cover

HIGHLIGHTS

•	Employment Levels and Mean Hourly Wage for Standard Occupational Classification Major Occupational Groups - (Figure 1)	
•	Top Occupations:	
	New Castle County - (Figure 2)	24
	Kent County - (Figure 4)	4
	Sussex County - (Figure 6)	54
•	Highest Paid Occupations:	
	New Castle County - (Figure 3)	24
	Kent County - (Figure 5)	42
	Sussex County - (Figure 7)	

INTRODUCTION

The Occupational Employment Statistics (OES) program is a cooperative effort of the U.S. Bureau of Labor Statistics (BLS) and state employment security agencies (in Delaware, the Office of Occupational and Labor Market Information (OOLMI) in the Delaware Department of Labor). As outlined in more detail below, BLS developed the procedures and methodology, while OOLMI conducts the survey and tabulates the responses. A software program developed by the North Carolina State Employment Security Commission is used to produce the wage and employment estimates. This means that these estimates are not official BLS estimates, but in most cases they are identical to the official BLS estimates. When they differ, it is by miniscule amounts. We do not use the official BLS estimates because they are not provided for Sussex or New Castle Counties, only Kent County (because it is a single-county metropolitan statistical area).

The OES program has ordinarily used three years of survey data, in order to increase reliability. Beginning in 2003, data collection was done twice yearly, with half the sample surveyed in the spring and half in the fall. Wage estimates are now updated once per year, after the results from the spring survey are available. The estimates in this publication were derived from surveys conducted from the fall of 2009 through the spring of 2012. Data from years prior to 2012 were updated to expected 2012 values using national cost index factors.

The survey universe is all employers covered by the state Unemployment Insurance program, both private and public. This covers about 92 percent of the state's workers. Self-employed, some non-profit organizations, and most agricultural employees are excluded. All establishments (units) with 250 or more employees are automatically included in the survey, while those with fewer

employees are randomly sampled for inclusion in the survey. The smallest units have the lowest probability of selection. Details are provided in the table below. Only data from the fall panel of surveys in 2009 and spring panel in 2012 are included in the 2012 wage estimates, which is why they are approximately half the size of the other years, which include both spring and fall panels.

Year	ar Survey Universe		Survey Universe Survey Sample		Usable Response		
	Units	Employment	Units	Employment	Units	Employment	
2009	29,318	407,505	764	70,755	548	55,619	
2010	28,495	399,568	1,494	88,546	1,102	66,370	
2011	27,938	402,865	1,519	87,155	1,164	67,347	
2012	27,797	405,253	739	32,362	566	22,707	

Response rates averaged 75 percent over the four years of the survey. Non-responding units have data imputed to them by means of a hot-deck "nearest neighbor" technique. This method finds the responding establishment (donor) which most closely resembles the non-responding establishment, based on industry, size class, and area. The donor's data are then imputed to the non-responding unit. Donors are used only once.

Occupations are classified using the Standard Occupational Classification (SOC) system, which consists of 23 major groups, 97 minor groups, 461 broad occupations, and 840 detailed occupations. Estimates at the major group and detailed occupation levels are included in this publication. More information regarding the SOC

system and occupational definitions can be found on the BLS website, http://www.bls.gov/soc.

Employers are not asked to supply exact wage rates for their employees. They are requested to indicate how many of their workers within each occupation are earning wages within each of the 12 ranges listed below. Conversion between hourly and annual wages is based on a 40 hour week, 52 week year (2,080 hours per year). Some occupations, for instance teachers, typically work a different schedule. Only annual wages are reported for these occupations. In the wage tables, these are printed in **bold** type. The table below shows the wage ranges used in the 2012 survey.

Range	Hourly Wage	Annual Wage
A	Under \$9.25	Under \$19,240
В	\$9.25 to \$11.49	\$19,240 to \$23,919
С	\$11.50 to \$14.49	\$23,920 to \$30,159
D	\$14.50 to \$18.24	\$30,160 to \$37,959
Е	\$18.25 to \$22.74	\$37,960 to \$47,319
F	\$22.75 to \$28.74	\$47,320 to \$59,799
G	\$28.75 to \$35.99	\$59,800 to \$74,879
Н	\$36.00 to \$45.24	\$74,880 to \$94,119
I	\$45.25 to \$56.99	\$94,120 to \$118,559
J	\$57.00 to \$71.49	\$118,560 to \$148,719
K	\$71.50 to \$89.99	\$148,720 to \$187,199
L	\$90.00 and over	\$187,200 and over

Wages include base rate, cost-of-living allowances, hazardous duty pay, incentive pay (including commissions, piece rates, and production bonuses), tips, longevity pay, on-call pay, and portal-to-portal pay. Not included are back pay, overtime pay, severance pay, shift differentials, premium pay for holidays or weekends, meal and lodging allowances, uniform allowances, non-production bonuses, profit sharing distributions, or stock bonuses.

Although a wide variety of statistics are estimated from the raw data, we publish only five: the employment level (EMPL) for all employers in the area (state or county), including those not in the survey; the mean (average) wage (MEAN); the median wage (MEDIAN), which half the workers in an occupation make less than, and the other half more than; and entry-level (ENTRY) and experienced (EXP) wage rates. NA in the employment field means that the employment estimate does not meet publishability standards, but the wage estimates do. N/A in one of the wage fields signifies that a large portion of the responses are in the highest, unbounded wage category and a valid wage estimate is not possible. When all the wage estimates for an occupation do not meet standards, no estimates for the occupation are published.

To determine entry and experienced wage rates, an occupation's wage distribution is divided into thirds. The mean of the lowest third is the entry-level wage rate. The mean of the highest two-thirds is the experienced wage rate. It is important to note that employers are not requested to supply information on their workers' amount of experience.

STATEWIDE

Standard Occupational Classification Major Groups Employment Levels and Mean Wage

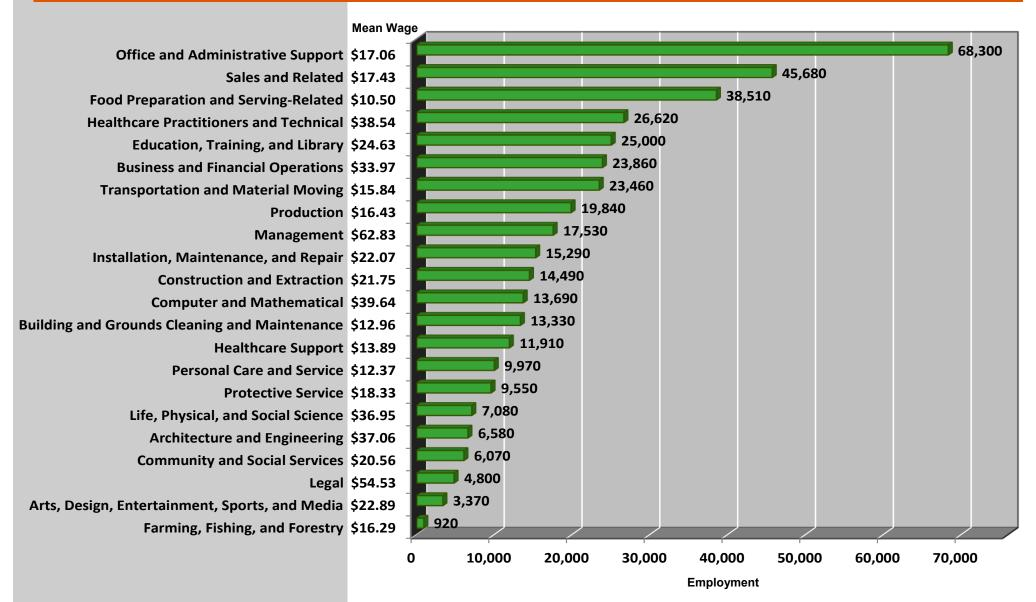


Figure 1 - Employment distribution and mean hourly wage for Standard Occupational Classification (SOC) major occupational groups

CODE	OCCUPATIONAL TITLES	Empl	(\$)Mean	(\$)Entry	(\$)Exp	(\$)Median
00-0000	Total all occupations	405,760	23.24	9.93	29.90	17.65
11-0000	Management Occupations	17,530	62.83	34.84	76.83	56.53
11-1011	Chief Executives	450	98.53	70.81	112.40	89.37
11-1021	General and Operations Managers	3,990	67.53	37.83	82.38	57.64
11-2011	Advertising and Promotions Managers	NA	63.19	38.14	75.71	65.12
11-2021	Marketing Managers	820	70.85	45.42	83.57	68.06
11-2022	Sales Managers	770	77.91	43.28	95.23	73.86
11-2031	Public Relations Managers	180	68.68	45.40	80.32	65.36
11-3011	Administrative Services Managers	580	49.21	35.62	56.00	45.51
11-3021	Computer and Information Systems Managers	1,410	69.14	47.62	79.90	66.37
11-3031	Financial Managers	2,160	69.78	44.84	82.24	63.49
11-3051	Industrial Production Managers	310	53.56	38.14	61.27	48.81
11-3061	Purchasing Managers	100	57.16	43.17	64.16	56.00
11-3071	Transportation, Storage, and Distribution Managers	310	53.01	33.98	62.52	51.43
11-3111	Compensation and Benefits Managers	80	57.09	37.67	66.79	57.27
11-3121	Human Resources Managers	300	63.59	41.15	74.81	56.87
11-3131	Training and Development Managers	130	64.23	41.20	75.74	61.59
11-9021	Construction Managers	460	49.43	34.17	57.05	46.67
11-9031	Education Administrators, Preschool and Child Care Center/Program	190	22.83	15.83	26.33	18.63
11-9032	Education Administrators, Elementary and Secondary School	720	105,152	92,124	111,667	107,720
11-9033	Education Administrators, Postsecondary	240	60.72	35.08	73.54	52.55
11-9039	Education Administrators, All Other	70	41.64	25.53	49.69	37.29
11-9041	Engineering Managers	400	68.55	52.04	76.81	66.61
11-9051	Food Service Managers	280	33.06	25.53	36.82	31.28
11-9061	Funeral Service Managers	20	36.76	21.97	44.15	32.32
11-9071	Gaming Managers	20	38.57	23.96	45.88	37.96
11-9081	Lodging Managers	60	42.93	25.35	51.71	35.24
11-9111	Medical and Health Services Managers	730	52.26	35.92	60.42	45.78
11-9121	Natural Sciences Managers	600	86.98	58.33	101.31	80.56
11-9131	Postmasters and Mail Superintendents	60	34.56	25.68	39.00	36.95
11-9141	Property, Real Estate, and Community Association Managers	510	29.17	18.49	34.51	26.36
11-9151	Social and Community Service Managers	640	30.18	23.65	33.44	29.15
11-9199	Managers, All Other	870	70.19	41.64	84.46	64.46

CODE	OCCUPATIONAL TITLES	Empl	(\$)Mean	(\$)Entry	(\$)Exp	(\$)Median
13-0000	Business and Financial Operations Occupations	23,860	33.97	20.53	40.69	30.75
13-1022	Wholesale and Retail Buyers, Except Farm Products	23,800	27.37	18.69	31.71	26.21
13-1022	Purchasing Agents, Except Wholesale, Retail, and Farm Products	720	32.95	21.52	38.66	31.51
13-1031	Claims Adjusters, Examiners, and Investigators	720	31.01	22.11	35.46	29.94
13-1041	Compliance Officers, Except Agr., Const., Health and Safety, and Trans.	1,130	34.43	19.49	41.90	29.97
13-1051	Cost Estimators	980	30.56	18.95	36.37	29.82
13-1071	Employment, Recruitment, and Placement Specialists	1,400	30.33	19.50	35.75	27.57
13-1075	Labor Relations Specialists	270	25.62	12.34	32.26	26.69
13-1111	Management Analysts	2,040	38.88	22.61	47.02	34.55
13-1121	Meeting, Convention, and Event Planners	190	22.32	15.29	25.84	21.36
13-1131	Fundraisers	280	25.86	17.76	29.91	25.08
13-1141	Compensation, Benefits, and Job Analysis Specialists	240	30.80	18.18	37.12	27.11
13-1151	Training and Development Specialists	920	31.04	19.70	36.71	30.15
13-1161	Market Research Analysts	1,850	38.74	23.33	46.44	34.39
13-1199	Business Operations Specialists, All Other	1,120	30.84	20.61	35.96	29.08
13-2011	Accountants and Auditors	4,320	33.39	21.10	39.53	29.80
13-2021	Appraisers and Assessors of Real Estate	140	22.45	13.79	26.78	21.57
13-2031	Budget Analysts	160	31.81	22.49	36.47	30.43
13-2041	Credit Analysts	930	33.55	19.97	40.33	29.52
13-2051	Financial Analysts	2,310	38.35	24.25	45.40	37.84
13-2052	Personal Financial Advisors	980	41.25	21.11	51.32	37.26
13-2053	Insurance Underwriters	320	31.78	18.88	38.23	27.11
13-2061	Financial Examiners	220	39.95	26.68	46.59	34.31
13-2071	Loan Counselors	130	18.86	16.05	20.27	18.30
13-2072	Loan Officers	930	30.97	17.95	37.48	26.68
13-2081	Tax Examiners, Collectors, and Revenue Agents	130	30.50	19.50	36.01	28.00
13-2082	Tax Preparers	140	14.26	10.04	16.36	11.23
13-2099	Financial Specialists, All Other	770	34.26	21.14	40.81	32.99
<u>15-0000</u>	Computer and Mathematical Occupations	13,690	39.64	24.60	47.16	38.31
15-1111	Computer and Information Scientists, Research	100	42.63	28.89	49.50	39.70
15-1121	Computer Systems Analysts	2,740	40.11	27.39	46.46	39.59
15-1122	Information Security Analysts	470	47.30	34.17	53.86	48.41
15-1131	Computer Programmers	1,520	39.88	28.90	45.37	37.02

CODE	OCCUPATIONAL TITLES	Empl	(\$)Mean	(\$)Entry	(\$)Exp	(\$)Median
15-1132	Computer Software Engineers, Applications	2,350	48.18	32.72	55.91	46.65
15-1133	Computer Software Engineers, Systems Software	1,180	49.66	37.80	55.59	48.59
15-1134	Web Developers	290	34.89	19.79	42.44	33.73
15-1141	Database Administrators	440	41.96	27.27	49.31	42.98
15-1142	Network and Computer Systems Administrators	990	33.07	22.55	38.33	31.26
15-1143	Computer Network Architects	510	45.50	31.85	52.33	43.95
15-1151	Computer Support Specialists	1,800	25.84	17.16	30.18	25.10
15-1152	Computer Network Support Specialists	570	26.41	18.41	30.40	24.79
15-1199	Computer Occupations, All Other	210	35.75	27.24	40.01	35.25
15-2031	Operations Research Analysts	410	37.15	23.10	44.17	34.68
15-2041	Statisticians	100	44.95	20.92	56.97	45.14
<u>17-0000</u>	Architecture and Engineering Occupations	6,580	37.06	20.46	45.35	34.10
17-1011	Architects, Except Landscape and Naval	120	35.50	24.35	41.07	37.62
17-1012	Landscape Architects	NA	26.54	20.60	29.51	21.89
17-1021	Cartographers and Photogrammetrists	20	27.49	19.09	31.69	27.24
17-1022	Surveyors	120	35.50	24.74	40.88	33.79
17-2041	Chemical Engineers	NA	57.81	38.34	67.54	59.11
17-2081	Environmental Engineers	170	38.30	28.37	43.26	33.41
17-2111	Health and Safety Engineers, Except Mining	50	43.68	30.95	50.04	44.81
17-2112	Industrial Engineers	600	45.13	30.46	52.47	44.02
17-2141	Mechanical Engineers	740	41.65	25.88	49.53	41.63
17-2199	Engineers, All Other	50	45.86	34.80	51.39	48.72
17-3011	Architectural and Civil Drafters	250	23.04	14.84	27.14	23.39
17-3012	Electrical and Electronics Drafters	190	27.17	17.47	32.02	26.83
17-3013	Mechanical Drafters	180	25.03	18.00	28.55	24.81
17-3022	Civil Engineering Technicians	360	19.51	14.49	22.01	18.07
17-3023	Electrical and Electronic Engineering Technicians	230	25.91	17.89	29.93	25.74
17-3025	Environmental Engineering Technicians	40	23.90	16.61	27.54	22.31
17-3026	Industrial Engineering Technicians	230	28.14	22.27	31.07	28.27
17-3027	Mechanical Engineering Technicians	130	24.31	17.25	27.85	25.50
17-3029	Engineering Technicians, Except Drafters, All Other	NA	28.99	22.22	32.37	29.48
17-3031	Surveying and Mapping Technicians	130	20.04	14.91	22.60	19.90

CODE	OCCUPATIONAL TITLES	Empl	(\$)Mean	(\$)Entry	(\$)Exp	(\$)Median
19-0000	Life, Physical, and Social Science Occupations	7,080	36.95	22.08	44.39	34.24
19-1012	Food Scientists and Technologists	30	32.73	18.69	39.75	30.85
19-1013	Soil and Plant Scientists	70	26.23	16.82	30.94	25.12
19-1021	Biochemists and Biophysicists	240	46.18	30.82	53.86	43.54
19-1022	Microbiologists	170	27.39	20.17	30.99	23.77
19-1029	Biological Scientists, All Other	20	36.23	25.72	41.49	36.46
19-1031	Conservation Scientists	60	24.54	16.64	28.49	23.48
19-1032	Foresters	NA	25.19	20.58	27.49	25.68
19-2012	Physicists	NA	41.07	20.58	51.31	32.26
19-2031	Chemists	3,210	43.67	30.20	50.41	41.45
19-2032	Materials Scientists	110	39.75	22.06	48.59	35.62
19-2041	Environmental Scientists and Specialists, Including Health	380	29.01	19.64	33.70	26.05
19-2042	Geoscientists, Except Hydrologists and Geographers	70	36.11	25.87	41.23	34.96
19-2043	Hydrologists	30	32.33	24.93	36.03	30.12
19-3031	Clinical, Counseling, and School Psychologists	380	33.27	16.80	41.50	34.39
19-3051	Urban and Regional Planners	200	32.05	23.27	36.44	29.37
19-4011	Agricultural and Food Science Technicians	NA	16.37	11.92	18.59	15.74
19-4021	Biological Technicians	280	20.45	14.88	23.24	19.75
19-4031	Chemical Technicians	820	28.25	21.38	31.69	30.16
19-4061	Social Science Research Assistants	30	16.99	13.31	18.83	14.00
19-4091	Environmental Science and Protection Technicians, Including Health	180	16.37	12.03	18.53	15.81
19-4092	Forensic Science Technicians	30	24.33	16.30	28.35	25.34
<u>21-0000</u>	Community and Social Services Occupations	6,070	20.56	13.53	24.08	19.22
21-1011	Substance Abuse and Behavioral Disorder Counselors	280	18.40	15.58	19.80	17.94
21-1012	Educational, Vocational, and School Counselors	850	29.04	20.42	33.34	28.86
21-1013	Marriage and Family Therapists	220	24.02	21.48	25.29	24.17
21-1014	Mental Health Counselors	480	17.72	12.84	20.16	16.79
21-1015	Rehabilitation Counselors	480	16.43	12.91	18.19	15.82
21-1019	Counselors, All Other	60	14.46	10.49	16.45	11.87
21-1021	Child, Family, and School Social Workers	900	19.32	14.32	21.82	18.00
21-1022	Medical and Public Health Social Workers	510	23.69	17.79	26.64	22.89
21-1023	Mental Health and Substance Abuse Social Workers	400	22.10	16.21	25.05	21.72
21-1029	Social Workers, All Other	90	28.86	20.67	32.95	29.74

CODE	OCCUPATIONAL TITLES	Emnl	(\$)Mean	(\$)Entry	(\$)Exp	(\$)Median
OODL	COOGLATIONAL TITLES	Ешы	(\psi)Mean	(Ψ)EIIti y	(Ψ)ΕΧΡ	(ψ)iviculan
21-1091	Health Educators	130	32.40	23.75	36.73	32.47
21-1092	Probation Officers and Correctional Treatment Specialists	430	20.17	17.05	21.73	20.54
21-1093	Social and Human Service Assistants	750	13.30	10.36	14.78	12.24
21-1094	Community Health Workers	180	16.49	12.02	18.73	15.49
21-1099	Community and Social Service Specialists, All Other	320	17.52	11.40	20.59	16.93
21-2011	Clergy	60	25.27	18.28	28.77	24.59
23-0000	Legal Occupations	4,800	54.53	21.93	70.84	45.02
23-1011	Lawyers	2,830	73.36	41.61	89.23	72.52
23-1012	Judicial Law Clerks	110	21.75	16.48	24.38	25.29
23-1021	Administrative Law Judges, Adjudicators, and Hearing Officers	80	31.78	17.86	38.75	22.40
23-1022	Arbitrators, Mediators, and Conciliators	40	18.72	15.57	20.29	18.51
23-1023	Judges, Magistrate Judges, and Magistrates	130	62.98	37.18	75.88	39.21
23-2011	Paralegals and Legal Assistants	1,350	24.96	17.96	28.46	22.82
23-2091	Court Reporters	50	25.77	14.63	31.35	31.52
23-2093	Title Examiners, Abstractors, and Searchers	NA	18.43	13.63	20.84	17.39
23-2099	Legal Support Workers, All Other	190	30.33	18.11	36.45	25.70
<u>25-0000</u>	Education, Training, and Library Occupations	25,000	24.63	13.24	30.33	24.09
25-1072	Nursing Instructors and Teachers, Postsecondary	240	81,115	67,612	87,867	82,863
25-1194	Vocational Education Teachers, Postsecondary	270	23.73	15.82	27.68	22.25
25-2011	Preschool Teachers, Except Special Education	2,170	11.36	8.45	12.82	10.67
25-2012	Kindergarten Teachers, Except Special Education	480	53,950	38,908	61,470	52,364
25-2021	Elementary School Teachers, Except Special Education	4,790	57,618	42,381	65,237	56,274
25-2022	Middle School Teachers, Except Special and Vocational Education	2,070	54,343	40,872	61,079	53,817
25-2031	Secondary School Teachers, Except Special and Vocational Education	2,980	55,611	39,468	63,682	55,078
25-2052	Special Education Teachers, Kindergarten, and Elementary School	1,380	60,725	45,309	68,433	59,196
25-2053	Special Education Teachers, Middle School	130	61,553	43,444	70,607	63,172
25-2054	Special Education Teachers, Secondary School	260	60,351	47,064	66,995	60,107
25-2059	Special Education Teachers, All Other	80	67,395	50,527	75,829	68,148
25-3011	Adult Literacy, Remedial Education, and GED Teachers and Instructors	300	27.49	17.07	32.71	30.89
25-3021	Self-Enrichment Education Teachers	390	18.48	8.01	23.71	11.38
25-3098	Substitute teachers	970	13.25	12.01	13.87	13.27
25-3099	Teachers and Instructors, All Other	570	47,359	21,318	60,379	37,114

CODE	OCCUPATIONAL TITLES	Empl	(\$)Mean	(\$)Entry	(\$)Exp	(\$)Median
25-4011	Archivists	40	20.75	16.61	22.82	20.21
25-4012	Curators	50	25.41	17.46	29.38	24.66
25-4013	Museum Technicians and Conservators	70	16.96	13.63	18.62	13.83
25-4021	Librarians	490	30.89	20.78	35.94	31.32
25-4031	Library Technicians	230	17.73	11.64	20.78	17.45
25-9031	Instructional Coordinators	570	31.31	22.34	35.79	31.49
25-9041	Teacher Assistants	3,310	30,589	19,354	36,207	30,280
25-9099	Education, Training, and Library Workers, All Other	110	20.01	12.75	23.64	16.75
<u>27-0000</u>	Arts, Design, Entertainment, Sports, and Media Occupations	3,370	22.89	10.94	28.86	19.10
27-1011	Art Directors	40	36.30	26.47	41.22	35.46
27-1021	Commercial and Industrial Designers	30	28.56	19.06	33.31	28.21
27-1023	Floral Designers	170	12.78	8.96	14.70	13.12
27-1024	Graphic Designers	340	21.75	13.74	25.75	21.35
27-1026	Merchandise Displayers and Window Trimmers	250	13.73	9.78	15.71	13.47
27-2022	Coaches and Scouts	560	33,968	19,390	41,258	27,497
27-2023	Umpires, Referees, and Other Sports Officials	110	26,927	17,179	31,801	22,292
27-2041	Music Directors and Composers	40	39.23	14.31	51.69	25.46
27-3011	Radio and Television Announcers	140	20.41	8.38	26.43	12.99
27-3012	Public Address System and Other Announcers	NA	12.58	8.23	14.76	9.49
27-3031	Public Relations Specialists	540	30.24	18.08	36.31	26.64
27-3041	Editors	200	28.82	19.00	33.74	27.91
27-3042	Technical Writers	140	30.76	19.21	36.54	28.51
27-3043	Writers and Authors	60	29.71	16.37	36.38	25.96
27-3091	Interpreters and Translators	20	23.43	19.16	25.57	23.68
27-3099	Media and Communication Workers, All Other	NA	20.84	10.71	25.91	19.31
27-4011	Audio and Video Equipment Technicians	110	20.29	13.84	23.52	17.98
27-4012	Broadcast Technicians	20	16.60	8.06	20.87	13.53
27-4014	Sound Engineering Technicians	20	21.19	11.68	25.95	18.51
27-4021	Photographers	130	13.64	8.12	16.41	10.86
27-4032	Film and Video Editors	20	25.09	16.52	29.38	18.82

CODE	OCCUPATIONAL TITLES	Empl	(\$)Mean	(\$)Entry	(\$)Exp	(\$)Median
29-0000	Healthcare Practitioners and Technical Occupations	26,620	38.54	19.50	48.06	32.07
29-1011	Chiropractors	100	44.51	25.04	54.25	42.26
29-1021	Dentists, General	270	103.29	64.67	122.60	N/A
29-1023	Orthodontists	NA	110.77	N/A	N/A	N/A
29-1031	Dietitians and Nutritionists	150	28.47	21.89	31.76	29.32
29-1041	Optometrists	140	50.99	35.77	58.60	47.15
29-1051	Pharmacists	640	58.57	49.89	62.91	60.49
29-1061	Anesthesiologists	70	99.35	49.17	124.44	N/A
29-1062	Family and General Practitioners	570	70.71	54.49	78.81	69.09
29-1063	Internists, General	NA	109.97	N/A	N/A	N/A
29-1064	Obstetricians and Gynecologists	110	115.57	N/A	N/A	N/A
29-1065	Pediatricians, General	240	74.58	47.29	88.23	68.88
29-1066	Psychiatrists	80	93.57	56.30	112.20	N/A
29-1069	Physicians and Surgeons, All Other	1,390	95.81	42.63	122.40	N/A
29-1071	Physician Assistants	330	45.83	38.52	49.49	44.63
29-1081	Podiatrists	80	67.26	55.60	73.09	65.79
29-1122	Occupational Therapists	250	36.13	28.05	40.17	35.31
29-1123	Physical Therapists	560	41.39	32.02	46.08	38.14
29-1125	Recreational Therapists	60	18.98	14.85	21.04	18.25
29-1126	Respiratory Therapists	390	31.82	24.51	35.48	30.61
29-1127	Speech-Language Pathologists	470	36.93	25.29	42.76	37.53
29-1128	Exercise Physiologists	20	27.78	18.57	32.39	30.02
29-1131	Veterinarians	240	54.15	34.36	64.04	49.62
29-1141	Registered Nurses	9,670	34.05	26.69	37.72	33.62
29-1151	Nurse Anesthetists	NA	77.87	73.63	79.99	79.99
29-1161	Nurse Midwives	50	31.60	21.57	36.61	28.79
29-1171	Nurse Practitioners	480	44.07	38.47	46.87	43.26
29-1181	Audiologists	60	42.36	36.69	45.20	42.45
29-1199	Health Diagnosing and Treating Practitioners, All Other	30	33.82	28.53	36.46	33.17
29-2011	Medical and Clinical Laboratory Technologists	410	30.47	25.33	33.03	30.82
29-2012	Medical and Clinical Laboratory Technicians	400	20.95	15.45	23.71	20.30
29-2021	Dental Hygienists	630	33.30	28.23	35.84	33.65
29-2031	Cardiovascular Technologists and Technicians	270	26.38	16.92	31.11	25.77
29-2032	Diagnostic Medical Sonographers	120	32.09	26.39	34.93	31.87

CODE	OCCUPATIONAL TITLES	Empl	(\$)Mean	(\$)Entry	(\$)Exp	(\$)Median
29-2033	Nuclear Medicine Technologists	90	34.21	28.50	37.06	34.75
29-2034	Radiologic Technologists and Technicians	460	28.81	22.42	32.01	28.81
29-2035	Magnetic Resonance Imaging Technologists	310	33.89	30.28	35.69	33.92
29-2041	Emergency Medical Technicians and Paramedics	1,180	18.25	13.69	20.53	16.97
29-2051	Dietetic Technicians	120	13.66	10.33	15.32	13.42
29-2052	Pharmacy Technicians	840	13.30	9.68	15.11	12.46
29-2054	Respiratory Therapy Technicians	NA	22.23	15.78	25.46	22.28
29-2055	Surgical Technologists	270	20.67	16.62	22.70	20.60
29-2056	Veterinary Technologists and Technicians	340	17.69	13.22	19.92	16.51
29-2057	Ophthalmic Medical Technicians	430	17.89	13.76	19.96	18.06
29-2061	Licensed Practical and Licensed Vocational Nurses	2,160	22.77	18.32	24.99	22.90
29-2071	Medical Records and Health Information Technicians	460	17.55	12.32	20.17	17.10
29-2081	Opticians, Dispensing	330	16.62	10.36	19.75	16.07
29-2099	Health Technologists and Technicians, All Other	250	17.93	12.35	20.72	16.29
29-9011	Occupational Health and Safety Specialists	390	31.44	19.89	37.21	29.32
29-9012	Occupational Health and Safety Technicians	20	24.66	16.25	28.87	25.52
29-9091	Athletic Trainers	130	37,703	30,477	41,316	37,195
29-9092	Genetic Counselors	20	29.31	26.31	30.81	29.15
29-9099	Healthcare Practitioners and Technical Workers, All Other	50	32.14	16.59	39.92	26.78
<u>31-0000</u>	Healthcare Support Occupations	11,910	13.89	10.18	15.74	13.15
31-1011	Home Health Aides	2,320	11.39	9.80	12.19	11.01
31-1014	Nursing Assistants	5,280	13.10	10.66	14.32	13.05
31-1015	Orderlies	250	12.78	11.34	13.50	12.86
31-2011	Occupational Therapist Assistants	80	29.89	22.22	33.73	29.06
31-2021	Physical Therapist Assistants	160	27.14	19.42	31.00	26.67
31-2022	Physical Therapist Aides	280	11.35	8.05	13.00	10.81
31-9011	Massage Therapists	60	24.78	15.37	29.48	23.48
31-9091	Dental Assistants	850	16.09	11.13	18.57	16.38
31-9092	Medical Assistants	1,830	15.22	11.44	17.12	14.78
31-9093	Medical Equipment Preparers	160	17.02	14.29	18.38	16.91
31-9094	Medical Transcriptionists	130	18.81	15.68	20.37	19.16
31-9095	Pharmacy Aides	NA	8.38	8.12	8.51	8.57
31-9096	Veterinary Assistants and Laboratory Animal Caretakers	190	15.12	10.85	17.25	13.84

CODE	OCCUPATIONAL TITLES	Empl	(\$)Mean	(\$)Entry	(\$)Exp	(\$)Median
			(4)	(+/=::::)	(4)=/(6	(+)
31-9097	Phlebotomists	220	17.80	14.79	19.31	17.40
31-9099	Healthcare Support Workers, All Other	80	19.76	15.51	21.88	19.65
33-0000	Protective Service Occupations	9,550	18.33	10.26	22.36	15.55
33-1011	First-Line Supervisors of Correctional Officers	230	21.91	19.07	23.33	20.99
33-1099	First-Line Supervisors of Protective Service Workers, All Other	350	21.82	15.05	25.20	20.93
33-2011	Fire Fighters	320	21.90	14.73	25.48	22.74
33-2021	Fire Inspectors and Investigators	90	22.34	15.61	25.70	22.13
33-3011	Bailiffs	60	14.16	13.09	14.70	13.75
33-3012	Correctional Officers and Jailers	1,760	16.58	14.58	17.58	16.16
33-3031	Fish and Game Wardens	60	22.78	17.87	25.23	23.94
33-9011	Animal Control Workers	50	14.70	13.18	15.46	14.39
33-9021	Private Detectives and Investigators	40	25.40	17.84	29.17	22.47
33-9031	Gaming Surveillance Officers and Gaming Investigators	90	14.64	11.52	16.20	14.13
33-9032	Security Guards	3,540	12.25	8.99	13.88	11.33
33-9091	Crossing Guards	350	14.09	10.59	15.84	14.43
33-9092	Lifeguards, Ski Patrol, and Other Recreational Protective Service Workers	400	10.16	8.09	11.19	9.30
33-9099	Protective Service Workers, All Other	380	14.79	9.77	17.30	13.76
<u>35-0000</u>	Food Preparation and Serving-Related Occupations	38,510	10.50	8.05	11.73	9.25
35-1011	Chefs and Head Cooks	260	24.93	19.06	27.87	24.28
35-1012	First-Line Supervisors of Food Preparation and Serving Workers	3,000	17.10	11.58	19.86	16.09
35-2011	Cooks, Fast Food	630	8.57	8.14	8.78	8.67
35-2012	Cooks, Institution and Cafeteria	2,540	13.45	11.04	14.66	13.43
35-2014	Cooks, Restaurant	3,730	11.26	8.70	12.54	10.94
35-2015	Cooks, Short Order	300	10.76	8.22	12.02	10.85
35-2019	Cooks, All Other	NA	10.41	8.16	11.54	9.08
35-2021	Food Preparation Workers	1,620	9.78	8.01	10.66	9.30
35-3011	Bartenders	1,580	9.99	8.05	10.96	9.29
35-3021	Combined Food Preparation and Serving Workers, Including Fast Food	11,220	8.67	8.04	8.99	8.57
35-3022	Counter Attendants, Cafeteria, Food Concession, and Coffee Shop	910	10.01	8.05	11.00	9.91
35-3031	Waiters and Waitresses	7,480	10.35	8.06	11.50	9.61
35-3041	Food Servers, Nonrestaurant	540	10.13	8.07	11.17	9.39
35-9011	Dining Room and Cafeteria Attendants and Bartender Helpers	1,090	8.39	8.04	8.57	8.53

CODE	OCCUPATIONAL TITLES	Empl	(\$)Mean	(\$)Entry	(\$)Exp	(\$)Median
35-9021	Dishwashers	1,830	8.90	8.03	9.33	8.78
35-9031	Hosts and Hostesses, Restaurant, Lounge, and Coffee Shop	1,590	8.54	8.05	8.78	8.62
35-9099	Food Preparation and Serving Related Workers, All Other	190	11.25	8.14	12.81	9.81
<u>37-0000</u>	Building and Grounds Cleaning and Maintenance Occupations	13,330	12.96	8.31	15.28	11.75
37-1011	First-Line Supervisors of Housekeeping and Janitorial Workers	540	19.91	12.75	23.49	19.57
37-1012	First-Line Supervisors of Landscaping and Lawn Workers	270	26.46	20.00	29.68	26.60
37-2011	Janitors and Cleaners, Except Maids and Housekeeping Cleaners	6,820	13.19	8.40	15.58	12.94
37-2012	Maids and Housekeeping Cleaners	2,440	9.54	8.04	10.29	9.08
37-2021	Pest Control Workers	190	17.99	13.21	20.38	17.71
37-3011	Landscaping and Groundskeeping Workers	2,940	12.06	9.06	13.56	11.29
37-3012	Pesticide Handlers, Sprayers, and Applicators, Vegetation	20	14.41	12.69	15.27	14.32
37-3013	Tree Trimmers and Pruners	20	22.04	18.69	23.72	21.84
37-3019	Grounds Maintenance Workers, All Other	30	20.43	11.73	24.78	18.06
39-0000	Personal Care and Service Occupations	9,970	12.37	8.05	14.53	10.74
39-1012	Slot Key Persons	70	17.21	12.42	19.61	17.15
39-1021	First-Line Supervisors of Personal Service Workers	450	19.28	12.74	22.54	18.22
39-2011	Animal Trainers	50	19.65	12.35	23.30	20.57
39-2021	Nonfarm Animal Caretakers	760	10.42	8.05	11.60	9.33
39-3012	Gaming and Sports Book Writers and Runners	100	13.70	8.35	16.38	11.83
39-3021	Motion Picture Projectionists	30	10.11	8.02	11.15	9.53
39-3031	Ushers, Lobby Attendants, and Ticket Takers	230	8.47	8.07	8.67	8.55
39-3091	Amusement and Recreation Attendants	860	8.86	8.05	9.27	8.70
39-3093	Locker Room, Coatroom, and Dressing Room Attendants	60	8.96	7.97	9.46	8.77
39-4021	Funeral Attendants	160	12.39	8.32	14.43	11.27
39-4031	Morticians, Undertakers, and Funeral Directors	100	29.25	19.38	34.19	25.96
39-5011	Barbers	NA	13.78	9.59	15.88	13.28
39-5012	Hairdressers, Hairstylists, and Cosmetologists	1,580	13.95	8.13	16.86	12.03
39-5092	Manicurists and Pedicurists	250	11.49	8.21	13.13	11.59
39-5093	Shampooers	190	8.34	8.05	8.48	8.53
39-5094	Skin Care Specialists	30	13.49	8.02	16.22	13.48
39-6011	Baggage Porters and Bellhops	20	12.75	8.02	15.12	9.19
39-6012	Concierges	20	11.20	9.50	12.05	10.43

CODE	OCCUPATIONAL TITLES	Empl	(\$)Mean	(\$)Entry	(\$)Exp	(\$)Median
39-7011	Tour Guides and Escorts	380	13.06	11.88	13.64	13.31
39-9011	Child Care Workers	NA	9.93	8.06	10.87	9.35
39-9021	Personal and Home Care Aides	690	11.96	9.72	13.09	10.92
39-9031	Fitness Trainers and Aerobics Instructors	970	13.92	9.83	15.97	12.83
39-9032	Recreation Workers	720	12.65	8.91	14.52	11.88
39-9041	Residential Advisors	360	10.94	8.09	12.36	10.05
39-9099	Personal Care and Service Workers, All Other	80	10.46	8.04	11.67	9.32
00 0000	1 croonal care and dervice workers, 7th other	00	10.40	0.04	11.07	3.02
<u>41-0000</u>	Sales and Related Occupations	45,680	17.43	8.21	22.04	12.36
41-1011	First-Line Supervisors of Retail Sales Workers	4,120	20.80	14.18	24.11	19.34
41-1012	First-Line Supervisors of Non-Retail Sales Workers	620	42.32	23.75	51.60	39.05
41-2011	Cashiers	11,340	10.03	8.14	10.97	9.18
41-2012	Gaming Change Persons and Booth Cashiers	NA	12.52	9.20	14.18	11.99
41-2021	Counter and Rental Clerks	1,140	15.47	9.02	18.70	14.07
41-2022	Parts Salespersons	830	14.90	9.51	17.59	13.76
41-2031	Retail Salespersons	16,100	11.67	8.16	13.43	9.77
41-3011	Advertising Sales Agents	290	24.95	12.78	31.04	19.11
41-3021	Insurance Sales Agents	1,120	27.46	15.46	33.45	23.58
41-3031	Securities, Commodities, and Financial Services Sales Agents	1,240	42.24	20.62	53.06	33.70
41-3041	Travel Agents	160	17.39	12.60	19.78	16.26
41-3099	Sales Representatives, Services, All Other	2,270	30.15	15.65	37.41	26.59
41-4011	Sales Reps., Wholesale and Manuf., Technical and Scientific Products	1,120	47.49	27.14	57.67	43.61
41-4012	Sales Reps., Wholesale and Manuf., Except Tech. and Scientific Products	3,500	27.35	17.13	32.47	24.25
41-9011	Demonstrators and Product Promoters	200	15.16	11.93	16.77	15.20
41-9022	Real Estate Sales Agents	710	25.74	12.95	32.14	20.42
41-9031	Sales Engineers	NA	53.17	36.86	61.32	49.22
41-9041	Telemarketers	310	14.40	10.74	16.22	14.10
41-9091	Door-to-Door Sales Workers, News/Street Vendors, and Related Workers	30	12.61	8.20	14.82	10.97
41-9099	Sales and Related Workers, All Other	310	17.87	9.14	22.23	11.85
40.000						
43-0000	Office and Administrative Support Occupations	68,300	17.06	10.70	20.25	15.94
43-1011	First-Line Supervisors of Office and Administrative Support Workers	4,900	27.17	18.11	31.70	25.12
43-2011	Switchboard Operators, Including Answering Service	230	13.04	10.56	14.27	13.03
43-2021	Telephone Operators	50	14.77	12.19	16.06	14.35

15

43-3021 B 43-3031 B	Bill and Account Collectors Billing and Posting Clerks Bookkeeping, Accounting, and Auditing Clerks Baming Cage Workers Payroll and Timekeeping Clerks Procurement Clerks Tellers Financial Clerks, All Other	1,090 2,080 5,810 120 490 160 2,180	16.13 16.65 18.32 11.97 19.70 18.38 12.10	12.14 12.22 12.76 9.55 14.38 13.78	18.13 18.87 21.09 13.18 22.35	15.84 16.43 17.79 11.11 20.04
43-3031 B	Bookkeeping, Accounting, and Auditing Clerks Gaming Cage Workers Payroll and Timekeeping Clerks Procurement Clerks Tellers Financial Clerks, All Other	2,080 5,810 120 490 160 2,180	18.32 11.97 19.70 18.38	12.76 9.55 14.38 13.78	21.09 13.18 22.35	17.79 11.11 20.04
	Gaming Cage Workers Payroll and Timekeeping Clerks Procurement Clerks Fellers Financial Clerks, All Other	120 490 160 2,180	11.97 19.70 18.38	9.55 14.38 13.78	13.18 22.35	11.11 20.04
	Gaming Cage Workers Payroll and Timekeeping Clerks Procurement Clerks Fellers Financial Clerks, All Other	490 160 2,180	19.70 18.38	14.38 13.78	22.35	20.04
	Procurement Clerks Fellers Financial Clerks, All Other	160 2,180	18.38	13.78		
43-3051 P	Fellers Financial Clerks, All Other	2,180			20.00	
43-3061 P	Financial Clerks, All Other	·	12.10		20.68	18.53
43-3071 T	·			10.19	13.05	11.46
43-3099 F		210	19.95	16.15	21.85	18.45
43-4011 B	Brokerage Clerks	100	20.33	15.20	22.90	19.60
43-4021 C	Correspondence Clerks	120	16.07	12.32	17.94	14.69
43-4031 C	Court, Municipal, and License Clerks	830	15.98	12.68	17.62	15.85
43-4041 C	Credit Authorizers, Checkers, and Clerks	1,150	17.79	13.08	20.14	17.10
43-4051 C	Customer Service Representatives	6,380	17.33	11.71	20.14	16.49
43-4061 E	Eligibility Interviewers, Government Programs	110	15.88	12.71	17.46	15.17
43-4071 F	File Clerks	680	13.84	9.69	15.91	13.59
43-4081 H	Hotel, Motel, and Resort Desk Clerks	650	9.89	8.12	10.77	9.55
43-4111 Ir	nterviewers, Except Eligibility and Loan	540	17.31	13.85	19.04	16.93
43-4121 L	Library Assistants, Clerical	360	10.28	8.08	11.38	9.61
43-4131 L	Loan Interviewers and Clerks	1,200	18.14	12.32	21.05	18.15
43-4141 N	New Accounts Clerks	200	18.54	12.43	21.59	17.49
43-4151 C	Order Clerks	460	14.50	9.95	16.77	13.80
43-4161 H	Human Resources Assistants, Except Payroll and Timekeeping	360	17.18	12.78	19.38	17.08
43-4171 R	Receptionists and Information Clerks	2,250	11.91	8.87	13.43	11.37
	nformation and Record Clerks, All Other	230	19.31	14.61	21.66	19.80
	Cargo and Freight Agents	30	19.99	15.98	22.00	19.74
	Couriers and Messengers	250	14.13	9.25	16.56	12.13
	Police, Fire, and Ambulance Dispatchers	220	18.88	14.79	20.92	18.39
	Dispatchers, Except Police, Fire, and Ambulance	570	17.67	12.06	20.48	16.97
	Meter Readers, Utilities	100	23.31	18.98	25.47	23.90
	Postal Service Clerks	230	24.59	22.08	25.84	25.53
	Postal Service Mail Carriers	960	24.96	20.57	27.15	26.92
	Postal Service Mail Sorters, Processors, and Processing Machine Operators	400	25.03	23.74	25.67	25.53
	Production, Planning, and Expediting Clerks	700	21.88	15.12	25.27	21.72
43-5071 S	Shipping, Receiving, and Traffic Clerks	2,000	15.17	10.17	17.67	14.75

16

CODE	OCCUPATIONAL TITLES	Empl	(\$)Moan	(\$)Entry	(\$)Evn	(\$)Median
CODE	OCCUPATIONAL TITLES	Ешрі	(ψ)ivicari	(Ψ)LIILI y	(Ψ)⊏χΡ	(\$)INECIAII
43-5081	Stock Clerks and Order Fillers	5,230	11.40	8.14	13.03	10.40
43-5111	Weighers, Measurers, Checkers, and Samplers, Recordkeeping	200	13.52	9.98	15.28	12.54
43-6011	Executive Secretaries and Administrative Assistants	1,400	26.26	19.80	29.48	25.91
43-6012	Legal Secretaries	1,190	23.96	16.12	27.88	24.54
43-6013	Medical Secretaries	4,350	15.27	11.62	17.10	15.24
43-6014	Secretaries, Except Legal, Medical, and Executive	6,370	18.11	12.38	20.97	17.38
43-9011	Computer Operators	NA	19.28	13.55	22.15	19.05
43-9021	Data Entry Keyers	800	14.32	10.79	16.09	13.73
43-9022	Word Processors and Typists	130	19.49	14.58	21.94	19.36
43-9031	Desktop Publishers	40	14.49	9.60	16.94	12.78
43-9041	Insurance Claims and Policy Processing Clerks	1,040	19.04	14.65	21.23	18.31
43-9051	Mail Clerks and Mail Machine Operators, Except Postal Service	470	12.26	8.19	14.29	11.22
43-9061	Office Clerks, General	7,200	13.42	8.87	15.69	12.91
43-9071	Office Machine Operators, Except Computer	390	13.81	10.02	15.71	13.60
43-9111	Statistical Assistants	20	27.56	23.50	29.58	27.65
43-9199	Office and Administrative Support Workers, All Other	580	16.37	9.91	19.60	16.68
<u>45-0000</u>	Farming, Fishing, and Forestry Occupations	920	16.29	10.16	19.36	16.05
45-1011	First-Line Supervisors of Farming, Fishing, and Forestry Workers	100	24.95	19.48	27.68	24.68
45-2011	Agricultural Inspectors	140	21.24	17.32	23.20	21.13
45-2091	Agricultural Equipment Operators	70	15.56	11.34	17.67	15.91
45-2092	Farmworkers and Laborers, Crop, Nursery, and Greenhouse	50	12.97	8.64	15.13	11.69
45-2093	Farmworkers, Farm and Ranch Animals	320	14.98	10.13	17.41	15.46
45-4011	Forest and Conservation Workers	200	13.62	9.83	15.52	13.71
<u>47-0000</u>	Construction and Extraction Occupations	14,490	21.75	13.48	25.88	20.37
47-1011	First-Line Supervisors of Construction Trades and Extraction Workers	1,280	31.27	21.49	36.16	30.12
47-2011	Boilermakers	30	31.13	23.83	34.78	30.04
47-2021	Brickmasons and Blockmasons	220	23.90	20.23	25.74	23.94
47-2031	Carpenters	1,880	19.79	13.48	22.95	18.52
47-2041	Carpet Installers	140	18.18	13.24	20.64	17.62
47-2042	Floor Layers, Except Carpet, Wood, and Hard Tiles	50	19.39	12.31	22.92	20.76
47-2044	Tile and Marble Setters	NA	12.66	8.34	14.81	13.42
47-2051	Cement Masons and Concrete Finishers	410	20.63	14.59	23.64	19.76

CODE	OCCUPATIONAL TITLES	Empl	(\$)Mean	(\$)Entry	(\$)Exp	(\$)Median
47-2061	Construction Laborers	2,100	15.65	11.07	17.93	14.10
47-2071	Paving, Surfacing, and Tamping Equipment Operators	330	22.44	15.85	25.73	21.26
47-2072	Pile-Driver Operators	20	15.35	12.05	17.00	15.83
47-2073	Operating Engineers and Other Construction Equipment Operators	1,070	18.96	13.71	21.59	17.62
47-2081	Drywall and Ceiling Tile Installers	NA	21.83	15.29	25.11	20.19
47-2111	Electricians	1,600	26.27	17.15	30.84	25.98
47-2121	Glaziers	NA	18.32	16.32	19.32	17.78
47-2131	Insulation Workers, Floor, Ceiling, and Wall	230	18.09	13.34	20.47	18.56
47-2132	Insulation Workers, Mechanical	280	23.94	15.91	27.96	22.15
47-2141	Painters, Construction and Maintenance	620	17.40	12.66	19.78	17.22
47-2151	Pipelayers	NA	18.53	13.47	21.06	17.75
47-2152	Plumbers, Pipefitters, and Steamfitters	NA	26.66	17.46	31.26	27.02
47-2161	Plasterers and Stucco Masons	NA	15.54	12.95	16.83	15.17
47-2171	Reinforcing Iron and Rebar Workers	NA	28.75	22.40	31.92	27.52
47-2181	Roofers	170	17.58	13.21	19.76	16.88
47-2211	Sheet Metal Workers	480	24.95	18.55	28.15	25.84
47-2221	Structural Iron and Steel Workers	170	23.81	17.86	26.78	22.49
47-3011	HelpersBrick-, Block-, Stonemasons, and Tile and Marble Setters	70	16.77	14.88	17.71	16.71
47-3012	HelpersCarpenters	160	13.42	10.65	14.80	13.54
47-3013	HelpersElectricians	120	13.52	9.09	15.73	12.86
47-3014	HelpersPainters, Paperhangers, Plasterers, and Stucco Masons	20	13.32	12.42	13.77	13.26
47-3015	HelpersPipelayers, Plumbers, Pipefitters, and Steamfitters	100	14.32	9.87	16.54	14.17
47-3016	HelpersRoofers	20	10.47	8.53	11.45	10.48
47-3019	Helpers, Construction Trades, All Other	130	13.06	9.19	14.99	11.54
47-4011	Construction and Building Inspectors	400	23.62	17.44	26.71	23.46
47-4041	Hazardous Materials Removal Workers	110	18.56	14.58	20.55	17.42
47-4051	Highway Maintenance Workers	70	17.78	12.76	20.29	17.71
47-4061	Rail-Track Laying and Maintenance Equipment Operators	90	23.97	19.01	26.46	23.55
47-4071	Septic Tank Servicers and Sewer Pipe Cleaners	NA	20.10	15.41	22.45	19.98
47-4099	Construction and Related Workers, All Other	170	20.81	14.20	24.11	19.72
47-5021	Earth Drillers, Except Oil and Gas	30	18.67	14.03	20.99	17.61

CODE	OCCUPATIONAL TITLES	Empl	(\$)Mean	(\$)Entry	(\$)Exp	(\$)Median
49-0000	Installation, Maintenance, and Repair Occupations	15,290	22.07	13.50	26.36	21.07
49-1011	First-Line Supervisors of Mechanics, Installers, and Repairers	1,280	32.08	22.57	36.83	31.79
49-2011	Computer, Automated Teller, and Office Machine Repairers	420	17.20	11.53	20.04	17.58
49-2021	Radio Mechanics	120	20.95	14.66	24.09	19.32
49-2022	Telecommunications Equipment Installers and Repairers, Except Line Installers	400	23.76	18.71	26.29	22.80
49-2091	Avionics Technicians	70	26.05	22.21	27.97	26.92
49-2094	Electrical and Electronics Repairers, Commercial and Industrial Equipment	210	29.21	23.50	32.06	30.86
49-2095	Electrical and Electronics Repairers, Powerhouse, Substation, and Relay	280	33.21	31.17	34.23	33.48
49-2096	Electronic Equipment Installers and Repairers, Motor Vehicles	90	15.15	11.55	16.95	14.97
49-2097	Electronic Home Entertainment Equipment Installers and Repairers	80	20.33	13.93	23.53	19.88
49-2098	Security and Fire Alarm Systems Installers	170	23.93	18.09	26.85	23.62
49-3011	Aircraft Mechanics and Service Technicians	310	27.56	21.66	30.50	27.93
49-3021	Automotive Body and Related Repairers	360	19.98	14.05	22.95	18.56
49-3023	Automotive Service Technicians and Mechanics	1,770	18.96	12.21	22.34	17.67
49-3031	Bus and Truck Mechanics and Diesel Engine Specialists	400	21.66	16.02	24.48	21.93
49-3041	Farm Equipment Mechanics	100	15.34	12.30	16.86	14.42
49-3042	Mobile Heavy Equipment Mechanics, Except Engines	310	20.91	15.40	23.66	20.15
49-3052	Motorcycle Mechanics	50	20.08	13.28	23.48	20.85
49-3053	Outdoor Power Equipment and Other Small Engine Mechanics	180	16.07	12.14	18.03	15.83
49-3091	Bicycle Repairers	20	10.61	8.00	11.92	8.76
49-3093	Tire Repairers and Changers	110	12.63	7.98	14.96	11.49
49-9011	Mechanical Door Repairers	NA	18.02	11.59	21.23	18.13
49-9012	Control and Valve Installers and Repairers, Except Mechanical Door	110	29.14	20.66	33.38	30.33
49-9021	Heating, Air Conditioning, and Refrigeration Mechanics and Installers	1,220	24.06	18.12	27.03	23.77
49-9031	Home Appliance Repairers	NA	18.05	12.46	20.85	17.01
49-9041	Industrial Machinery Mechanics	840	25.51	18.79	28.86	25.70
49-9043	Maintenance Workers, Machinery	490	18.55	13.37	21.15	17.19
49-9044	Millwrights	200	25.54	16.88	29.87	26.30
49-9051	Electrical Power-Line Installers and Repairers	300	35.04	27.96	38.59	36.65
49-9052	Telecommunications Line Installers and Repairers	460	28.59	20.39	32.69	31.39
49-9069	Precision Instrument and Equipment Repairers, All Other	120	25.66	20.29	28.35	24.98
49-9071	Maintenance and Repair Workers, General	3,250	18.28	12.33	21.25	17.03
49-9091	Coin, Vending, and Amusement Machine Servicers and Repairers	90	16.26	12.91	17.93	14.08
49-9094	Locksmiths and Safe Repairers	50	19.52	10.71	23.92	17.31

CODE	OCCUPATIONAL TITLES	Empl	(\$)Mean	(\$)Entry	(\$)Eyn	(\$)Median
OODL	OCCUPATIONAL TITLES	ЕШРІ	(Ψ)IVICAII	(Ψ)EIItiy	(Ψ)ΕΧΡ	(ψ)iviculan
49-9098	HelpersInstallation, Maintenance, and Repair Workers	430	10.62	8.07	11.90	10.38
49-9099	Installation, Maintenance, and Repair Workers, All Other	360	18.48	11.12	22.16	18.02
						. 5.5 =
51-0000	Production Occupations	19,840	16.43	9.91	19.70	13.88
51-1011	First-Line Supervisors of Production and Operating Workers	1,330	29.71	20.07	34.53	28.63
51-2022	Electrical and Electronic Equipment Assemblers	NA	15.73	11.87	17.65	16.29
51-2023	Electromechanical Equipment Assemblers	50	19.34	14.84	21.58	17.55
51-2041	Structural Metal Fabricators and Fitters	150	18.99	14.56	21.21	19.32
51-2092	Team Assemblers	530	13.71	10.00	15.57	13.21
51-2099	Assemblers and Fabricators, All Other	560	12.40	9.18	14.01	11.61
51-3011	Bakers	310	12.17	8.05	14.23	11.74
51-3021	Butchers and Meat Cutters	370	18.11	11.75	21.29	18.46
51-3022	Meat, Poultry, and Fish Cutters and Trimmers	4,650	10.95	9.94	11.46	10.75
51-3023	Slaughterers and Meat Packers	400	10.43	9.14	11.07	10.53
51-3093	Food Cooking Machine Operators and Tenders	100	11.01	10.33	11.34	10.67
51-4011	Computer-Controlled Machine Tool Operators, Metal and Plastic	110	16.41	13.56	17.83	16.62
51-4012	Numerical Tool and Process Control Programmers	20	23.17	18.16	25.68	21.94
51-4021	Extruding and Drawing Machine Operators and Tenders, Metal and Plastic	NA	15.04	10.89	17.11	14.64
51-4031	Cutting, Punching, and Press Machine Operators, Metal and Plastic	190	17.02	12.54	19.26	15.92
51-4032	Drilling and Boring Machine Tool Operators and Tenders, Metal and Plastic	NA	13.85	10.52	15.52	14.23
51-4033	Grinding, Lapping, Polishing, and Buffing Mach. Tool Operators, Metal and Plastic	120	14.88	10.62	17.02	14.96
51-4034	Lathe and Turning Machine Tool Operators, Metal and Plastic	30	14.24	11.60	15.56	14.06
51-4041	Machinists	680	24.39	18.55	27.30	25.49
51-4072	Molding, Coremaking, and Casting Machine Operators, Metal and Plastic	70	16.12	10.95	18.71	16.24
51-4121	Welders, Cutters, Solderers, and Brazers	470	22.09	16.16	25.06	20.62
51-4122	Welding, Soldering, and Brazing Machine Setters, Operators, and Tenders	20	17.43	14.57	18.86	17.54
51-5112	Printing Press Operators	320	21.07	13.19	25.01	20.69
51-5113	Print Binding and Finishing Workers	110	16.18	8.53	20.00	14.13
51-6011	Laundry and Dry-Cleaning Workers	540	10.29	8.12	11.37	10.00
51-6021	Pressers, Textile, Garment, and Related Materials	NA	9.15	8.05	9.70	9.08
51-6052	Tailors, Dressmakers, and Custom Sewers	110	16.08	13.61	17.32	16.53
51-6093	Upholsterers	30	16.21	11.00	18.82	13.71
51-7011	Cabinetmakers and Bench Carpenters	180	15.66	12.03	17.48	14.49
51-7021	Furniture Finishers	NA	18.18	12.53	21.01	18.43

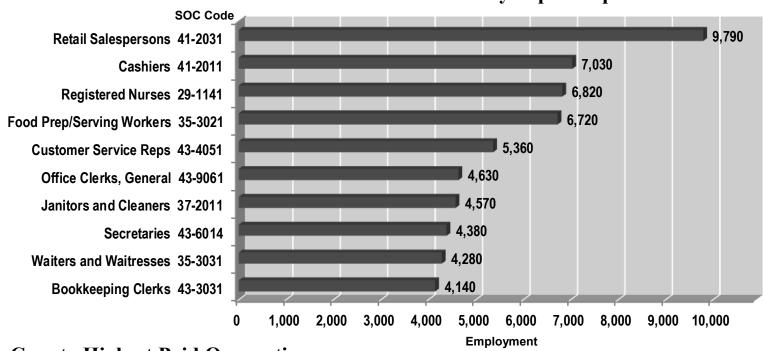
			(4)==	(A) = ((A) =	(A) 8.8 H
CODE	OCCUPATIONAL TITLES	Empl	(\$)Mean	(\$)Entry	(\$)Exp	(\$)Median
51-7041	Sawing Machine Setters, Operators, and Tenders, Wood	50	12.65	8.52	14.72	11.58
51-8012	Power Distributors and Dispatchers	110	36.59	28.07	40.85	36.64
51-8013	Power Plant Operators	50	30.42	22.89	34.18	29.71
51-8021	Stationary Engineers and Boiler Operators	70	26.19	22.63	27.97	26.97
51-8031	Water and Liquid Waste Treatment Plant and System Operators	240	20.57	14.59	23.56	20.32
51-8091	Chemical Plant and System Operators	110	29.37	23.84	32.14	30.32
51-8093	Petroleum Pump System Operators, Refinery Operators, and Gaugers	NA	25.65	25.31	25.82	25.93
51-9011	Chemical Equipment Operators and Tenders	710	24.02	16.07	28.00	24.10
51-9012	Separating, Filtering, Clarifying, Precipitating, and Still Machine Operators	170	16.93	10.31	20.23	15.73
51-9021	Crushing, Grinding, and Polishing Machine Setters, Operators, and Tenders	60	12.76	8.20	15.04	11.22
51-9023	Mixing and Blending Machine Setters, Operators, and Tenders	60	15.38	11.76	17.18	14.08
51-9032	Cutting and Slicing Machine Setters, Operators, and Tenders	130	18.74	14.14	21.04	19.59
51-9041	Extruding, Forming, Pressing, and Compacting Machine Operators	150	16.68	14.02	18.01	16.91
51-9051	Furnace, Kiln, Oven, Drier, and Kettle Operators and Tenders	50	19.24	14.37	21.67	18.82
51-9081	Dental Laboratory Technicians	120	19.09	14.85	21.20	17.55
51-9082	Medical Appliance Technicians	30	16.83	15.11	17.70	17.06
51-9083	Ophthalmic Laboratory Technicians	30	13.46	10.51	14.94	11.73
51-9121	Coating, Painting, and Spraying Machine Setters, Operators, and Tenders	30	18.69	13.71	21.18	17.80
51-9122	Painters, Transportation Equipment	150	20.77	14.89	23.71	20.28
51-9151	Photographic Process Workers and Priocessing Machine Operators	90	11.21	8.10	12.77	10.77
51-9191	Cementing and Gluing Machine Operators and Tenders	40	14.63	11.53	16.18	13.90
51-9192	Cleaning, Washing, and Metal Pickling Equipment Operators and Tenders	NA	10.56	9.22	11.22	10.57
51-9195	Molders, Shapers, and Casters, Except Metal and Plastic	90	12.22	8.33	14.17	11.12
51-9196	Paper Goods Machine Setters, Operators, and Tenders	NA	17.78	11.42	20.96	17.29
51-9198	HelpersProduction Workers	730	11.82	8.16	13.64	12.35
<u>53-0000</u>	Transportation and Material Moving Occupations	23,460	15.84	8.93	19.30	13.98
53-1021	First-Line Supervisors of Helpers, Laborers, and Material Movers, Hand	470	24.00	16.85	27.58	22.33
53-1031	First-Line Supervisors of Transportation and Vehicle Operators	590	25.77	18.08	29.62	24.48
53-2012	Commercial Pilots	NA	88,732	59,505	103,345	95,251
53-3011	Ambulance Drivers and Attendants, Except Emergency Medical Technicians	100	11.98	10.69	12.63	11.88
53-3021	Bus Drivers, Transit and Intercity	390	17.50	12.58	19.97	17.54
53-3022	Bus Drivers, School	2,170	14.91	11.66	16.54	14.90
53-3031	Driver/Sales Workers	1,110	10.83	8.04	12.23	8.79

CODE	OCCUPATIONAL TITLES	Empl	(\$)Mean	(\$)Entry	(\$)Exp	(\$)Median
			(. /	() ,	(.,	()
53-3032	Truck Drivers, Heavy and Tractor-Trailer	3,140	20.46	14.72	23.33	19.68
53-3033	Truck Drivers, Light or Delivery Services	2,440	17.24	9.13	21.30	13.91
53-3041	Taxi Drivers and Chauffeurs	580	12.67	8.98	14.51	11.38
53-3099	Motor Vehicle Operators, All Other	350	13.87	8.66	16.48	11.40
53-4011	Locomotive Engineers	40	28.56	19.87	32.90	27.49
53-4031	Railroad Conductors and Yardmasters	30	33.23	22.95	38.37	32.34
53-5011	Sailors and Marine Oilers	40	16.18	12.17	18.19	16.16
53-5021	Captains, Mates, and Pilots of Water Vessels	60	36.61	24.70	42.57	34.15
53-6021	Parking Lot Attendants	410	10.09	8.05	11.11	9.46
53-6031	Service Station Attendants	240	9.74	8.12	10.56	9.41
53-6051	Transportation Inspectors	210	16.60	12.19	18.80	13.80
53-6099	Transportation Workers, All Other	40	16.95	11.69	19.57	17.73
53-7021	Crane and Tower Operators	160	24.43	18.26	27.51	22.42
53-7032	Excavating and Loading Machine and Dragline Operators	140	27.13	19.19	31.10	22.69
53-7051	Industrial Truck and Tractor Operators	1,030	15.43	10.51	17.90	14.44
53-7061	Cleaners of Vehicles and Equipment	1,160	11.15	8.10	12.68	10.21
53-7062	Laborers and Freight, Stock, and Material Movers, Hand	5,980	11.96	8.10	13.89	10.65
53-7064	Packers and Packagers, Hand	1,000	11.12	8.06	12.64	10.21
53-7081	Refuse and Recyclable Material Collectors	450	17.13	12.79	19.30	16.23

NEW CASTLE COUNTY

New Castle County Top Occupations

Figure 2- New Castle County occupations with the highest employment levels



New Castle County Highest Paid Occupations

CODE	OCCUPATIONAL TITLES	(\$)Mean	Empl
29-1063	Internists, General	116.47	NA
29-1064	Obstetricians and Gynecologists	115.28	60
11-1011	Chief Executives	112.14	250
29-1021	Dentists, General	103.13	210
29-1066	Psychiatrists	93.01	70
29-1069	Physicians and Surgeons, All Other	92.05	1,100
11-9121	Natural Sciences Managers	89.26	570
29-1065	Pediatricians, General	82.04	140
11-2022	Sales Managers	78.62	630
23-1011	Lawyers	75.13	2,530

Figure 3 - New Castle County occupations with the highest mean hourly wage

CODE	OCCUPATIONAL TITLES	Empl	(\$)Mean	(\$)Entry	(\$)Exp	(\$)Median
00-0000	Total all occupations	274,710	25.46	10.42	32.98	19.51
11-0000	Management Occupations	13,970	65.89	37.43	80.12	60.08
11-1011	Chief Executives	250	112.14	N/A	N/A	N/A
11-1021	General and Operations Managers	3,090	71.01	40.28	86.38	61.63
11-2011	Advertising and Promotions Managers	70	67.45	48.36	76.99	66.88
11-2021	Marketing Managers	800	70.63	45.37	83.26	67.95
11-2022	Sales Managers	630	78.62	44.46	95.70	75.22
11-2031	Public Relations Managers	170	69.74	46.35	81.43	66.79
11-3011	Administrative Services Managers	450	50.82	36.18	58.14	46.69
11-3021	Computer and Information Systems Managers	1,280	71.00	50.50	81.24	68.02
11-3031	Financial Managers	2,000	70.82	46.19	83.14	64.56
11-3051	Industrial Production Managers	180	57.65	38.89	67.02	51.12
11-3061	Purchasing Managers	80	58.13	43.25	65.57	57.13
11-3071	Transportation, Storage, and Distribution Managers	NA	56.25	35.81	66.46	56.05
11-3111	Compensation and Benefits Managers	80	57.93	38.29	67.76	57.91
11-3121	Human Resources Managers	230	67.27	45.25	78.27	61.70
11-3131	Training and Development Managers	120	65.51	42.33	77.10	62.84
11-9021	Construction Managers	370	48.50	33.52	55.99	46.15
11-9031	Education Administrators, Preschool and Child Care Center/Program	150	24.00	16.24	27.88	18.49
11-9032	Education Administrators, Elementary and Secondary School	370	104,846	91,075	111,732	108,382
11-9033	Education Administrators, Postsecondary	210	61.19	34.37	74.60	51.89
11-9039	Education Administrators, All Other	60	41.52	24.81	49.87	35.94
11-9041	Engineering Managers	320	71.49	55.86	79.31	68.64
11-9051	Food Service Managers	200	31.87	25.79	34.91	29.48
11-9081	Lodging Managers	30	48.32	26.05	59.46	39.05
11-9111	Medical and Health Services Managers	520	54.38	37.48	62.83	47.85
11-9121	Natural Sciences Managers	570	89.26	60.86	103.46	82.30
11-9131	Postmasters and Mail Superintendents	20	35.79	25.53	40.92	36.68
11-9141	Property, Real Estate, and Community Association Managers	370	30.44	20.06	35.63	28.14
11-9151	Social and Community Service Managers	460	31.40	24.24	34.98	30.83
11-9199	Managers, All Other	720	73.52	43.94	88.31	67.56

CODE	OCCUPATIONAL TITLES	Empl	(\$)Mean	(\$)Entry	(\$)Exp	(\$)Median
		<u> </u>	(4)	(*/=::::)	(+/=//	(7)
13-0000	Business and Financial Operations Occupations	19,950	35.21	21.27	42.17	32.11
13-1022	Wholesale and Retail Buyers, Except Farm Products	160	28.64	20.50	32.71	27.25
13-1023	Purchasing Agents, Except Wholesale, Retail, and Farm Products	560	34.54	22.18	40.72	33.20
13-1031	Claims Adjusters, Examiners, and Investigators	680	31.11	22.23	35.55	29.83
13-1041	Compliance Officers, Except Agr., Constr., Health and Safety, and Trans.	820	38.16	21.42	46.53	34.41
13-1051	Cost Estimators	700	31.12	19.27	37.04	30.41
13-1071	Employment, Recruitment, and Placement Specialists	1,000	31.95	20.47	37.70	29.21
13-1075	Labor Relations Specialists	170	27.31	16.77	32.58	27.47
13-1081	Logisticians	NA	38.70	28.34	43.88	36.41
13-1111	Management Analysts	1,760	40.15	22.74	48.85	36.59
13-1121	Meeting, Convention, and Event Planners	150	23.12	16.86	26.24	22.18
13-1131	Fundraisers	260	25.92	17.73	30.01	24.91
13-1141	Compensation, Benefits, and Job Analysis Specialists	210	31.24	17.93	37.90	27.56
13-1151	Training and Development Specialists	760	31.96	19.82	38.03	31.71
13-1161	Market Research Analysts	1,700	39.37	23.99	47.07	34.86
13-1199	Business Operations Specialists, All Other	820	30.79	20.60	35.89	28.49
13-2011	Accountants and Auditors	3,410	35.48	22.82	41.81	31.72
13-2021	Appraisers and Assessors of Real Estate	60	27.48	17.42	32.51	26.17
13-2031	Budget Analysts	90	34.39	24.78	39.20	35.01
13-2041	Credit Analysts	920	33.59	20.04	40.36	29.66
13-2051	Financial Analysts	2,280	38.34	24.21	45.40	37.93
13-2052	Personal Financial Advisors	890	41.50	21.00	51.75	37.86
13-2053	Insurance Underwriters	290	29.86	18.83	35.37	25.87
13-2061	Financial Examiners	180	42.13	28.37	49.01	35.35
13-2071	Loan Counselors	100	18.85	16.17	20.19	18.05
13-2072	Loan Officers	790	31.06	18.00	37.60	26.44
13-2081	Tax Examiners, Collectors, and Revenue Agents	NA	31.43	20.11	37.09	28.57
13-2082	Tax Preparers	110	13.35	10.04	15.00	10.92
13-2099	Financial Specialists, All Other	NA	34.49	21.30	41.09	33.28
<u>15-0000</u>	Computer and Mathematical Occupations	12,330	40.68	25.65	48.20	39.59
15-1111	Computer and Information Scientists, Research	100	42.63	28.89	49.50	39.70
15-1121	Computer Systems Analysts	2,400	41.44	29.16	47.58	40.76
15-1122	Information Security Analysts	440	48.28	35.64	54.60	49.27
	•					

CODE	OCCUPATIONAL TITLES	Empl	(\$)Mean	(\$)Entry	(\$)Exp	(\$)Median
45 4404		4.040	44.00	00.04	40.50	00.00
15-1131	Computer Programmers	1,340	41.03	29.94	46.58	38.66
15-1132	Computer Software Engineers, Applications	2,220	48.54	32.92	56.35	47.08
15-1133	Computer Software Engineers, Systems Software	1,160	49.65	37.85	55.55	48.59
15-1134	Web Developers	260	37.08	22.59	44.33	35.76
15-1141	Database Administrators	390	43.66	29.97	50.50	45.11
15-1142	Network and Computer Systems Administrators	780	34.55	23.35	40.15	33.21
15-1143	Computer Network Architects	440	46.75	32.82	53.72	45.93
15-1151	Computer Support Specialists	1,650	26.28	17.47	30.68	25.52
15-1152	Computer Network Support Specialists	490	26.77	18.35	30.98	25.29
15-1199	Computer Occupations, All Other	180	36.17	28.38	40.06	35.34
15-2031	Operations Research Analysts	400	37.29	23.13	44.37	34.89
15-2041	Statisticians	90	47.07	23.19	59.01	48.32
<u>17-0000</u>	Architecture and Engineering Occupations	4,460	41.01	24.38	49.32	38.65
17-1011	Architects, Except Landscape and Naval	110	35.35	24.23	40.91	37.60
17-1012	Landscape Architects	NA	26.20	20.60	29.01	21.23
17-1021	Cartographers and Photogrammetrists	20	26.89	17.72	31.48	27.02
17-1022	Surveyors	80	36.71	24.87	42.64	36.79
17-2041	Chemical Engineers	610	58.84	39.34	68.58	60.02
17-2051	Civil Engineers	450	41.19	28.93	47.32	38.48
17-2061	Computer Hardware Engineers	NA	40.63	29.22	46.34	38.42
17-2071	Electrical Engineers	500	43.92	32.49	49.63	43.07
17-2072	Electronics Engineers, Except Computer	50	41.22	30.41	46.63	39.84
17-2081	Environmental Engineers	120	40.33	29.09	45.95	35.51
17-2111	Health and Safety Engineers, Except Mining	40	44.60	32.77	50.52	45.65
17-2112	Industrial Engineers	540	45.72	30.86	53.15	44.75
17-2131	Materials Engineers	30	41.33	34.42	44.79	41.43
17-2141	Mechanical Engineers	550	46.07	33.26	52.48	45.28
17-2199	Engineers, All Other	NA	44.59	33.57	50.10	47.53
17-3011	Architectural and Civil Drafters	170	22.42	13.89	26.69	22.30
17-3012	Electrical and Electronics Drafters	160	27.48	17.61	32.41	27.79
17-3013	Mechanical Drafters	130	26.11	17.93	30.20	26.18
17-3022	Civil Engineering Technicians	120	19.22	14.11	21.77	18.02
17-3023	Electrical and Electronic Engineering Technicians	210	26.36	18.45	30.32	26.46
	g g					

CODE	OCCUPATIONAL TITLES	Empl	(\$)Mean	(\$)Entry	(\$)Exp	(\$)Median
47 0000	Industrial Fasings via v. Tashaisiana	NIA	00.00	00.04	24.05	20.04
17-3026	Industrial Engineering Technicians	NA 100	28.88	23.34	31.65	29.04
17-3027	Mechanical Engineering Technicians	120	24.12	16.62	27.87	25.31
17-3031	Surveying and Mapping Technicians	60	21.11	16.05	23.64	20.86
19-0000	Life, Physical, and Social Science Occupations	6,300	38.19	23.72	45.42	35.13
19-1012	Food Scientists and Technologists	20	35.48	21.88	42.27	34.03
19-1013	Soil and Plant Scientists	50	24.71	16.80	28.66	23.65
19-1021	Biochemists and Biophysicists	220	46.66	30.71	54.63	43.95
19-1022	Microbiologists	150	27.83	20.19	31.65	25.23
19-1031	Conservation Scientists	20	24.93	19.67	27.56	23.95
19-2031	Chemists	3,170	43.83	30.38	50.56	41.66
19-2032	Materials Scientists	110	38.85	21.72	47.41	35.11
19-2041	Environmental Scientists and Specialists, Including Health	230	29.78	18.97	35.19	26.53
19-2042	Geoscientists, Except Hydrologists and Geographers	70	36.28	25.63	41.61	35.25
19-2043	Hydrologists	20	33.56	24.39	38.15	30.29
19-3031	Clinical, Counseling, and School Psychologists	280	36.49	21.55	43.95	36.48
19-3051	Urban and Regional Planners	110	35.67	25.01	41.01	33.40
19-4021	Biological Technicians	240	20.17	14.73	22.89	19.41
19-4031	Chemical Technicians	800	28.58	22.03	31.86	30.34
19-4061	Social Science Research Assistants	30	16.99	13.31	18.83	14.00
19-4091	Environmental Science and Protection Technicians, Including Health	110	16.34	11.94	18.53	15.63
19-4099	Life, Physical, and Social Science Technicians, All Other	NA	23.58	19.49	25.63	23.98
21-0000	Community and Social Services Occupations	3,910	20.79	13.55	24.40	19.39
21-1011	Substance Abuse and Behavioral Disorder Counselors	220	18.68	16.23	19.90	18.03
21-1012	Educational, Vocational, and School Counselors	580	28.58	19.18	33.28	27.79
21-1013	Marriage and Family Therapists	140	24.24	21.81	25.46	24.17
21-1014	Mental Health Counselors	310	18.57	13.34	21.18	17.45
21-1015	Rehabilitation Counselors	290	16.26	12.72	18.04	15.48
21-1019	Counselors, All Other	20	19.29	15.14	21.37	18.15
21-1021	Child, Family, and School Social Workers	520	20.10	14.82	22.74	18.24
21-1022	Medical and Public Health Social Workers	330	24.26	17.67	27.56	24.18
21-1023	Mental Health and Substance Abuse Social Workers	280	21.64	15.87	24.53	21.64
21-1029	Social Workers, All Other	60	28.82	20.77	32.84	31.40

CODE	OCCUPATIONAL TITLES	Empl	(¢)Moan	(¢)Entry	(¢)Evn	/\$\Modian
CODE	OCCUPATIONAL TITLES	Empi	(\$)IVIEATI	(⊅)⊏IIII y	(⊅)⊏xh	(\$)Median
21-1091	Health Educators	90	31.71	23.38	35.87	31.81
21-1093	Social and Human Service Assistants	500	12.74	10.29	13.96	11.80
21-1094	Community Health Workers	140	16.61	11.56	19.13	15.83
21-1099	Community and Social Service Specialists, All Other	210	18.72	13.06	21.54	17.46
21-2011	Clergy	40	24.42	17.03	28.12	24.62
23-0000	Legal Occupations	3,930	58.52	24.24	75.67	51.47
23-1011	Lawyers	2,530	75.13	42.96	91.21	74.84
23-1023	Judges, Magistrate Judges, and Magistrates	70	66.56	38.50	80.58	87.56
23-2011	Paralegals and Legal Assistants	1,020	26.23	18.87	29.91	23.85
23-2099	Legal Support Workers, All Other	110	36.59	20.13	44.83	31.25
25-0000	Education, Training, and Library Occupations	16,470	24.87	12.72	30.94	24.00
25-1021	Computer Science Teachers, Postsecondary	NA	75,697	68,720	79,186	74,609
25-1022	Mathematical Science Teachers, Postsecondary	NA	72,365	66,999	75,048	71,941
25-1052	Chemistry Teachers, Postsecondary	NA	79,211	57,137	90,247	73,557
25-1071	Health Specialties Teachers, Postsecondary	NA	73,179	62,866	78,336	71,863
25-1072	Nursing Instructors and Teachers, Postsecondary	NA	83,226	74,580	87,548	85,156
25-1081	Education Teachers, Postsecondary	NA	72,644	67,697	75,117	71,955
25-1113	Social Work Teachers, Postsecondary	NA	75,318	69,517	78,218	74,294
25-1123	English Language and Literature Teachers, Postsecondary	NA	70,329	66,027	72,480	70,637
25-1194	Vocational Education Teachers, Postsecondary	120	24.75	14.94	29.65	22.48
25-1199	Postsecondary Teachers, All Other	110	65,654	30,061	83,450	61,302
25-2011	Preschool Teachers, Except Special Education	1,500	11.57	8.91	12.91	10.87
25-2012	Kindergarten Teachers, Except Special Education	380	53,638	37,957	61,479	51,677
25-2021	Elementary School Teachers, Except Special Education	3,680	57,954	41,889	65,986	56,421
25-2022	Middle School Teachers, Except Special and Vocational Education	990	52,356	39,116	58,976	50,419
25-2031	Secondary School Teachers, Except Special and Vocational Education	1,380	54,230	35,743	63,473	52,448
25-2052	Special Education Teachers, Kindergarten, and Elementary School	930	63,723	46,940	72,115	62,884
25-2054	Special Education Teachers, Secondary School	90	57,519	42,890	64,833	53,790
25-2059	Special Education Teachers, All Other	60	66,522	48,633	75,466	65,643
25-3011	Adult Literacy, Remedial Education, and GED Teachers and Instructors	110	22.80	13.62	27.39	22.27
25-3021	Self-Enrichment Education Teachers	260	17.02	7.98	21.54	10.58
25-3098	Substitute teachers	860	13.32	12.29	13.83	13.30

CODE	OCCUPATIONAL TITLES	Empl	(\$)Mean	(\$)Entry	(\$)Exp	(\$)Median
		•	(-)	(- /	() [
25-3099	Teachers and Instructors, All Other	470	46,301	21,607	58,648	36,164
25-4011	Archivists	20	23.79	20.21	25.58	24.16
25-4012	Curators	40	25.11	16.51	29.41	24.19
25-4013	Museum Technicians and Conservators	40	19.53	14.69	21.94	18.52
25-4021	Librarians	310	34.41	24.72	39.25	36.51
25-4031	Library Technicians	160	19.61	14.87	21.98	18.86
25-9031	Instructional Coordinators	420	31.45	22.22	36.07	31.85
25-9041	Teacher Assistants	1,970	29,292	18,788	34,545	27,634
25-9099	Education, Training, and Library Workers, All Other	60	22.70	13.30	27.39	18.59
<u>27-0000</u>	Arts, Design, Entertainment, Sports, and Media Occupations	2,470	23.66	11.61	29.68	20.64
27-1011	Art Directors	40	35.08	25.81	39.71	35.26
27-1023	Floral Designers	110	13.43	10.20	15.05	13.77
27-1024	Graphic Designers	250	24.26	16.95	27.92	24.36
27-1025	Interior Designers	100	30.03	18.92	35.59	27.90
27-1026	Merchandise Displayers and Window Trimmers	190	14.08	9.91	16.17	13.76
27-2012	Producers and Directors	60	35.52	16.37	45.10	25.67
27-2022	Coaches and Scouts	400	34,825	19,479	42,498	28,072
27-2041	Music Directors and Composers	40	39.23	14.31	51.69	25.46
27-2042	Musicians and Singers	NA	24.64	21.46	26.22	25.94
27-3012	Public Address System and Other Announcers	20	14.20	8.27	17.16	10.35
27-3031	Public Relations Specialists	380	31.22	18.95	37.35	27.63
27-3041	Editors	150	31.23	22.23	35.74	30.57
27-3042	Technical Writers	120	30.60	18.79	36.51	28.30
27-3043	Writers and Authors	60	30.00	16.35	36.82	26.79
27-3091	Interpreters and Translators	20	24.00	19.79	26.11	24.41
27-4011	Audio and Video Equipment Technicians	70	22.96	14.87	27.00	20.44
27-4014	Sound Engineering Technicians	20	21.19	11.68	25.95	18.51
27-4021	Photographers	120	13.85	8.15	16.71	10.99
27-4032	Film and Video Editors	20	26.41	16.63	31.30	22.87
29-0000	Healthcare Practitioners and Technical Occupations	18,340	39.89	20.73	49.47	33.25
29-1011	Chiropractors	70	47.39	25.69	58.25	46.01
29-1021	Dentists, General	210	103.13	66.25	121.57	N/A

CODE	OCCUPATIONAL TITLES	Empl	(\$)Mean	(\$)Entry	(\$)Exp	(\$)Median
29-1031	Dietitians and Nutritionists	100	28.52	22.69	31.43	28.54
29-1041	Optometrists	90	51.66	34.25	60.37	50.90
29-1051	Pharmacists	390	57.90	50.35	61.68	59.01
29-1062	Family and General Practitioners	460	69.98	53.25	78.34	69.46
29-1063	Internists, General	NA	116.47	N/A	N/A	N/A
29-1064	Obstetricians and Gynecologists	60	115.28	N/A	N/A	N/A
29-1065	Pediatricians, General	140	82.04	60.03	93.05	71.97
29-1066	Psychiatrists	70	93.01	49.83	114.61	N/A
29-1069	Physicians and Surgeons, All Other	1,100	92.05	33.78	121.19	N/A
29-1071	Physician Assistants	260	44.95	39.29	47.78	44.50
29-1081	Podiatrists	70	64.07	56.58	67.81	65.53
29-1122	Occupational Therapists	170	37.47	31.03	40.69	36.32
29-1123	Physical Therapists	420	39.99	32.06	43.96	37.16
29-1125	Recreational Therapists	NA	18.55	14.50	20.58	17.21
29-1126	Respiratory Therapists	280	32.79	24.92	36.73	30.69
29-1127	Speech-Language Pathologists	340	38.27	25.28	44.76	39.76
29-1128	Exercise Physiologists	20	31.68	23.63	35.70	32.75
29-1131	Veterinarians	160	53.09	34.64	62.32	51.66
29-1141	Registered Nurses	6,820	35.19	28.48	38.55	34.52
29-1161	Nurse Midwives	30	35.28	24.50	40.68	36.42
29-1171	Nurse Practitioners	350	44.67	39.13	47.44	43.50
29-1181	Audiologists	40	42.58	35.66	46.05	42.77
29-2011	Medical and Clinical Laboratory Technologists	290	30.78	25.71	33.31	31.15
29-2012	Medical and Clinical Laboratory Technicians	260	22.69	17.57	25.25	22.52
29-2021	Dental Hygienists	480	33.23	27.45	36.13	33.75
29-2031	Cardiovascular Technologists and Technicians	200	25.66	16.75	30.11	23.98
29-2032	Diagnostic Medical Sonographers	100	32.25	26.74	35.00	32.13
29-2033	Nuclear Medicine Technologists	70	33.78	28.39	36.47	34.36
29-2034	Radiologic Technologists and Technicians	300	28.10	21.82	31.23	28.58
29-2035	Magnetic Resonance Imaging Technologists	230	33.95	31.29	35.29	33.83
29-2041	Emergency Medical Technicians and Paramedics	700	18.67	14.73	20.64	17.25
29-2051	Dietetic Technicians	40	15.67	11.93	17.54	15.86
29-2052	Pharmacy Technicians	450	14.36	9.79	16.64	13.86
29-2055	Surgical Technologists	210	20.91	17.20	22.76	20.80

CODE	OCCUPATIONAL TITLES	Empl	(\$)Mean	(\$)Entry	(\$)Exp	(\$)Median
			(.,	(. ,)	()	(.,
29-2056	Veterinary Technologists and Technicians	270	17.93	13.30	20.24	16.58
29-2057	Ophthalmic Medical Technicians	310	18.69	14.53	20.77	19.25
29-2061	Licensed Practical and Licensed Vocational Nurses	1,270	24.30	20.33	26.29	24.51
29-2071	Medical Records and Health Information Technicians	270	18.60	13.25	21.28	18.59
29-2081	Opticians, Dispensing	240	16.67	10.54	19.73	16.22
29-2099	Health Technologists and Technicians, All Other	180	18.23	12.07	21.32	16.29
29-9011	Occupational Health and Safety Specialists	300	33.84	22.26	39.63	32.12
29-9012	Occupational Health and Safety Technicians	20	24.66	16.25	28.87	25.52
29-9091	Athletic Trainers	110	37,089	30,051	40,609	36,409
			·	,	•	·
31-0000	Healthcare Support Occupations	7,110	14.38	10.74	16.20	13.60
31-1011	Home Health Aides	1,400	11.71	9.81	12.66	11.39
31-1014	Nursing Assistants	2,900	13.41	11.40	14.42	13.32
31-2011	Occupational Therapist Assistants	40	33.73	24.88	38.15	36.23
31-2021	Physical Therapist Assistants	100	28.70	21.30	32.40	27.29
31-2022	Physical Therapist Aides	210	10.82	8.05	12.20	9.97
31-9011	Massage Therapists	40	26.34	14.80	32.11	24.84
31-9091	Dental Assistants	630	16.35	11.50	18.77	16.57
31-9092	Medical Assistants	1,140	16.17	11.95	18.27	16.09
31-9093	Medical Equipment Preparers	110	17.69	15.60	18.73	17.32
31-9094	Medical Transcriptionists	100	19.32	16.25	20.85	19.59
31-9095	Pharmacy Aides	NA	8.41	8.13	8.55	8.60
31-9096	Veterinary Assistants and Laboratory Animal Caretakers	60	15.99	10.85	18.56	14.44
31-9097	Phlebotomists	150	18.47	15.72	19.84	18.14
33-0000	Protective Service Occupations	6,060	18.42	9.88	22.69	14.96
33-1099	First-Line Supervisors of Protective Service Workers, All Other	260	21.59	14.44	25.16	20.51
33-2021	Fire Inspectors and Investigators	50	20.06	13.64	23.27	19.14
33-9021	Private Detectives and Investigators	30	28.21	20.77	31.93	24.22
33-9032	Security Guards	2,810	12.61	9.17	14.34	11.50
33-9091	Crossing Guards	280	14.14	10.98	15.72	14.71
33-9092	Lifeguards, Ski Patrol, and Other Recreational Protective Service Workers	200	8.63	8.10	8.89	8.67
33-9099	Protective Service Workers, All Other	250	15.22	9.89	17.89	14.56

CODE	OCCUPATIONAL TITLES	Empl	(\$)Mean	(\$)Entry	(\$)Exp	(\$)Median
<u>35-0000</u>	Food Preparation and Serving-Related Occupations	22,190	10.58	8.04	11.85	9.37
35-1011	Chefs and Head Cooks	130	23.86	18.96	26.31	23.52
35-1012	First-Line Supervisors of Food Preparation and Serving Workers	1,710	17.43	11.71	20.30	16.37
35-2011	Cooks, Fast Food	NA	9.20	8.15	9.72	9.36
35-2012	Cooks, Institution and Cafeteria	1,520	13.67	11.03	14.99	13.57
35-2014	Cooks, Restaurant	2,180	11.25	8.81	12.47	10.85
35-2015	Cooks, Short Order	200	11.08	8.62	12.31	11.48
35-2019	Cooks, All Other	NA	9.44	8.16	10.09	8.69
35-2021	Food Preparation Workers	830	9.75	8.02	10.62	9.46
35-3011	Bartenders	920	9.60	8.03	10.38	9.29
35-3021	Combined Food Preparation and Serving Workers, Including Fast Food	6,720	8.66	8.04	8.98	8.57
35-3022	Counter Attendants, Cafeteria, Food Concession, and Coffee Shop	410	11.00	9.08	11.95	10.71
35-3031	Waiters and Waitresses	4,280	10.51	8.04	11.74	9.95
35-3041	Food Servers, Nonrestaurant	330	11.00	8.22	12.39	11.27
35-9011	Dining Room and Cafeteria Attendants and Bartender Helpers	680	8.38	8.05	8.55	8.52
35-9021	Dishwashers	1,130	8.96	8.03	9.43	8.79
35-9031	Hosts and Hostesses, Restaurant, Lounge, and Coffee Shop	980	8.61	8.05	8.89	8.67
35-9099	Food Preparation and Serving Related Workers, All Other	120	11.95	8.13	13.86	10.30
<u>37-0000</u>	Building and Grounds Cleaning and Maintenance Occupations	8,230	13.74	8.70	16.26	12.83
37-1011	First-Line Supervisors of Housekeeping and Janitorial Workers	370	21.28	14.55	24.65	20.55
37-1011	First-Line Supervisors of Landscaping, Lawn Workers	170	27.37	21.98	30.07	27.07
37-1012	Janitors and Cleaners, Except Maids and Housekeeping Cleaners	4,570		9.07	16.58	13.89
37-2011	Maids and Housekeeping Cleaners	1,470	9.80	8.04	10.69	9.30
37-2021	Pest Control Workers	100	19.24	12.71	22.51	20.43
37-3011	Landscaping and Groundskeeping Workers	1,530	12.71	9.13	14.51	11.83
37-3013	Tree Trimmers and Pruners	20		18.69	23.72	21.84
37-3019	Grounds Maintenance Workers, All Other	20	21.88	12.13	26.75	26.27
<u>39-0000</u>	Personal Care and Service Occupations	7,060	12.30	8.06	14.41	10.72
39-1021	First-Line Supervisors of Personal Service Workers	330	19.31	12.76	22.59	18.29
39-2011	Animal Trainers	40	19.49	12.43	23.02	19.72
39-2021	Nonfarm Animal Caretakers	510	10.00	8.04	10.98	9.22
39-3031	Ushers, Lobby Attendants, and Ticket Takers	190	8.40	8.05	8.58	8.53

CODE	OCCUPATIONAL TITLES	Empl	(\$)Mean	(\$)Entry	(\$)Exp	(\$)Median
00 0004	A 15 C AU 1	500	0.70	0.44	0.40	0.00
39-3091	Amusement and Recreation Attendants	520	8.78	8.11	9.12	8.69
39-3093	Locker Room, Coatroom, and Dressing Room Attendants	40	8.88	7.97	9.34	8.60
39-4021	Funeral Attendants	110	13.17	8.79	15.36	11.94
39-4031	Morticians, Undertakers, and Funeral Directors	40	29.93	19.23	35.28	24.86
39-5012	Hairdressers, Hairstylists, and Cosmetologists	1,070	14.00	8.12	16.94	11.72
39-5092	Manicurists and Pedicurists	180	12.42	9.32	13.96	12.57
39-5093	Shampooers	160	8.11	8.05	8.14	8.41
39-5094	Skin Care Specialists	NA	13.31	9.08	15.43	13.00
39-7011	Tour Guides and Escorts	350	12.93	11.76	13.51	13.25
39-9011	Child Care Workers	NA	9.73	8.05	10.57	9.14
39-9021	Personal and Home Care Aides	NA	12.86	10.10	14.24	11.35
39-9031	Fitness Trainers and Aerobics Instructors	660	13.70	9.81	15.64	12.52
39-9032	Recreation Workers	470	12.57	9.11	14.30	12.17
39-9041	Residential Advisors	240	11.60	8.46	13.18	10.63
39-9099	Personal Care and Service Workers, All Other	80	10.37	8.04	11.53	9.29
41-0000	Sales and Related Occupations	29,970	19.05	8.37	24.38	13.65
41-1011	First-Line Supervisors of Retail Sales Workers	2,410	21.47	14.70	24.85	20.16
41-1012	First-Line Supervisors of Non-Retail Sales Workers	530	43.44	24.75	52.79	41.60
41-2011	Cashiers	7,030	10.28	8.14	11.35	9.23
41-2021	Counter and Rental Clerks	620	16.99	9.55	20.71	15.54
41-2022	Parts Salespersons	480	16.35	10.27	19.38	15.16
41-2031	Retail Salespersons	9,790	11.69	8.15	13.45	9.71
41-3011	Advertising Sales Agents	190	27.77	14.35	34.48	21.67
41-3021	Insurance Sales Agents	900	27.73	15.80	33.69	24.13
41-3031	Securities, Commodities, and Financial Services Sales Agents	1,160	42.84	20.92	53.81	34.14
41-3041	Travel Agents	120	16.95	12.41	19.22	16.14
41-3099	Sales Representatives, Services, All Other	1,890	31.07	16.18	38.51	27.55
41-4011	Sales Reps., Wholesale and Manuf., Technical and Scientific Products	940	45.49	28.13	54.18	43.93
41-4012	Sales Reps., Wholesale and Manuf., Except Tech. and Scientific Products	2,700	28.22	18.59	33.03	24.47
41-9011	Demonstrators and Product Promoters	160	16.13	13.38	17.51	15.99
41-9022	Real Estate Sales Agents	500	28.62	13.86	36.00	23.49
41-9031	Sales Engineers	NA	52.90	36.60	61.05	48.57

CODE	OCCUPATIONAL TITLES	Empl	(\$)Mean	(\$)Entry	(\$)Exp	(\$)Median
41-9041	Telemarketers	290	14.42	10.60	16.33	14.16
41-9099	Sales and Related Workers, All Other	150	22.77	9.31	29.50	15.28
40.000		10.000	47.70	44.00	04.40	10.71
43-0000	Office and Administrative Support Occupations	49,690	17.78	11.02	21.16	16.71
43-1011	First-Line Supervisors of Office and Administrative Support Workers	3,770	28.41	18.82	33.21	26.11
43-2011	Switchboard Operators, Including Answering Service	150	13.80	11.94	14.73	13.58
43-3011	Bill and Account Collectors	910	16.32	12.25	18.35	16.05
43-3021	Billing and Posting Clerks	1,540	16.93	12.60	19.10	16.83
43-3031	Bookkeeping, Accounting, and Auditing Clerks	4,140	19.03	13.45	21.83	18.74
43-3051	Payroll and Timekeeping Clerks	380	20.52	15.92	22.81	20.60
43-3061	Procurement Clerks	100	19.90	15.39	22.15	20.24
43-3071	Tellers	1,550	12.08	10.20	13.03	11.39
43-3099	Financial Clerks, All Other	190	20.09	16.20	22.04	18.58
43-4011	Brokerage Clerks	100	20.35	15.20	22.92	19.62
43-4021	Correspondence Clerks	120	16.07	12.32	17.94	14.69
43-4031	Court, Municipal, and License Clerks	380	15.93	12.45	17.66	15.84
43-4041	Credit Authorizers, Checkers, and Clerks	1,120	17.84	13.17	20.18	17.16
43-4051	Customer Service Representatives	5,360	18.07	12.52	20.85	17.20
43-4061	Eligibility Interviewers, Government Programs	80	15.39	12.70	16.73	14.41
43-4071	File Clerks	580	13.76	9.42	15.93	13.46
43-4081	Hotel, Motel, and Resort Desk Clerks	270	9.71	8.09	10.52	9.24
43-4111	Interviewers, Except Eligibility and Loan	350	18.07	15.18	19.51	17.46
43-4121	Library Assistants, Clerical	270	10.04	8.06	11.03	9.34
43-4131	Loan Interviewers and Clerks	980	19.09	13.39	21.93	19.33
43-4141	New Accounts Clerks	150	19.43	12.57	22.86	18.84
43-4151	Order Clerks	280	14.84	10.61	16.95	14.11
43-4161	Human Resources Assistants, Except Payroll and Timekeeping	200	17.71	12.47	20.33	17.80
43-4171	Receptionists and Information Clerks	1,580	12.38	9.19	13.98	11.81
43-4181	Reservation and Transportation Ticket Agents and Travel Clerks	70	12.45	9.04	14.15	12.44
43-4199	Information and Record Clerks, All Other	120	18.95	14.71	21.06	18.75
43-5021	Couriers and Messengers	220	14.36	9.10	16.98	12.22
43-5031	Police, Fire, and Ambulance Dispatchers	130	20.23	16.20	22.24	19.83
43-5032	Dispatchers, Except Police, Fire, and Ambulance	420	18.26	12.48	21.15	17.25
43-5041	Meter Readers, Utilities	70	24.26	20.78	26.00	24.68

CODE	OCCUPATIONAL TITLES	Empl	(\$)Mean	(\$)Entry	(\$)Exp	(\$)Median
			(. /	() 3	()	()
43-5051	Postal Service Clerks	140	24.43	21.81	25.75	25.53
43-5052	Postal Service Mail Carriers	560	26.02	23.53	27.26	27.16
43-5053	Postal Service Mail Sorters, Processors, and Processing Machine Operators	380	25.24	24.37	25.67	25.53
43-5061	Production, Planning, and Expediting Clerks	470	22.06	15.01	25.59	22.41
43-5071	Shipping, Receiving, and Traffic Clerks	1,480	14.97	9.94	17.49	14.56
43-5081	Stock Clerks and Order Fillers	3,510	11.28	8.14	12.85	10.17
43-5111	Weighers, Measurers, Checkers, and Samplers, Recordkeeping	90	13.49	9.90	15.29	12.32
43-6011	Executive Secretaries and Administrative Assistants	1,120	26.97	20.88	30.02	26.54
43-6012	Legal Secretaries	1,090	24.34	16.46	28.28	24.82
43-6013	Medical Secretaries	3,030	16.03	12.25	17.91	16.10
43-6014	Secretaries, Except Legal, Medical, and Executive	4,380	19.14	13.31	22.06	18.36
43-9011	Computer Operators	620	19.39	13.70	22.23	19.07
43-9021	Data Entry Keyers	570	14.63	10.93	16.48	13.99
43-9022	Word Processors and Typists	100	19.52	14.16	22.21	19.60
43-9031	Desktop Publishers	NA	15.59	10.25	18.26	12.86
43-9041	Insurance Claims and Policy Processing Clerks	830	19.21	14.89	21.37	18.65
43-9051	Mail Clerks and Mail Machine Operators, Except Postal Service	450	12.23	8.19	14.26	11.12
43-9061	Office Clerks, General	4,630	13.82	8.98	16.24	13.27
43-9071	Office Machine Operators, Except Computer	360	13.87	9.95	15.83	13.67
43-9199	Office and Administrative Support Workers, All Other	410	16.48	9.24	20.10	17.31
<u>45-0000</u>	Farming, Fishing, and Forestry Occupations	270	14.01	8.49	16.77	11.57
45-1011	First-Line Supervisors of Farming, Fishing, and Forestry Workers	NA	26.21	20.49	29.07	25.70
45-2011	Agricultural Inspectors	20	19.11	16.32	20.51	17.10
45-2092	Farmworkers and Laborers, Crop, Nursery, and Greenhouse	NA	16.11	11.98	18.17	16.44
45-2093	Farmworkers, Farm and Ranch Animals	NA	10.83	8.04	12.22	10.03
47-0000	Construction and Extraction Occupations	9,360	23.11	14.29	27.52	21.92
47-1011	First-Line Supervisors of Construction Trades and Extraction Workers	930	32.81	22.89	37.77	31.81
47-2011	Boilermakers	20	31.59	24.37	35.20	30.13
47-2021	Brickmasons and Blockmasons	120	26.38	25.28	26.94	26.39
47-2031	Carpenters	970	21.91	15.59	25.06	20.79
47-2041	Carpet Installers	130	18.57	13.69	21.02	17.91
47-2051	Cement Masons and Concrete Finishers	290	21.24	14.79	24.47	20.23

CODE	OCCUPATIONAL TITLES	Empl	(\$)Mean	(\$)Entry	(\$)Exp	(\$)Median
47.0004	Construction Laborary	4 440	40.07	44.44	40.00	44.70
47-2061	Construction Laborers	1,410	16.07	11.44	18.39	14.72
47-2071	Paving, Surfacing, and Tamping Equipment Operators	270	23.44	16.40	26.96	22.85
47-2073	Operating Engineers and Other Construction Equipment Operators	620	20.17	14.47	23.02	19.71
47-2081	Drywall and Ceiling Tile Installers	NA 1 050	22.44	16.16	25.58	20.85
47-2111	Electricians	1,050	27.92	18.31	32.72	27.78
47-2131	Insulation Workers, Floor, Ceiling, and Wall	NA	17.38	13.41	19.36	18.24
47-2132	Insulation Workers, Mechanical	190	25.72	16.71	30.22	27.78
47-2141	Painters, Construction and Maintenance	480	18.48	14.42	20.51	17.93
47-2151	Pipelayers	20	20.07	15.86	22.18	20.06
47-2152	Plumbers, Pipefitters, and Steamfitters	NA	27.82	19.42	32.03	28.21
47-2171	Reinforcing Iron and Rebar Workers	NA	29.63	24.78	32.05	27.48
47-2181	Roofers	130	18.86	15.42	20.59	17.56
47-2211	Sheet Metal Workers	170	25.71	18.06	29.54	26.82
47-2221	Structural Iron and Steel Workers	150	23.53	18.05	26.27	22.22
47-3011	HelpersBrick-, Block-, Stonemasons, and Tile and Marble Setters	60	16.88	15.18	17.73	16.79
47-3012	HelpersCarpenters	NA	13.62	10.51	15.17	13.76
47-3013	HelpersElectricians	NA	15.56	10.23	18.22	16.27
47-3015	HelpersPipelayers, Plumbers, Pipefitters, and Steamfitters	50	14.07	9.34	16.44	14.08
47-3019	Helpers, Construction Trades, All Other	70	12.24	9.10	13.81	11.12
47-4011	Construction and Building Inspectors	260	24.80	19.14	27.63	24.33
47-4041	Hazardous Materials Removal Workers	100	18.29	14.57	20.15	17.27
47-4051	Highway Maintenance Workers	50	19.73	15.81	21.69	18.82
47-4099	Construction and Related Workers, All Other	120	22.53	15.49	26.05	23.34
49-0000	Installation, Maintenance, and Repair Occupations	9,480	22.90	13.95	27.38	22.07
49-1011	First-Line Supervisors of Mechanics, Installers, and Repairers	700	33.12	23.30	38.02	32.45
49-2011	Computer, Automated Teller, and Office Machine Repairers	330	17.74	12.47	20.37	17.91
49-2021	Radio Mechanics	80	21.55	14.94	24.86	18.95
49-2022	Telecommunications Equipment Installers and Repairers, Except Line Installers	270	25.02	19.24	27.91	24.64
49-2094	Electrical and Electronics Repairers, Commercial and Industrial Equipment	150	30.47	26.75	32.33	31.52
49-2095	Electrical and Electronics Repairers, Powerhouse, Substation, and Relay	270	33.25	31.22	34.27	33.51
49-2096	Electronic Equipment Installers and Repairers, Motor Vehicles	80	14.94	11.41	16.70	14.88
49-2097	Electronic Home Entertainment Equipment Installers and Repairers	NA	21.92	15.73	25.02	23.01
49-2098	Security and Fire Alarm Systems Installers	140	24.09	18.67	26.80	23.64
.0 _000	The state of the s	0		. 0.07	_0.00	20.01

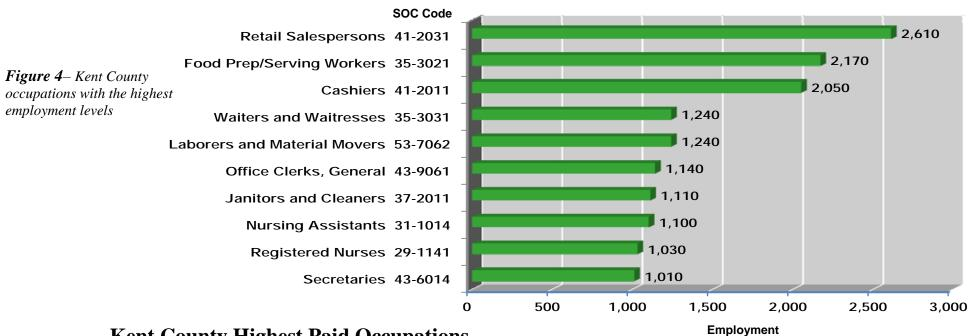
CODE	OCCUPATIONAL TITLES	Empl	(\$)Mean	(\$)Entrv	(\$)Exp	(\$)Median
			(+)	(+)=::::3	(+)===	(+)
49-3011	Aircraft Mechanics and Service Technicians	160	26.79	18.36	31.00	26.86
49-3021	Automotive Body and Related Repairers	260	20.17	14.49	23.02	18.74
49-3023	Automotive Service Technicians and Mechanics	1,080	20.44	13.22	24.05	19.31
49-3031	Bus and Truck Mechanics and Diesel Engine Specialists	220	22.80	17.62	25.39	23.30
49-3042	Mobile Heavy Equipment Mechanics, Except Engines	160	22.21	16.03	25.30	22.25
49-3053	Outdoor Power Equipment and Other Small Engine Mechanics	NA	16.60	11.50	19.15	16.42
49-3093	Tire Repairers and Changers	40	17.34	13.36	19.34	17.95
49-9011	Mechanical Door Repairers	NA	16.78	11.03	19.66	16.45
49-9012	Control and Valve Installers and Repairers, Except Mechanical Door	70	29.89	23.77	32.95	30.71
49-9021	Heating, Air Conditioning, and Refrigeration Mechanics and Installers	820	25.02	18.67	28.19	25.20
49-9031	Home Appliance Repairers	NA	18.19	11.60	21.48	16.75
49-9041	Industrial Machinery Mechanics	540	26.99	21.12	29.93	27.09
49-9043	Maintenance Workers, Machinery	NA	16.85	13.36	18.59	16.05
49-9044	Millwrights	150	27.13	20.75	30.32	27.46
49-9051	Electrical Power-Line Installers and Repairers	210	35.23	28.24	38.72	36.90
49-9052	Telecommunications Line Installers and Repairers	300	27.23	18.27	31.71	30.20
49-9069	Precision Instrument and Equipment Repairers, All Other	NA	26.47	20.95	29.23	25.66
49-9071	Maintenance and Repair Workers, General	2,070	19.17	12.44	22.53	17.75
49-9091	Coin, Vending, and Amusement Machine Servicers and Repairers	60	15.22	13.25	16.21	13.69
49-9094	Locksmiths and Safe Repairers	40	21.24	11.26	26.23	19.19
49-9098	HelpersInstallation, Maintenance, and Repair Workers	230	10.48	8.00	11.73	9.57
49-9099	Installation, Maintenance, and Repair Workers, All Other	260	18.62	11.38	22.24	18.94
<u>51-0000</u>	Production Occupations	8,950	19.02	10.99	23.03	17.01
51-1011	First-Line Supervisors of Production and Operating Workers	710	32.36	23.16	36.95	31.55
51-2022	Electrical and Electronic Equipment Assemblers	NA	15.95	12.70	17.58	16.56
51-2023	Electromechanical Equipment Assemblers	50	19.34	14.84	21.58	17.55
51-2041	Structural Metal Fabricators and Fitters	110	18.55	14.41	20.62	18.77
51-2092	Team Assemblers	330	14.20	10.85	15.87	13.63
51-2099	Assemblers and Fabricators, All Other	400	12.83	9.89	14.31	11.68
51-3011	Bakers	220	12.57	8.01	14.85	12.12
51-3021	Butchers and Meat Cutters	180	18.36	13.28	20.90	19.03
51-4011	Computer-Controlled Machine Tool Operators, Metal and Plastic	90	16.75	14.45	17.90	17.00
51-4031	Cutting, Punching, and Press Machine Operators, Metal and Plastic	130	17.52	12.72	19.93	16.21

CODE	OCCUPATIONAL TITLES	Empl	(\$)Mean	(\$)Entry	(\$)Exp	(\$)Median
		-				
51-4041	Machinists	440	25.83	21.70	27.89	26.29
51-4072	Molding, Coremaking, and Casting Machine Operators, Metal and Plastic	NA	17.94	15.42	19.20	17.48
51-4121	Welders, Cutters, Solderers, and Brazers	310	23.27	16.43	26.69	21.78
51-4122	Welding, Soldering, and Brazing Machine Setters, Operators, and Tenders	20	17.43	14.57	18.86	17.54
51-5112	Printing Press Operators	250	22.67	15.20	26.41	22.22
51-5113	Print Binding and Finishing Workers	100	16.59	8.34	20.71	15.14
51-6011	Laundry and Dry-Cleaning Workers	360	10.79	8.66	11.85	10.62
51-6021	Pressers, Textile, Garment, and Related Materials	NA	9.10	8.05	9.63	9.00
51-6052	Tailors, Dressmakers, and Custom Sewers	NA	15.96	14.16	16.86	16.54
51-7011	Cabinetmakers and Bench Carpenters	170	15.61	11.95	17.44	14.30
51-8021	Stationary Engineers and Boiler Operators	50	25.92	21.42	28.18	26.78
51-8031	Water and Liquid Waste Treatment Plant and System Operators	90	22.95	17.60	25.63	23.01
51-8091	Chemical Plant and System Operators	90	29.18	24.30	31.62	29.78
51-9011	Chemical Equipment Operators and Tenders	440	26.01	18.15	29.94	27.29
51-9012	Separating, Filtering, Clarifying, Precipitating, and Still Machine Operators	NA	16.71	9.62	20.26	15.55
51-9021	Crushing, Grinding, and Polishing Machine Setters, Operators, and Tenders	60	12.76	8.20	15.04	11.22
51-9023	Mixing and Blending Machine Setters, Operators, and Tenders	40	15.73	11.28	17.95	14.49
51-9032	Cutting and Slicing Machine Setters, Operators, and Tenders	120	18.83	14.44	21.02	19.62
51-9041	Extruding, Forming, Pressing, and Compacting Machine Operators	80	16.15	13.58	17.44	16.53
51-9051	Furnace, Kiln, Oven, Drier, and Kettle Operators and Tenders	50	19.24	14.37	21.67	18.82
51-9061	Inspectors, Testers, Sorters, Samplers, and Weighers	1,100	17.13	12.78	19.31	14.32
51-9081	Dental Laboratory Technicians	110	19.21	14.77	21.42	17.64
51-9083	Ophthalmic Laboratory Technicians	20	14.55	10.51	16.56	11.47
51-9121	Coating, Painting, and Spraying Machine Setters, Operators, and Tenders	30	19.07	14.16	21.52	18.29
51-9122	Painters, Transportation Equipment	100	21.10	14.37	24.47	20.99
51-9151	Photographic Process Workers and Priocessing Machine Operators	50	10.99	8.07	12.44	9.51
51-9191	Cementing and Gluing Machine Operators and Tenders	40	14.63	11.53	16.18	13.90
51-9195	Molders, Shapers, and Casters, Except Metal and Plastic	50	11.69	8.14	13.46	9.54
51-9198	HelpersProduction Workers	540	12.20	8.64	13.98	12.76
51-9199	Production Workers, All Other	20	20.14	13.95	23.23	20.76
53-0000	Transportation and Material Moving Occupations	14,330	16.14	8.82	19.80	14.03
53-1021	First-Line Supervisors of Helpers, Laborers, and Material Movers, Hand	280	24.34	16.20	28.41	22.02
53-1021	First-Line Supervisors of Transportation and Vehicle Operators	350	25.43	18.34	28.98	24.01
30 1001	That Elife deportation of Transportation and Verifice Operators	550	20.70	10.04	20.00	۲.0۱

CODE	OCCUPATIONAL TITLES	Empl	(\$)Mean	(\$)Entry	(\$)Exp	(\$)Median
53-2012	Commercial Pilots	NA	90,548	63,113	104,265	96,028
53-3011	Ambulance Drivers and Attendants, Except Emergency Medical Technicians	80	11.91	10.71	12.50	11.77
53-3021	Bus Drivers, Transit and Intercity	310	18.37	13.39	20.86	19.41
53-3022	Bus Drivers, School	1,050	14.41	11.55	15.85	14.47
53-3031	Driver/Sales Workers	890	10.61	8.03	11.90	8.72
53-3032	Truck Drivers, Heavy and Tractor-Trailer	1,640	22.38	16.35	25.39	21.86
53-3033	Truck Drivers, Light or Delivery Services	1,710	16.91	8.93	20.91	13.82
53-3041	Taxi Drivers and Chauffeurs	380	13.38	9.30	15.42	12.37
53-3099	Motor Vehicle Operators, All Other	180	13.50	9.92	15.29	11.46
53-5011	Sailors and Marine Oilers	30	17.41	14.53	18.85	17.01
53-5021	Captains, Mates, and Pilots of Water Vessels	40	38.24	27.53	43.59	35.22
53-6021	Parking Lot Attendants	350	10.21	8.04	11.29	9.55
53-6031	Service Station Attendants	60	9.38	8.15	9.99	8.90
53-6051	Transportation Inspectors	110	16.47	12.22	18.59	13.79
53-7021	Crane and Tower Operators	120	25.84	19.82	28.86	22.83
53-7032	Excavating and Loading Machine and Dragline Operators	NA	28.92	18.59	34.09	26.03
53-7051	Industrial Truck and Tractor Operators	670	14.95	10.26	17.30	13.98
53-7061	Cleaners of Vehicles and Equipment	640	9.82	8.07	10.70	9.18
53-7062	Laborers and Freight, Stock, and Material Movers, Hand	3,750	12.59	8.07	14.86	11.28
53-7063	Machine Feeders and Offbearers	40	15.15	10.12	17.66	15.98
53-7064	Packers and Packagers, Hand	590	10.80	7.99	12.20	10.22
53-7081	Refuse and Recyclable Material Collectors	NA	17.74	12.99	20.11	16.64

KENT COUNTY

Kent County Top Occupations



Kent County Highest Paid Occupations

CODE	OCCUPATIONAL TITLES	(\$)Mean	Empl
29-1021	Dentists, General	101.94	40
29-1069	Physicians and Surgeons, All Other	97.21	NA
29-1066	Psychiatrists	93.94	20
29-1151	Nurse Anesthetists	79.03	NA
29-1062	Family and General Practitioners	65.26	70
11-2022	Sales Managers	63.47	90
29-1051	Pharmacists	62.36	90
29-1065	Pediatricians, General	60.37	NA
23-1011	Lawyers	59.96	180
11-9041	Engineering Managers	56.73	NA

Figure 5 - Kent County occupations with the highest mean hourly wage

CODE	OCCUPATIONAL TITLES	Empl	(\$)Mean	(\$)Entry	(\$)Exp	(\$)Median
00-0000	Total all occupations	58,460	19.39	9.04	24.56	15.73
<u>11-0000</u>	Management Occupations	1,980	49.42	30.48	58.88	45.90
11-1021	General and Operations Managers	430	52.84	35.36	61.57	45.30
11-2022	Sales Managers	90	63.47	41.46	74.47	55.73
11-3011	Administrative Services Managers	80	40.55	31.97	44.84	39.72
11-3021	Computer and Information Systems Managers	100	45.63	33.57	51.66	46.18
11-3031	Financial Managers	100	54.77	32.92	65.70	44.09
11-3051	Industrial Production Managers	40	50.22	39.27	55.69	50.09
11-3071	Transportation, Storage, and Distribution Managers	40	39.36	32.86	42.60	36.07
11-3121	Human Resources Managers	50	45.39	32.82	51.67	40.47
11-9021	Construction Managers	50	49.73	37.92	55.63	50.36
11-9031	Education Administrators, Preschool and Child Care Center/Program	NA	19.17	17.12	20.20	18.91
11-9032	Education Administrators, Elementary and Secondary School	230	106,065	94,316	111,940	107,223
11-9041	Engineering Managers	NA	56.73	46.96	61.61	54.78
11-9051	Food Service Managers	40	35.26	23.66	41.05	34.83
11-9081	Lodging Managers	20	37.76	33.13	40.07	37.15
11-9111	Medical and Health Services Managers	110	39.38	32.25	42.94	36.06
11-9121	Natural Sciences Managers	40	47.34	40.47	50.77	47.16
11-9131	Postmasters and Mail Superintendents	20	32.49	24.50	36.48	34.00
11-9141	Property, Real Estate, and Community Association Managers	30	26.24	19.82	29.44	24.09
11-9151	Social and Community Service Managers	130	27.57	23.56	29.57	27.30
11-9199	Managers, All Other	100	55.39	35.73	65.22	48.97
13-0000	Business and Financial Operations Occupations	2,300	27.39	18.10	32.03	25.50
13-1022	Wholesale and Retail Buyers, Except Farm Products	30	28.94	17.44	34.68	25.81
13-1023	Purchasing Agents, Except Wholesale, Retail, and Farm Products	80	28.35	20.66	32.19	26.76
13-1031	Claims Adjusters, Examiners, and Investigators	30	30.01	20.85	34.60	31.40
13-1041	Compliance Officers, Except Agr., Const., Health and Safety, and Trans.	210	24.14	16.54	27.94	20.81
13-1051	Cost Estimators	110	29.12	16.42	35.47	27.59
13-1071	Employment, Recruitment, and Placement Specialists	260	26.68	19.61	30.21	24.89
13-1111	Management Analysts	200	27.81	21.52	30.95	25.96
13-1121	Meeting, Convention, and Event Planners	20	20.24	16.38	22.18	18.70
13-1141	Compensation, Benefits, and Job Analysis Specialists	20	28.13	18.86	32.77	23.58

CODE	OCCUPATIONAL TITLES	Empl	(\$)Mean	(\$)Entry	(\$)Exp	(\$)Median
13-1151	Training and Development Specialists	110	25.52	20.22	28.17	25.50
13-1161	Market Research Analysts	50	30.23	18.61	36.04	26.70
13-1199	Business Operations Specialists, All Other	260	31.82	21.57	36.95	30.43
13-2011	Accountants and Auditors	490	25.06	18.45	28.37	23.17
13-2031	Budget Analysts	70	27.59	20.77	31.00	25.88
13-2052	Personal Financial Advisors	50	40.30	19.33	50.78	34.20
13-2061	Financial Examiners	30	31.65	23.31	35.83	32.57
13-2072	Loan Officers	70	30.17	17.98	36.26	28.65
13-2081	Tax Examiners, Collectors, and Revenue Agents	30	27.47	17.50	32.45	23.09
13-2082	Tax Preparers	NA	19.44	12.44	22.95	17.78
<u>15-0000</u>	Computer and Mathematical Occupations	920	28.95	18.61	34.12	27.49
15-1121	Computer Systems Analysts	280	28.59	17.79	33.98	26.10
15-1122	Information Security Analysts	30	30.43	23.87	33.71	28.93
15-1131	Computer Programmers	140	31.44	24.65	34.84	30.33
15-1132	Computer Software Engineers, Applications	60	38.94	29.02	43.90	39.93
15-1134	Web Developers	NA	19.70	16.88	21.11	17.56
15-1141	Database Administrators	40	34.42	24.64	39.31	29.82
15-1142	Network and Computer Systems Administrators	130	25.81	19.22	29.10	25.38
15-1143	Computer Network Architects	60	36.55	29.26	40.19	36.08
15-1151	Computer Support Specialists	100	20.93	14.53	24.14	21.18
15-1152	Computer Network Support Specialists	40	24.34	20.52	26.24	23.85
17-0000	Architecture and Engineering Occupations	NA	NA	NA	NA	NA
17-1022	Surveyors	20	31.93	25.73	35.04	31.70
17-2081	Environmental Engineers	50	32.34	26.50	35.26	31.37
17-3011	Architectural and Civil Drafters	50	25.47	18.80	28.81	25.50
17-3022	Civil Engineering Technicians	200	19.73	14.67	22.26	18.29
17-3025	Environmental Engineering Technicians	30	20.10	14.42	22.94	20.44
17-3026	Industrial Engineering Technicians	30	23.13	17.64	25.88	23.38
17-3029	Engineering Technicians, Except Drafters, All Other	NA	29.35	22.78	32.63	29.88
17-3031	Surveying and Mapping Technicians	40	20.33	16.10	22.45	20.21

CODE	OCCUPATIONAL TITLES	Empl	(\$)Mean	(\$)Entry	(\$)Exp	(\$)Median
40,0000	Life Dhysical and Social Science Occumations	600	27.00	10.00	20.40	OF 40
19-0000 19-1031	<u>Life, Physical, and Social Science Occupations</u> Conservation Scientists	600 30	27.02	16.08	32.49 29.27	25.42
			25.05	16.60		21.69
19-2031 19-2041	Chemists Environmental Scientists and Specialists, Including Health	40 140	28.93	22.81	31.99 31.05	25.74 25.69
	Environmental Scientists and Specialists, Including Health	80	27.56 28.40	20.59		25.69
19-3051	Urban and Regional Planners			23.06	31.06	
19-4031	Chemical Technicians	30	17.14	14.83	18.29	16.59
19-4091	Environmental Science and Protection Technicians, Including Health	40	17.55	13.74	19.45	16.42
21-0000	Community and Social Services Occupations	1,070	20.60	13.33	24.24	19.41
21-1012	Educational, Vocational, and School Counselors	NA	30.70	23.74	34.19	31.15
21-1014	Mental Health Counselors	60	18.24	14.69	20.02	18.16
21-1021	Child, Family, and School Social Workers	210	17.67	13.38	19.82	17.83
21-1022	Medical and Public Health Social Workers	70	23.63	18.33	26.29	22.74
21-1023	Mental Health and Substance Abuse Social Workers	70	25.58	18.81	28.96	24.18
21-1029	Social Workers, All Other	30	30.50	22.13	34.69	30.80
21-1093	Social and Human Service Assistants	170	14.04	10.65	15.74	13.82
21-1094	Community Health Workers	30	15.69	13.70	16.69	14.91
21-1099	Community and Social Service Specialists, All Other	80	16.30	10.84	19.04	15.26
23-0000	Legal Occupations	470	38.60	17.69	49.06	27.50
23-1011	Lawyers	180	59.96	34.86	72.50	48.39
23-2011	Paralegals and Legal Assistants	130	20.09	16.44	21.91	19.11
23-2011	Legal Support Workers, All Other	90	22.36	16.76	25.16	22.26
<u>25-0000</u>	Education, Training, and Library Occupations	4,400	24.11	14.77	28.77	24.18
25-1194	Vocational Education Teachers, Postsecondary	140	21.69	16.41	24.34	22.25
25-2011	Preschool Teachers, Except Special Education	380	10.24	8.13	11.30	9.81
25-2031	Secondary School Teachers, Except Special and Vocational Education	NA	55,075	42,452	61,387	54,229
25-3011	Adult Literacy, Remedial Education, and GED Teachers and Instructors	100	27.88	18.23	32.71	31.49
25-3099	Teachers and Instructors, All Other	50	49,088	26,035	60,615	52,296
25-4021	Librarians	90	26.28	20.03	29.41	25.69
25-4031	Library Technicians	NA	16.60	12.38	18.70	16.84
25-9031	Instructional Coordinators	110	33.70	24.99	38.06	34.04
25-9041	Teacher Assistants	480	32,012	20,005	38,016	32,872

CODE	OCCUPATIONAL TITLES	Empl	(\$)Mean	(\$)Entry	(\$)Exp	(\$)Median
			(- /	()	()	()
<u>27-0000</u>	Arts, Design, Entertainment, Sports, and Media Occupations	460	20.92	10.05	26.36	17.59
27-1023	Floral Designers	30	12.77	9.97	14.17	11.78
27-1024	Graphic Designers	40	15.10	9.65	17.83	13.44
27-1026	Merchandise Displayers and Window Trimmers	50	12.18	8.69	13.92	12.17
27-2022	Coaches and Scouts	NA	31,551	16,709	38,972	22,632
27-3031	Public Relations Specialists	150	27.77	15.99	33.67	22.55
27-3041	Editors	40	20.60	14.90	23.45	18.43
29-0000	Healthcare Practitioners and Technical Occupations	3,370	35.29	16.60	44.63	27.48
29-1021	Dentists, General	40	101.94	59.57	123.12	N/A
29-1031	Dietitians and Nutritionists	20	25.51	17.83	29.35	22.35
29-1041	Optometrists	40	53.54	37.32	61.65	46.83
29-1051	Pharmacists	90	62.36	55.74	65.67	64.34
29-1062	Family and General Practitioners	70	65.26	57.88	68.96	64.69
29-1065	Pediatricians, General	NA	60.37	27.11	77.01	53.07
29-1066	Psychiatrists	20	93.94	81.22	100.29	88.28
29-1069	Physicians and Surgeons, All Other	NA	97.21	71.19	110.23	88.52
29-1071	Physician Assistants	50	46.20	35.80	51.40	44.50
29-1123	Physical Therapists	50	40.67	31.11	45.45	40.17
29-1127	Speech-Language Pathologists	40	34.67	31.00	36.51	33.62
29-1141	Registered Nurses	1,030	28.79	24.98	30.69	28.25
29-1151	Nurse Anesthetists	NA	79.03	75.82	80.64	81.44
29-1171	Nurse Practitioners	40	42.04	36.40	44.86	41.92
29-2012	Medical and Clinical Laboratory Technicians	NA	18.22	13.53	20.56	17.21
29-2021	Dental Hygienists	110	32.85	30.00	34.27	32.96
29-2034	Radiologic Technologists and Technicians	NA	29.42	24.24	32.01	28.91
29-2035	Magnetic Resonance Imaging Technologists	20	34.93	29.04	37.88	35.48
29-2041	Emergency Medical Technicians and Paramedics	210	17.93	13.33	20.23	16.71
29-2052	Pharmacy Technicians	150	12.45	9.65	13.84	11.92
29-2055	Surgical Technologists	NA	20.73	16.58	22.81	20.73
29-2056	Veterinary Technologists and Technicians	NA	19.57	16.09	21.30	19.33
29-2057	Ophthalmic Medical Technicians	70	15.43	11.99	17.16	15.64
29-2061	Licensed Practical and Licensed Vocational Nurses	390	19.12	14.72	21.32	18.16
29-2071	Medical Records and Health Information Technicians	70	16.18	11.24	18.64	15.01

CODE	OCCUPATIONAL TITLES	Empl	(\$)Mean	(\$)Entry	(\$)Exp	(\$)Median
00 0004		NIA	40.00	40.00	00.40	10.00
29-2081	Opticians, Dispensing	NA	19.69	12.88	23.10	18.80
29-2099	Health Technologists and Technicians, All Other	30	16.67	13.05	18.48	16.07
29-9011	Occupational Health and Safety Specialists	80	22.59	17.16	25.31	21.43
29-9099	Healthcare Practitioners and Technical Workers, All Other	20	20.96	14.09	24.39	23.36
31-0000	Healthcare Support Occupations	2,270	12.55	9.40	14.13	12.03
31-1011	Home Health Aides	560	10.87	9.48	11.57	10.62
31-1014	Nursing Assistants	1,100	12.16	9.08	13.69	12.39
31-1015	Orderlies	50	11.60	8.60	13.10	12.85
31-2021	Physical Therapist Assistants	20	26.61	18.30	30.77	29.76
31-2022	Physical Therapist Aides	20	10.44	8.04	11.65	10.26
31-9091	Dental Assistants	140	14.52	9.69	16.93	14.08
31-9092	Medical Assistants	280	14.82	11.79	16.34	14.16
31-9093	Medical Equipment Preparers	NA	16.01	11.78	18.13	15.73
31-9096	Veterinary Assistants and Laboratory Animal Caretakers	NA	12.84	9.24	14.65	12.63
33-0000	Protective Service Occupations	1,920	18.32	11.30	21.84	16.08
33-1012	First-Line Supervisors of Police and Detectives	80	43.78	32.53	49.41	44.56
33-1099	First-Line Supervisors of Protective Service Workers, All Other	60	22.73	17.53	25.33	22.80
33-3051	Police and Sheriff's Patrol Officers	210	30.12	19.60	35.38	29.64
33-9032	Security Guards	370	10.28	7.96	11.43	10.11
33-9099	Protective Service Workers, All Other	50	16.92	12.79	18.98	17.42
<u>35-0000</u>	Food Preparation and Serving-Related Occupations	6,850	9.95	8.06	10.89	8.90
35-1011	Chefs and Head Cooks	NA	26.23	19.70	29.49	26.79
35-1012	First-Line Supervisors of Food Preparation and Serving Workers	570	16.23	11.48	18.60	15.99
35-2011	Cooks, Fast Food	260	8.54	8.09	8.76	8.61
35-2012	Cooks, Institution and Cafeteria	560	12.97	10.94	13.98	13.18
35-2014	Cooks, Restaurant	550	10.32	8.08	11.44	9.98
35-2015	Cooks, Short Order	NA	8.58	7.93	8.91	8.39
35-2021	Food Preparation Workers	260	9.06	8.02	9.58	8.80
35-3011	Bartenders	210	9.74	8.08	10.57	9.05
35-3021	Combined Food Preparation and Serving Workers, Including Fast Food	2,170	8.21	8.05	8.28	8.45
35-3022	Counter Attendants, Cafeteria, Food Concession, and Coffee Shop	120	9.02	8.02	9.51	8.80

CODE	OCCUPATIONAL TITLES	Empl	(\$)Mean	(\$)Entry	(\$)Exp	(\$)Median
			(4)	(+)=:::: j	(+)=216	(+)
35-3031	Waiters and Waitresses	1,240	9.32	8.05	9.95	8.84
35-3041	Food Servers, Nonrestaurant	NA	9.15	8.08	9.69	8.77
35-9011	Dining Room and Cafeteria Attendants and Bartender Helpers	200	8.62	8.03	8.92	8.67
35-9021	Dishwashers	250	8.43	8.01	8.65	8.51
35-9031	Hosts and Hostesses, Restaurant, Lounge, and Coffee Shop	300	8.18	8.05	8.25	8.43
	·					
<u>37-0000</u>	Building and Grounds Cleaning and Maintenance Occupations	2,070	11.75	8.09	13.58	10.52
37-1011	First-Line Supervisors of Housekeeping and Janitorial Workers	80	17.37	11.73	20.19	15.83
37-1012	First-Line Supervisors of Landscaping and Lawn Workers	20	26.87	21.57	29.53	27.63
37-2011	Janitors and Cleaners, Except Maids and Housekeeping Cleaners	1,110	11.49	8.11	13.19	10.85
37-2012	Maids and Housekeeping Cleaners	330	8.73	8.04	9.07	8.65
37-2021	Pest Control Workers	20	17.56	13.27	19.70	18.71
37-3011	Landscaping and Groundskeeping Workers	NA	11.05	9.18	11.98	10.70
<u>39-0000</u>	Personal Care and Service Occupations	1,520	12.41	8.03	14.59	10.40
39-1021	First-Line Supervisors of Personal Service Workers	NA	17.10	10.56	20.37	17.25
39-2011	Animal Trainers	20	19.91	14.25	22.75	21.23
39-2021	Nonfarm Animal Caretakers	NA	10.90	8.09	12.31	9.43
39-3091	Amusement and Recreation Attendants	200	9.22	7.95	9.86	8.90
39-4021	Funeral Attendants	30	9.48	8.05	10.19	8.80
39-4031	Morticians, Undertakers, and Funeral Directors	40	30.18	20.44	35.05	26.87
39-5012	Hairdressers, Hairstylists, and Cosmetologists	250	13.98	8.06	16.94	12.02
39-9021	Personal and Home Care Aides	NA	10.17	8.73	10.89	10.26
39-9031	Fitness Trainers and Aerobics Instructors	NA	14.20	8.88	16.86	12.39
39-9032	Recreation Workers	110	12.63	8.19	14.85	11.04
39-9041	Residential Advisors	130	9.65	8.12	10.41	8.97
<u>41-0000</u>	Sales and Related Occupations	6,800	14.68	8.19	17.93	10.81
41-1011	First-Line Supervisors of Retail Sales Workers	680	20.93	13.66	24.57	19.46
41-1012	First-Line Supervisors of Non-Retail Sales Workers	50	31.21	20.53	36.55	27.74
41-2011	Cashiers	2,050	9.75	8.19	10.53	9.14
41-2021	Counter and Rental Clerks	190	13.65	9.06	15.95	13.02
41-2022	Parts Salespersons	190	13.31	9.16	15.39	13.06
41-2031	Retail Salespersons	2,610	11.54	8.17	13.22	9.96

CODE	OCCUPATIONAL TITLES	Empl	(\$)Mean	(\$)Entry	(\$)Exp	(\$)Median
			10.10	40.00		
41-3011	Advertising Sales Agents	50	19.49	10.73	23.88	14.24
41-3021	Insurance Sales Agents	120	30.11	13.97	38.18	24.23
41-3031	Securities, Commodities, and Financial Services Sales Agents	NA	36.04	17.18	45.46	28.73
41-3099	Sales Representatives, Services, All Other	230	24.94	14.99	29.91	19.15
41-4012	Sales Reps., Wholesale and Manuf., Except Tech. and Scientific Products	270	24.37	14.88	29.12	23.47
41-9022	Real Estate Sales Agents	50	20.03	15.60	22.24	17.78
41-9099	Sales and Related Workers, All Other	80	12.17	8.78	13.86	10.97
43-0000	Office and Administrative Support Occupations	8,530	15.28	9.83	18.00	14.37
43-1011	First-Line Supervisors of Office and Administrative Support Workers	540	21.98	14.90	25.52	20.92
43-2011	Switchboard Operators, Including Answering Service	40	11.01	8.90	12.07	10.56
43-3011	Bill and Account Collectors	120	15.89	12.26	17.70	15.70
43-3021	Billing and Posting Clerks	310	14.87	11.57	16.52	14.10
43-3031	Bookkeeping, Accounting, and Auditing Clerks	660	16.29	11.42	18.72	15.76
43-3051	Payroll and Timekeeping Clerks	50	16.84	12.29	19.11	16.63
43-3061	Procurement Clerks	30	17.48	13.88	19.28	16.42
43-3071	Tellers	260	11.40	9.73	12.24	11.10
43-4031	Court, Municipal, and License Clerks	280	16.21	13.07	17.78	16.07
43-4051	Customer Service Representatives	370	13.24	9.31	15.20	11.72
43-4061	Eligibility Interviewers, Government Programs	30	17.93	13.98	19.90	18.50
43-4071	File Clerks	80	13.99	11.21	15.38	13.74
43-4081	Hotel, Motel, and Resort Desk Clerks	120	8.77	8.16	9.07	8.88
43-4111	Interviewers, Except Eligibility and Loan	NA	16.80	12.89	18.75	16.52
43-4121	Library Assistants, Clerical	NA	10.12	8.10	11.13	10.16
43-4131	Loan Interviewers and Clerks	70	13.45	9.51	15.42	13.08
43-4151	Order Clerks	80	15.90	9.97	18.87	15.51
43-4161	Human Resources Assistants, Except Payroll and Timekeeping	110	17.12	14.25	18.56	16.92
43-4171	Receptionists and Information Clerks	340	10.43	8.01	11.65	10.16
43-4199	Information and Record Clerks, All Other	NA	20.11	15.74	22.30	20.87
43-5021	Couriers and Messengers	20	10.72	9.94	11.11	10.76
43-5031	Police, Fire, and Ambulance Dispatchers	30	20.02	16.58	21.74	19.51
43-5032	Dispatchers, Except Police, Fire, and Ambulance	70	15.72	9.81	18.67	15.80
43-5041	Meter Readers, Utilities	20	20.29	15.22	22.83	20.50
43-5051	Postal Service Clerks	40	24.53	21.72	25.93	25.53

					.4	
CODE	OCCUPATIONAL TITLES	Empl	(\$)Mean	(\$)Entry	(\$)Exp	(\$)Median
43-5052	Postal Service Mail Carriers	160	23.79	18.32	26.52	25.87
43-5053	Postal Service Mail Sorters, Processors, and Processing Machine Operators	20	20.69	14.29	23.88	23.19
43-5061	Production, Planning, and Expediting Clerks	120	23.07	19.71	24.75	22.00
43-5071	Shipping, Receiving, and Traffic Clerks	270	15.99	10.79	18.59	16.02
43-5081	Stock Clerks and Order Fillers	630	11.62	8.17	13.35	10.58
43-5111	Weighers, Measurers, Checkers, and Samplers, Recordkeeping	40	15.86	11.23	18.17	14.70
43-6011	Executive Secretaries and Administrative Assistants	200	22.69	18.19	24.95	22.31
43-6012	Legal Secretaries	60	20.53	16.27	22.66	18.51
43-6013	Medical Secretaries	640	12.88	9.90	14.37	12.28
43-6014	Secretaries, Except Legal, Medical, and Executive	1,010	16.61	12.14	18.85	16.44
43-9011	Computer Operators	30	18.48	13.62	20.91	19.42
43-9021	Data Entry Keyers	150	13.50	10.21	15.15	13.18
43-9041	Insurance Claims and Policy Processing Clerks	120	17.32	13.47	19.24	16.65
43-9061	Office Clerks, General	1,140	12.44	8.58	14.37	12.11
43-9071	Office Machine Operators, Except Computer	NA	12.97	11.37	13.77	13.21
43-9199	Office and Administrative Support Workers, All Other	110	16.13	10.62	18.88	16.26
<u>45-0000</u>	Farming, Fishing, and Forestry Occupations	210	16.93	10.90	19.94	16.75
45-2091	Agricultural Equipment Operators	40	15.93	13.66	17.07	16.26
<u>47-0000</u>	Construction and Extraction Occupations	1,720	19.62	12.36	23.24	18.10
47-1011	First-Line Supervisors of Construction Trades and Extraction Workers	130	29.50	20.76	33.87	27.97
47-2021	Brickmasons and Blockmasons	30	20.73	16.02	23.09	21.49
47-2031	Carpenters	280	18.72	14.08	21.04	18.25
47-2051	Cement Masons and Concrete Finishers	70	19.82	15.00	22.22	18.81
47-2061	Construction Laborers	190	17.22	10.66	20.50	14.14
47-2071	Paving, Surfacing, and Tamping Equipment Operators	NA	18.67	14.28	20.87	17.05
47-2073	Operating Engineers and Other Construction Equipment Operators	150	17.05	12.67	19.24	15.81
47-2081	Drywall and Ceiling Tile Installers	40	18.24	13.30	20.71	14.91
47-2111	Electricians	210	23.37	15.12	27.50	23.74
47-2141	Painters, Construction and Maintenance	NA	11.12	8.18	12.60	9.17
47-2152	Plumbers, Pipefitters, and Steamfitters	110	20.55	13.29	24.18	17.94
47-3012	HelpersCarpenters	NA	12.27	10.52	13.15	12.92
47-3015	HelpersPipelayers, Plumbers, Pipefitters, and Steamfitters	NA	14.26	8.55	17.11	15.62

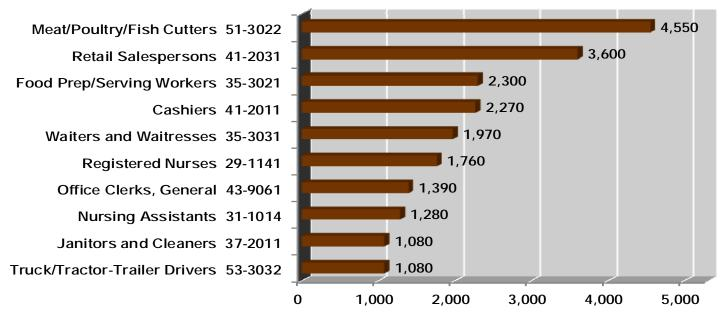
CODE	OCCUPATIONAL TITLES	Empl	(\$)Mean	(\$)Entry	(\$)Exp	(\$)Median
47-3019	Helpers, Construction Trades, All Other	20	11.88	9.79	12.92	11.71
47-4011	Construction and Building Inspectors	80	22.92	15.95	26.40	23.54
40.0000	Installation Maintenance and Dancin Occupations	0.050	04.00	40.04	00.04	04.00
<u>49-0000</u>	Installation, Maintenance, and Repair Occupations	2,350	21.88	13.04	26.31	21.39
49-1011	First-Line Supervisors of Mechanics, Installers, and Repairers	250	31.73	23.26	35.96	32.77
49-2011	Computer, Automated Teller, and Office Machine Repairers	50	16.42	11.26	19.00	17.55
49-2022	Telecommunications Equipment Installers and Repairers, Except Line Installers	110	21.28	17.77	23.03	21.06
49-3011	Aircraft Mechanics and Service Technicians	130	28.51	26.02	29.76	28.93
49-3021	Automotive Body and Related Repairers	40	21.91	14.51	25.61	21.16
49-3023	Automotive Service Technicians and Mechanics	390	16.27	11.52	18.64	14.25
49-3031	Bus and Truck Mechanics and Diesel Engine Specialists	80	21.74	15.80	24.71	21.62
49-3041	Farm Equipment Mechanics	30	18.38	15.32	19.91	18.38
49-3042	Mobile Heavy Equipment Mechanics, Except Engines	70	20.35	15.24	22.90	19.84
49-3053	Outdoor Power Equipment and Other Small Engine Mechanics	NA	15.75	13.45	16.90	15.97
49-9012	Control and Valve Installers and Repairers, Except Mechanical Door	30	23.90	16.13	27.78	20.92
49-9021	Heating, Air Conditioning, and Refrigeration Mechanics and Installers	110	23.70	17.92	26.59	22.04
49-9041	Industrial Machinery Mechanics	150	24.58	19.86	26.94	25.49
49-9062	Medical Equipment Repairers	20	19.37	13.32	22.40	14.91
49-9069	Precision Instrument and Equipment Repairers, All Other	30	29.11	25.93	30.70	28.04
49-9071	Maintenance and Repair Workers, General	380	17.19	11.52	20.03	16.45
49-9091	Coin, Vending, and Amusement Machine Servicers and Repairers	30	17.17	12.04	19.74	15.09
49-9098	HelpersInstallation, Maintenance, and Repair Workers	60	11.10	9.42	11.93	10.80
49-9099	Installation, Maintenance, and Repair Workers, All Other	40	21.50	11.45	26.53	20.98
<u>51-0000</u>	Production Occupations	2,640	16.72	10.12	20.03	16.07
51-1011	First-Line Supervisors of Production and Operating Workers	140	30.78	19.96	36.19	31.64
51-3011	Bakers	30	12.09	8.60	13.83	12.40
51-3021	Butchers and Meat Cutters	130	17.50	9.39	21.56	17.60
51-3093	Food Cooking Machine Operators and Tenders	90	10.88	10.40	11.11	10.65
51-4031	Cutting, Punching, and Press Machine Operators, Metal and Plastic	NA	14.81	11.23	16.60	14.91
51-4041	Machinists	60	19.74	11.78	23.72	20.08
51-4121	Welders, Cutters, Solderers, and Brazers	120	18.79	15.28	20.54	18.53
51-5112	Printing Press Operators	50	15.36	11.36	17.36	16.24
51-6011	Laundry and Dry-Cleaning Workers	140	8.96	8.05	9.42	8.73

CODE	OCCUPATIONAL TITLES	Empl	(\$)Mean	(\$)Entry	(\$)Exp	(\$)Median
			()	(. ,)	() /	()
51-6031	Sewing Machine Operators	NA	13.99	11.64	15.17	13.45
51-6052	Tailors, Dressmakers, and Custom Sewers	NA	16.63	13.16	18.37	16.81
51-8031	Water and Liquid Waste Treatment Plant and System Operators	60	21.32	15.70	24.14	22.24
51-9061	Inspectors, Testers, Sorters, Samplers, and Weighers	110	21.92	15.11	25.33	22.08
51-9083	Ophthalmic Laboratory Technicians	NA	12.36	10.49	13.30	12.12
51-9122	Painters, Transportation Equipment	20	20.77	16.61	22.84	18.19
51-9198	HelpersProduction Workers	NA	10.37	8.10	11.51	9.10
<u>53-0000</u>	Transportation and Material Moving Occupations	4,380	15.78	8.68	19.33	14.52
53-1021	First-Line Supervisors of Helpers, Laborers, and Material Movers, Hand	140	23.43	17.60	26.34	22.86
53-1031	First-Line Supervisors of Transportation and Vehicle Operators	80	25.03	16.05	29.51	24.15
53-3022	Bus Drivers, School	550	15.00	12.19	16.40	14.26
53-3031	Driver/Sales Workers	NA	9.35	8.02	10.02	8.54
53-3032	Truck Drivers, Heavy and Tractor-Trailer	420	18.82	15.62	20.42	17.82
53-3033	Truck Drivers, Light or Delivery Services	360	22.74	9.77	29.22	29.83
53-3041	Taxi Drivers and Chauffeurs	90	10.12	8.05	11.15	10.08
53-3099	Motor Vehicle Operators, All Other	140	13.79	7.99	16.70	10.18
53-6021	Parking Lot Attendants	70	9.50	8.08	10.21	9.12
53-6031	Service Station Attendants	60	10.66	8.13	11.93	10.13
53-7051	Industrial Truck and Tractor Operators	170	19.10	14.92	21.19	20.32
53-7061	Cleaners of Vehicles and Equipment	260	12.43	8.23	14.54	10.82
53-7062	Laborers and Freight, Stock, and Material Movers, Hand	1,240	11.11	8.21	12.56	9.34
53-7064	Packers and Packagers, Hand	NA	14.64	8.24	17.83	15.08

SUSSEX COUNTY

Sussex County Top Occupations

Figure 6– Sussex County occupations with the highest employment levels



Sussex County Highest Paid Occupations

CODE	OCCUPATIONAL TITLES	(\$)Mean	Empl
29-1067	Surgeons	126.83	NA
29-1069	Physicians and Surgeons, All Other	123.44	NA
29-1064	Obstetricians and Gynecologists	111.02	NA
29-1021	Dentists, General	106.68	30
29-1063	Internists, General	95.07	NA
29-1062	Family and General Practitioners	85.61	50
29-1065	Pediatricians, General	68.87	NA
11-3021	Computer and Information Systems Managers	67.06	20
11-9021	Construction Managers	63.55	30
11-3121	Human Resources Managers	61.37	30

Figure 7 - Sussex County occupations with the highest mean hourly wage

CODE	OCCUPATIONAL TITLES	Empl	(\$)Mean	(\$)Entry	(\$)Exp	(\$)Median
00-0000	Total all occupations	69,880	17.65	9.21	21.87	13.76
11-0000	Management Occupations	1,470	52.16	27.69	64.39	46.04
11-1021	General and Operations Managers	460	57.59	32.32	70.23	49.80
11-3011	Administrative Services Managers	40	47.54	38.89	51.86	47.30
11-3021	Computer and Information Systems Managers	20	67.06	43.54	78.82	55.36
11-3031	Financial Managers	60	59.43	34.80	71.74	46.53
11-3051	Industrial Production Managers	110	48.02	36.46	53.81	45.83
11-3071	Transportation, Storage, and Distribution Managers	40	43.41	32.61	48.82	36.39
11-3121	Human Resources Managers	30	61.37	39.02	72.55	52.53
11-9021	Construction Managers	30	63.55	33.81	78.42	42.52
11-9031	Education Administrators, Preschool and Child Care Center/Program	30	18.37	12.97	21.07	19.44
11-9032	Education Administrators, Elementary and Secondary School	120	104,342	90,984	111,020	106,628
11-9041	Engineering Managers	20	55.55	43.10	61.77	54.17
11-9051	Food Service Managers	50	34.72	30.03	37.07	33.90
11-9081	Lodging Managers	NA	39.18	22.62	47.46	28.94
11-9111	Medical and Health Services Managers	100	56.78	37.68	66.33	51.68
11-9131	Postmasters and Mail Superintendents	20	35.15	27.44	39.01	37.03
11-9141	Property, Real Estate, and Community Association Managers	120	25.71	14.99	31.07	19.91
11-9151	Social and Community Service Managers	70	26.37	20.28	29.41	26.77
11-9199	Managers, All Other	50	48.43	35.47	54.90	46.12
13-0000	Business and Financial Operations Occupations	1,550	27.70	17.09	33.01	25.75
13-1022	Wholesale and Retail Buyers, Except Farm Products	50	22.45	16.75	25.29	23.18
13-1023	Purchasing Agents, Except Wholesale, Retail, and Farm Products	80	26.56	18.62	30.53	25.37
13-1031	Claims Adjusters, Examiners, and Investigators	30	29.12	21.06	33.15	31.03
13-1041	Compliance Officers, Except Agr., Const., Health and Safety, and Trans.	110	25.54	19.27	28.68	24.90
13-1051	Cost Estimators	180	29.15	19.70	33.87	28.31
13-1071	Employment, Recruitment, and Placement Specialists	130	24.91	16.08	29.33	21.74
13-1081	Logisticians	20	33.93	29.46	36.17	33.59
13-1111	Management Analysts	80	38.19	23.55	45.50	35.06
13-1121	Meeting, Convention, and Event Planners	30	18.59	12.51	21.63	14.36
13-1141	Compensation, Benefits, and Job Analysis Specialists	20	27.15	21.73	29.87	26.23
13-1151	Training and Development Specialists	60	28.31	19.08	32.92	26.87

CODE	OCCUPATIONAL TITLES	Empl	(\$)Mean	(\$)Entry	(\$)Exp	(\$)Median
13-1161	Market Research Analysts	100	30.03	18.80	35.65	27.87
13-1199	Business Operations Specialists, All Other	60	26.97	16.66	32.13	27.49
13-2011	Accountants and Auditors	410	25.54	15.62	30.50	24.13
13-2051	Financial Analysts	20	46.03	28.52	54.78	37.42
13-2052	Personal Financial Advisors	60	37.67	24.29	44.35	29.75
13-2072	Loan Officers	80	30.64	17.45	37.23	28.55
<u>15-0000</u>	Computer and Mathematical Occupations	380	31.40	20.04	37.07	29.91
15-1121	Computer Systems Analysts	60	35.30	27.90	39.00	34.42
15-1131	Computer Programmers	50	31.37	22.91	35.61	27.99
15-1132	Computer Software Engineers, Applications	NA	47.73	32.51	55.34	43.19
15-1141	Database Administrators	30	24.22	19.63	26.51	23.67
15-1142	Network and Computer Systems Administrators	80	29.40	21.40	33.40	29.63
15-1143	Computer Network Architects	20	35.90	29.63	39.04	35.12
15-1151	Computer Support Specialists	60	21.33	14.70	24.64	20.76
15-1152	Computer Network Support Specialists	40	25.37	17.77	29.17	23.21
<u>17-0000</u>	Architecture and Engineering Occupations	320	29.28	17.55	35.15	27.12
17-1022	Surveyors	30	33.31	24.28	37.83	30.01
17-2051	Civil Engineers	30	35.53	27.61	39.50	34.70
17-2071	Electrical Engineers	30	36.66	30.91	39.54	35.97
17-2141	Mechanical Engineers	40	37.41	30.35	40.94	38.17
17-3011	Architectural and Civil Drafters	30	22.18	15.12	25.71	23.30
17-3022	Civil Engineering Technicians	40	19.29	15.05	21.41	18.02
17-3031	Surveying and Mapping Technicians	40	17.57	14.02	19.35	17.63
<u>19-0000</u>	Life, Physical, and Social Science Occupations	180	26.19	15.17	31.70	24.24
19-1031	Conservation Scientists	20	23.56	15.32	27.68	22.57
19-2041	Environmental Scientists and Specialists, Including Health	30	29.79	23.18	33.09	25.68
19-3031	Clinical, Counseling, and School Psychologists	NA	29.77	21.00	34.15	30.19
19-3051	Urban and Regional Planners	20	21.33	17.11	23.44	21.28
19-4091	Environmental Science and Protection Technicians, Including Health	40	15.16	11.30	17.09	15.02

CODE	OCCUPATIONAL TITLES	Empl	(\$)Mean	(\$)Entry	(\$)Exp	(\$)Median
21-0000	Community and Social Services Occupations	1,050	19.64	13.60	22.66	18.34
21-1011	Substance Abuse and Behavioral Disorder Counselors	50	17.05	13.23	18.96	17.45
21-1011	Mental Health Counselors	110	14.94	12.91	15.96	14.23
21-1014	Rehabilitation Counselors	160	16.50	13.94	17.79	15.83
21-1013	Child, Family, and School Social Workers	180	18.98	13.97	21.48	18.52
21-1021	Medical and Public Health Social Workers	120	22.07	17.89	24.15	21.32
21-1022	Mental Health and Substance Abuse Social Workers	50	20.00	16.58	21.71	20.10
21-1023	Social Workers, All Other	20	25.27	18.53	28.64	21.68
21-1023	Health Educators	NA NA	35.55	25.83	40.42	37.60
21-1093	Social and Human Service Assistants	90	15.13	11.56	16.92	15.83
21-1094	Community Health Workers	30	16.70	12.78	18.66	14.55
21-1099	Community and Social Service Specialists, All Other	40	13.57	8.10	16.30	11.90
21-2011	Clergy	20	24.63	19.88	27.01	22.79
21 2011	Clorgy	20	24.00	13.00	27.01	22.10
<u>23-0000</u>	Legal Occupations	420	34.36	17.23	42.92	25.65
23-1011	Lawyers	120	55.22	33.75	65.96	51.61
23-1023	Judges, Magistrate Judges, and Magistrates	40	55.86	34.50	66.54	39.18
23-2011	Paralegals and Legal Assistants	210	21.61	15.64	24.60	21.21
25-0000	Education, Training, and Library Occupations	4,150	24.26	14.07	29.36	24.30
25-2011	Preschool Teachers, Except Special Education	310	11.69	8.21	13.42	10.15
25-2022	Middle School Teachers, Except Special and Vocational Education	180	56,558	46,744	61,466	56,756
25-2053	Special Education Teachers, Middle School	30	61,613	47,493	68,673	65,622
25-3011	Adult Literacy, Remedial Education, and GED Teachers and Instructors	100	32.45	30.78	33.28	32.90
25-3098	Substitute teachers	90	12.67	10.11	13.95	12.85
25-3099	Teachers and Instructors, All Other	NA	55,304	17,277	74,318	51,266
25-4021	Librarians	100	23.61	16.20	27.31	21.97
25-4031	Library Technicians	50	11.85	8.79	13.38	10.65
25-9031	Instructional Coordinators	60	25.93	19.53	29.13	26.33
25-9041	Teacher Assistants	870	32,754	21,927	38,167	34,204
27-0000	Arts, Design, Entertainment, Sports, and Media Occupations	440	19.86	10.03	24.78	14.42
27-1023	Floral Designers	40	10.51	8.05	11.75	9.44
27-1024	Graphic Designers	60	14.92	11.71	16.52	13.75

CODE	OCCUPATIONAL TITLES	Empl	(\$)Mean	(\$)Entry	(\$)Exp	(\$)Median
27-1026	Merchandise Displayers and Window Trimmers	NA	14.16	13.44	14.53	13.76
27-2022	Coaches and Scouts	120	31,903	20,245	37,732	26,653
27-3031	Public Relations Specialists	20	29.47	21.74	33.33	27.06
<u>29-0000</u>	Healthcare Practitioners and Technical Occupations	4,770	35.87	16.89	45.36	29.82
29-1021	Dentists, General	30	106.68	N/A	N/A	N/A
29-1031	Dietitians and Nutritionists	40	29.15	22.13	32.66	31.20
29-1041	Optometrists	NA	43.11	40.56	44.39	41.74
29-1051	Pharmacists	160	58.05	47.52	63.31	60.86
29-1062	Family and General Practitioners	50	85.61	62.27	97.28	72.27
29-1063	Internists, General	NA	95.07	50.93	117.13	N/A
29-1064	Obstetricians and Gynecologists	NA	111.02	N/A	N/A	N/A
29-1065	Pediatricians, General	NA	68.87	50.18	78.21	62.74
29-1067	Surgeons	NA	126.83	N/A	N/A	N/A
29-1069	Physicians and Surgeons, All Other	NA	123.44	N/A	N/A	N/A
29-1071	Physician Assistants	NA	52.55	35.89	60.88	46.77
29-1122	Occupational Therapists	NA	32.40	23.87	36.66	29.88
29-1123	Physical Therapists	80	49.25	32.38	57.69	41.38
29-1127	Speech-Language Pathologists	100	32.97	23.06	37.92	33.24
29-1131	Veterinarians	50	55.58	36.79	64.97	48.51
29-1141	Registered Nurses	1,760	32.79	24.41	36.98	32.63
29-1171	Nurse Practitioners	90	42.74	36.68	45.77	43.01
29-2012	Medical and Clinical Laboratory Technicians	30	16.29	13.15	17.86	15.69
29-2021	Dental Hygienists	50	35.19	32.65	36.46	34.60
29-2031	Cardiovascular Technologists and Technicians	50	27.81	17.44	33.00	29.57
29-2032	Diagnostic Medical Sonographers	30	31.20	26.23	33.68	29.85
29-2034	Radiologic Technologists and Technicians	130	30.37	23.38	33.86	29.28
29-2035	Magnetic Resonance Imaging Technologists	60	33.24	26.54	36.59	33.96
29-2041	Emergency Medical Technicians and Paramedics	280	17.43	12.66	19.82	15.53
29-2051	Dietetic Technicians	90	12.78	10.04	14.15	12.71
29-2052	Pharmacy Technicians	250	11.87	9.54	13.04	11.29
29-2055	Surgical Technologists	50	19.57	15.59	21.56	19.28
29-2056	Veterinary Technologists and Technicians	40	14.25	12.55	15.11	14.14
29-2061	Licensed Practical and Licensed Vocational Nurses	450	21.46	17.84	23.27	21.43

CODE	OCCUPATIONAL TITLES	Empl	(\$)Mean	(\$)Entry	(\$)Exp	(\$)Median
29-2071	Medical Records and Health Information Technicians	120	16.20	12.52	18.03	15.59
29-2081	Opticians, Dispensing	40	12.63	8.70	14.59	12.14
29-2099	Health Technologists and Technicians, All Other	40	17.45	14.26	19.05	16.46
29-9011	Occupational Health and Safety Specialists	30	27.46	17.40	32.49	23.77
29-9099	Healthcare Practitioners and Technical Workers, All Other	20	40.26	23.23	48.78	45.68
31-0000	Healthcare Support Occupations	2,490	13.54	10.34	15.14	12.89
31-1011	Home Health Aides	380	10.95	10.34	11.30	10.69
31-1011	Nursing Assistants	1,280	13.22	10.23	14.37	13.05
31-1014	Orderlies	1,200 NA	12.49	10.92	13.73	12.54
31-1013	Occupational Therapist Assistants	20	23.98	20.54	25.70	23.55
31-2011	Physical Therapist Assistants	40	23.13	15.89	26.75	23.84
31-2021	Physical Therapist Additional Physical Therapist Aides	60	13.84	12.22	14.64	13.48
31-9011	Massage Therapists	20	21.87	16.47	24.57	17.94
31-9091	Dental Assistants	100	16.58	12.05	18.85	17.37
31-9092	Medical Assistants	400	12.86	10.32	14.13	12.45
31-9096	Veterinary Assistants and Laboratory Animal Caretakers	80	16.26	12.36	18.20	14.62
0.000	rotormary reportation and Education, running Carotantore		10.20	.2.00	10120	
33-0000	Protective Service Occupations	1,360	18.64	11.31	22.31	16.83
33-1099	First-Line Supervisors of Protective Service Workers, All Other	30	20.54	17.24	22.19	20.32
33-3051	Police and Sheriff's Patrol Officers	320	26.45	17.80	30.77	26.14
33-9032	Security Guards	200	11.28	8.47	12.68	11.21
33-9092	Lifeguards, Ski Patrol, and Other Recreational Protective Service Workers	170	12.36	9.74	13.67	12.75
33-9099	Protective Service Workers, All Other	90	12.34	9.53	13.74	10.70
<u>35-0000</u>	Food Preparation and Serving-Related Occupations	9,420	10.73	8.07	12.06	9.39
35-1011	Chefs and Head Cooks	60	25.34	19.97	28.03	22.56
35-1012	First-Line Supervisors of Food Preparation and Serving Workers	720	17.01	11.37	19.83	15.84
35-2011	Cooks, Fast Food	300	8.42	8.18	8.54	8.61
35-2012	Cooks, Institution and Cafeteria	470	13.32	11.21	14.38	13.42
35-2014	Cooks, Restaurant	1,010	11.78	9.11	13.12	11.74
35-2015	Cooks, Short Order	80	10.65	8.54	11.70	10.52
35-2021	Food Preparation Workers	550	10.14	7.98	11.22	9.59
35-3011	Bartenders	460	10.88	8.07	12.28	9.43

CODE	OCCUPATIONAL TITLES	Empl	(\$)Mean	(\$)Entry	(\$)Exp	(\$)Median
35-3021	Combined Food Preparation and Serving Workers, Including Fast Food	2,300	9.13	8.05	9.67	8.68
35-3022	Counter Attendants, Cafeteria, Food Concession, and Coffee Shop	390	9.28	8.04	9.90	9.17
35-3031	Waiters and Waitresses	1,970	10.65	8.08	11.94	9.74
35-3041	Food Servers, Nonrestaurant	NA	8.48	8.15	8.64	8.55
35-9011	Dining Room and Cafeteria Attendants and Bartender Helpers	220	8.22	8.02	8.32	8.44
35-9021	Dishwashers	460	8.98	8.07	9.43	8.96
35-9031	Hosts and Hostesses, Restaurant, Lounge, and Coffee Shop	320	8.64	8.05	8.93	8.68
<u>37-0000</u>	Building and Grounds Cleaning and Maintenance Occupations	2,970	11.73	8.03	13.58	10.62
37-1011	First-Line Supervisors of Housekeeping and Janitorial Workers	100	16.60	10.49	19.65	14.65
37-1012	First-Line Supervisors of Landscaping and Lawn Workers	90	24.68	17.70	28.17	24.72
37-2011	Janitors and Cleaners, Except Maids and Housekeeping Cleaners	1,080	11.45	8.00	13.17	10.00
37-2012	Maids and Housekeeping Cleaners	650	9.37	8.06	10.02	8.98
37-3011	Landscaping and Groundskeeping Workers	960	11.51	8.90	12.81	11.07
39-0000	Personal Care and Service Occupations	1,400	12.70	8.50	14.79	11.14
39-1021	First-Line Supervisors of Personal Service Workers	90	19.97	13.79	23.06	18.09
39-2021	Nonfarm Animal Caretakers	60	12.47	8.05	14.68	11.22
39-3091	Amusement and Recreation Attendants	150	8.65	7.99	8.98	8.53
39-4021	Funeral Attendants	30	12.67	9.83	14.09	12.63
39-4031	Morticians, Undertakers, and Funeral Directors	20	25.79	18.91	29.23	26.30
39-5012	Hairdressers, Hairstylists, and Cosmetologists	270	13.71	8.79	16.16	13.16
39-9011	Child Care Workers	NA	10.97	8.86	12.03	10.59
39-9021	Personal and Home Care Aides	120	10.03	9.19	10.46	10.29
39-9031	Fitness Trainers and Aerobics Instructors	260	14.46	10.14	16.62	13.51
39-9032	Recreation Workers	140	12.92	8.75	15.00	11.60
41-0000	Sales and Related Occupations	8,710	13.97	8.15	16.87	11.07
41-1011	First-Line Supervisors of Retail Sales Workers	1,010	19.14	13.29	22.06	17.97
41-1012	First-Line Supervisors of Non-Retail Sales Workers	50	40.88	23.19	49.73	30.29
41-2011	Cashiers	2,270	9.50	8.11	10.20	9.09
41-2021	Counter and Rental Clerks	340	13.69	8.70	16.18	13.02
41-2022	Parts Salespersons	170	12.56	8.92	14.38	11.89
41-2031	Retail Salespersons	3,600	11.81	8.16	13.63	9.85

CODE	OCCUPATIONAL TITLES	Empl	(\$)Mean	(\$)Entry	(\$)Exp	(\$)Median
41-3011	Advertising Sales Agents	60	20.15	11.75	24.35	16.85
41-3021	Insurance Sales Agents	110	22.38	16.24	25.45	19.03
41-3031	Securities, Commodities, and Financial Services Sales Agents	60	33.23	16.61	41.54	28.59
41-3041	Travel Agents	30	18.46	13.21	21.08	16.65
41-3099	Sales Representatives, Services, All Other	150	24.42	12.62	30.32	23.77
41-4011	Sales Reps., Wholesale and Manuf., Technical and Scientific Products	40	41.65	28.11	48.41	40.90
41-4012	Sales Reps., Wholesale and Manuf., Except Tech. and Scientific Products	530	24.46	12.13	30.63	23.09
41-9011	Demonstrators and Product Promoters	40	11.67	10.26	12.38	11.07
41-9022	Real Estate Sales Agents	170	18.56	10.75	22.46	16.13
41-9099	Sales and Related Workers, All Other	90	14.56	9.19	17.25	11.72
43-0000	Office and Administrative Support Occupations	9,780	14.86	9.84	17.38	13.80
43-1011	First-Line Supervisors of Office and Administrative Support Workers	570	23.28	16.71	26.56	22.51
43-2011	Switchboard Operators, Including Answering Service	50	12.16	9.99	13.24	12.30
43-3021	Billing and Posting Clerks	240	17.12	12.99	19.18	16.34
43-3031	Bookkeeping, Accounting, and Auditing Clerks	1,020	16.71	11.95	19.08	16.29
43-3051	Payroll and Timekeeping Clerks	60	16.38	11.16	18.99	15.41
43-3061	Procurement Clerks	40	15.01	12.15	16.44	14.44
43-3071	Tellers	370	12.62	10.48	13.69	12.27
43-4031	Court, Municipal, and License Clerks	180	15.72	12.69	17.23	15.84
43-4041	Credit Authorizers, Checkers, and Clerks	30	16.23	11.57	18.56	14.78
43-4051	Customer Service Representatives	620	13.10	9.33	14.99	12.28
43-4071	File Clerks	30	15.01	10.75	17.14	15.21
43-4081	Hotel, Motel, and Resort Desk Clerks	270	10.55	8.38	11.64	10.51
43-4111	Interviewers, Except Eligibility and Loan	160	15.75	12.76	17.24	15.06
43-4121	Library Assistants, Clerical	80	11.15	8.40	12.53	10.64
43-4131	Loan Interviewers and Clerks	150	14.15	11.43	15.50	14.02
43-4141	New Accounts Clerks	NA	15.30	13.26	16.32	15.52
43-4151	Order Clerks	100	12.47	9.57	13.92	11.69
43-4161	Human Resources Assistants, Except Payroll and Timekeeping	60	15.38	11.34	17.40	16.07
43-4171	Receptionists and Information Clerks	320	11.03	8.59	12.25	10.79
43-4199	Information and Record Clerks, All Other	20	17.82	12.07	20.69	15.68
43-5021	Couriers and Messengers	20	13.31	11.40	14.27	13.23
43-5031	Police, Fire, and Ambulance Dispatchers	70	15.63	12.08	17.40	15.53

CODE	OCCUPATIONAL TITLES	Empl	(\$)Mean	(\$)Entry	(\$)Exp	(\$)Median
		•	(- /	()	()	
43-5032	Dispatchers, Except Police, Fire, and Ambulance	90	16.41	12.14	18.54	16.51
43-5051	Postal Service Clerks	60	24.96	22.94	25.97	25.53
43-5052	Postal Service Mail Carriers	250	23.34	17.70	26.16	25.32
43-5061	Production, Planning, and Expediting Clerks	100	19.13	13.70	21.85	18.34
43-5071	Shipping, Receiving, and Traffic Clerks	260	15.44	10.85	17.74	14.64
43-5081	Stock Clerks and Order Fillers	1,060	11.20	8.14	12.72	10.77
43-5111	Weighers, Measurers, Checkers, and Samplers, Recordkeeping	80	12.39	9.92	13.62	11.79
43-6011	Executive Secretaries and Administrative Assistants	80	24.78	17.33	28.51	25.23
43-6012	Legal Secretaries	NA	19.07	13.56	21.83	18.10
43-6013	Medical Secretaries	670	14.17	11.17	15.66	13.68
43-6014	Secretaries, Except Legal, Medical, and Executive	950	14.87	10.75	16.93	14.30
43-9011	Computer Operators	20	15.95	10.63	18.61	13.42
43-9021	Data Entry Keyers	90	13.73	11.40	14.90	13.17
43-9041	Insurance Claims and Policy Processing Clerks	100	19.66	13.99	22.49	18.04
43-9051	Mail Clerks and Mail Machine Operators, Except Postal Service	20	13.11	10.45	14.44	13.26
43-9061	Office Clerks, General	1,390	12.79	8.72	14.83	12.41
43-9199	Office and Administrative Support Workers, All Other	80	15.98	12.52	17.71	15.27
<u>45-0000</u>	Farming, Fishing, and Forestry Occupations	440	17.39	12.29	19.94	17.17
45-1011	First-Line Supervisors of Farming, Fishing, and Forestry Workers	50	23.64	18.14	26.39	22.71
45-2091	Agricultural Equipment Operators	40	15.12	10.19	17.59	14.95
45-2092	Farmworkers and Laborers, Crop, Nursery, and Greenhouse	NA	10.18	8.07	11.23	9.57
47-0000	Construction and Extraction Occupations	2,830	17.89	11.59	21.04	16.58
47-1011	First-Line Supervisors of Construction Trades and Extraction Workers	190	23.36	17.96	26.07	22.05
47-2031	Carpenters	630	16.96	10.76	20.05	15.79
47-2051	Cement Masons and Concrete Finishers	60	18.28	13.05	20.89	17.24
47-2061	Construction Laborers	460	13.92	10.04	15.85	12.75
47-2071	Paving, Surfacing, and Tamping Equipment Operators	30	17.03	15.20	17.94	16.92
47-2073	Operating Engineers and Other Construction Equipment Operators	300	17.23	12.98	19.35	16.40
47-2111	Electricians	220	21.29	13.54	25.16	20.09
47-2141	Painters, Construction and Maintenance	80	15.55	12.19	17.23	15.42
47-2152	Plumbers, Pipefitters, and Steamfitters	140	22.25	14.94	25.91	21.30
47-2181	Roofers	30	14.63	9.93	16.98	14.36

CODE	OCCUPATIONAL TITLES	Empl	(\$)Mean	(\$)Entry	(\$)Exp	(\$)Median
47-2211	Sheet Metal Workers	170	23.04	16.13	26.50	23.64
47-3013	HelpersElectricians	80	12.64	9.02	14.45	11.54
47-4011	Construction and Building Inspectors	60	18.97	13.59	21.67	18.55
47-4071	Septic Tank Servicers and Sewer Pipe Cleaners	20	17.01	13.68	18.67	16.93
47-4099	Construction and Related Workers, All Other	40	16.62	12.24	18.81	17.34
47-5021	Earth Drillers, Except Oil and Gas	20	19.75	15.96	21.64	18.27
49-0000	Installation, Maintenance, and Repair Occupations	3,080	18.96	12.14	22.37	17.68
49-1011	First-Line Supervisors of Mechanics, Installers, and Repairers	250	28.72	18.86	33.65	27.17
49-2094	Electrical and Electronics Repairers, Commercial and Industrial Equipment	30	23.33	17.73	26.13	22.19
49-3021	Automotive Body and Related Repairers	70	17.94	11.86	20.97	17.13
49-3023	Automotive Service Technicians and Mechanics	310	17.12	12.54	19.41	17.23
49-3031	Bus and Truck Mechanics and Diesel Engine Specialists	100	19.09	14.16	21.55	19.37
49-3041	Farm Equipment Mechanics	70	14.00	11.87	15.07	13.53
49-3042	Mobile Heavy Equipment Mechanics, Except Engines	80	18.66	15.60	20.19	17.73
49-3053	Outdoor Power Equipment and Other Small Engine Mechanics	70	15.35	12.97	16.55	14.81
49-9021	Heating, Air Conditioning, and Refrigeration Mechanics and Installers	290	21.53	16.56	24.01	21.36
49-9031	Home Appliance Repairers	20	18.22	13.77	20.45	19.54
49-9041	Industrial Machinery Mechanics	150	21.03	16.08	23.51	19.88
49-9043	Maintenance Workers, Machinery	80	17.23	13.26	19.22	16.31
49-9062	Medical Equipment Repairers	20	18.84	14.87	20.82	17.79
49-9069	Precision Instrument and Equipment Repairers, All Other	40	21.28	18.52	22.66	21.62
49-9071	Maintenance and Repair Workers, General	810	16.48	12.47	18.49	16.37
49-9098	HelpersInstallation, Maintenance, and Repair Workers	140	10.53	9.31	11.15	10.54
49-9099	Installation, Maintenance, and Repair Workers, All Other	70	16.41	10.03	19.59	16.28
51-0000	Production Occupations	8,140	13.41	10.03	15.10	11.32
51-1011	First-Line Supervisors of Production and Operating Workers	490	25.58	18.89	28.92	22.95
51-2022	Electrical and Electronic Equipment Assemblers	50	14.24	10.46	16.13	13.47
51-2041	Structural Metal Fabricators and Fitters	20	21.30	17.80	23.05	21.14
51-2099	Assemblers and Fabricators, All Other	50	12.55	9.59	14.03	12.74
51-3011	Bakers	70	10.79	8.14	12.12	10.37
51-3021	Butchers and Meat Cutters	70	18.61	13.52	21.15	17.68
51-3022	Meat, Poultry, and Fish Cutters and Trimmers	4,550	10.94	9.98	11.42	10.75

CODE	OCCUPATIONAL TITLES	Empl	(\$)Mean	(\$)Entry	(\$)Exp	(\$)Median
		·	, ,			` '
51-3092	Food Batchmakers	90	10.71	9.10	11.51	10.52
51-4041	Machinists	90	19.49	15.43	21.52	19.58
51-4072	Molding, Coremaking, and Casting Machine Operators, Metal and Plastic	30	13.69	10.22	15.43	11.52
51-4121	Welders, Cutters, Solderers, and Brazers	NA	21.54	18.10	23.26	20.69
51-5112	Printing Press Operators	40	16.50	12.19	18.66	16.45
51-6011	Laundry and Dry-Cleaning Workers	50	10.24	8.12	11.30	9.82
51-6031	Sewing Machine Operators	NA	14.20	12.96	14.81	13.47
51-6093	Upholsterers	20	13.20	10.66	14.46	12.73
51-8031	Water and Liquid Waste Treatment Plant and System Operators	90	17.63	12.35	20.28	17.00
51-9011	Chemical Equipment Operators and Tenders	270	20.65	13.75	24.09	19.76
51-9023	Mixing and Blending Machine Setters, Operators, and Tenders	20	14.43	13.07	15.11	13.59
51-9111	Packaging and Filling Machine Operators and Tenders	180	12.01	9.67	13.18	10.90
51-9122	Painters, Transportation Equipment	40	19.72	15.61	21.77	20.06
51-9195	Molders, Shapers, and Casters, Except Metal and Plastic	50	12.88	10.03	14.31	11.62
51-9198	HelpersProduction Workers	60	11.49	8.39	13.04	11.53
<u>53-0000</u>	<u>Transportation and Material Moving Occupations</u>	4,630	14.59	9.48	17.15	13.11
53-1021	First-Line Supervisors of Helpers, Laborers, and Material Movers, Hand	60	23.71	18.51	26.30	22.21
53-1031	First-Line Supervisors of Transportation and Vehicle Operators	140	25.20	18.08	28.75	24.35
53-3022	Bus Drivers, School	580	15.74	11.89	17.66	16.43
53-3031	Driver/Sales Workers	150	13.11	8.18	15.58	10.31
53-3032	Truck Drivers, Heavy and Tractor-Trailer	1,080	18.15	12.37	21.04	17.81
53-3033	Truck Drivers, Light or Delivery Services	380	13.59	10.11	15.33	13.13
53-3041	Taxi Drivers and Chauffeurs	120	12.31	8.88	14.02	10.84
53-3099	Motor Vehicle Operators, All Other	30	16.73	9.74	20.23	11.81
53-5021	Captains, Mates, and Pilots of Water Vessels	20	33.94	21.45	40.18	31.55
53-6031	Service Station Attendants	NA	9.46	8.10	10.15	9.46
53-7021	Crane and Tower Operators	NA	20.08	14.58	22.83	20.15
53-7032	Excavating and Loading Machine and Dragline Operators	NA	21.10	18.34	22.47	20.89
53-7051	Industrial Truck and Tractor Operators	190	13.82	9.73	15.86	13.37
53-7061	Cleaners of Vehicles and Equipment	NA	12.88	9.97	14.33	11.46
53-7062	Laborers and Freight, Stock, and Material Movers, Hand	1,000	10.59	8.63	11.57	10.53
53-7064	Packers and Packagers, Hand	260	9.76	8.14	10.58	9.89
53-7081	Refuse and Recyclable Material Collectors	120	15.30	12.21	16.85	15.42

ACKNOWLEDGEMENTS

This report uses the data derived from the Occupational Employment Statistics program. The data were gathered and analyzed by Ellen Yates, Joylynn Munn, and Mark Wallner. Kim Johnstone created the layout of the publication.

We would like to express our appreciation to all of the employers who participated in the survey; without their support, this publication would not be possible.

If you need additional information about this or other publications, contact our office at:

Delaware Department of Labor
Office of Occupational & Labor Market Information
19 West Lea Blvd.
Wilmington, DE 19802
(302) 761-8069
(800) 452-1589

All publications are available online at www.delawareworks.com/oolmi.



Delaware Department of Labor
Office of Occupational & Labor Market Information
19 West Lea Boulevard
Wilmington, Delaware 19802
www.delawareworks.com/oolmi