

DELAWARE WAGES 2013



Occupational Employment Statistics



Office of Occupational & Labor Market Information
Delaware Department of Labor
John McMahon, Jr., Secretary
June 2014



TABLE OF CONTENTS

Introduction	
Statewide Wage Data	
Employment Levels and Mean Hourly Wage for Standard Occupational	
Classification Major Occupational Groups - (Figure 1)	
New Castle County Wage Data	23
Top Occupations - (Figure 2)	
Highest Paid Occupations - (Figure 3)	
Kent County Wage Data	42
Top Occupations - (Figure 4)	
Highest Paid Occupations - (Figure 5)	
Sussex County Wage Data	54
Top Occupations - (Figure 6)	
Highest Paid Occupations - (Figure 7)	
Acknowledgements Inside	e back cover

INTRODUCTION

The Occupational Employment Statistics (OES) program is a cooperative effort of the U.S. Bureau of Labor Statistics (BLS) and the Office of Occupational and Labor Market Information (OOLMI) in the Delaware Department of Labor. As outlined in more detail below, BLS developed the procedures and methodology, while OOLMI conducts the survey and tabulates the responses. A software program developed by the North Carolina State Employment Security Commission is used to produce the wage and employment estimates. This means that these estimates are not official BLS estimates, but in most cases they are identical to the official BLS estimates. When they differ, it is by miniscule amounts. We do not use the official BLS estimates because they are not provided for Sussex or New Castle Counties, only Kent County (because it is a single-county metropolitan statistical area).

The OES program has ordinarily used three years of survey data, in order to increase reliability. Beginning in 2003, data collection was done twice yearly, with half the sample surveyed in the spring and half in the fall. Wage estimates are now updated once per year, after the results from the spring survey are available. The estimates in this publication were derived from surveys conducted from the fall of 2010 through the spring of 2013. Data from years prior to 2013 were updated to expected 2013 values using national cost index factors.

The survey universe is all employers covered by the state Unemployment Insurance program, both private and public. This covers about 92 percent of the state's workers. Self-employed, some non-profit organizations, and most agricultural employees are excluded. All establishments (units) with 250 or more employees are automatically included in the survey, while those with fewer

employees are randomly sampled for inclusion in the survey. The smallest units have the lowest probability of selection. Details are provided in the table below. Only data from the fall panel of surveys in 2010 and spring panel in 2013 are included in the 2013 wage estimates, which is why they are approximately half the size of the other years, which include both spring and fall panels.

Year	Survey Universe		Survey Universe Survey Sample		Usable Response		
	Units	Employment	Units	Employment	Units	Employment	
2010	28,495	399,568	761	53,024	563	39,337	
2011	27,938	402,865	1,519	87,155	1,164	67,347	
2012	27,797	405,253	1,529	100,868	1,162	75,673	
2013	28,213	413,409	746	36,522	559	27,445	

Response rates averaged 75 percent over the four years of the survey. Non-responding units have data imputed to them by means of a hot-deck "nearest neighbor" technique. This method finds the responding establishment (donor) which most closely resembles the non-responding establishment, based on industry, size class, and area. The donor's data are then imputed to the non-responding unit. Donors are used only once.

Occupations are classified using the Standard Occupational Classification (SOC) system, which consists of 23 major groups, 97 minor groups, 461 broad occupations, and 840 detailed occupations. Estimates at the major group and detailed occupation levels are included in this publication. More information regarding the SOC system and occupational definitions can be found on the BLS website, http://www.bls.gov/soc.

Employers are not asked to supply exact wage rates for their employees. They are requested to indicate how many of their workers within each occupation are earning wages within each of the 12 ranges listed below. Conversion between hourly and annual wages is based on a 40 hour week, 52 week year (2,080 hours per year). Some occupations, for instance teachers, typically work a different schedule. Only annual wages are reported for these occupations. In the wage tables, these are printed in **bold** type. The table below shows the wage ranges used in the 2013 survey.

Range	Hourly Wage	Annual Wage
A	Under \$9.25	Under \$19,240
В	\$9.25 to \$11.49	\$19,240 to \$23,919
С	\$11.50 to \$14.49	\$23,920 to \$30,159
D	\$14.50 to \$18.24	\$30,160 to \$37,959
Е	\$18.25 to \$22.74	\$37,960 to \$47,319
F	\$22.75 to \$28.74	\$47,320 to \$59,799
G	\$28.75 to \$35.99	\$59,800 to \$74,879
Н	\$36.00 to \$45.24	\$74,880 to \$94,119
I	\$45.25 to \$56.99	\$94,120 to \$118,559
J	\$57.00 to \$71.49	\$118,560 to \$148,719
K	\$71.50 to \$89.99	\$148,720 to \$187,199
L	\$90.00 and over	\$187,200 and over

Wages include base rate, cost-of-living allowances, hazardous duty pay, incentive pay (including commissions, piece rates, and production bonuses), tips, longevity pay, on-call pay, and portal-to-portal pay. Not included are back pay, overtime pay, severance pay, shift differentials, premium pay for holidays or weekends, meal and lodging

allowances, uniform allowances, non-production bonuses, profit sharing distributions, or stock bonuses.

Although a wide variety of statistics are estimated from the raw data, we publish only five: the employment level (EMPL) for all employers in the area (state or county), including those not in the survey; the mean (average) wage (MEAN); the median wage (MEDIAN), which half the workers in an occupation make less than, and the other half more than; and entry-level (ENTRY) and experienced (EXP) wage rates. NA in the employment field means that the employment estimate does not meet publishability standards, but the wage estimates do. N/A in one of the wage fields signifies that a large portion of the responses are in the highest, unbounded wage category and a valid wage estimate is not possible. When all the wage estimates for an occupation do not meet standards, no estimates for the occupation are published.

To determine entry and experienced wage rates, an occupation's wage distribution is divided into thirds. The mean of the lowest third is the entry-level wage rate. The mean of the highest two-thirds is the experienced wage rate. It is important to note that employers are not requested to supply information on their workers' amount of experience.



Standard Occupational Classification Major Groups Employment Levels and Mean Wage

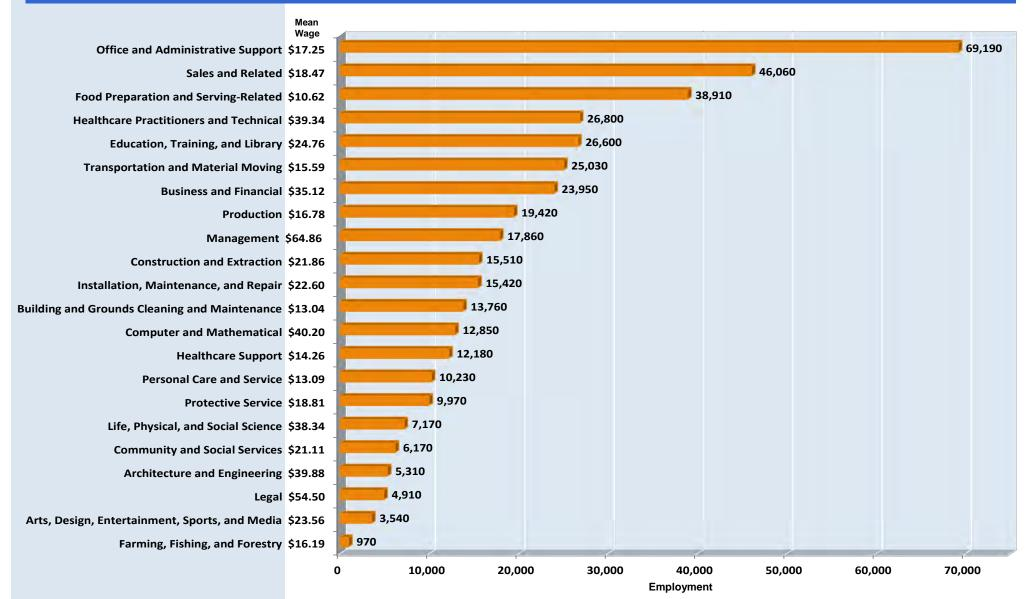


Figure 1 - Employment distribution and mean hourly wage for Standard Occupational Classification (SOC) major occupational groups

CODE	OCCUPATIONAL TITLES	Empl	(\$)Mean	(\$)Entry	(\$) Exp	(\$)Median
00-0000	Total all occupations	412,140	23.68	10.07	30.49	17.94
11-0000	Management Occupations	17,860	64.86	36.12	79.23	57.26
11-1011	Chief Executives	420	121.53	N/A	N/A	90.33
11-1021	General and Operations Managers	4,150	68.24	39.01	82.85	57.70
11-2011	Advertising and Promotions Managers	70	72.28	51.68	82.58	69.78
11-2021	Marketing Managers	1,000	69.13	42.57	82.41	65.37
11-2022	Sales Managers	790	79.61	45.42	96.70	74.72
11-2031	Public Relations and Fundraising Managers	170	69.88	45.73	81.96	67.88
11-3011	Administrative Services Managers	550	49.94	36.57	56.63	47.97
11-3021	Computer and Information Systems Managers	1,180	72.23	50.59	83.05	69.32
11-3031	Financial Managers	2,170	71.48	45.84	84.30	64.85
11-3051	Industrial Production Managers	350	60.27	39.70	70.55	51.78
11-3061	Purchasing Managers	100	60.84	45.63	68.44	61.59
11-3071	Transportation, Storage, and Distribution Managers	310	54.28	34.70	64.07	53.44
11-3111	Compensation and Benefits Managers	60	61.59	41.77	71.49	60.81
11-3121	Human Resources Managers	290	65.43	41.68	77.30	58.87
11-3131	Training and Development Managers	100	62.45	41.05	73.15	57.95
11-9021	Construction Managers	500	50.34	34.62	58.19	48.47
11-9031	Education Administrators, Preschool and Childcare Center/Program	160	22.47	15.81	25.80	19.65
11-9032	Education Administrators, Elementary and Secondary School	730	108,178	93,572	115,482	110,350
11-9033	Education Administrators, Postsecondary	390	66.42	37.15	81.06	55.73
11-9039	Education Administrators, All Other	80	50.18	25.92	62.31	40.34
11-9041	Architectural and Engineering Managers	320	69.78	52.81	78.27	67.29
11-9051	Food Service Managers	310	31.64	24.19	35.36	28.70
11-9061	Funeral Service Managers	20	49.73	26.50	61.35	35.76
11-9071	Gaming Managers	20	40.27	24.11	48.36	40.93
11-9081	Lodging Managers	60	35.64	23.60	41.66	34.70
11-9111	Medical and Health Services Managers	710	55.12	37.70	63.82	48.49
11-9121	Natural Sciences Managers	650	91.06	61.13	106.03	84.68
11-9131	Postmasters and Mail Superintendents	40	35.71	29.48	38.82	36.95
11-9141	Property, Real Estate, and Community Association Managers	420	33.48	19.93	40.25	31.26
11-9151	Social and Community Service Managers	680	31.65	24.86	35.04	30.22
11-9199	Managers, All Other	930	68.88	38.81	83.91	63.71

CODE	OCCUPATIONAL TITLES	Empl	(\$)Mean	(\$)Entry	(\$)Exp	(\$)Median
<u>13-0000</u>	Business and Financial Operations Occupations	23,950	35.12	21.22	42.06	32.05
13-1022	Wholesale and Retail Buyers, Except Farm Products	160	25.59	16.71	30.03	24.84
13-1023	Purchasing Agents, Except Wholesale, Retail, and Farm Products	730	32.46	21.38	38.00	31.37
13-1031	Claims Adjusters, Examiners, and Investigators	700	30.40	21.61	34.80	29.90
13-1041	Compliance Officers	1,090	38.92	22.83	46.97	35.18
13-1051	Cost Estimators	1,070	31.81	20.27	37.58	31.75
13-1071	Human Resources Specialists	1,450	31.47	20.67	36.88	28.44
13-1075	Labor Relations Specialists	340	26.89	14.39	33.14	28.80
13-1081	Logisticians	NA	40.02	28.34	45.86	37.12
13-1111	Management Analysts	1,960	39.96	23.67	48.10	35.45
13-1121	Meeting, Convention, and Event Planners	190	23.05	15.63	26.76	22.61
13-1131	Fundraisers	310	27.93	17.92	32.94	26.15
13-1141	Compensation, Benefits, and Job Analysis Specialists	210	32.52	19.78	38.89	28.45
13-1151	Training and Development Specialists	890	33.33	21.77	39.11	32.62
13-1161	Market Research Analysts and Marketing Specialists	1,820	37.72	24.30	44.43	34.27
13-1199	Business Operations Specialists, All Other	1,130	31.12	21.50	35.93	30.42
13-2011	Accountants and Auditors	4,420	35.46	22.89	41.74	32.91
13-2021	Appraisers and Assessors of Real Estate	140	21.41	14.22	25.00	21.25
13-2031	Budget Analysts	140	32.68	23.90	37.07	32.12
13-2041	Credit Analysts	1,290	29.31	17.61	35.16	22.76
13-2051	Financial Analysts	2,230	41.99	25.37	50.29	39.90
13-2052	Personal Financial Advisors	960	43.20	20.55	54.53	35.01
13-2053	Insurance Underwriters	300	30.96	19.93	36.48	27.61
13-2061	Financial Examiners	220	40.62	27.26	47.30	35.09
13-2071	Credit Counselors	90	18.97	15.57	20.67	18.05
13-2072	Loan Officers	910	33.00	18.49	40.26	28.83
13-2081	Tax Examiners and Collectors, and Revenue Agents	120	30.30	20.15	35.38	28.39
13-2099	Financial Specialists, All Other	830	34.45	22.13	40.61	33.37
<u>15-0000</u>	Computer and Mathematical Occupations	12,850	40.20	25.13	47.73	38.63
15-1111	Computer and Information Research Scientists	100	39.23	29.15	44.27	39.16
15-1121	Computer Systems Analysts	2,750	40.86	27.50	47.54	40.34
15-1122	Information Security Analysts	320	50.43	37.11	57.08	51.58
15-1131	Computer Programmers	1,310	40.27	29.04	45.89	36.29
15-1132	Software Developers, Applications	2,510	49.08	34.29	56.47	47.48

CODE	OCCUPATIONAL TITLES	Empl	(\$)Mean	(\$)Entry	(\$)Exp	(\$)Median
15-1133	Software Developers, Systems Software	680	49.32	38.03	54.97	47.93
15-1134	Web Developers	280	35.22	23.23	41.22	33.52
15-1141	Database Administrators	420	42.46	27.96	49.72	42.00
15-1142	Network and Computer Systems Administrators	1,040	33.37	23.18	38.47	31.57
15-1143	Computer Network Architects	580	46.83	33.23	53.62	44.84
15-1151	Computer User Support Specialists	1,520	26.22	17.50	30.58	24.75
15-1152	Computer Network Support Specialists	550	27.64	18.86	32.03	25.11
15-1199	Computer Occupations, All Other	200	36.68	27.95	41.05	36.15
15-2011	Actuaries	70	47.48	28.86	56.79	43.54
15-2031	Operations Research Analysts	410	35.59	22.43	42.17	32.39
15-2041	Statisticians	110	45.51	23.57	56.48	43.44
<u>17-0000</u>	Architecture and Engineering Occupations	5,310	39.88	23.37	48.13	36.63
17-1011	Architects, Except Landscape and Naval	140	36.32	25.22	41.87	37.43
17-1022	Surveyors	90	33.17	24.25	37.63	30.94
17-2041	Chemical Engineers	660	59.96	38.81	70.54	61.47
17-2051	Civil Engineers	710	39.37	28.89	44.61	36.26
17-2061	Computer Hardware Engineers	NA	43.45	33.75	48.31	41.36
17-2071	Electrical Engineers	420	44.48	33.17	50.13	43.44
17-2072	Electronics Engineers, Except Computer	50	44.54	33.37	50.13	44.09
17-2081	Environmental Engineers	150	37.29	28.25	41.81	33.89
17-2112	Industrial Engineers	560	44.35	30.18	51.43	42.76
17-2131	Materials Engineers	50	39.14	30.08	43.66	38.65
17-2141	Mechanical Engineers	730	47.61	35.06	53.88	45.64
17-2199	Engineers, All Other	NA	47.32	37.83	52.06	49.91
17-3011	Architectural and Civil Drafters	230	23.10	15.38	26.97	22.76
17-3012	Electrical and Electronics Drafters	110	27.43	17.63	32.32	26.78
17-3013	Mechanical Drafters	250	29.41	18.69	34.77	29.02
17-3022	Civil Engineering Technicians	360	20.76	15.00	23.64	20.18
17-3023	Electrical and Electronics Engineering Technicians	110	27.22	19.13	31.26	28.42
17-3025	Environmental Engineering Technicians	30	23.12	17.26	26.05	21.97
17-3026	Industrial Engineering Technicians	NA	28.85	22.66	31.95	29.13
17-3027	Mechanical Engineering Technicians	40	27.80	24.99	29.20	27.67
17-3029	Engineering Technicians, Except Drafters, All Other	20	31.59	25.06	34.86	30.82
17-3031	Surveying and Mapping Technicians	140	19.85	15.07	22.24	19.69

CODE	OCCUPATIONAL TITLES	Empl	(\$)Mean	(\$)Entry	(\$)Exp	(\$)Median
<u>19-0000</u>	Life, Physical, and Social Science Occupations	7,170	38.34	23.70	45.66	35.40
19-1013	Soil and Plant Scientists	70	28.30	17.64	33.63	26.86
19-1021	Biochemists and Biophysicists	220	42.79	27.37	50.50	42.17
19-1022	Microbiologists	NA	27.05	20.36	30.39	23.22
19-1029	Biological Scientists, All Other	20	40.20	33.93	43.33	37.64
19-1031	Conservation Scientists	50	25.47	17.00	29.70	24.43
19-1041	Epidemiologists	10	38.41	28.81	43.21	35.25
19-1042	Medical Scientists, Except Epidemiologists	550	47.59	31.09	55.84	48.14
19-2021	Atmospheric and Space Scientists	NA	27.07	24.90	28.16	26.61
19-2031	Chemists	3,460	44.64	30.88	51.51	42.72
19-2032	Materials Scientists	100	37.13	18.60	46.40	35.53
19-2041	Environmental Scientists and Specialists, Including Health	310	27.33	19.50	31.25	25.60
19-2042	Geoscientists, Except Hydrologists and Geographers	80	36.34	28.88	40.06	35.28
19-2043	Hydrologists	NA	38.14	30.86	41.78	39.97
19-3011	Economists	30	34.15	25.80	38.32	32.45
19-3022	Survey Researchers	70	24.95	16.28	29.29	25.35
19-3031	Clinical, Counseling, and School Psychologists	330	33.55	20.14	40.25	34.26
19-3051	Urban and Regional Planners	210	32.40	23.90	36.65	29.68
19-3091	Anthropologists and Archeologists	10	28.86	16.90	34.85	22.45
19-3099	Social Scientists and Related Workers, All Other	30	33.13	22.98	38.20	32.38
19-4011	Agricultural and Food Science Technicians	20	19.76	15.27	22.01	18.12
19-4021	Biological Technicians	200	20.85	15.19	23.68	19.73
19-4031	Chemical Technicians	810	29.32	22.40	32.78	31.26
19-4091	Environmental Science and Protection Technicians, Including Health	190	16.79	12.35	19.01	16.70
19-4092	Forensic Science Technicians	30	25.07	16.65	29.28	26.09
19-4099	Life, Physical, and Social Science Technicians, All Other	50	24.15	17.47	27.49	24.12
<u>21-0000</u>	Community and Social Services Occupations	6,170	21.11	14.19	24.58	19.94
21-1011	Substance Abuse and Behavioral Disorder Counselors	190	19.73	15.25	21.98	18.31
21-1012	Educational, Guidance, School, and Vocational Counselors	930	28.85	19.84	33.36	28.90
21-1013	Marriage and Family Therapists	240	24.73	22.41	25.88	24.89
21-1014	Mental Health Counselors	500	18.05	12.75	20.70	17.00
21-1015	Rehabilitation Counselors	NA	16.51	13.43	18.05	16.21
21-1019	Counselors, All Other	20	16.75	13.62	18.32	16.85
21-1021	Child, Family, and School Social Workers	950	19.39	14.56	21.81	18.38

CODE	OCCUPATIONAL TITLES	Empl	(\$)Mean	(\$)Entry	(\$)Exp	(\$)Median
21-1022	Healthcare Social Workers	550	23.88	18.33	26.66	23.21
21-1023	Mental Health and Substance Abuse Social Workers	340	23.20	18.56	25.52	22.86
21-1029	Social Workers, All Other	90	29.71	21.42	33.85	30.02
21-1091	Health Educators	140	31.04	22.11	35.51	31.33
21-1093	Social and Human Service Assistants	550	13.99	10.75	15.61	13.54
21-1094	Community Health Workers	240	15.80	11.67	17.87	15.31
21-1099	Community and Social Service Specialists, All Other	330	17.74	11.36	20.93	17.17
21-2011	Clergy	60	27.56	18.68	32.01	25.90
<u>23-0000</u>	Legal Occupations	4,910	54.50	22.90	70.31	44.89
23-1011	Lawyers	2,810	73.31	42.26	88.84	65.84
23-1021	Administrative Law Judges, Adjudicators, and Hearing Officers	70	31.43	18.27	38.00	22.87
23-1023	Judges, Magistrate Judges, and Magistrates	120	64.94	38.38	78.22	40.64
23-2011	Paralegals and Legal Assistants	1,320	25.89	18.90	29.38	23.80
23-2091	Court Reporters	50	26.75	14.95	32.65	32.46
23-2093	Title Examiners, Abstractors, and Searchers	NA	19.91	15.10	22.31	18.21
23-2099	Legal Support Workers, All Other	350	34.87	21.14	41.73	28.58
<u>25-0000</u>	Education, Training, and Library Occupations	26,600	24.76	12.69	30.80	23.68
25-1011	Business Teachers, Postsecondary	350	83,213	45,366	102,137	73,951
25-1021	Computer Science Teachers, Postsecondary	110	83,964	58,514	96,689	75,579
25-1022	Mathematical Science Teachers, Postsecondary	180	72,032	55,554	80,270	68,976
25-1052	Chemistry Teachers, Postsecondary	70	74,395	49,826	86,680	69,524
25-1066	Psychology Teachers, Postsecondary	50	76,814	43,880	93,280	70,833
25-1071	Health Specialties Teachers, Postsecondary	220	86,345	56,224	101,406	71,555
25-1072	Nursing Instructors and Teachers, Postsecondary	260	76,433	60,995	84,153	74,660
25-1081	Education Teachers, Postsecondary	210	68,603	38,400	83,705	67,331
25-1111	Criminal Justice and Law Enforcement Teachers, Postsecondary	50	72,853	65,465	76,546	71,342
25-1113	Social Work Teachers, Postsecondary	110	72,625	57,206	80,334	71,107
25-1121	Art, Drama, and Music Teachers, Postsecondary	200	61,032	36,792	73,152	56,480
25-1123	English Language and Literature Teachers, Postsecondary	250	63,913	52,548	69,596	66,109
25-1194	Vocational Education Teachers, Postsecondary	160	26.00	17.09	30.46	25.53
25-1199	Postsecondary Teachers, All Other	90	59,560	39,079	69,800	61,526
25-2011	Preschool Teachers, Except Special Education	2,010	11.57	8.83	12.94	10.84
25-2012	Kindergarten Teachers, Except Special Education	550	58,051	42,312	65,920	57,298

				(4) =	<i>(</i> 4) =	
CODE	OCCUPATIONAL TITLES	Empl	(\$)Mean	(\$)Entry	(\$)Exp	(\$)Median
25-2021	Elementary School Teachers, Except Special Education	4,590	58,005	42,214	65,901	56,426
25-2022	Middle School Teachers, Except Special and Career/Technical Education	2,120	56,586	42,100	63,829	55,480
25-2031	Secondary School Teachers, Except Special and Career/Technical Education	2,810	58,790	43,679	66,345	58,168
25-2052	Special Education Teachers, Kindergarten and Elementary School	1,410	62,718	47,156	70,499	61,493
25-2053	Special Education Teachers, Middle School	100	61,240	48,394	67,663	58,300
25-2054	Special Education Teachers, Secondary School	250	62,306	47,592	69,664	61,353
25-2059	Special Education Teachers, All Other	110	66,354	51,078	73,992	63,339
25-3011	Adult Basic and Secondary Education and Literacy Teachers and Instructors	300	27.79	17.38	32.99	31.11
25-3021	Self-Enrichment Education Teachers	460	20.50	9.00	26.26	17.96
25-3098	Substitute Teachers	NA	13.07	10.79	14.21	13.18
25-3099	Teachers and Instructors, All Other	670	44,138	20,998	55,709	36,565
25-4012	Curators	60	26.01	17.75	30.14	24.57
25-4013	Museum Technicians and Conservators	80	18.87	13.54	21.54	14.24
25-4021	Librarians	500	30.95	21.62	35.61	30.05
25-4031	Library Technicians	220	18.49	12.20	21.63	17.79
25-9011	Audio-Visual and Multimedia Collections Specialists	70	19.11	12.64	22.34	18.05
25-9031	Instructional Coordinators	700	32.78	21.84	38.25	33.37
25-9041	Teacher Assistants	3,470	29,707	18,796	35,163	29,534
25-9099	Education, Training, and Library Workers, All Other	140	17.99	10.79	21.59	15.56
<u>27-0000</u>	Arts, Design, Entertainment, Sports, and Media Occupations	3,540	23.56	11.67	29.51	20.72
27-1011	Art Directors	60	35.75	27.43	39.91	35.41
27-1014	Multimedia Artists and Animators	20	40.50	30.90	45.30	41.55
27-1021	Commercial and Industrial Designers	30	29.48	19.50	34.47	29.18
27-1023	Floral Designers	170	12.78	8.84	14.76	12.91
27-1024	Graphic Designers	400	21.99	14.27	25.85	21.56
27-1026	Merchandise Displayers and Window Trimmers	370	13.82	9.46	16.00	13.24
27-2012	Producers and Directors	110	29.28	19.78	34.02	29.01
27-2022	Coaches and Scouts	470	35,715	19,726	43,709	28,888
27-2023	Umpires, Referees, and Other Sports Officials	140	31,802	17,468	38,969	23,115
27-2042	Musicians and Singers	90	25.42	23.17	26.54	26.44
27-3031	Public Relations Specialists	490	31.50	19.96	37.28	27.97
27-3041	Editors	200	29.59	19.15	34.81	29.04
27-3042	Technical Writers	140	33.97	19.88	41.02	31.96
27-3043	Writers and Authors	90	31.22	16.58	38.55	27.32

CODE	OCCUPATIONAL TITLES	Empl	(\$)Mean	(\$)Entry	(\$)Exp	(\$)Median
27-3091	Interpreters and Translators	20	21.50	17.50	23.50	21.97
27-3099	Media and Communication Workers, All Other	NA	19.91	10.33	24.70	14.35
27-4011	Audio and Video Equipment Technicians	70	23.47	15.53	27.44	21.73
27-4021	Photographers	140	19.44	9.09	24.61	17.07
27-4031	Camera Operators, Television, Video, and Motion Picture	10	24.14	21.20	25.60	24.40
27-4032	Film and Video Editors	20	19.69	16.61	21.24	17.91
27-4099	Media and Communication Equipment Workers, All Other	10	32.04	24.97	35.57	31.41
<u>29-0000</u>	Healthcare Practitioners and Technical Occupations	26,800	39.34	19.97	49.02	32.71
29-1011	Chiropractors	80	43.91	25.22	53.25	41.39
29-1021	Dentists, General	270	109.09	76.37	N/A	90.05
29-1031	Dietitians and Nutritionists	130	28.13	21.45	31.47	28.38
29-1041	Optometrists	150	48.23	35.69	54.50	44.07
29-1051	Pharmacists	790	56.73	46.55	61.82	58.71
29-1061	Anesthesiologists	110	110.32	78.36	N/A	90.07
29-1062	Family and General Practitioners	470	72.82	54.58	81.94	70.24
29-1063	Internists, General	120	94.20	54.64	113.99	90.00
29-1064	Obstetricians and Gynecologists	100	115.01	92.18	N/A	90.07
29-1065	Pediatricians, General	200	75.40	47.46	89.36	70.21
29-1066	Psychiatrists	80	86.84	31.35	114.59	90.01
29-1069	Physicians and Surgeons, All Other	1,630	94.53	41.88	120.85	90.03
29-1071	Physician Assistants	420	50.09	40.13	55.07	48.49
29-1081	Podiatrists	40	76.70	48.16	90.97	69.02
29-1122	Occupational Therapists	280	36.96	28.61	41.14	35.64
29-1123	Physical Therapists	580	39.35	29.70	44.17	37.54
29-1125	Recreational Therapists	80	19.68	16.38	21.33	18.25
29-1126	Respiratory Therapists	430	31.50	24.43	35.04	30.23
29-1127	Speech-Language Pathologists	540	35.82	25.10	41.18	34.87
29-1128	Exercise Physiologists	20	25.16	19.14	28.17	22.17
29-1131	Veterinarians	230	52.71	33.55	62.30	47.94
29-1141	Registered Nurses	9,740	33.97	27.17	37.37	33.79
29-1161	Nurse Midwives	40	31.16	21.65	35.91	28.52
29-1171	Nurse Practitioners	520	45.20	38.49	48.56	44.28
29-1181	Audiologists	80	41.89	35.86	44.90	41.96
29-1199	Health Diagnosing and Treating Practitioners, All Other	NA	34.52	29.90	36.84	33.17

CODE	OCCUPATIONAL TITLES	Empl	(\$)Mean	(\$)Entry	(\$)Exp	(\$)Median
29-2011	Medical and Clinical Laboratory Technologists	390	30.31	24.59	33.17	30.87
29-2012	Medical and Clinical Laboratory Technicians	270	20.18	15.01	22.77	18.97
29-2021	Dental Hygienists	660	35.28	29.45	38.19	35.97
29-2031	Cardiovascular Technologists and Technicians	290	26.34	16.98	31.02	26.03
29-2032	Diagnostic Medical Sonographers	130	32.41	27.51	34.87	32.35
29-2033	Nuclear Medicine Technologists	80	35.26	29.52	38.13	35.08
29-2034	Radiologic Technologists	480	28.88	22.72	31.96	28.31
29-2035	Magnetic Resonance Imaging Technologists	310	33.76	28.89	36.19	33.81
29-2041	Emergency Medical Technicians and Paramedics	1,170	17.62	12.50	20.18	16.09
29-2051	Dietetic Technicians	110	14.21	11.13	15.75	13.86
29-2052	Pharmacy Technicians	890	14.35	10.04	16.51	13.08
29-2055	Surgical Technologists	280	20.54	16.73	22.44	20.51
29-2056	Veterinary Technologists and Technicians	330	17.72	12.90	20.13	15.84
29-2057	Ophthalmic Medical Technicians	370	17.52	13.24	19.66	17.42
29-2061	Licensed Practical and Licensed Vocational Nurses	1,930	22.97	18.50	25.20	22.90
29-2071	Medical Records and Health Information Technicians	470	18.15	12.92	20.77	17.94
29-2081	Opticians, Dispensing	290	17.61	11.70	20.56	17.26
29-2091	Orthotists and Prosthetists	10	36.10	22.36	42.97	33.86
29-2092	Hearing Aid Specialists	NA	36.84	29.63	40.44	39.59
29-2099	Health Technologists and Technicians, All Other	190	19.54	14.01	22.31	17.60
29-9011	Occupational Health and Safety Specialists	320	33.51	21.29	39.61	32.73
29-9012	Occupational Health and Safety Technicians	20	26.66	17.92	31.03	29.03
29-9091	Athletic Trainers	90	40,415	29,877	45,683	40,294
29-9092	Genetic Counselors	10	30.79	26.82	32.77	31.46
29-9099	Healthcare Practitioners and Technical Workers, All Other	40	30.59	15.98	37.90	24.86
31-0000	Healthcare Support Occupations	12,180	14.26	10.69	16.04	13.44
31-1011	Home Health Aides	2,390	11.61	9.88	12.47	11.27
31-1014	Nursing Assistants	5,250	13.28	11.03	14.41	13.25
31-1015	Orderlies	220	13.00	12.17	13.41	13.25
31-2011	Occupational Therapy Assistants	80	30.18	22.27	34.14	29.63
31-2021	Physical Therapist Assistants	180	27.18	20.52	30.52	26.10
31-2022	Physical Therapist Aides	300	12.02	9.06	13.50	11.77
31-9011	Massage Therapists	100	24.17	14.86	28.83	21.91
31-9091	Dental Assistants	790	17.19	12.86	19.36	17.35

CODE	OCCUPATIONAL TITLES	Empl	(\$)Mean	(\$)Entry	(\$)Exp	(\$)Median
31-9092	Medical Assistants	1,850	15.63	12.12	17.39	15.51
31-9093	Medical Equipment Preparers	160	16.80	13.38	18.52	16.70
31-9094	Medical Transcriptionists	120	18.46	15.34	20.02	18.21
31-9095	Pharmacy Aides	NA	10.25	9.36	10.69	10.32
31-9096	Veterinary Assistants and Laboratory Animal Caretakers	190	14.11	9.60	16.37	12.72
31-9097	Phlebotomists	430	18.33	15.16	19.91	17.62
33-0000	Protective Service Occupations	9,970	18.81	10.23	23.10	15.82
33-1012	First-Line Supervisors of Police and Detectives	310	44.49	35.13	49.17	43.60
33-1021	First-Line Supervisors of Fire Fighting and Prevention Workers	30	36.48	29.89	39.78	36.31
33-1099	First-Line Supervisors of Protective Service Workers, All Other	320	21.89	14.39	25.64	20.82
33-2011	Firefighters	310	21.68	15.29	24.87	21.88
33-2021	Fire Inspectors and Investigators	110	22.38	15.19	25.97	22.80
33-3021	Detectives and Criminal Investigators	80	47.46	28.34	57.01	51.75
33-3041	Parking Enforcement Workers	30	17.02	14.46	18.30	16.85
33-3051	Police and Sheriff's Patrol Officers	1,690	31.05	22.67	35.24	31.01
33-9021	Private Detectives and Investigators	40	25.37	19.00	28.56	24.87
33-9031	Gaming Surveillance Officers and Gaming Investigators	80	14.80	11.39	16.50	14.32
33-9032	Security Guards	3,770	11.82	8.89	13.29	11.10
33-9091	Crossing Guards	370	15.25	11.22	17.26	15.14
33-9092	Lifeguards, Ski Patrol, and Other Recreational Protective Service Workers	340	11.12	8.03	12.67	11.10
33-9099	Protective Service Workers, All Other	340	15.40	9.87	18.17	14.63
<u>35-0000</u>	Food Preparation and Serving-Related Occupations	38,910	10.62	8.07	11.90	9.32
35-1011	Chefs and Head Cooks	250	25.79	18.75	29.30	25.61
35-1012	First-Line Supervisors of Food Preparation and Serving Workers	2,850	17.59	11.72	20.52	16.96
35-2011	Cooks, Fast Food	NA	8.97	8.04	9.44	8.87
35-2012	Cooks, Institution and Cafeteria	2,470	13.97	11.63	15.13	13.86
35-2014	Cooks, Restaurant	3,680	11.77	9.38	12.96	11.39
35-2015	Cooks, Short Order	270	10.90	8.94	11.89	10.88
35-2019	Cooks, All Other	10	15.22	13.13	16.26	14.46
35-2021	Food Preparation Workers	1,870	9.81	8.08	10.67	9.33
35-3011	Bartenders	1,730	9.96	8.08	10.91	9.22
35-3021	Combined Food Preparation and Serving Workers, Including Fast Food	11,200	8.77	8.06	9.13	8.60
35-3022	Counter Attendants, Cafeteria, Food Concession, and Coffee Shop	940	9.52	8.06	10.25	9.14

CODE	OCCUPATIONAL TITLES	Empl	(\$)Mean	(\$)Entry	(\$)Exp	(\$)Median
35-3031	Waiters and Waitresses	7,710	10.30	8.07	11.41	9.53
35-3041	Food Servers, Nonrestaurant	670	10.48	8.02	11.71	9.83
35-9011	Dining Room and Cafeteria Attendants and Bartender Helpers	960	8.40	8.08	8.56	8.55
35-9021	Dishwashers	1,950	9.05	8.08	9.53	8.93
35-9031	Hosts and Hostesses, Restaurant, Lounge, and Coffee Shop	1,820	8.66	8.07	8.96	8.68
35-9099	Food Preparation and Serving Related Workers, All Other	150	12.86	9.23	14.68	11.54
37-0000	Building and Grounds Cleaning and Maintenance Occupations	13,760	13.04	8.44	15.34	11.74
37-1011	First-Line Supervisors of Housekeeping and Janitorial Workers	570	20.87	14.08	24.26	20.50
37-1012	First-Line Supervisors of Landscaping and Groundskeeping Workers	300	25.97	18.37	29.78	25.75
37-2011	Janitors and Cleaners, Except Maids and Housekeeping Cleaners	6,770	13.10	8.40	15.44	12.60
37-2012	Maids and Housekeeping Cleaners	2,680	9.99	8.06	10.96	9.34
37-2019	Building Cleaning Workers, All Other	80	23.59	12.30	29.23	19.08
37-2021	Pest Control Workers	200	18.84	14.45	21.04	17.91
37-3011	Landscaping and Groundskeeping Workers	3,100	12.11	9.23	13.55	11.30
37-3012	Pesticide Handlers, Sprayers, and Applicators, Vegetation	20	15.02	12.98	16.04	15.18
37-3019	Grounds Maintenance Workers, All Other	20	19.54	12.36	23.13	17.54
<u>39-0000</u>	Personal Care and Service Occupations	10,230	13.09	8.09	15.58	11.01
39-1012	Slot Supervisors	60	18.05	12.72	20.71	18.41
39-1021	First-Line Supervisors of Personal Service Workers	470	20.02	12.09	23.99	20.14
39-2011	Animal Trainers	50	19.16	11.37	23.05	20.26
39-2021	Nonfarm Animal Caretakers	920	10.50	8.05	11.72	9.23
39-3012	Gaming and Sports Book Writers and Runners	90	14.26	8.65	17.06	12.84
39-3031	Ushers, Lobby Attendants, and Ticket Takers	230	9.50	8.07	10.22	8.91
39-3091	Amusement and Recreation Attendants	810	8.86	8.06	9.26	8.71
39-3093	Locker Room, Coatroom, and Dressing Room Attendants	70	8.90	8.10	9.29	8.76
39-4021	Funeral Attendants	100	12.12	8.19	14.08	10.93
39-4031	Morticians, Undertakers, and Funeral Directors	90	29.04	18.42	34.35	26.62
39-5011	Barbers	NA	13.68	9.58	15.72	13.34
39-5012	Hairdressers, Hairstylists, and Cosmetologists	1,640	17.16	9.01	21.23	14.34
39-5092	Manicurists and Pedicurists	NA	10.61	8.90	11.46	10.23
39-5093	Shampooers	230	8.25	8.06	8.35	8.47
39-5094	Skincare Specialists	30	18.58	9.97	22.88	14.38
39-6011	Baggage Porters and Bellhops	20	12.42	8.05	14.60	9.15

39-6012 Concierges NA 12.55 10.47 13.59 11.00 39-7011 Tour Guides and Escorts NA 12.94 10.70 14.06 13.15 39-9011 Childcare Workers NA 10.37 8.03 11.54 9.65 39-9031 Fitness Trainers and Aerobics Instructors 820 14.69 9.34 17.37 13.28 39-9032 Recreation Workers 800 12.18 8.78 13.87 11.38 39-9041 Rosidential Advisors 290 11.55 8.50 13.07 10.69 39-9099 Personal Care and Service Workers, All Other 90 12.35 8.15 14.44 12.24 14.000 Sales and Related Occupations 46,060 18.47 8.33 23.55 12.78 14.1012 First-Line Supervisors of Retail Sales Workers 3.920 22.11 14.32 26.00 20.27 14.1012 First-Line Supervisors of Non-Retail Sales Workers 660 43.53 26.16 52.21 39.98 14.2012 Cashiers 11.040 9.84 8.13 10.70 9.18 14.2012 Caunter and Rental Clerks 1.190 15.89 9.28 19.20 14.30 14.2014 14.20	CODE	OCCUPATIONAL TITLES	Empl	(\$)Mean	(\$)Entry	(\$)Exp	(\$)Median
39-9011 Childcare Workers NA 10.37 8.03 11.54 9.65 39-9031 Fitness Trainers and Aerobics Instructors 820 14.69 9.34 17.37 13.28 39-9032 Recreation Workers 800 12.18 8.78 13.87 11.38 39-9041 Residential Advisors 290 11.55 8.50 13.07 10.69 39-9099 Personal Care and Service Workers, All Other 90 12.35 8.15 14.44 12.24 41-000 Sales and Related Occupations 46.060 18.47 8.33 23.55 12.78 41-011 First-Line Supervisors of Retail Sales Workers 3.920 22.11 14.32 26.00 20.27 41-1011 First-Line Supervisors of Non-Retail Sales Workers 660 43.53 26.16 52.21 39.88 41-2012 Gaming Change Persons and Booth Cashiers 11.040 9.84 8.13 10.70 9.18 41-2021 Counter and Rental Clerks 1,180 15.85 10.41 18.57	39-6012	Concierges	NA	12.55	10.47	13.59	11.00
39-9031 Fitness Trainers and Aerobics Instructors 820 14.69 9.34 17.37 13.28 39-9032 Recreation Workers 800 12.18 8.78 13.87 11.38 39-9041 Residential Advisors 290 11.55 8.50 13.07 10.69 39-9099 Personal Care and Service Workers, All Other 90 12.35 8.15 14.44 12.24 41-000 Sales and Related Occupations 46.060 18.47 8.33 23.55 12.78 41-1011 First-Line Supervisors of Retail Sales Workers 3.920 22.11 14.32 26.00 20.27 41-1012 First-Line Supervisors of Non-Retail Sales Workers 3.920 22.11 14.32 26.00 20.27 41-2012 Cashiers 11.040 9.84 8.13 10.70 9.18 41-2012 Cashiers 11.040 9.84 8.13 10.70 9.18 41-2012 Cambrid Charles 12.50 9.01 14.25 11.90 41-2012	39-7011	Tour Guides and Escorts	NA	12.94	10.70	14.06	13.15
39-9032 Recreation Workers 800 12.18 8.78 13.87 11.38 39-9041 Residential Advisors 39-9049 11.55 8.50 13.07 10.09 39-9099 Personal Care and Service Workers, All Other 90 12.35 8.15 14.44 12.24 41-000 Sales and Related Occupations 46,060 18.47 8.33 23.55 12.78 41-1011 First-Line Supervisors of Retail Sales Workers 3,920 22.11 14.32 26.00 20.27 41-1012 First-Line Supervisors of Non-Retail Sales Workers 660 43.53 26.16 52.21 39.98 41-2012 Cashiers 11,040 9.84 8.13 10.70 9.18 41-2012 Gaming Change Persons and Booth Cashiers NA 12.50 9.01 14.25 11.90 41-2021 Counter and Rental Clerks 1,190 15.89 9.28 19.20 14.30 41-2021 Paris Salespersons 820 15.85 10.41 18.57 14.80 41-2021 Retail Sales Representatives 820 15.85 10.41 14.10 <td< td=""><td>39-9011</td><td>Childcare Workers</td><td>NA</td><td>10.37</td><td>8.03</td><td>11.54</td><td>9.65</td></td<>	39-9011	Childcare Workers	NA	10.37	8.03	11.54	9.65
39-9041 Residential Advisors 290 11.55 8.50 13.07 10.69 39-9099 Personal Care and Service Workers, All Other 90 12.35 8.15 14.44 12.24 41-0010 Sales and Related Occupations 46,060 18.47 8.33 23.55 12.78 41-1011 First-Line Supervisors of Retail Sales Workers 3,920 22.11 14.32 26.00 20.27 41-2011 Cashiers 660 43.53 26.16 52.21 39.98 41-2012 Caming Change Persons and Booth Cashiers 11,040 9.84 8.13 10.70 9.18 41-2021 Caming Change Persons and Booth Cashiers NA 12.50 9.01 14.25 11.90 41-2021 Counter and Rental Clerks 1,190 15.89 9.28 19.20 14.30 41-2021 Counter and Rental Clerks 1,190 15.89 9.28 19.20 14.30 41-2021 Eactifies Sales Agents 1,190 15.89 9.28 19.20 14.30	39-9031	Fitness Trainers and Aerobics Instructors	820	14.69	9.34	17.37	13.28
39-9099 Personal Care and Service Workers, All Other 90 12.35 8.15 14.44 12.24 41-0000 Sales and Related Occupations 46,060 18.47 8.33 23.55 12.78 41-1011 First-Line Supervisors of Retail Sales Workers 3,920 22.11 14.32 26.00 20.27 41-1012 First-Line Supervisors of Non-Retail Sales Workers 660 43.53 26.16 52.21 39.98 41-2012 Cashiers 660 43.53 26.16 52.21 39.98 41-2012 Gaming Change Persons and Booth Cashiers NA 12.50 9.01 14.25 11.90 41-2021 Counter and Rental Clerks 1,190 15.89 9.28 19.20 14.30 41-2021 Counter and Rental Clerks 1,190 15.89 9.28 19.20 14.30 41-2021 Counter and Rental Clerks 1,190 15.89 9.28 19.20 14.30 41-2021 Castiers 3,180 14.25 19.20 14.30	39-9032	Recreation Workers	800	12.18	8.78	13.87	11.38
41-0000 Sales and Related Occupations 46,060 18.47 8.33 23.55 12.78 41-1011 First-Line Supervisors of Retail Sales Workers 3,920 22.11 14.32 26.00 20.27 41-1012 First-Line Supervisors of Non-Retail Sales Workers 660 43.53 26.16 52.21 39.98 41-2011 Cashiers 11,040 9.84 8.13 10.70 9.18 41-2012 Gaming Change Persons and Booth Cashiers NA 12.50 9.01 14.25 11.90 41-2021 Counter and Rental Clerks 1,190 15.89 9.28 19.20 14.30 41-2021 Parts Salespersons 820 15.85 10.41 18.57 14.80 41-2021 Retail Salespersons 16,080 12.11 8.14 14.10 10.14 41-3011 Advertising Sales Agents 310 22.40 14.14 26.53 20.77 41-3021 Insurance Sales Agents 1,360 45.90 20.62 58.54 36.25 <t< td=""><td>39-9041</td><td>Residential Advisors</td><td>290</td><td>11.55</td><td>8.50</td><td>13.07</td><td>10.69</td></t<>	39-9041	Residential Advisors	290	11.55	8.50	13.07	10.69
41-1011 First-Line Supervisors of Retail Sales Workers 3,920 22.11 14.32 26.00 20.27 41-1012 Firist-Line Supervisors of Non-Retail Sales Workers 660 43.53 26.16 52.21 39.98 41-2011 Cashiers 11,040 9.84 8.13 10.70 9.18 41-2012 Gaming Change Persons and Booth Cashiers NA 12.50 9.01 14.25 11.90 41-2021 Counter and Rental Clerks 1,190 15.89 9.28 19.20 14.30 41-2021 Parts Salespersons 820 15.85 10.41 18.57 14.80 41-2021 Retail Salespersons 16,080 12.11 8.14 14.10 10.14 41-3011 Advertising Sales Agents 310 22.40 14.14 26.53 20.77 41-3021 Insurance Sales Agents 1,150 31.89 14.74 40.46 23.12 41-3021 Insurance Sales Agents 1,360 45.90 20.62 58.54 36.25 41-3041 Travel Agents 1,360 45.90 20.62 58.54 <td>39-9099</td> <td>Personal Care and Service Workers, All Other</td> <td>90</td> <td>12.35</td> <td>8.15</td> <td>14.44</td> <td>12.24</td>	39-9099	Personal Care and Service Workers, All Other	90	12.35	8.15	14.44	12.24
41-1012 First-Line Supervisors of Non-Retail Sales Workers 660 43.53 26.16 52.21 39.98 41-2011 Cashiers 11,040 9.84 8.13 10.70 9.18 41-2012 Gaming Change Persons and Booth Cashiers NA 12.50 9.01 14.25 11.90 41-2021 Counter and Rental Clerks 1,190 15.89 9.28 19.20 14.30 41-2022 Parts Salespersons 820 15.85 10.41 18.57 14.80 41-2031 Retail Salespersons 16,080 12.11 8.14 14.10 10.14 41-3011 Advertising Sales Agents 310 22.40 14.14 26.53 20.77 41-3021 Insurance Sales Agents 1,150 31.89 14.74 40.46 23.12 41-3031 Securities, Commodities, and Financial Services Sales Agents 1,360 45.90 20.62 58.54 36.25 41-3041 Travel Agents 1,360 45.90 20.62 58.54 36.25 41-4012 Sales Reps., Wholesale and Manuf., Technical and Scientific Products 1,360			•				
41-2011 Cashiers 11,040 9.84 8.13 10.70 9.18 41-2012 Gaming Change Persons and Booth Cashiers NA 12.50 9.01 14.25 11.90 41-2021 Counter and Rental Clerks 1,190 15.89 9.28 19.20 14.30 41-2021 Parts Salespersons 820 15.85 10.41 18.57 14.80 41-2031 Retail Salespersons 16,080 12.11 8.14 14.10 10.14 41-3011 Insurance Sales Agents 310 22.40 14.14 26.53 20.77 41-3021 Insurance Sales Agents 1,150 31.89 14.74 40.46 23.12 41-3031 Securities, Commodities, and Financial Services Sales Agents 1,360 45.90 20.62 58.54 36.25 41-3041 Travel Agents 160 17.64 12.13 20.40 16.97 41-3093 Sales Reps., Wholesale and Manuf., Technical and Scientific Products 1,360 50.17 31.47 59.51 47.59 41-4011 Sales Reps., Wholesale and Manuf., Except Technical and Scientific Products							
41-2012 Gaming Change Persons and Booth Cashiers NA 12.50 9.01 14.25 11.90 41-2021 Counter and Rental Clerks 1,190 15.89 9.28 19.20 14.30 41-2022 Parts Salespersons 820 15.85 10.41 18.57 14.80 41-2031 Retail Salespersons 16,080 12.11 8.14 14.10 10.14 41-3011 Advertising Sales Agents 310 22.40 14.14 26.53 20.77 41-3021 Insurance Sales Agents 1,150 31.89 14.74 40.46 23.12 41-3031 Securities, Commodities, and Financial Services Sales Agents 1,360 45.90 20.62 58.54 36.25 41-3041 Travel Agents 160 17.64 12.13 20.40 16.97 41-4011 Sales Representatives, Services, All Other 2,350 29.45 14.24 37.06 24.96 41-9011 Sales Reps., Wholesale and Manuf., Except Technical and Scientific Products 1,360 50.17 31.47 59.51 47.59 41-9012 Real Estate Brokers		•					
41-2021 Counter and Rental Clerks 1,190 15.89 9.28 19.20 14.30 41-2022 Parts Salespersons 820 15.85 10.41 18.57 14.80 41-2031 Retail Salespersons 16,080 12.11 8.14 14.10 10.14 41-3011 Advertising Sales Agents 310 22.40 14.14 26.53 20.77 41-3021 Insurance Sales Agents 1,150 31.89 14.74 40.46 23.12 41-3031 Securities, Commodities, and Financial Services Sales Agents 1,360 45.90 20.62 58.54 36.25 41-3041 Travel Agents 160 17.64 12.13 20.40 16.97 41-3091 Sales Representatives, Services, All Other 2,350 29.45 14.24 37.06 24.96 41-4011 Sales Reps., Wholesale and Manuf., Technical and Scientific Products 1,360 50.17 31.47 59.51 47.59 41-9012 Sales Reps., Wholesale and Manuf., Except Technical and Scientific Products 3,930 28.71 17.68 34.22 25.63 41-901 Demo							
41-2022 Parts Salespersons 820 15.85 10.41 18.57 14.80 41-2031 Retail Salespersons 16,080 12.11 8.14 14.10 10.14 41-3011 Advertising Sales Agents 310 22.40 14.14 26.53 20.77 41-3021 Insurance Sales Agents 1,150 31.89 14.74 40.46 23.12 41-3031 Securities, Commodities, and Financial Services Sales Agents 1,360 45.90 20.62 58.54 36.25 41-3041 Travel Agents 160 17.64 12.13 20.40 16.97 41-3019 Sales Representatives, Services, All Other 2,350 29.45 14.24 37.06 24.96 41-4011 Sales Reps., Wholesale and Manuf., Technical and Scientific Products 1,360 50.17 31.47 59.51 47.59 41-9012 Beal Reps., Wholesale and Manuf., Except Technical and Scientific Products 3,930 28.71 17.68 34.22 25.63 41-9012 Real Estate Brokers NA 27.31 19.68 31.12 22.93 41-9021 Real Estate			NA			14.25	11.90
41-2031 Retail Salespersons 16,080 12.11 8.14 14.10 10.14 41-3011 Advertising Sales Agents 310 22.40 14.14 26.53 20.77 41-3021 Insurance Sales Agents 1,150 31.89 14.74 40.46 23.12 41-3031 Securities, Commodities, and Financial Services Sales Agents 1,360 45.90 20.62 58.54 36.25 41-3041 Travel Agents 160 17.64 12.13 20.40 16.97 41-3041 Travel Agents 160 17.64 12.13 20.40 16.97 41-3091 Sales Representatives, Services, All Other 2,350 29.45 14.24 37.06 24.96 41-4011 Sales Reps., Wholesale and Manuf., Technical and Scientific Products 1,360 50.17 31.47 59.51 47.59 41-4012 Sales Reps., Wholesale and Manuf., Except Technical and Scientific Products 3,930 28.71 17.68 34.22 25.63 41-9011 Demonstrators and Product Promoters 190 16.06 12.43 17.87 16.17 41-9021 <td< td=""><td></td><td>Counter and Rental Clerks</td><td></td><td></td><td>9.28</td><td>19.20</td><td>14.30</td></td<>		Counter and Rental Clerks			9.28	19.20	14.30
41-3011 Advertising Sales Agents 310 22.40 14.14 26.53 20.77 41-3021 Insurance Sales Agents 1,150 31.89 14.74 40.46 23.12 41-3031 Securities, Commodities, and Financial Services Sales Agents 1,360 45.90 20.62 58.54 36.25 41-3041 Travel Agents 160 17.64 12.13 20.40 16.97 41-3099 Sales Representatives, Services, All Other 2,350 29.45 14.24 37.06 24.96 41-4011 Sales Reps., Wholesale and Manuf., Technical and Scientific Products 1,360 50.17 31.47 59.51 47.59 41-4012 Sales Reps., Wholesale and Manuf., Except Technical and Scientific Products 3,930 28.71 17.68 34.22 25.63 41-9011 Demonstrators and Product Promoters 190 16.06 12.43 17.87 16.17 41-9021 Real Estate Brokers NA 27.31 19.68 31.12 22.93 41-9022 Real Estate Sales Agents 680 26.55 14.10 32.78 20.93 41-9041	41-2022	Parts Salespersons	820	15.85	10.41	18.57	14.80
41-3021 Insurance Sales Agents 1,150 31.89 14.74 40.46 23.12 41-3031 Securities, Commodities, and Financial Services Sales Agents 1,360 45.90 20.62 58.54 36.25 41-3041 Travel Agents 160 17.64 12.13 20.40 16.97 41-3099 Sales Representatives, Services, All Other 2,350 29.45 14.24 37.06 24.96 41-4011 Sales Reps., Wholesale and Manuf., Technical and Scientific Products 1,360 50.17 31.47 59.51 47.59 41-9012 Sales Reps., Wholesale and Manuf., Except Technical and Scientific Products 3,930 28.71 17.68 34.22 25.63 41-9012 Demonstrators and Product Promoters 190 16.06 12.43 17.87 16.17 41-9021 Real Estate Brokers NA 27.31 19.68 31.12 22.93 41-9021 Real Estate Sales Agents 680 26.55 14.10 32.78 20.93 41-9021 Real Estate Sales Agents NA 55.40 37.46 64.37 52.67 41-9041	41-2031	Retail Salespersons	16,080	12.11	8.14	14.10	10.14
41-3031 Securities, Commodities, and Financial Services Sales Agents 1,360 45.90 20.62 58.54 36.25 41-3041 Travel Agents 160 17.64 12.13 20.40 16.97 41-3099 Sales Representatives, Services, All Other 2,350 29.45 14.24 37.06 24.96 41-4011 Sales Reps., Wholesale and Manuf., Technical and Scientific Products 1,360 50.17 31.47 59.51 47.59 41-4012 Sales Reps., Wholesale and Manuf., Except Technical and Scientific Products 3,930 28.71 17.68 34.22 25.63 41-9011 Demonstrators and Product Promoters 190 16.06 12.43 17.87 16.17 41-9021 Real Estate Brokers NA 27.31 19.68 31.12 22.93 41-9022 Real Estate Sales Agents 680 26.55 14.10 32.78 20.93 41-9031 Sales Engineers NA 13.24 10.16 14.78 11.86 41-9041 Telemarketers NA 13.24 10.16 14.78 11.86 41-9091 Door-to-Door	41-3011	Advertising Sales Agents	310	22.40	14.14	26.53	20.77
41-3041 Travel Agents 160 17.64 12.13 20.40 16.97 41-3099 Sales Representatives, Services, All Other 2,350 29.45 14.24 37.06 24.96 41-4011 Sales Reps., Wholesale and Manuf., Technical and Scientific Products 1,360 50.17 31.47 59.51 47.59 41-4012 Sales Reps., Wholesale and Manuf., Except Technical and Scientific Products 3,930 28.71 17.68 34.22 25.63 41-9011 Demonstrators and Product Promoters 190 16.06 12.43 17.87 16.17 41-9021 Real Estate Brokers NA 27.31 19.68 31.12 22.93 41-9022 Real Estate Sales Agents 680 26.55 14.10 32.78 20.93 41-9031 Sales Engineers NA 55.40 37.46 64.37 52.67 41-9041 Telemarketers NA 13.24 10.16 14.78 11.86 41-9091 Door-to-Door Sales Workers, News/Street Vendors, and Related Workers 20 13.62 8.33 16.27 11.92 43-0000 Office an	41-3021	Insurance Sales Agents	1,150	31.89	14.74	40.46	23.12
41-3099 Sales Representatives, Services, All Other 2,350 29.45 14.24 37.06 24.96 41-4011 Sales Reps., Wholesale and Manuf., Technical and Scientific Products 1,360 50.17 31.47 59.51 47.59 41-4012 Sales Reps., Wholesale and Manuf., Except Technical and Scientific Products 3,930 28.71 17.68 34.22 25.63 41-9011 Demonstrators and Product Promoters 190 16.06 12.43 17.87 16.17 41-9021 Real Estate Brokers NA 27.31 19.68 31.12 22.93 41-9022 Real Estate Sales Agents 680 26.55 14.10 32.78 20.93 41-9031 Sales Engineers NA 55.40 37.46 64.37 52.67 41-9041 Telemarketers NA 13.24 10.16 14.78 11.86 41-9091 Door-to-Door Sales Workers, News/Street Vendors, and Related Workers 20 13.62 8.33 16.27 11.92 41-9099 Sales and Related Workers, All Other 300 18.83 9.02 23.73 15.89 43-0000 <td>41-3031</td> <td>Securities, Commodities, and Financial Services Sales Agents</td> <td>1,360</td> <td>45.90</td> <td>20.62</td> <td>58.54</td> <td>36.25</td>	41-3031	Securities, Commodities, and Financial Services Sales Agents	1,360	45.90	20.62	58.54	36.25
41-4011 Sales Reps., Wholesale and Manuf., Technical and Scientific Products 1,360 50.17 31.47 59.51 47.59 41-4012 Sales Reps., Wholesale and Manuf., Except Technical and Scientific Products 3,930 28.71 17.68 34.22 25.63 41-9011 Demonstrators and Product Promoters 190 16.06 12.43 17.87 16.17 41-9021 Real Estate Brokers NA 27.31 19.68 31.12 22.93 41-9022 Real Estate Sales Agents 680 26.55 14.10 32.78 20.93 41-9031 Sales Engineers NA 55.40 37.46 64.37 52.67 41-9041 Telemarketers NA 13.24 10.16 14.78 11.86 41-9091 Door-to-Door Sales Workers, News/Street Vendors, and Related Workers 20 13.62 8.33 16.27 11.92 41-9099 Sales and Related Workers, All Other 300 18.83 9.02 23.73 15.89 43-0000 Office and Administrative Support Occupations 69,190 17.25 10.88 20.44 16.18 43-101	41-3041	Travel Agents	160	17.64	12.13	20.40	16.97
41-4012 Sales Reps., Wholesale and Manuf., Except Technical and Scientific Products 3,930 28.71 17.68 34.22 25.63 41-9011 Demonstrators and Product Promoters 190 16.06 12.43 17.87 16.17 41-9021 Real Estate Brokers NA 27.31 19.68 31.12 22.93 41-9022 Real Estate Sales Agents 680 26.55 14.10 32.78 20.93 41-9031 Sales Engineers NA 55.40 37.46 64.37 52.67 41-9041 Telemarketers NA 13.24 10.16 14.78 11.86 41-9091 Door-to-Door Sales Workers, News/Street Vendors, and Related Workers 20 13.62 8.33 16.27 11.92 41-9099 Sales and Related Workers, All Other 300 18.83 9.02 23.73 15.89 43-0000 Office and Administrative Support Occupations 69,190 17.25 10.88 20.44 16.18 43-1011 First-Line Supervisors of Office and Administrative Support Workers 4,990 27.38 18.65 31.75 25.57 43-2011	41-3099	Sales Representatives, Services, All Other	2,350	29.45	14.24	37.06	24.96
41-9011 Demonstrators and Product Promoters 190 16.06 12.43 17.87 16.17 41-9021 Real Estate Brokers NA 27.31 19.68 31.12 22.93 41-9022 Real Estate Sales Agents 680 26.55 14.10 32.78 20.93 41-9031 Sales Engineers NA 55.40 37.46 64.37 52.67 41-9041 Telemarketers NA 13.24 10.16 14.78 11.86 41-9091 Door-to-Door Sales Workers, News/Street Vendors, and Related Workers 20 13.62 8.33 16.27 11.92 41-9099 Sales and Related Workers, All Other 300 18.83 9.02 23.73 15.89 43-0000 Office and Administrative Support Occupations 69,190 17.25 10.88 20.44 16.18 43-0011 First-Line Supervisors of Office and Administrative Support Workers 4,990 27.38 18.65 31.75 25.57 43-2011 Switchboard Operators, Including Answering Service 330 13.45 10.67 14.84 13.49	41-4011	Sales Reps., Wholesale and Manuf., Technical and Scientific Products	1,360	50.17	31.47	59.51	47.59
41-9021 Real Estate Brokers NA 27.31 19.68 31.12 22.93 41-9022 Real Estate Sales Agents 680 26.55 14.10 32.78 20.93 41-9031 Sales Engineers NA 55.40 37.46 64.37 52.67 41-9041 Telemarketers NA 13.24 10.16 14.78 11.86 41-9091 Door-to-Door Sales Workers, News/Street Vendors, and Related Workers 20 13.62 8.33 16.27 11.92 41-9099 Sales and Related Workers, All Other 300 18.83 9.02 23.73 15.89 43-0000 Office and Administrative Support Occupations 69,190 17.25 10.88 20.44 16.18 43-1011 First-Line Supervisors of Office and Administrative Support Workers 4,990 27.38 18.65 31.75 25.57 43-2011 Switchboard Operators, Including Answering Service 330 13.45 10.67 14.84 13.49	41-4012	Sales Reps., Wholesale and Manuf., Except Technical and Scientific Products	3,930	28.71	17.68	34.22	25.63
41-9022 Real Estate Sales Agents 680 26.55 14.10 32.78 20.93 41-9031 Sales Engineers NA 55.40 37.46 64.37 52.67 41-9041 Telemarketers NA 13.24 10.16 14.78 11.86 41-9091 Door-to-Door Sales Workers, News/Street Vendors, and Related Workers 20 13.62 8.33 16.27 11.92 41-9099 Sales and Related Workers, All Other 300 18.83 9.02 23.73 15.89 43-0000 Office and Administrative Support Occupations 69,190 17.25 10.88 20.44 16.18 43-1011 First-Line Supervisors of Office and Administrative Support Workers 4,990 27.38 18.65 31.75 25.57 43-2011 Switchboard Operators, Including Answering Service 330 13.45 10.67 14.84 13.49	41-9011	Demonstrators and Product Promoters	190	16.06	12.43	17.87	16.17
41-9031 Sales Engineers NA 55.40 37.46 64.37 52.67 41-9041 Telemarketers NA 13.24 10.16 14.78 11.86 41-9091 Door-to-Door Sales Workers, News/Street Vendors, and Related Workers 20 13.62 8.33 16.27 11.92 41-9099 Sales and Related Workers, All Other 300 18.83 9.02 23.73 15.89 43-0000 Office and Administrative Support Occupations 69,190 17.25 10.88 20.44 16.18 43-1011 First-Line Supervisors of Office and Administrative Support Workers 4,990 27.38 18.65 31.75 25.57 43-2011 Switchboard Operators, Including Answering Service 330 13.45 10.67 14.84 13.49	41-9021	Real Estate Brokers	NA	27.31	19.68	31.12	22.93
41-9041 Telemarketers NA 13.24 10.16 14.78 11.86 41-9091 Door-to-Door Sales Workers, News/Street Vendors, and Related Workers 20 13.62 8.33 16.27 11.92 41-9099 Sales and Related Workers, All Other 300 18.83 9.02 23.73 15.89 43-0000 Office and Administrative Support Occupations 69,190 17.25 10.88 20.44 16.18 43-1011 First-Line Supervisors of Office and Administrative Support Workers 4,990 27.38 18.65 31.75 25.57 43-2011 Switchboard Operators, Including Answering Service 330 13.45 10.67 14.84 13.49	41-9022	Real Estate Sales Agents	680	26.55	14.10	32.78	20.93
41-9091 Door-to-Door Sales Workers, News/Street Vendors, and Related Workers 20 13.62 8.33 16.27 11.92 41-9099 Sales and Related Workers, All Other 300 18.83 9.02 23.73 15.89 43-0000 Office and Administrative Support Occupations 69,190 17.25 10.88 20.44 16.18 43-1011 First-Line Supervisors of Office and Administrative Support Workers 4,990 27.38 18.65 31.75 25.57 43-2011 Switchboard Operators, Including Answering Service 330 13.45 10.67 14.84 13.49	41-9031	Sales Engineers	NA	55.40	37.46	64.37	52.67
41-9099 Sales and Related Workers, All Other 300 18.83 9.02 23.73 15.89 43-0000 Office and Administrative Support Occupations 69,190 17.25 10.88 20.44 16.18 43-1011 First-Line Supervisors of Office and Administrative Support Workers 4,990 27.38 18.65 31.75 25.57 43-2011 Switchboard Operators, Including Answering Service 330 13.45 10.67 14.84 13.49	41-9041	Telemarketers	NA	13.24	10.16	14.78	11.86
43-0000 Office and Administrative Support Occupations 69,190 17.25 10.88 20.44 16.18 43-1011 First-Line Supervisors of Office and Administrative Support Workers 4,990 27.38 18.65 31.75 25.57 43-2011 Switchboard Operators, Including Answering Service 330 13.45 10.67 14.84 13.49	41-9091	Door-to-Door Sales Workers, News/Street Vendors, and Related Workers	20	13.62	8.33	16.27	11.92
43-1011First-Line Supervisors of Office and Administrative Support Workers4,99027.3818.6531.7525.5743-2011Switchboard Operators, Including Answering Service33013.4510.6714.8413.49	41-9099	Sales and Related Workers, All Other	300	18.83	9.02	23.73	15.89
43-1011First-Line Supervisors of Office and Administrative Support Workers4,99027.3818.6531.7525.5743-2011Switchboard Operators, Including Answering Service33013.4510.6714.8413.49	43-0000	Office and Administrative Support Occupations	69,190	17.25	10.88	20.44	16.18
43-2011 Switchboard Operators, Including Answering Service 330 13.45 10.67 14.84 13.49			•		18.65	31.75	25.57
		•	•				

CODE	OCCUPATIONAL TITLES	Empl	(\$)Mean	(\$)Entry	(\$)Exp	(\$)Median
43-3021	Billing and Posting Clerks	2,260	16.91	12.23	19.25	16.61
43-3031	Bookkeeping, Accounting, and Auditing Clerks	5,670	18.84	13.48	21.52	18.59
43-3041	Gaming Cage Workers	150	11.99	9.93	13.01	11.30
43-3051	Payroll and Timekeeping Clerks	510	19.86	14.05	22.77	20.16
43-3061	Procurement Clerks	180	19.28	13.17	22.33	19.90
43-3071	Tellers	2,070	12.61	10.41	13.71	12.05
43-3099	Financial Clerks, All Other	240	21.41	16.17	24.03	20.53
43-4011	Brokerage Clerks	NA	21.51	13.86	25.34	23.15
43-4031	Court, Municipal, and License Clerks	820	16.35	13.05	18.00	16.34
43-4041	Credit Authorizers, Checkers, and Clerks	NA	17.60	13.15	19.83	17.31
43-4051	Customer Service Representatives	6,400	17.76	12.11	20.58	16.89
43-4061	Eligibility Interviewers, Government Programs	130	17.64	13.13	19.89	16.78
43-4071	File Clerks	540	13.26	9.26	15.26	13.20
43-4081	Hotel, Motel, and Resort Desk Clerks	580	9.95	8.14	10.86	9.74
43-4111	Interviewers, Except Eligibility and Loan	560	16.98	13.72	18.61	16.82
43-4121	Library Assistants, Clerical	430	9.93	8.15	10.82	9.47
43-4131	Loan Interviewers and Clerks	1,260	17.89	12.21	20.74	17.31
43-4141	New Accounts Clerks	220	18.86	12.97	21.80	18.00
43-4151	Order Clerks	510	16.11	10.65	18.84	16.70
43-4161	Human Resources Assistants, Except Payroll and Timekeeping	360	17.37	13.36	19.38	17.47
43-4171	Receptionists and Information Clerks	2,270	12.01	9.06	13.49	11.51
43-4181	Reservation and Transportation Ticket Agents and Travel Clerks	60	15.99	10.56	18.71	15.73
43-4199	Information and Record Clerks, All Other	260	19.20	13.86	21.88	19.81
43-5011	Cargo and Freight Agents	20	23.70	17.59	26.75	22.04
43-5021	Couriers and Messengers	280	13.84	8.81	16.36	12.44
43-5031	Police, Fire, and Ambulance Dispatchers	230	19.55	15.35	21.65	19.30
43-5032	Dispatchers, Except Police, Fire, and Ambulance	530	17.58	12.41	20.17	17.41
43-5041	Meter Readers, Utilities	100	22.01	16.85	24.60	22.48
43-5051	Postal Service Clerks	230	23.63	18.51	26.19	25.88
43-5052	Postal Service Mail Carriers	980	24.54	19.25	27.18	26.93
43-5053	Postal Service Mail Sorters, Processors, and Processing Machine Operators	410	23.88	19.75	25.94	25.88
43-5061	Production, Planning, and Expediting Clerks	590	22.83	15.47	26.51	22.59
43-5071	Shipping, Receiving, and Traffic Clerks	1,970	15.38	9.96	18.09	14.85
43-5081	Stock Clerks and Order Fillers	5,770	11.54	8.13	13.24	10.68
43-5111	Weighers, Measurers, Checkers, and Samplers, Recordkeeping	150	14.11	9.68	16.33	13.31

CODE	OCCUPATIONAL TITLES	Empl	(\$)Mean	(\$)Entry	(\$)Exp	(\$)Median
43-6011	Executive Secretaries and Executive Administrative Assistants	1,070	26.84	20.56	29.98	26.32
43-6012	Legal Secretaries	1,120	24.72	16.75	28.70	25.11
43-6013	Medical Secretaries	4,260	15.67	11.82	17.60	15.59
43-6014	Secretaries and Administrative Assistants, Except Legal, Medical, and Exec.	6,780	17.94	12.69	20.57	17.19
43-9011	Computer Operators	360	19.97	13.54	23.19	20.49
43-9021	Data Entry Keyers	870	14.23	11.70	15.50	13.59
43-9022	Word Processors and Typists	110	21.66	15.99	24.50	20.88
43-9031	Desktop Publishers	NA	17.99	9.85	22.06	15.98
43-9041	Insurance Claims and Policy Processing Clerks	880	20.38	15.19	22.97	20.27
43-9051	Mail Clerks and Mail Machine Operators, Except Postal Service	350	14.64	10.31	16.80	14.55
43-9061	Office Clerks, General	6,850	13.28	8.77	15.53	12.86
43-9071	Office Machine Operators, Except Computer	480	13.82	10.75	15.36	13.60
43-9081	Proofreaders and Copy Markers	10	16.65	14.05	17.95	16.09
43-9111	Statistical Assistants	20	24.53	17.29	28.14	25.56
43-9199	Office and Administrative Support Workers, All Other	620	16.62	9.85	20.00	16.98
<u>45-0000</u>	Farming, Fishing, and Forestry Occupations	970	16.19	9.92	19.32	15.88
45-1011	First-Line Supervisors of Farming, Fishing, and Forestry Workers	120	25.40	19.66	28.27	25.26
45-2011	Agricultural Inspectors	130	21.42	17.25	23.51	21.44
45-2091	Agricultural Equipment Operators	70	13.92	9.85	15.95	13.47
45-2092	Farmworkers and Laborers, Crop, Nursery, and Greenhouse	40	12.01	8.77	13.63	10.87
45-2093	Farmworkers, Farm, Ranch, and Aquacultural Animals	320	15.01	10.56	17.23	15.66
<u>47-0000</u>	Construction and Extraction Occupations	15,510	21.86	13.66	25.96	20.46
47-1011	First-Line Supervisors of Construction Trades and Extraction Workers	1,280	30.85	22.03	35.25	30.76
47-2011	Boilermakers	NA	24.61	17.84	27.99	25.42
47-2021	Brickmasons and Blockmasons	170	23.63	19.39	25.75	23.96
47-2031	Carpenters	2,030	20.94	14.60	24.11	20.10
47-2041	Carpet Installers	NA	17.60	12.63	20.08	17.65
47-2042	Floor Layers, Except Carpet, Wood, and Hard Tiles	40	20.00	13.61	23.20	21.05
47-2044	Tile and Marble Setters	NA	12.95	9.05	14.90	13.40
47-2051	Cement Masons and Concrete Finishers	420	21.41	15.42	24.40	20.69
47-2061	Construction Laborers	2,300	15.29	11.07	17.40	14.03
47-2071	Paving, Surfacing, and Tamping Equipment Operators	290	21.82	15.68	24.89	20.74
47-2073	Operating Engineers and Other Construction Equipment Operators	1,190	19.44	14.15	22.08	18.69

CODE	OCCUPATIONAL TITLES	Empl	(\$)Mean	(\$)Entry	(\$)Exp	(\$)Median
47-2081	Drywall and Ceiling Tile Installers	NA	20.23	14.99	22.86	19.00
47-2111	Electricians	2,060	26.56	17.70	30.99	25.94
47-2131	Insulation Workers, Floor, Ceiling, and Wall	210	18.28	13.49	20.67	18.76
47-2132	Insulation Workers, Mechanical	200	21.76	16.31	24.48	18.09
47-2141	Painters, Construction and Maintenance	550	18.02	13.01	20.53	17.92
47-2151	Pipelayers	50	17.51	13.57	19.48	17.07
47-2152	Plumbers, Pipefitters, and Steamfitters	NA	28.08	19.77	32.24	27.95
47-2161	Plasterers and Stucco Masons	NA	17.85	13.40	20.07	18.34
47-2171	Reinforcing Iron and Rebar Workers	NA	30.30	25.46	32.71	28.12
47-2181	Roofers	140	16.89	12.89	18.88	16.60
47-2211	Sheet Metal Workers	440	24.32	17.78	27.59	25.14
47-2221	Structural Iron and Steel Workers	NA	25.51	18.73	28.89	25.35
47-3011	HelpersBrick-, Block-, Stonemasons, and Tile and Marble Setters	50	15.26	10.70	17.53	15.85
47-3012	HelpersCarpenters	280	12.99	10.78	14.09	12.95
47-3013	HelpersElectricians	180	13.83	10.23	15.62	13.94
47-3014	HelpersPainters, Paperhangers, Plasterers, and Stucco Masons	40	13.44	11.58	14.37	13.26
47-3015	HelpersPipelayers, Plumbers, Pipefitters, and Steamfitters	130	13.04	8.90	15.11	12.78
47-3016	HelpersRoofers	20	10.44	8.36	11.48	10.44
47-3019	Helpers, Construction Trades, All Other	90	12.84	9.81	14.35	12.55
47-4011	Construction and Building Inspectors	360	27.15	17.86	31.80	25.22
47-4041	Hazardous Materials Removal Workers	90	18.70	14.40	20.85	17.46
47-4051	Highway Maintenance Workers	90	17.85	12.15	20.70	17.22
47-4061	Rail-Track Laying and Maintenance Equipment Operators	80	25.10	20.06	27.62	24.84
47-4071	Septic Tank Servicers and Sewer Pipe Cleaners	NA	16.32	11.62	18.67	15.65
47-4099	Construction and Related Workers, All Other	180	19.37	14.01	22.04	18.22
47-5021	Earth Drillers, Except Oil and Gas	30	20.82	15.20	23.63	19.92
<u>49-0000</u>	Installation, Maintenance, and Repair Occupations	15,420	22.60	13.92	26.95	21.63
49-1011	First-Line Supervisors of Mechanics, Installers, and Repairers	1,330	32.74	23.43	37.39	32.41
49-2011	Computer, Automated Teller, and Office Machine Repairers	460	17.49	12.39	20.03	17.12
49-2021	Radio, Cellular, and Tower Equipment Installers and Repairers	80	22.28	15.97	25.43	21.23
49-2022	Telecommunications Equipment Installers and Repairers, Except Line Installers	290	26.33	19.03	29.97	23.58
49-2091	Avionics Technicians	70	28.63	24.57	30.67	28.93
49-2094	Electrical and Electronics Repairers, Commercial and Industrial Equipment	230	29.27	22.63	32.59	31.33
49-2095	Electrical and Electronics Repairers, Powerhouse, Substation, and Relay	70	33.92	27.74	37.01	34.22

CODE	OCCUPATIONAL TITLES	Empl	(\$)Mean	(\$)Entry	(\$)Exp	(\$)Median
			(4)	(+)=::::)	(+)=:- -	(4)
49-2096	Electronic Equipment Installers and Repairers, Motor Vehicles	110	15.08	11.66	16.79	15.20
49-2097	Electronic Home Entertainment Equipment Installers and Repairers	30	19.62	14.34	22.26	19.24
49-2098	Security and Fire Alarm Systems Installers	210	22.43	16.13	25.58	21.79
49-3011	Aircraft Mechanics and Service Technicians	420	27.22	21.60	30.03	27.69
49-3021	Automotive Body and Related Repairers	330	18.81	12.90	21.76	17.04
49-3023	Automotive Service Technicians and Mechanics	1,720	19.08	12.47	22.38	17.85
49-3031	Bus and Truck Mechanics and Diesel Engine Specialists	420	22.75	17.94	25.16	22.36
49-3041	Farm Equipment Mechanics and Service Technicians	100	15.68	12.36	17.35	14.78
49-3042	Mobile Heavy Equipment Mechanics, Except Engines	350	21.86	16.04	24.78	21.81
49-3051	Motorboat Mechanics and Service Technicians	70	13.05	8.14	15.50	11.41
49-3052	Motorcycle Mechanics	30	21.59	15.28	24.74	22.58
49-3053	Outdoor Power Equipment and Other Small Engine Mechanics	190	16.31	12.52	18.20	16.09
49-3092	Recreational Vehicle Service Technicians	NA	15.00	10.89	17.06	15.17
49-3093	Tire Repairers and Changers	110	13.73	8.12	16.54	11.92
49-9011	Mechanical Door Repairers	NA	18.51	11.38	22.08	18.40
49-9012	Control and Valve Installers and Repairers, Except Mechanical Door	100	28.62	19.35	33.25	30.22
49-9021	Heating, Air Conditioning, and Refrigeration Mechanics and Installers	1,520	24.36	18.71	27.19	23.37
49-9031	Home Appliance Repairers	110	17.39	12.06	20.05	16.12
49-9041	Industrial Machinery Mechanics	880	24.73	17.93	28.13	24.69
49-9044	Millwrights	120	25.05	17.54	28.80	25.75
49-9051	Electrical Power-Line Installers and Repairers	360	32.64	23.14	37.40	33.54
49-9052	Telecommunications Line Installers and Repairers	550	30.00	23.60	33.20	32.28
49-9062	Medical Equipment Repairers	110	25.20	16.05	29.78	23.81
49-9069	Precision Instrument and Equipment Repairers, All Other	140	26.51	20.67	29.42	25.38
49-9071	Maintenance and Repair Workers, General	3,280	19.28	13.14	22.35	17.99
49-9091	Coin, Vending, and Amusement Machine Servicers and Repairers	60	14.50	12.62	15.44	13.89
49-9094	Locksmiths and Safe Repairers	50	19.39	13.88	22.14	17.47
49-9095	Manufactured Building and Mobile Home Installers	NA	14.13	10.47	15.97	15.03
49-9097	Signal and Track Switch Repairers	NA	27.18	26.37	27.58	26.80
49-9098	HelpersInstallation, Maintenance, and Repair Workers	500	11.13	8.62	12.39	10.94
49-9099	Installation, Maintenance, and Repair Workers, All Other	410	19.17	10.72	23.40	18.03

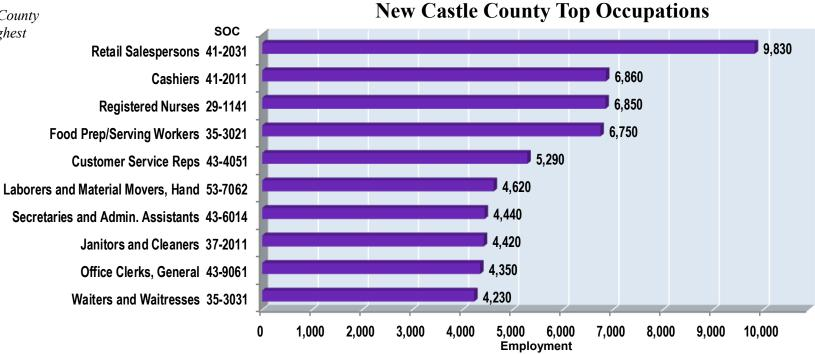
CODE	OCCUPATIONAL TITLES	Empl	(\$)Mean	(\$)Entry	(\$)Exp	(\$)Median
<u>51-0000</u>	Production Occupations	19,420	16.78	9.99	20.17	14.31
51-1011	First-Line Supervisors of Production and Operating Workers	1,230	30.17	20.91	34.80	28.90
51-2022	Electrical and Electronic Equipment Assemblers	550	15.00	9.41	17.80	15.71
51-2023	Electromechanical Equipment Assemblers	110	20.41	18.13	21.56	20.44
51-2041	Structural Metal Fabricators and Fitters	90	19.27	14.69	21.55	19.82
51-2092	Team Assemblers	NA	14.55	10.39	16.63	14.01
51-2099	Assemblers and Fabricators, All Other	400	13.33	9.64	15.17	13.10
51-3011	Bakers	430	12.92	8.65	15.06	12.66
51-3021	Butchers and Meat Cutters	430	17.10	9.80	20.75	17.61
51-3022	Meat, Poultry, and Fish Cutters and Trimmers	4,140	11.26	9.88	11.95	10.94
51-3023	Slaughterers and Meat Packers	320	10.45	8.87	11.24	10.35
51-3092	Food Batchmakers	340	14.95	9.53	17.65	13.87
51-3093	Food Cooking Machine Operators and Tenders	80	11.14	10.51	11.46	10.78
51-3099	Food Processing Workers, All Other	190	12.12	10.04	13.17	12.33
51-4011	Computer-Controlled Machine Tool Operators, Metal and Plastic	230	18.86	14.65	20.97	18.22
51-4021	Extruding and Drawing Machine Operators and Tenders, Metal and Plastic	150	17.49	13.03	19.72	16.60
51-4031	Cutting, Punching, and Press Machine Operators, Metal and Plastic	390	16.29	12.90	17.98	15.07
51-4033	Grinding, Lapping, Polishing, and Buffing Mach. Tool Operators, Metal and Plastic	NA	14.28	13.30	14.77	13.75
51-4041	Machinists	530	25.96	22.43	27.73	26.43
51-4072	Molding, Coremaking, and Casting Machine Operators, Metal and Plastic	30	13.43	10.45	14.92	11.55
51-4111	Tool and Die Makers	10	27.35	20.32	30.86	26.59
51-4121	Welders, Cutters, Solderers, and Brazers	410	22.19	15.58	25.50	21.74
51-4122	Welding, Soldering, and Brazing Machine Setters, Operators, and Tenders	20	17.80	15.12	19.15	17.83
51-5111	Prepress Technicians and Workers	50	19.05	13.55	21.80	18.42
51-5112	Printing Press Operators	330	19.62	12.13	23.36	19.55
51-5113	Print Binding and Finishing Workers	70	14.60	8.06	17.87	12.48
51-6011	Laundry and Dry-Cleaning Workers	590	10.52	8.33	11.61	10.39
51-6021	Pressers, Textile, Garment, and Related Materials	140	9.08	8.18	9.52	9.14
51-6031	Sewing Machine Operators	NA	14.40	12.55	15.33	13.72
51-6052	Tailors, Dressmakers, and Custom Sewers	50	14.51	11.34	16.09	14.46
51-6099	Textile, Apparel, and Furnishings Workers, All Other	NA	11.42	8.07	13.09	10.59
51-7011	Cabinetmakers and Bench Carpenters	100	19.10	15.85	20.72	18.57
51-7021	Furniture Finishers	NA	17.41	13.00	19.62	19.17
51-7042	Woodworking Machine Setters, Operators, and Tenders, Except Sawing	80	12.96	9.18	14.85	12.87
51-8012	Power Distributors and Dispatchers	100	36.91	28.30	41.22	36.88

CODE	OCCUPATIONAL TITLES	Empl	(\$)Mean	(\$)Entry	(\$)Exp	(\$)Median
51-8021	Stationary Engineers and Boiler Operators	60	27.58	22.33	30.21	29.12
51-8031	Water and Wastewater Treatment Plant and System Operators	230	19.37	14.35	21.88	18.69
51-8091	Chemical Plant and System Operators	130	29.98	25.02	32.47	30.77
51-8093	Petroleum Pump System Operators, Refinery Operators, and Gaugers	NA	26.03	25.58	26.26	26.35
51-8099	Plant and System Operators, All Other	NA	29.33	23.77	32.10	27.17
51-9011	Chemical Equipment Operators and Tenders	820	25.18	17.43	29.05	25.93
51-9012	Separating, Filtering, Clarifying, Precipitating, and Still Machine Operators	120	15.75	10.16	18.54	13.99
51-9021	Crushing, Grinding, and Polishing Machine Setters, Operators, and Tenders	30	16.97	12.99	18.96	16.50
51-9023	Mixing and Blending Machine Setters, Operators, and Tenders	60	18.23	12.70	21.00	17.56
51-9031	Cutters and Trimmers, Hand	NA	12.86	10.90	13.84	13.14
51-9032	Cutting and Slicing Machine Setters, Operators, and Tenders	90	18.20	13.37	20.61	19.36
51-9041	Extruding, Forming, Pressing, and Compacting Machine Operators	160	18.74	14.71	20.75	18.26
51-9061	Inspectors, Testers, Sorters, Samplers, and Weighers	1,480	17.15	11.82	19.81	14.81
51-9071	Jewelers and Precious Stone and Metal Workers	30	16.46	10.29	19.55	18.46
51-9081	Dental Laboratory Technicians	70	19.10	15.13	21.08	17.54
51-9082	Medical Appliance Technicians	30	16.44	11.85	18.74	14.38
51-9083	Ophthalmic Laboratory Technicians	30	13.88	10.81	15.41	13.04
51-9121	Coating, Painting, and Spraying Machine Setters, Operators, and Tenders	50	20.58	13.71	24.01	18.15
51-9122	Painters, Transportation Equipment	130	19.43	16.06	21.12	17.48
51-9151	Photographic Process Workers and Processing Machine Operators	50	11.58	8.13	13.31	10.96
51-9191	Adhesive Bonding Machine Operators and Tenders	20	15.38	10.99	17.57	14.54
51-9192	Cleaning, Washing, and Metal Pickling Equipment Operators and Tenders	150	11.00	9.79	11.60	10.77
51-9195	Molders, Shapers, and Casters, Except Metal and Plastic	NA	13.72	9.52	15.82	12.71
51-9196	Paper Goods Machine Setters, Operators, and Tenders	NA	18.11	12.78	20.78	17.51
51-9198	HelpersProduction Workers	NA	12.78	8.28	15.03	11.85
<u>53-0000</u>	Transportation and Material Moving Occupations	25,030	15.59	9.04	18.86	13.79
53-1021	First-Line Supervisors of Helpers, Laborers, and Material Movers, Hand	490	23.45	15.99	27.17	22.01
53-1031	First-Line Supervisors of Transportation and Vehicle Operators	670	26.85	19.20	30.67	26.08
53-2011	Airline Pilots, Copilots, and Flight Engineers	30	105,309	86,042	114,943	105,586
53-2012	Commercial Pilots	NA	90,500	58,271	106,614	97,190
53-3011	Ambulance Drivers and Attendants, Except Emergency Medical Technicians	70	13.03	11.50	13.80	13.09
53-3021	Bus Drivers, Transit and Intercity	270	19.01	14.42	21.30	21.99
53-3022	Bus Drivers, School or Special Client	2,330	15.25	11.61	17.07	15.51
53-3031	Driver/Sales Workers	1,290	10.48	8.13	11.66	8.90

CODE	OCCUPATIONAL TITLES	Empl	(\$)Mean	(\$)Entry	(\$)Exp	(\$)Median
53-3032	Heavy and Tractor-Trailer Truck Drivers	3,400	20.70	14.83	23.64	19.95
53-3033	Light Truck or Delivery Services Drivers	2,450	15.18	9.02	18.26	13.13
53-3041	Taxi Drivers and Chauffeurs	610	12.31	9.10	13.91	11.21
53-3099	Motor Vehicle Operators, All Other	250	13.41	8.59	15.81	12.23
53-4011	Locomotive Engineers	30	29.11	20.25	33.54	28.02
53-4031	Railroad Conductors and Yardmasters	30	33.86	23.38	39.10	32.96
53-5011	Sailors and Marine Oilers	80	17.80	11.60	20.91	17.34
53-5021	Captains, Mates, and Pilots of Water Vessels	60	38.87	26.87	44.87	35.79
53-6021	Parking Lot Attendants	450	10.11	8.06	11.13	9.50
53-6031	Automotive and Watercraft Service Attendants	290	12.09	8.22	14.02	10.99
53-6051	Transportation Inspectors	250	18.10	12.77	20.77	14.14
53-7011	Conveyor Operators and Tenders	20	13.05	11.51	13.82	12.99
53-7021	Crane and Tower Operators	120	19.85	15.91	21.82	17.98
53-7032	Excavating and Loading Machine and Dragline Operators	90	21.62	16.45	24.21	21.53
53-7051	Industrial Truck and Tractor Operators	1,080	16.20	11.33	18.64	14.87
53-7061	Cleaners of Vehicles and Equipment	910	10.94	8.13	12.34	9.59
53-7062	Laborers and Freight, Stock, and Material Movers, Hand	6,970	12.31	8.53	14.20	11.01
53-7064	Packers and Packagers, Hand	1,350	10.89	8.05	12.31	10.20
53-7081	Refuse and Recyclable Material Collectors	450	17.49	12.28	20.10	17.20

COUNTY COUNTY COUNTY OF SOUTH OF SOUTH

Figure 2- New Castle County occupations with the highest employment levels



New Castle County Highest Paid Occupations

CODE	OCCUPATIONAL TITLES	(\$)Mean	Empl
11-1011	Chief Executives	119.24	200
29-1064	Obstetricians and Gynecologists	115.92	60
29-1021	Dentists, General	109.69	220
11-9121	Natural Sciences Managers	93.47	620
29-1069	Physicians and Surgeons, All Other	89.76	1,280
29-1066	Psychiatrists	85.14	70
29-1065	Pediatricians, General	81.95	120
11-2022	Sales Managers	79.87	650
11-2011	Advertising and Promotions Managers	75.80	60
23-1011	Lawyers	75.09	2,480

Figure 3 - New Castle County occupations with the highest mean hourly wage

CODE	OCCUPATIONAL TITLES	Empl	(\$)Mean	(\$)Entry	(\$)Exp	(\$)Median
00-0000	Total all occupations	277,890	25.83	10.50	33.49	19.82
<u>11-0000</u>	Management Occupations	13,970	67.55	38.49	82.08	61.16
11-1011	Chief Executives	200	119.24	106.25	N/A	90.31
11-1021	General and Operations Managers	3,160	71.94	41.78	87.02	61.71
11-2011	Advertising and Promotions Managers	60	75.80	59.88	83.75	70.88
11-2021	Marketing Managers	970	68.85	42.46	82.04	65.18
11-2022	Sales Managers	650	79.87	45.55	97.03	75.36
11-2031	Public Relations and Fundraising Managers	160	71.50	48.80	82.85	69.54
11-3011	Administrative Services Managers	390	51.44	36.83	58.74	48.83
11-3021	Computer and Information Systems Managers	1,060	74.44	53.85	84.74	71.35
11-3031	Financial Managers	1,980	72.70	46.85	85.63	66.37
11-3051	Industrial Production Managers	210	66.45	39.87	79.74	53.41
11-3061	Purchasing Managers	90	62.46	46.96	70.20	63.06
11-3071	Transportation, Storage, and Distribution Managers	220	57.31	35.68	68.12	58.94
11-3111	Compensation and Benefits Managers	50	63.40	43.10	73.55	62.02
11-3121	Human Resources Managers	220	68.69	45.24	80.42	63.03
11-3131	Training and Development Managers	100	63.92	42.63	74.56	60.03
11-9021	Construction Managers	450	50.71	34.30	58.91	48.67
11-9031	Education Administrators, Preschool and Childcare Center/Program	110	21.35	16.35	23.86	19.09
11-9032	Education Administrators, Elementary and Secondary School	380	107,722	92,640	115,264	111,079
11-9033	Education Administrators, Postsecondary	220	64.27	34.73	79.03	53.95
11-9039	Education Administrators, All Other	70	50.87	25.14	63.73	39.48
11-9041	Architectural and Engineering Managers	250	71.92	57.29	79.23	69.06
11-9051	Food Service Managers	180	30.61	24.99	33.43	28.53
11-9081	Lodging Managers	40	34.81	22.77	40.83	28.72
11-9111	Medical and Health Services Managers	490	58.68	39.38	68.32	50.55
11-9121	Natural Sciences Managers	620	93.47	65.40	107.51	86.33
11-9131	Postmasters and Mail Superintendents	10	38.02	31.56	41.25	36.96
11-9141	Property, Real Estate, and Community Association Managers	320	34.47	21.11	41.15	32.15
11-9151	Social and Community Service Managers	460	33.07	25.87	36.67	32.17
11-9199	Managers, All Other	760	72.22	39.60	88.53	67.45

CODE	OCCUPATIONAL TITLES	Empl	(\$)Mean	(\$)Entry	(\$)Exp	(\$)Median
13-0000	Business and Financial Operations Occupations	20,030	36.21	21.74	43.44	33.13
13-1022	Wholesale and Retail Buyers, Except Farm Products	100	26.37	17.74	30.68	25.13
13-1023	Purchasing Agents, Except Wholesale, Retail, and Farm Products	570	33.92	22.12	39.82	32.88
13-1031	Claims Adjusters, Examiners, and Investigators	650	30.04	21.38	34.38	29.39
13-1041	Compliance Officers	790	41.26	22.82	50.48	37.41
13-1051	Cost Estimators	810	32.94	21.18	38.82	33.16
13-1071	Human Resources Specialists	1,050	33.10	21.59	38.85	30.31
13-1075	Labor Relations Specialists	190	29.94	20.29	34.77	30.14
13-1081	Logisticians	NA	41.42	28.89	47.69	38.35
13-1111	Management Analysts	1,650	41.54	23.89	50.36	37.94
13-1121	Meeting, Convention, and Event Planners	140	24.09	17.36	27.45	23.60
13-1131	Fundraisers	280	28.20	17.92	33.33	26.22
13-1141	Compensation, Benefits, and Job Analysis Specialists	180	32.84	19.69	39.42	28.69
13-1151	Training and Development Specialists	680	34.14	21.96	40.22	33.67
13-1161	Market Research Analysts and Marketing Specialists	1,650	38.19	25.31	44.63	34.59
13-1199	Business Operations Specialists, All Other	880	30.78	21.30	35.52	30.03
13-2011	Accountants and Auditors	3,600	37.13	24.30	43.54	34.44
13-2021	Appraisers and Assessors of Real Estate	60	24.10	16.93	27.68	23.65
13-2031	Budget Analysts	70	35.78	26.87	40.24	35.50
13-2041	Credit Analysts	1,280	29.24	17.59	35.06	22.73
13-2051	Financial Analysts	2,190	42.02	25.39	50.34	40.02
13-2052	Personal Financial Advisors	870	43.32	20.63	54.66	34.99
13-2053	Insurance Underwriters	270	30.20	20.07	35.27	27.23
13-2061	Financial Examiners	180	42.45	28.19	49.58	36.00
13-2071	Credit Counselors	NA	18.70	15.51	20.29	17.65
13-2072	Loan Officers	760	33.05	18.33	40.41	28.28
13-2081	Tax Examiners and Collectors, and Revenue Agents	90	31.40	20.76	36.72	29.00
13-2082	Tax Preparers	110	12.63	10.09	13.90	10.78
13-2099	Financial Specialists, All Other	NA	34.64	22.22	40.85	33.73

CODE	OCCUPATIONAL TITLES	Empl	(\$)Mean	(\$)Entry	(\$)Exp	(\$)Median
		-				
<u>15-0000</u>	Computer and Mathematical Occupations	11,440	41.07	25.82	48.70	39.72
15-1111	Computer and Information Research Scientists	100	39.23	29.15	44.27	39.16
15-1121	Computer Systems Analysts	2,520	41.02	27.38	47.84	40.57
15-1122	Information Security Analysts	280	52.32	41.00	57.98	53.20
15-1131	Computer Programmers	1,100	41.70	29.97	47.56	36.99
15-1132	Software Developers, Applications	2,370	49.25	34.17	56.80	47.85
15-1133	Software Developers, Systems Software	650	49.42	38.17	55.05	47.96
15-1134	Web Developers	240	36.99	26.00	42.48	34.76
15-1141	Database Administrators	370	42.71	28.32	49.91	42.74
15-1142	Network and Computer Systems Administrators	780	35.31	24.34	40.80	33.66
15-1143	Computer Network Architects	500	47.91	34.13	54.81	46.34
15-1151	Computer User Support Specialists	1,320	26.74	17.74	31.24	25.23
15-1152	Computer Network Support Specialists	470	27.78	18.76	32.29	25.26
15-1199	Computer Occupations, All Other	170	37.02	28.95	41.06	36.31
15-2011	Actuaries	70	47.47	28.85	56.78	43.54
15-2031	Operations Research Analysts	390	36.08	22.60	42.82	32.98
15-2041	Statisticians	90	47.57	25.47	58.62	45.62
<u>17-0000</u>	Architecture and Engineering Occupations	4,120	42.38	25.46	50.84	39.35
17-1011	Architects, Except Landscape and Naval	110	36.23	24.61	42.04	37.86
17-1012	Landscape Architects	NA	28.63	20.55	32.67	21.29
17-1022	Surveyors	40	32.81	22.99	37.71	30.38
17-2031	Biomedical Engineers	NA	49.58	34.11	57.31	44.87
17-2041	Chemical Engineers	650	60.09	38.92	70.68	61.59
17-2051	Civil Engineers	460	41.35	29.44	47.31	38.14
17-2061	Computer Hardware Engineers	NA	43.45	33.75	48.31	41.36
17-2071	Electrical Engineers	360	45.24	34.27	50.73	44.05
17-2072	Electronics Engineers, Except Computer	50	44.64	33.20	50.37	44.33
17-2081	Environmental Engineers	100	39.42	29.15	44.56	34.63
17-2112	Industrial Engineers	490	45.02	30.20	52.43	43.54
17-2131	Materials Engineers	20	38.36	30.82	42.13	39.99
17-2141	Mechanical Engineers	620	48.32	34.83	55.06	46.88

CODE	OCCUPATIONAL TITLES	Empl	(\$)Mean	(\$)Entry	(\$)Exp	(\$)Median
17-2199	Engineers, All Other	40	46.54	36.68	51.47	49.50
17-3011	Architectural and Civil Drafters	150	23.80	14.93	28.24	24.26
17-3012	Electrical and Electronics Drafters	80	26.51	17.31	31.11	26.46
17-3013	Mechanical Drafters	230	30.21	19.59	35.53	30.12
17-3022	Civil Engineering Technicians	130	20.76	14.90	23.69	20.18
17-3023	Electrical and Electronics Engineering Technicians	110	27.19	19.07	31.25	28.40
17-3026	Industrial Engineering Technicians	NA	29.54	23.61	32.50	29.81
17-3027	Mechanical Engineering Technicians	40	27.80	24.99	29.20	27.67
17-3031	Surveying and Mapping Technicians	60	21.08	15.30	23.97	21.04
<u>19-0000</u>	Life, Physical, and Social Science Occupations	6,380	39.61	25.28	46.77	36.31
19-1013	Soil and Plant Scientists	60	26.06	17.42	30.38	24.23
19-1021	Biochemists and Biophysicists	210	42.73	27.14	50.53	42.17
19-1022	Microbiologists	NA	27.69	20.45	31.31	23.74
19-1042	Medical Scientists, Except Epidemiologists	510	47.58	30.82	55.97	48.14
19-2031	Chemists	3,420	44.80	31.04	51.68	42.94
19-2032	Materials Scientists	100	36.13	18.36	45.02	34.68
19-2041	Environmental Scientists and Specialists, Including Health	140	26.18	18.16	30.19	24.30
19-2042	Geoscientists, Except Hydrologists and Geographers	80	36.30	28.46	40.22	35.09
19-2043	Hydrologists	NA	39.51	35.35	41.59	40.99
19-3011	Economists	10	37.47	28.94	41.73	36.33
19-3022	Survey Researchers	70	24.95	16.28	29.29	25.35
19-3031	Clinical, Counseling, and School Psychologists	240	35.28	23.33	41.25	35.02
19-3051	Urban and Regional Planners	90	37.10	25.84	42.73	34.68
19-3091	Anthropologists and Archeologists	10	27.29	16.90	32.49	20.89
19-4021	Biological Technicians	160	20.37	14.91	23.09	19.23
19-4031	Chemical Technicians	790	29.62	23.00	32.93	31.40
19-4091	Environmental Science and Protection Technicians, Including Health	120	16.80	12.22	19.09	16.76

CODE	OCCUPATIONAL TITLES	Empl	(\$)Mean	(\$)Entry	(\$)Exp	(\$)Median
<u>21-0000</u>	Community and Social Services Occupations	4,040	21.38	14.23	24.95	19.97
21-1011	Substance Abuse and Behavioral Disorder Counselors	140	19.63	15.79	21.55	18.28
21-1012	Educational, Guidance, School, and Vocational Counselors	630	28.88	19.42	33.61	28.56
21-1014	Mental Health Counselors	350	18.52	12.68	21.45	17.40
21-1015	Rehabilitation Counselors	NA	16.32	13.22	17.86	16.00
21-1021	Child, Family, and School Social Workers	570	20.28	15.32	22.75	18.87
21-1022	Healthcare Social Workers	350	24.36	18.44	27.32	24.10
21-1023	Mental Health and Substance Abuse Social Workers	230	22.76	18.67	24.80	22.37
21-1029	Social Workers, All Other	60	30.33	22.29	34.34	32.38
21-1091	Health Educators	100	31.29	23.31	35.28	31.62
21-1093	Social and Human Service Assistants	370	13.39	10.65	14.76	12.45
21-1094	Community Health Workers	160	16.10	11.92	18.19	15.87
21-1099	Community and Social Service Specialists, All Other	230	19.24	13.21	22.26	17.48
21-2011	Clergy	40	27.53	17.82	32.38	26.40
23-0000	Legal Occupations	3,990	58.21	24.78	74.92	49.26
23-1011	Lawyers	2,480	75.09	43.16	91.05	69.98
23-1023	Judges, Magistrate Judges, and Magistrates	70	68.56	39.42	83.13	90.18
23-2011	Paralegals and Legal Assistants	990	27.06	19.56	30.81	24.79
23-2099	Legal Support Workers, All Other	240	39.06	22.55	47.32	31.55
25-0000	Education, Training, and Library Occupations	17,650	24.93	12.64	31.08	23.44
25-1011	Business Teachers, Postsecondary	230	83,089	39,500	104,883	75,443
25-1021	Computer Science Teachers, Postsecondary	70	84,973	57,492	98,714	79,658
25-1022	Mathematical Science Teachers, Postsecondary	120	72,140	50,828	82,795	67,947
25-1052	Chemistry Teachers, Postsecondary	70	75,096	51,009	87,140	69,578
25-1071	Health Specialties Teachers, Postsecondary	140	90,245	52,526	109,105	70,979
25-1072	Nursing Instructors and Teachers, Postsecondary	130	75,354	58,000	84,031	75,146
25-1081	Education Teachers, Postsecondary	NA	69,458	39,247	84,563	68,816
25-1113	Social Work Teachers, Postsecondary	60	72,225	54,145	81,265	70,239
25-1123	English Language and Literature Teachers, Postsecondary	180	61,989	48,873	68,547	64,492
25-1194	Vocational Education Teachers, Postsecondary	120	24.41	15.93	28.65	22.31

			_		_	
CODE	OCCUPATIONAL TITLES	Empl	(\$)Mean	(\$)Entry	(\$)Exp	(\$)Median
25-1199	Postsecondary Teachers, All Other	60	54,237	37,282	62,715	49,992
25-2011	Preschool Teachers, Except Special Education	1,330	11.81	9.13	13.15	11.02
25-2012	Kindergarten Teachers, Except Special Education	400	58,345	40,075	67,481	57,783
25-2021	Elementary School Teachers, Except Special Education	3,790	58,261	41,673	66,555	56,468
25-2022	Middle School Teachers, Except Special and Career/Technical Education	1,110	55,618	40,602	63,126	53,118
25-2031	Secondary School Teachers, Except Special and Career/Technical Education	1,290	59,793	42,148	68,615	58,711
25-2052	Special Education Teachers, Kindergarten and Elementary School	1,000	65,109	47,471	73,928	65,500
25-2054	Special Education Teachers, Secondary School	90	58,824	42,948	66,762	55,166
25-2059	Special Education Teachers, All Other	100	65,303	50,616	72,647	63,094
25-3011	Adult Basic and Secondary Education and Literacy Teachers and Instructors	130	23.56	14.54	28.07	23.49
25-3021	Self-Enrichment Education Teachers	360	20.45	9.07	26.14	18.32
25-3098	Substitute Teachers	NA	13.41	11.58	14.33	13.42
25-3099	Teachers and Instructors, All Other	580	43,964	21,019	55,436	35,830
25-4012	Curators	50	25.68	17.32	29.87	23.94
25-4013	Museum Technicians and Conservators	60	21.13	13.24	25.08	18.21
25-4021	Librarians	300	34.71	24.65	39.74	37.41
25-4031	Library Technicians	130	21.28	15.31	24.27	21.63
25-9011	Audio-Visual and Multimedia Collections Specialists	NA	18.30	11.03	21.93	17.79
25-9031	Instructional Coordinators	450	33.28	21.35	39.25	34.46
25-9041	Teacher Assistants	2,070	28,747	17,970	34,135	28,067
25-9099	Education, Training, and Library Workers, All Other	70	19.62	10.28	24.30	15.56
	, , , , , , , , , , , , , , , , , , ,					
27-0000	Arts, Design, Entertainment, Sports, and Media Occupations	2,450	24.71	12.30	30.91	22.86
27-1011	Art Directors	50	35.63	27.20	39.84	35.52
27-1014	Multimedia Artists and Animators	20	40.50	30.90	45.30	41.55
27-1023	Floral Designers	120	13.51	10.09	15.21	13.73
27-1024	Graphic Designers	280	24.43	17.18	28.05	24.89
27-1025	Interior Designers	100	34.67	22.26	40.88	34.84
27-1026	Merchandise Displayers and Window Trimmers	220	13.39	9.25	15.46	12.00
27-2012	Producers and Directors	100	30.22	20.70	34.99	29.48
27-2022	Coaches and Scouts	310	36,739	19,291	45,463	28,996
27-2023	Umpires, Referees, and Other Sports Officials	70	26,141	17,689	30,367	22,064
	, , , , , , , , , , , , , , , , , , , ,	. •	- , -	,	,	-,

CODE	OCCUPATIONAL TITLES	Empl	(\$)Mean	(\$)Entry	(\$)Exp	(\$)Median
27-2041	Music Directors and Composers	10	22.85	11.63	28.47	17.82
27-2042	Musicians and Singers	NA	26.51	26.43	26.55	26.72
27-3031	Public Relations Specialists	340	32.56	20.76	38.46	29.00
27-3041	Editors	150	31.98	22.21	36.86	31.57
27-3042	Technical Writers	130	34.21	19.32	41.66	32.16
27-3043	Writers and Authors	80	31.54	16.73	38.94	28.40
27-4011	Audio and Video Equipment Technicians	60	23.93	15.92	27.93	21.79
27-4021	Photographers	90	19.82	9.24	25.11	17.28
27-4032	Film and Video Editors	10	20.57	16.62	22.54	18.58
<u>29-0000</u>	Healthcare Practitioners and Technical Occupations	18,230	40.79	21.53	50.42	34.00
29-1011	Chiropractors	50	46.75	26.19	57.03	49.00
29-1021	Dentists, General	220	109.69	78.32	N/A	90.06
29-1031	Dietitians and Nutritionists	80	28.32	21.68	31.64	28.38
29-1041	Optometrists	90	45.45	33.45	51.46	43.17
29-1051	Pharmacists	470	57.42	49.52	61.37	58.49
29-1062	Family and General Practitioners	370	69.68	52.40	78.31	69.64
29-1064	Obstetricians and Gynecologists	60	115.92	95.49	N/A	90.07
29-1065	Pediatricians, General	120	81.95	59.91	92.97	72.90
29-1066	Psychiatrists	70	85.14	25.74	114.85	90.01
29-1069	Physicians and Surgeons, All Other	1,280	89.76	33.80	117.74	90.02
29-1071	Physician Assistants	340	48.74	40.03	53.09	46.99
29-1081	Podiatrists	30	68.86	47.27	79.65	65.84
29-1122	Occupational Therapists	190	37.99	30.97	41.50	36.68
29-1123	Physical Therapists	430	36.81	28.73	40.85	36.33
29-1125	Recreational Therapists	60	19.50	16.45	21.03	17.83
29-1126	Respiratory Therapists	300	32.52	24.88	36.35	30.33
29-1127	Speech-Language Pathologists	400	35.82	23.72	41.87	34.85
29-1128	Exercise Physiologists	20	27.02	20.51	30.27	24.38
29-1131	Veterinarians	140	53.55	35.01	62.82	49.51
29-1141	Registered Nurses	6,850	34.89	28.73	37.97	34.68
29-1161	Nurse Midwives	20	35.05	24.82	40.17	33.77

CODE	OCCUPATIONAL TITLES	Empl	(\$)Mean	(\$)Entry	(\$)Exp	(\$)Median
29-1171	Nurse Practitioners	390	44.97	38.81	48.04	44.28
29-1171	Audiologists	50	41.53	34.60	44.99	44.26
29-1101	Health Diagnosing and Treating Practitioners, All Other	10	33.59	32.20	34.28	33.17
29-1199	Medical and Clinical Laboratory Technologists	280	30.55	25.07	33.29	31.19
29-2011	· •	130	22.93	18.26	25.27	22.38
29-2012	Medical and Clinical Laboratory Technicians	500	35.56	28.46	39.12	37.12
29-2021	Dental Hygienists					
	Cardiovascular Technologists and Technicians	210	24.89	16.48	29.10	23.98
29-2032	Diagnostic Medical Sonographers	100	32.49	28.15	34.66	32.54
29-2033	Nuclear Medicine Technologists	60	35.18	30.28	37.63	34.77
29-2034	Radiologic Technologists	310	28.29	22.50	31.19	28.04
29-2035	Magnetic Resonance Imaging Technologists	240	34.11	30.45	35.94	33.90
29-2041	Emergency Medical Technicians and Paramedics	580	19.00	14.37	21.32	17.25
29-2051	Dietetic Technicians	30	16.43	12.91	18.19	16.31
29-2052	Pharmacy Technicians	490	15.93	10.61	18.59	14.98
29-2056	Veterinary Technologists and Technicians	250	17.90	12.82	20.43	15.29
29-2057	Ophthalmic Medical Technicians	260	18.12	13.69	20.33	18.15
29-2061	Licensed Practical and Licensed Vocational Nurses	1,120	24.23	19.79	26.46	24.35
29-2071	Medical Records and Health Information Technicians	290	19.09	13.94	21.67	19.11
29-2081	Opticians, Dispensing	210	17.49	11.72	20.37	17.17
29-2091	Orthotists and Prosthetists	10	36.10	22.36	42.97	33.86
29-2099	Health Technologists and Technicians, All Other	100	21.23	14.13	24.79	20.08
29-9011	Occupational Health and Safety Specialists	220	37.03	27.02	42.04	35.77
29-9012	Occupational Health and Safety Technicians	20	27.49	19.64	31.41	29.76
29-9091	Athletic Trainers	70	38,868	28,777	43,914	38,888
29-9099	Healthcare Practitioners and Technical Workers, All Other	30	34.74	17.14	43.54	41.17
<u>31-0000</u>	Healthcare Support Occupations	7,030	14.82	11.22	16.62	13.99
31-1011	Home Health Aides	1,140	11.79	9.75	12.81	11.36
31-1014	Nursing Assistants	2,920	13.66	11.81	14.59	13.49
31-2011	Occupational Therapy Assistants	30	34.69	24.53	39.77	38.01
31-2021	Physical Therapist Assistants	90	28.08	20.75	31.74	26.02
31-2022	Physical Therapist Aides	230	11.44	8.77	12.77	10.92

CODE	OCCUPATIONAL TITLES	Empl	(\$)Mean	(\$)Entry	(\$)Exp	(\$)Median
31-9011	Massage Therapists	70	24.82	16.30	29.09	21.68
31-9091	Dental Assistants	580	17.23	12.87	19.41	17.38
31-9092	Medical Assistants	1,140	16.41	12.62	18.31	16.48
31-9093	Medical Equipment Preparers	120	17.52	14.85	18.85	17.27
31-9094	Medical Transcriptionists	80	19.05	15.88	20.64	18.83
31-9096	Veterinary Assistants and Laboratory Animal Caretakers	80	14.22	9.57	16.54	12.69
31-9097	Phlebotomists	NA	19.00	16.01	20.49	18.09
<u>33-0000</u>	Protective Service Occupations	6,300	18.38	9.64	22.74	15.13
33-1012	First-Line Supervisors of Police and Detectives	180	44.64	37.31	48.31	43.53
33-1021	First-Line Supervisors of Fire Fighting and Prevention Workers	30	36.20	29.65	39.48	35.34
33-1099	First-Line Supervisors of Protective Service Workers, All Other	240	21.17	13.94	24.79	19.91
33-2011	Firefighters	270	21.96	15.32	25.29	23.02
33-2021	Fire Inspectors and Investigators	60	20.23	13.77	23.46	19.24
33-3021	Detectives and Criminal Investigators	70	49.17	29.61	58.95	55.96
33-3051	Police and Sheriff's Patrol Officers	1,040	31.97	25.02	35.45	31.87
33-9021	Private Detectives and Investigators	30	27.57	23.22	29.74	26.01
33-9032	Security Guards	3,070	11.89	8.95	13.36	11.10
33-9091	Crossing Guards	260	14.45	11.51	15.92	14.91
33-9092	Lifeguards, Ski Patrol, and Other Recreational Protective Service Workers	130	9.33	8.04	9.97	9.01
33-9099	Protective Service Workers, All Other	190	15.86	9.92	18.83	15.51
<u>35-0000</u>	Food Preparation and Serving-Related Occupations	22,410	10.72	8.07	12.05	9.37
35-1011	Chefs and Head Cooks	130	25.55	18.93	28.86	25.29
35-1012	First-Line Supervisors of Food Preparation and Serving Workers	1,670	18.13	12.09	21.15	18.06
35-2011	Cooks, Fast Food	NA	10.52	9.45	11.05	10.60
35-2012	Cooks, Institution and Cafeteria	1,530	14.12	11.30	15.52	14.08
35-2014	Cooks, Restaurant	2,160	11.91	9.46	13.14	11.46
35-2015	Cooks, Short Order	NA	11.54	9.20	12.71	11.99
35-2021	Food Preparation Workers	940	10.04	8.10	11.01	9.80
35-3011	Bartenders	1,130	9.61	8.07	10.38	9.08
35-3021	Combined Food Preparation and Serving Workers, Including Fast Food	6,750	8.69	8.07	9.00	8.59

CODE	OCCUPATIONAL TITLES	Empl	(\$)Mean	(\$)Entry	(\$)Exp	(\$)Median
35-3022	Counter Attendants, Cafeteria, Food Concession, and Coffee Shop	420	10.59	8.45	11.65	10.32
35-3031	Waiters and Waitresses	4,230	10.28	8.06	11.40	9.49
35-3041	Food Servers, Nonrestaurant	380	11.57	8.49	13.11	11.57
35-9011	Dining Room and Cafeteria Attendants and Bartender Helpers	570	8.34	8.07	8.48	8.52
35-9021	Dishwashers	1,160	9.12	8.08	9.64	8.95
35-9031	Hosts and Hostesses, Restaurant, Lounge, and Coffee Shop	1,010	8.66	8.08	8.95	8.68
35-9099	Food Preparation and Serving Related Workers, All Other	100	13.47	9.48	15.47	12.27
<u>37-0000</u>	Building and Grounds Cleaning and Maintenance Occupations	8,360	13.75	8.87	16.19	12.61
37-1011	First-Line Supervisors of Housekeeping and Janitorial Workers	380	22.01	15.37	25.33	21.41
37-1012	First-Line Supervisors of Landscaping and Groundskeeping Workers	180	27.71	20.26	31.43	27.92
37-2011	Janitors and Cleaners, Except Maids and Housekeeping Cleaners	4,420	14.05	9.10	16.53	13.58
37-2012	Maids and Housekeeping Cleaners	1,670	10.25	8.07	11.34	9.94
37-2021	Pest Control Workers	110	19.60	13.09	22.85	20.37
37-3011	Landscaping and Groundskeeping Workers	1,570	12.54	9.20	14.22	11.54
<u>39-0000</u>	Personal Care and Service Occupations	7,130	12.75	8.10	15.07	11.00
39-1021	First-Line Supervisors of Personal Service Workers	320	18.96	11.11	22.89	18.42
39-2011	Animal Trainers	30	19.45	12.62	22.86	19.71
39-2021	Nonfarm Animal Caretakers	570	10.39	8.06	11.56	9.26
39-3091	Amusement and Recreation Attendants	420	8.97	8.07	9.42	8.75
39-3093	Locker Room, Coatroom, and Dressing Room Attendants	NA	8.93	8.10	9.35	8.73
39-4021	Funeral Attendants	60	13.26	8.95	15.42	14.87
39-4031	Morticians, Undertakers, and Funeral Directors	30	30.96	19.45	36.72	27.45
39-5092	Manicurists and Pedicurists	NA	10.50	10.01	10.75	10.42
39-5093	Shampooers	180	8.08	8.06	8.09	8.40
39-5094	Skincare Specialists	20	13.43	10.01	15.14	13.14
39-7011	Tour Guides and Escorts	NA	12.62	10.26	13.80	12.92
39-9011	Childcare Workers	NA	10.24	8.03	11.35	9.43
39-9021	Personal Care Aides	690	12.74	10.12	14.05	12.21
39-9032	Recreation Workers	580	11.96	8.76	13.55	11.41

CODE	OCCUPATIONAL TITLES	Empl	(\$)Mean	(\$)Entry	(\$)Exp	(\$)Median
39-9041	Residential Advisors	260	11.43	8.51	12.89	10.56
39-9099	Personal Care and Service Workers, All Other	90	12.24	8.14	14.29	12.13
41-0000	Sales and Related Occupations	30,340	20.14	8.40	26.01	13.84
41-1011	First-Line Supervisors of Retail Sales Workers	2,230	22.48	14.99	26.23	20.63
41-1012	First-Line Supervisors of Non-Retail Sales Workers	530	45.15	27.24	54.11	42.16
41-2011	Cashiers	6,860	9.89	8.13	10.77	9.11
41-2021	Counter and Rental Clerks	660	17.90	10.02	21.84	17.71
41-2022	Parts Salespersons	450	16.93	10.34	20.23	15.91
41-2031	Retail Salespersons	9,830	11.93	8.13	13.83	
41-3011	Advertising Sales Agents	200	23.51	15.49	27.52	22.96
41-3021	Insurance Sales Agents	860	32.12	14.77	40.80	23.78
41-3031	Securities, Commodities, and Financial Services Sales Agents	1,280	46.29	20.86	59.00	36.71
41-3041	Travel Agents	120	17.28	11.58	20.13	16.85
41-3099	Sales Representatives, Services, All Other	1,870	30.06	14.26	37.96	25.77
41-4011	Sales Reps., Wholesale and Manuf., Technical and Scientific Products	1,200	51.48	32.27	61.09	49.21
41-4012	Sales Reps., Wholesale and Manuf., Except Technical and Scientific Products	3,100	29.04	18.62	34.24	25.82
41-9011	Demonstrators and Product Promoters	170	16.48	13.29	18.08	16.38
41-9021	Real Estate Brokers	NA	24.98	19.22	27.85	22.15
41-9022	Real Estate Sales Agents	460	29.87	14.54	37.54	24.63
41-9031	Sales Engineers	NA	55.04	36.92	64.10	51.88
41-9041	Telemarketers	NA	12.52	10.04	13.77	11.48
41-9099	Sales and Related Workers, All Other	120	22.47	9.07	29.17	17.46
43-0000	Office and Administrative Support Occupations	49,620	17.91	11.20	21.27	16.82
43-1011	First-Line Supervisors of Office and Administrative Support Workers	3,760	28.58	19.45	33.14	26.51
43-2011	Switchboard Operators, Including Answering Service	260	13.92	11.41	15.18	13.96
43-3021	Billing and Posting Clerks	1,670	17.21	12.85	19.39	16.99
43-3031	Bookkeeping, Accounting, and Auditing Clerks	3,820	19.58	14.24	22.24	19.35
43-3051	Payroll and Timekeeping Clerks	370	21.03	15.98	23.56	20.97
43-3061	Procurement Clerks	100	21.76	16.38	24.46	22.40
43-3071	Tellers	1,600	12.52	10.41	13.58	11.88

CODE	OCCUPATIONAL TITLES	Empl	(\$)Mean	(\$)Entry	(\$)Exp	(\$)Median
43-3099	Financial Clerks, All Other	210	21.43	16.19	24.06	20.59
43-4011	Brokerage Clerks	NA	21.43	13.81	25.39	23.21
43-4011	Court, Municipal, and License Clerks	380	16.29	12.82	18.03	16.24
43-4041	Credit Authorizers, Checkers, and Clerks	NA	17.63	13.15	19.86	17.36
43-4051	Customer Service Representatives	5,290	18.50	13.13	21.21	17.59
43-4061	Eligibility Interviewers, Government Programs	100	17.69	13.14	19.97	16.77
43-4001	File Clerks	430	12.91	9.09	14.83	12.64
43-4071	Hotel, Motel, and Resort Desk Clerks	210	9.99	8.17	10.91	9.45
43-4111	Interviewers, Except Eligibility and Loan	360	17.68	15.25	18.90	17.42
43-4111	Library Assistants, Clerical	310	9.66	8.18	10.40	9.29
43-4121	Loan Interviewers and Clerks	990	18.97	12.88	22.02	19.27
43-4141	New Accounts Clerks	150	20.01	12.00	23.54	19.27
43-4151	Order Clerks	310	17.85	13.51	20.02	18.82
43-4161	Human Resources Assistants, Except Payroll and Timekeeping	200	17.80	13.00	20.02	18.01
43-4171	Receptionists and Information Clerks	1,490	12.60	9.39	14.21	12.14
43-4171	Reservation and Transportation Ticket Agents and Travel Clerks	40	13.64	9.39	15.90	14.25
43-4199	· · · · · · · · · · · · · · · · · · ·	130	18.50	13.00	21.26	18.36
43-4199	Information and Record Clerks, All Other					12.57
	Couriers and Messengers	260	14.04	8.92	16.60	
43-5031	Police, Fire, and Ambulance Dispatchers	130 370	20.71	16.74 13.41	22.69 20.76	20.43 17.90
43-5032	Dispatchers, Except Police, Fire, and Ambulance		18.31			
43-5041	Meter Readers, Utilities	70	22.91	17.94	25.40	23.70
43-5051	Postal Service Meil Corriers	130	23.73	18.96	26.11	25.88
43-5052	Postal Service Mail Carriers	570	24.98	20.55	27.20	27.16
43-5053	Postal Service Mail Sorters, Processors, and Processing Machine Operators	400	23.95	19.96	25.94	25.88
43-5061	Production, Planning, and Expediting Clerks	390	23.03	15.27	26.91	23.38
43-5071	Shipping, Receiving, and Traffic Clerks	1,480	15.28	9.67	18.08	14.71
43-5081	Stock Clerks and Order Fillers	3,870	11.40	8.12	13.04	10.43
43-5111	Weighers, Measurers, Checkers, and Samplers, Recordkeeping	60	14.48	10.60	16.42	14.55
43-6011	Executive Secretaries and Executive Administrative Assistants	840	27.61	21.70	30.56	26.97
43-6012	Legal Secretaries	990	25.43	17.38	29.45	25.62
43-6013	Medical Secretaries	2,920	16.39	12.52	18.32	16.37
43-6014	Secretaries and Administrative Assistants, Except Legal, Medical, and Executive	4,440	18.75	13.36	21.45	17.75

36


CODE C	OCCUPATIONAL TITLES	Empl	(\$)Mean	(\$)Entry	(\$)Exp	(\$)Median
43-9011 C	Computer Operators	310	20.20	13.78	23.41	20.63
43-9021 D	Data Entry Keyers	660	14.27	11.77	15.53	13.60
43-9022 W	Vord Processors and Typists	90	22.78	17.65	25.34	21.87
43-9041 In	nsurance Claims and Policy Processing Clerks	740	20.16	15.41	22.54	20.04
43-9051 N	Mail Clerks and Mail Machine Operators, Except Postal Service	330	14.70	10.27	16.91	14.64
43-9061 O	Office Clerks, General	4,350	13.43	8.90	15.69	12.98
43-9071 O	Office Machine Operators, Except Computer	430	13.80	10.54	15.43	13.56
43-9199 O	Office and Administrative Support Workers, All Other	450	16.84	9.91	20.31	17.16
45-0000 F	arming, Fishing, and Forestry Occupations	310	14.35	8.29	17.37	11.62
45-1011 F	First-Line Supervisors of Farming, Fishing, and Forestry Workers	NA	26.61	20.55	29.63	26.53
45-2011 A	Agricultural Inspectors	20	19.57	16.50	21.10	17.39
47-0000 C	Construction and Extraction Occupations	10,060	23.21	14.29	27.67	21.86
47-1011 F	First-Line Supervisors of Construction Trades and Extraction Workers	910	32.13	23.27	36.57	31.96
47-2011 B	Boilermakers	NA	24.02	17.32	27.37	24.96
47-2021 B	Brickmasons and Blockmasons	140	24.12	19.96	26.21	24.37
47-2031 C	Carpenters	1,130	22.68	16.80	25.62	21.75
47-2041 C	Carpet Installers	NA	17.69	12.68	20.20	17.79
47-2042 F	Floor Layers, Except Carpet, Wood, and Hard Tiles	40	19.12	12.58	22.39	20.23
47-2051 C	Cement Masons and Concrete Finishers	240	21.31	15.20	24.36	20.35
47-2061 C	Construction Laborers	1,310	15.20	11.30	17.14	14.13
47-2071 P	Paving, Surfacing, and Tamping Equipment Operators	220	22.38	16.46	25.34	21.06
47-2073 O	Operating Engineers and Other Construction Equipment Operators	670	20.39	14.92	23.13	19.94
47-2081 D	Drywall and Ceiling Tile Installers	NA	20.35	14.87	23.09	19.40
47-2111 E	Electricians	1,460	27.64	17.47	32.73	27.72
47-2131 Ir	nsulation Workers, Floor, Ceiling, and Wall	NA	17.58	13.57	19.59	18.46
47-2132 Ir	nsulation Workers, Mechanical	70	23.52	17.03	26.77	22.19
47-2141 P	Painters, Construction and Maintenance	420	19.35	14.68	21.68	19.31
	Pipelayers	50	17.53	13.52	19.54	17.10
	Plumbers, Pipefitters, and Steamfitters	NA	29.20	21.70	32.94	28.99
	Roofers	100	18.36	15.94	19.57	17.49

CODE	OCCUPATIONAL TITLES	Empl	(\$)Mean	(\$)Entry	(\$)Exp	(\$)Median
47-2211	Sheet Metal Workers	200	25.65	17.88	29.54	26.52
47-2211	Structural Iron and Steel Workers	NA	26.42	19.98	29.64	26.20
47-3011	HelpersBrick-, Block-, Stonemasons, and Tile and Marble Setters	40	15.67	11.48	17.77	16.18
47-3011	HelpersCarpenters	130	12.55	10.37	13.64	12.21
47-3012	HelpersElectricians	40	13.66	12.24	14.38	13.34
47-3013	HelpersPainters, Paperhangers, Plasterers, and Stucco Masons	NA	13.58	10.64	15.05	13.25
47-3015	HelpersPipelayers, Plumbers, Pipefitters, and Steamfitters	80	13.66	10.13	15.42	13.08
47-3019	Helpers, Construction Trades, All Other	NA	12.60	9.53	14.14	11.40
47-4011	Construction and Building Inspectors	230	30.59	21.37	35.21	27.32
47-4011	Hazardous Materials Removal Workers	80	18.40	14.49	20.35	17.29
47-4051	Highway Maintenance Workers	60	19.51	13.90	22.32	19.78
47-4099	Construction and Related Workers, All Other	110	20.60	15.65	23.08	18.95
47-4033	Construction and iveraged workers, All Other	110	20.00	13.03	23.00	10.93
49-0000	Installation, Maintenance, and Repair Occupations	9,510	23.40	14.29	27.95	22.61
49-1011	First-Line Supervisors of Mechanics, Installers, and Repairers	750	33.56	24.57	38.06	33.02
49-2011	Computer, Automated Teller, and Office Machine Repairers	400	17.77	13.05	20.13	17.16
49-2021	Radio, Cellular, and Tower Equipment Installers and Repairers	NA	23.19	15.99	26.79	22.31
49-2022	Telecommunications Equipment Installers and Repairers, Except Line Installers	220	27.78	19.07	32.14	26.03
49-2094	Electrical and Electronics Repairers, Commercial and Industrial Equipment	160	31.31	28.25	32.83	32.33
49-2096	Electronic Equipment Installers and Repairers, Motor Vehicles	90	14.63	11.40	16.25	15.06
49-2097	Electronic Home Entertainment Equipment Installers and Repairers	NA	18.62	12.76	21.55	17.47
49-2098	Security and Fire Alarm Systems Installers	150	21.88	16.15	24.75	21.29
49-3011	Aircraft Mechanics and Service Technicians	270	26.83	19.85	30.31	26.86
49-3021	Automotive Body and Related Repairers	220	19.58	13.41	22.67	17.65
49-3023	Automotive Service Technicians and Mechanics	1,040	20.07	13.10	23.56	18.71
49-3031	Bus and Truck Mechanics and Diesel Engine Specialists	270	23.35	18.15	25.95	23.30
49-3042	Mobile Heavy Equipment Mechanics, Except Engines	200	23.10	17.48	25.90	23.39
49-3043	Rail Car Repairers	50	18.10	16.28	19.00	17.94
49-3052	Motorcycle Mechanics	20	21.74	15.33	24.94	23.52
49-3053	Outdoor Power Equipment and Other Small Engine Mechanics	100	17.14	12.13	19.65	17.12
49-3093	Tire Repairers and Changers	NA	19.41	16.80	20.72	20.22
49-9011	Mechanical Door Repairers	NA	16.77	10.79	19.77	16.13

CODE	OCCUPATIONAL TITLES	Empl	(\$)Mean	(\$)Entry	(\$)Exp	(\$)Median
10.0010	Ocatival and Makes hastallans and Danainana Foreigh Mackaginal Dana	00	00.04	00.07	00.00	04.00
49-9012	Control and Valve Installers and Repairers, Except Mechanical Door	60	30.61	23.87	33.99	31.60
49-9021	Heating, Air Conditioning, and Refrigeration Mechanics and Installers	1,000	25.31	19.29	28.32	25.01
49-9031	Home Appliance Repairers	90	17.36	11.73	20.18	16.06
49-9041	Industrial Machinery Mechanics	490	27.42	21.47	30.40	27.42
49-9043	Maintenance Workers, Machinery	30	21.61	12.81	26.01	18.70
49-9044	Millwrights	90	27.43	22.74	29.78	27.38
49-9051	Electrical Power-Line Installers and Repairers	230	34.18	26.05	38.24	35.33
49-9052	Telecommunications Line Installers and Repairers	380	29.16	21.26	33.11	31.67
49-9069	Precision Instrument and Equipment Repairers, All Other	110	26.55	20.97	29.34	24.72
49-9071	Maintenance and Repair Workers, General	2,160	20.32	13.26	23.85	19.13
49-9091	Coin, Vending, and Amusement Machine Servicers and Repairers	30	13.63	13.43	13.73	13.62
49-9094	Locksmiths and Safe Repairers	40	19.26	13.06	22.37	16.64
49-9098	HelpersInstallation, Maintenance, and Repair Workers	290	10.87	8.12	12.24	10.46
49-9099	Installation, Maintenance, and Repair Workers, All Other	250	19.33	11.21	23.38	18.92
<u>51-0000</u>	Production Occupations	8,840	19.37	11.15	23.47	17.77
51-1011	First-Line Supervisors of Production and Operating Workers	680	32.24	22.31	37.21	31.52
51-2022	Electrical and Electronic Equipment Assemblers	480	15.57	10.15	18.28	16.21
51-2023	Electromechanical Equipment Assemblers	30	19.96	14.94	22.46	18.14
51-2041	Structural Metal Fabricators and Fitters	90	19.21	14.64	21.50	19.72
51-2092	Team Assemblers	NA	14.56	10.31	16.68	13.99
51-2099	Assemblers and Fabricators, All Other	310	13.14	9.57	14.93	12.88
51-3011	Bakers	340	13.21	8.70	15.47	12.84
51-3021	Butchers and Meat Cutters	230	16.62	10.09	19.89	17.51
51-3023	Slaughterers and Meat Packers	30	10.27	8.22	11.30	9.54
51-3092	Food Batchmakers	10	9.89	8.15	10.76	8.89
51-4011	Computer-Controlled Machine Tool Operators, Metal and Plastic	210	19.27	14.93	21.44	18.71
51-4021	Extruding and Drawing Machine Operators and Tenders, Metal and Plastic	130	17.21	12.96	19.34	16.17
51-4031	Cutting, Punching, and Press Machine Operators, Metal and Plastic	160	17.91	13.04	20.35	17.42
51-4033	Grinding, Lapping, Polishing, and Buffing Mach. Tool Operators, Metal and Plastic	NA	14.28	13.30	14.77	13.75
51-4041	Machinists	350	26.84	23.98	28.27	27.00
51-4121	Welders, Cutters, Solderers, and Brazers	290	23.59	17.03	26.87	23.59

CODE	OCCUPATIONAL TITLES	Empl	(\$)Mean	(\$)Entry	(\$)Exp	(\$)Median
51-4122	Welding, Soldering, and Brazing Machine Setters, Operators, and Tenders	20	17.80	15.12	19.15	17.83
51-5111	Prepress Technicians and Workers	40	20.83	16.38	23.05	19.90
51-5112	Printing Press Operators	250	20.28	12.12	24.36	20.96
51-5113	Print Binding and Finishing Workers	70	14.83	8.06	18.22	12.97
51-6011	Laundry and Dry-Cleaning Workers	370	11.13	9.45	11.97	11.02
51-6021	Pressers, Textile, Garment, and Related Materials	120	8.97	8.18	9.37	9.04
51-6031	Sewing Machine Operators	20	15.15	11.17	17.14	13.72
51-6052	Tailors, Dressmakers, and Custom Sewers	NA	13.93	10.07	15.87	13.48
51-6093	Upholsterers	NA	25.80	24.56	26.42	26.43
51-7011	Cabinetmakers and Bench Carpenters	70	19.45	15.46	21.44	19.99
51-8021	Stationary Engineers and Boiler Operators	40	27.59	21.26	30.76	29.13
51-8031	Water and Wastewater Treatment Plant and System Operators	80	22.21	16.93	24.85	21.44
51-8091	Chemical Plant and System Operators	120	29.97	25.11	32.40	30.76
51-9011	Chemical Equipment Operators and Tenders	600	27.39	21.97	30.10	27.91
51-9012	Separating, Filtering, Clarifying, Precipitating, and Still Machine Operators	100	15.53	9.48	18.55	13.64
51-9021	Crushing, Grinding, and Polishing Machine Setters, Operators, and Tenders	30	16.97	12.99	18.96	16.50
51-9023	Mixing and Blending Machine Setters, Operators, and Tenders	40	19.69	13.57	22.75	19.75
51-9032	Cutting and Slicing Machine Setters, Operators, and Tenders	80	17.92	13.41	20.17	19.20
51-9041	Extruding, Forming, Pressing, and Compacting Machine Operators	NA	16.85	12.33	19.10	16.39
51-9061	Inspectors, Testers, Sorters, Samplers, and Weighers	820	17.48	12.84	19.81	14.73
51-9081	Dental Laboratory Technicians	70	19.25	15.01	21.38	17.61
51-9083	Ophthalmic Laboratory Technicians	20	14.29	10.86	16.01	12.76
51-9111	Packaging and Filling Machine Operators and Tenders	NA	17.90	8.97	22.36	16.19
51-9121	Coating, Painting, and Spraying Machine Setters, Operators, and Tenders	40	22.98	15.08	26.92	20.94
51-9122	Painters, Transportation Equipment	90	19.82	16.09	21.68	17.48
51-9151	Photographic Process Workers and Processing Machine Operators	NA	11.38	8.10	13.01	9.87
51-9191	Adhesive Bonding Machine Operators and Tenders	20	15.38	10.99	17.57	14.54
51-9198	HelpersProduction Workers	NA	13.31	8.42	15.76	12.51
51-9199	Production Workers, All Other	20	17.03	9.23	20.93	16.72

CODE	OCCUPATIONAL TITLES	Empl	(\$)Mean	(\$)Entry	(\$)Exp	(\$)Median
<u>53-0000</u>	<u>Transportation and Material Moving Occupations</u>	15,430	15.75	8.92	19.16	13.91
53-1021	First-Line Supervisors of Helpers, Laborers, and Material Movers, Hand	300	24.06	16.15	28.01	21.67
53-1031	First-Line Supervisors of Transportation and Vehicle Operators	400	26.74	19.43	30.40	26.00
53-2012	Commercial Pilots	NA	91,066	62,064	105,568	92,386
53-3011	Ambulance Drivers and Attendants, Except Emergency Medical Technicians	50	13.17	11.68	13.91	13.18
53-3022	Bus Drivers, School or Special Client	1,100	15.46	12.86	16.76	15.51
53-3031	Driver/Sales Workers	910	10.17	8.17	11.16	8.91
53-3032	Heavy and Tractor-Trailer Truck Drivers	1,890	22.46	16.24	25.57	21.87
53-3033	Light Truck or Delivery Services Drivers	1,630	15.26	9.19	18.30	13.61
53-3041	Taxi Drivers and Chauffeurs	360	12.65	9.41	14.27	11.95
53-3099	Motor Vehicle Operators, All Other	150	13.95	9.95	15.95	13.17
53-5011	Sailors and Marine Oilers	80	17.99	11.96	21.00	17.46
53-5021	Captains, Mates, and Pilots of Water Vessels	40	35.38	25.59	40.28	33.08
53-6021	Parking Lot Attendants	360	10.20	8.06	11.27	9.61
53-6031	Automotive and Watercraft Service Attendants	90	13.23	8.16	15.77	11.56
53-6051	Transportation Inspectors	160	18.90	12.89	21.91	14.23
53-7021	Crane and Tower Operators	110	20.41	16.29	22.48	18.38
53-7032	Excavating and Loading Machine and Dragline Operators	40	20.10	13.73	23.29	20.95
53-7051	Industrial Truck and Tractor Operators	770	15.87	11.31	18.15	14.59
53-7061	Cleaners of Vehicles and Equipment	540	10.18	8.16	11.19	9.46
53-7062	Laborers and Freight, Stock, and Material Movers, Hand	4,620	12.60	8.29	14.76	11.00
53-7063	Machine Feeders and Offbearers	NA	15.66	11.95	17.52	16.28
53-7064	Packers and Packagers, Hand	790	10.41	8.05	11.59	9.83
53-7081	Refuse and Recyclable Material Collectors	290	17.77	12.61	20.36	17.57



Kent County Top Occupations

Employment

Figure 4— Kent County SOC 2,620 Retail Salespersons 41-2031 occupations with the highest 1,960 employment levels Food Prep/Serving Workers 35-2021 1,910 **Cashiers 41-2011** 1,300 Secretaries 43-6014 1,290 Waiters and Waitresses 35-3031 1,260 Office Clerks, General 43-9061 1,130 Janitors and Cleaners 37-2011 1,100 Registered Nurses 29-1141 1,060 Nursing Assistants 31-1014 1,000 Laborers and Material Movers 53-7062 500 1,500 2,000 2,500 1,000

Kent County Highest Paid Occupations

CODE	OCCUPATIONAL TITLES	(\$)Mean	Empl
29-1021	Dentists, General	103.70	30
29-1069	Physicians and Surgeons, All Other	101.21	NA
11-2021	Marketing Managers	83.96	10
29-1062	Family and General Practitioners	68.32	50
11-9041	Architectural and Engineering Managers	63.16	50
11-2022	Sales Managers	60.51	70
23-1011	Lawyers	58.74	200
29-1051	Pharmacists	58.58	110
11-3031	Financial Managers	57.94	100
29-1041	Optometrists	55.94	NA

Figure 5 - Kent County occupations with the highest mean hourly wage

CODE	OCCUPATIONAL TITLES	Empl	(\$)Mean	(\$)Entry	(\$)Exp	(\$)Median
00-0000	Total all occupations	60,330	20.20	9.43	25.59	16.15
11-0000	Management Occupations	2,280	55.41	31.61	67.31	47.83
11-1021	General and Operations Managers	460	54.89	35.34	64.67	47.43
11-1031	Legislators	70	44,785	33,799	50,279	44,942
11-2021	Marketing Managers	10	83.96	60.39	95.74	76.99
11-2022	Sales Managers	70	60.51	43.85	68.84	55.93
11-3011	Administrative Services Managers	80	43.80	32.35	49.52	42.27
11-3021	Computer and Information Systems Managers	90	48.88	36.05	55.30	48.34
11-3031	Financial Managers	100	57.94	35.36	69.24	46.84
11-3051	Industrial Production Managers	50	50.51	40.81	55.36	50.94
11-3071	Transportation, Storage, and Distribution Managers	40	43.42	33.31	48.47	42.71
11-3121	Human Resources Managers	50	45.60	33.63	51.58	41.31
11-9021	Construction Managers	40	50.59	39.16	56.31	50.68
11-9031	Education Administrators, Preschool and Childcare Center/Program	20	24.05	16.57	27.78	20.78
11-9041	Architectural and Engineering Managers	50	63.16	48.40	70.54	54.41
11-9051	Food Service Managers	70	35.01	22.82	41.11	33.33
11-9081	Lodging Managers	10	39.01	31.81	42.61	40.70
11-9111	Medical and Health Services Managers	120	42.25	33.34	46.71	37.80
11-9121	Natural Sciences Managers	30	47.66	40.50	51.24	48.18
11-9131	Postmasters and Mail Superintendents	10	35.00	29.92	37.54	35.94
11-9141	Property, Real Estate, and Community Association Managers	20	27.56	20.39	31.15	22.11
11-9151	Social and Community Service Managers	150	28.63	23.83	31.03	28.27
11-9199	Managers, All Other	120	55.17	40.39	62.56	48.90
13-0000	Business and Financial Operations Occupations	2,330	29.36	19.18	34.44	27.58
13-1022	Wholesale and Retail Buyers, Except Farm Products	20	28.68	17.85	34.09	27.70
13-1023	Purchasing Agents, Except Wholesale, Retail, and Farm Products	90	28.57	21.41	32.15	26.77
13-1031	Claims Adjusters, Examiners, and Investigators	30	34.52	23.91	39.82	34.36
13-1051	Cost Estimators	100	30.35	18.44	36.30	25.60
13-1071	Human Resources Specialists	250	27.26	19.68	31.06	25.21
13-1081	Logisticians	60	33.42	26.54	36.86	33.23
13-1111	Management Analysts	210	28.67	22.30	31.85	26.81
13-1121	Meeting, Convention, and Event Planners	20	22.71	16.98	25.57	22.52
13-1131	Fundraisers	10	28.27	23.57	30.63	27.85

CODE	OCCUPATIONAL TITLES	Empl	(\$)Mean	(\$)Entry	(\$)Exp	(\$)Median
CODE	OCCUPATIONAL TITLES	шрі	(\$)INICALI	(Φ)LIIII y	(φ)LXP	(\$)IVIEGIAII
13-1141	Compensation, Benefits, and Job Analysis Specialists	20	29.53	19.32	34.64	24.44
13-1151	Training and Development Specialists	NA NA	30.80	22.04	35.18	29.33
13-1161	Market Research Analysts and Marketing Specialists	50	34.49	19.89	41.79	32.72
13-1199	Business Operations Specialists, All Other	190	32.12	22.01	37.17	31.40
13-2011	Accountants and Auditors	460	26.96	19.21	30.83	25.04
13-2031	Budget Analysts	60	28.86	21.86	32.36	28.27
13-2051	Financial Analysts	20	31.39	20.16	37.00	35.34
13-2052	Personal Financial Advisors	50	41.80	19.52	52.94	37.63
13-2061	Financial Examiners	30	33.36	25.97	37.05	33.75
13-2072	Loan Officers	60	31.86	18.99	38.30	30.12
13-2081	Tax Examiners and Collectors, and Revenue Agents	20	25.53	17.64	29.47	23.08
<u>15-0000</u>	Computer and Mathematical Occupations	860	31.48	21.28	36.57	30.11
15-1121	Computer Systems Analysts	150	37.79	28.78	42.30	39.21
15-1122	Information Security Analysts	40	36.71	27.22	41.46	36.74
15-1131	Computer Programmers	140	31.68	25.47	34.79	31.24
15-1132	Software Developers, Applications	50	44.27	33.65	49.58	42.52
15-1134	Web Developers	20	25.02	17.02	29.02	25.64
15-1141	Database Administrators	30	34.42	25.26	39.00	30.72
15-1142	Network and Computer Systems Administrators	140	25.07	19.01	28.11	24.89
15-1143	Computer Network Architects	60	39.17	29.68	43.92	38.21
15-1151	Computer User Support Specialists	130	23.42	15.95	27.16	23.34
15-1152	Computer Network Support Specialists	30	24.92	21.59	26.58	24.30
15-2041	Statisticians	10	26.22	15.76	31.45	18.89
17-0000	Architecture and Engineering Occupations	770	30.88	19.48	36.58	30.16
17-1011	Architects, Except Landscape and Naval	20	33.59	26.60	37.08	33.55
17-1022	Surveyors	20	30.70	25.60	33.24	31.00
17-2051	Civil Engineers	200	35.37	27.64	39.23	34.60
17-2071	Electrical Engineers	10	40.65	30.97	45.49	38.63
17-2081	Environmental Engineers	40	32.45	26.31	35.51	32.31
17-2112	Industrial Engineers	60	40.68	31.40	45.32	39.83
17-2141	Mechanical Engineers	NA	43.42	36.99	46.64	42.24
17-3011	Architectural and Civil Drafters	50	21.27	16.38	23.71	20.77
17-3022	Civil Engineering Technicians	160	21.16	14.89	24.30	20.84

CODE	OCCUPATIONAL TITLES	Empl	(\$)Mean	(\$)Entry	(\$)Exp	(\$)Median
17-3029	Engineering Technicians, Except Drafters, All Other	10	31.54	26.18	34.22	31.38
17-3031	Surveying and Mapping Technicians	40	19.35	14.99	21.53	18.95
<u>19-0000</u>	Life, Physical, and Social Science Occupations	620	28.29	17.57	33.65	26.76
19-1031	Conservation Scientists	20	26.35	16.19	31.43	23.33
19-2041	Environmental Scientists and Specialists, Including Health	140	27.96	20.77	31.56	26.18
19-3011	Economists	20	32.04	24.56	35.78	30.20
19-3031	Clinical, Counseling, and School Psychologists	NA	26.15	8.28	35.09	30.13
19-3051	Urban and Regional Planners	100	29.10	23.76	31.77	28.27
19-4031	Chemical Technicians	20	17.58	15.30	18.72	16.90
19-4091	Environmental Science and Protection Technicians, Including Health	30	18.23	14.83	19.93	17.19
<u>21-0000</u>	Community and Social Services Occupations	1,140	20.79	13.91	24.22	19.97
21-1012	Educational, Guidance, School, and Vocational Counselors	170	28.57	20.48	32.61	28.74
21-1014	Mental Health Counselors	80	18.16	14.18	20.15	17.41
21-1015	Rehabilitation Counselors	50	16.70	13.05	18.53	16.14
21-1021	Child, Family, and School Social Workers	240	17.29	12.55	19.67	17.45
21-1022	Healthcare Social Workers	70	23.81	17.95	26.73	23.42
21-1023	Mental Health and Substance Abuse Social Workers	60	25.55	20.50	28.08	25.12
21-1029	Social Workers, All Other	20	31.08	22.28	35.48	32.38
21-1091	Health Educators	NA	29.70	18.88	35.11	29.69
21-1093	Social and Human Service Assistants	100	14.93	11.82	16.48	14.37
21-1094	Community Health Workers	NA	14.36	10.50	16.29	14.24
21-1099	Community and Social Service Specialists, All Other	60	15.15	10.84	17.31	14.28
23-0000	Legal Occupations	480	39.95	18.32	50.76	30.81
23-1011	Lawyers	200	58.74	36.19	70.01	49.85
23-2011	Paralegals and Legal Assistants	120	20.88	16.60	23.02	20.22
23-2093	Title Examiners, Abstractors, and Searchers	NA	16.85	16.49	17.03	16.81
23-2099	Legal Support Workers, All Other	70	23.80	16.27	27.56	23.71
<u>25-0000</u>	Education, Training, and Library Occupations	4,790	25.58	13.93	31.41	24.72
25-1194	Vocational Education Teachers, Postsecondary	20	28.81	20.63	32.90	28.06
25-2011	Preschool Teachers, Except Special Education	300	11.00	8.25	12.38	10.58
25-3099	Teachers and Instructors, All Other	60	50,374	25,543	62,790	

CODE	OCCUPATIONAL TITLES	Empl	(\$)Mean	(\$)Entry	(\$)Exp	(\$)Median
05 4004	Librariana	100	00.05	04.00	00.40	05.77
25-4021	Librarians	120	26.05	21.89	28.12	25.77
25-4031	Library Technicians	40	15.90	12.90	17.40	15.62
25-9031	Instructional Coordinators	150	34.64	26.70	38.62	35.05
25-9041	Teacher Assistants	610	30,038	20,543	34,786	29,148
25-9099	Education, Training, and Library Workers, All Other	60	17.05	10.94	20.10	17.14
27-0000	Arts, Design, Entertainment, Sports, and Media Occupations	530	21.09	10.59	26.34	19.02
27-1023	Floral Designers	20	12.85	9.58	14.48	11.59
27-1023	Graphic Designers	60	15.70	9.55	18.78	15.61
27-1024	Merchandise Displayers and Window Trimmers	50	13.70	9.08	15.16	12.72
27-1020	Coaches and Scouts	NA	36,255	17,018	45,874	22,733
27-3031	Public Relations Specialists	130	29.64	19.55	34.68	24.84
27-3031	Editors	40	20.98	15.35	23.79	18.68
27-3041	Writers and Authors	20	29.57	16.49	36.11	24.13
21-3043	Willers and Admors	20	29.31	10.49	30.11	24.13
<u>29-0000</u>	Healthcare Practitioners and Technical Occupations	3,600	35.42	16.58	44.83	28.33
29-1011	Chiropractors	20	44.72	29.89	52.14	41.29
29-1021	Dentists, General	30	103.70	68.11	121.49	90.04
29-1031	Dietitians and Nutritionists	10	22.99	18.37	25.31	20.93
29-1041	Optometrists	NA	55.94	38.27	64.77	54.74
29-1051	Pharmacists	110	58.58	43.05	66.34	63.00
29-1062	Family and General Practitioners	50	68.32	62.00	71.47	66.34
29-1069	Physicians and Surgeons, All Other	NA	101.21	73.78	114.92	90.02
29-1071	Physician Assistants	40	51.19	40.62	56.48	50.84
29-1122	Occupational Therapists	30	33.68	25.35	37.85	31.49
29-1123	Physical Therapists	60	39.82	31.69	43.89	39.33
29-1127	Speech-Language Pathologists	60	35.37	32.92	36.60	34.16
29-1141	Registered Nurses	1,100	29.98	26.00	31.97	29.21
29-1171	Nurse Practitioners	50	47.51	38.76	51.88	44.09
29-2012	Medical and Clinical Laboratory Technicians	NA	17.77	13.38	19.96	17.15
29-2021	Dental Hygienists	120	33.63	32.50	34.20	33.38
29-2034	Radiologic Technologists	NA	29.97	24.60	32.66	29.56
29-2035	Magnetic Resonance Imaging Technologists	20	36.31	30.51	39.21	36.82
29-2041	Emergency Medical Technicians and Paramedics	290	15.83	12.15	17.67	14.24
29-2052	Pharmacy Technicians	160	12.80	9.72	14.34	12.34

CODE	OCCUPATIONAL TITLES	Empl	(\$)Mean	(\$)Entry	(\$)Exp	(\$)Median
			()	() 3	()	()
29-2055	Surgical Technologists	30	20.50	16.35	22.57	20.72
29-2056	Veterinary Technologists and Technicians	NA	19.99	16.52	21.73	19.80
29-2057	Ophthalmic Medical Technicians	60	15.76	12.24	17.52	15.97
29-2061	Licensed Practical and Licensed Vocational Nurses	350	19.96	15.46	22.21	18.83
29-2071	Medical Records and Health Information Technicians	60	17.44	12.78	19.76	16.20
29-2081	Opticians, Dispensing	NA	17.96	10.73	21.58	16.96
29-2099	Health Technologists and Technicians, All Other	40	16.40	13.29	17.96	15.94
29-9011	Occupational Health and Safety Specialists	70	22.99	17.27	25.85	22.06
31-0000	Healthcare Support Occupations	2,620	13.07	9.75	14.74	12.82
31-1011	Home Health Aides	860	11.73	9.86	12.67	11.64
31-1014	Nursing Assistants	1,060	12.48	9.46	13.99	13.06
31-2021	Physical Therapist Assistants	30	25.28	19.36	28.24	24.33
31-9091	Dental Assistants	150	16.10	11.48	18.41	16.35
31-9092	Medical Assistants	280	14.47	11.66	15.88	13.97
31-9096	Veterinary Assistants and Laboratory Animal Caretakers	40	10.92	9.02	11.87	10.61
31-9097	Phlebotomists	60	18.48	16.27	19.58	17.82
33-0000	Protective Service Occupations	2,080	20.24	12.26	24.24	17.28
33-1012	First-Line Supervisors of Police and Detectives	80	46.04	33.44	52.34	48.02
33-1099	First-Line Supervisors of Protective Service Workers, All Other	50	25.33	19.45	28.26	25.24
33-3051	Police and Sheriff's Patrol Officers	330	31.46	21.23	36.58	31.25
33-9032	Security Guards	350	11.20	8.05	12.77	10.58
33-9091	Crossing Guards	NA	17.69	10.44	21.31	17.33
33-9092	Lifeguards, Ski Patrol, and Other Recreational Protective Service Workers	20	8.66	8.08	8.95	8.73
33-9099	Protective Service Workers, All Other	80	18.33	14.37	20.30	17.41
<u>35-0000</u>	Food Preparation and Serving-Related Occupations	6,570	10.09	8.07	11.10	8.99
35-1011	Chefs and Head Cooks	NA	26.79	21.06	29.65	27.27
35-1012	First-Line Supervisors of Food Preparation and Serving Workers	520	16.46	11.30	19.03	16.11
35-2011	Cooks, Fast Food	200	8.61	8.08	8.88	8.62
35-2012	Cooks, Institution and Cafeteria	450	13.65	11.87	14.54	13.60
35-2014	Cooks, Restaurant	560	10.55	8.10	11.78	10.39
35-2015	Cooks, Short Order	NA	8.95	8.05	9.39	8.72
35-2021	Food Preparation Workers	280	8.80	8.06	9.17	8.68

CODE	OCCUPATIONAL TITLES	Empl	(\$)Mean	(\$)Entry	(\$)Exp	(\$)Median
25 2044	Dowlandara	100	10.40	0.40	44.54	0.42
35-3011	Bartenders Combined Food Branderstion and Coming Western Including Foot Food	180	10.40	8.12	11.54	9.43
35-3021	Combined Food Preparation and Serving Workers, Including Fast Food	1,960	8.36	8.04	8.52	8.50
35-3022	Counter Attendants, Cafeteria, Food Concession, and Coffee Shop	120	8.79	8.08	9.14	8.70
35-3031	Waiters and Waitresses	1,290	9.75	8.10	10.58	9.08
35-3041	Food Servers, Nonrestaurant	NA	8.47	8.17	8.62	8.68
35-9011	Dining Room and Cafeteria Attendants and Bartender Helpers	160	8.81	8.10	9.17	8.83
35-9021	Dishwashers	300	8.41	8.08	8.58	8.53
35-9031	Hosts and Hostesses, Restaurant, Lounge, and Coffee Shop	410	8.42	8.08	8.59	8.53
37-0000	Building and Grounds Cleaning and Maintenance Occupations	1,970	12.11	8.06	14.14	10.65
37-1011	First-Line Supervisors of Housekeeping and Janitorial Workers	80	19.06	13.33	21.93	18.92
37-1012	First-Line Supervisors of Landscaping and Groundskeeping Workers	NA	27.48	19.15	31.64	30.13
37-2011	Janitors and Cleaners, Except Maids and Housekeeping Cleaners	1,130	11.24	8.05	12.84	10.31
37-2012	Maids and Housekeeping Cleaners	300	8.90	8.09	9.31	8.75
37-2021	Pest Control Workers	10	19.07	14.80	21.21	19.29
37-3011	Landscaping and Groundskeeping Workers	350	12.13	9.72	13.34	11.33
					, , ,	
<u>39-0000</u>	Personal Care and Service Occupations	1,680	13.17	8.08	15.72	11.01
39-1021	First-Line Supervisors of Personal Service Workers	NA	19.21	11.19	23.22	19.56
39-2011	Animal Trainers	20	18.52	9.00	23.28	21.02
39-2021	Nonfarm Animal Caretakers	NA	11.27	8.05	12.88	9.88
39-3091	Amusement and Recreation Attendants	210	8.67	8.03	8.98	8.63
39-4021	Funeral Attendants	30	9.74	8.17	10.53	8.98
39-4031	Morticians, Undertakers, and Funeral Directors	30	30.40	19.75	35.72	27.76
39-5012	Hairdressers, Hairstylists, and Cosmetologists	270	14.85	8.10	18.23	12.27
39-9011	Childcare Workers	120	11.04	8.10	12.50	10.82
39-9021	Personal Care Aides	NA	10.31	8.54	11.19	10.35
39-9032	Recreation Workers	110	12.42	8.72	14.27	10.94
39-9041	Residential Advisors	NA	12.62	8.77	14.55	13.16
41-0000	Sales and Related Occupations	6,790	15.13	8.37	18.52	11.59
41-1011	First-Line Supervisors of Retail Sales Workers	720	22.84	14.43	27.04	21.29
41-1012	First-Line Supervisors of Non-Retail Sales Workers	60	32.71	22.02	38.06	29.34
41-2011	Cashiers	1,910	9.87	8.11	10.75	9.32
41-2021	Counter and Rental Clerks	220	13.13	9.35	15.03	12.58

CODE	OCCUPATIONAL TITLES	Empl	(\$)Mean	(\$)Entry	(\$)Exp	(\$)Median
41-2022	Parts Salespersons	150	15.43	11.67	17.31	15.13
41-2022	Retail Salespersons	2,620	12.21	8.23	14.20	10.75
41-3011	Advertising Sales Agents	50	19.46	11.76	23.30	14.64
41-3011	Insurance Sales Agents	150	32.37	13.60	41.75	24.45
41-3021	Securities, Commodities, and Financial Services Sales Agents	40	42.12	17.37	54.50	30.47
41-3099	Sales Representatives, Services, All Other	250	25.65	15.96	30.49	20.82
41-4011	Sales Reps., Wholesale and Manuf., Technical and Scientific Products	NA	39.18	28.22	44.66	38.44
41-4011	Sales Reps., Wholesale and Manuf., Except Technical and Scientific Products	260	27.36	16.47	32.81	25.13
41-9022	Real Estate Sales Agents	80	17.33	14.44	18.78	16.98
41-9099	Sales and Related Workers, All Other	90	16.78	9.00	20.66	12.19
41-3033	Gales and Related Workers, All Other	30	10.70	3.00	20.00	12.13
43-0000	Office and Administrative Support Occupations	9,410	15.62	9.93	18.47	14.76
43-1011	First-Line Supervisors of Office and Administrative Support Workers	640	23.00	16.15	26.43	21.82
43-2011	Switchboard Operators, Including Answering Service	30	11.22	9.22	12.21	10.90
43-3011	Bill and Account Collectors	120	17.19	12.22	19.68	15.78
43-3021	Billing and Posting Clerks	340	15.12	10.84	17.26	14.33
43-3031	Bookkeeping, Accounting, and Auditing Clerks	730	16.64	11.41	19.25	15.97
43-3051	Payroll and Timekeeping Clerks	80	16.86	11.13	19.73	17.22
43-3061	Procurement Clerks	30	18.06	14.42	19.88	17.70
43-3071	Tellers	180	12.41	10.58	13.32	12.13
43-4031	Court, Municipal, and License Clerks	270	16.50	13.37	18.07	16.35
43-4051	Customer Service Representatives	390	14.02	9.77	16.15	12.67
43-4061	Eligibility Interviewers, Government Programs	20	18.59	14.02	20.87	18.40
43-4071	File Clerks	80	14.61	11.55	16.14	14.90
43-4081	Hotel, Motel, and Resort Desk Clerks	110	9.04	8.15	9.49	9.07
43-4111	Interviewers, Except Eligibility and Loan	50	16.53	11.83	18.88	16.47
43-4121	Library Assistants, Clerical	NA	9.70	8.10	10.49	9.93
43-4131	Loan Interviewers and Clerks	100	12.29	8.76	14.06	11.44
43-4141	New Accounts Clerks	30	17.01	13.17	18.92	14.44
43-4151	Order Clerks	90	14.74	9.41	17.40	15.46
43-4161	Human Resources Assistants, Except Payroll and Timekeeping	110	17.34	14.72	18.65	17.21
43-4171	Receptionists and Information Clerks	400	10.39	8.12	11.52	10.12
43-4199	Information and Record Clerks, All Other	120	20.38	16.03	22.55	21.16
43-5031	Police, Fire, and Ambulance Dispatchers	50	19.83	15.80	21.84	19.20
43-5032	Dispatchers, Except Police, Fire, and Ambulance	80	16.07	9.78	19.22	16.05

CODE	OCCUPATIONAL TITLES	Empl	(\$)Mean	(\$)Entry	(\$)Exp	(\$)Median
43-5041	Meter Readers, Utilities	20	17.37	13.74	19.18	17.23
43-5051	Postal Service Clerks	40	23.19	17.20	26.18	25.88
43-5052	Postal Service Mail Carriers	160	23.57	18.13	26.28	25.68
43-5053	Postal Service Mail Sorters, Processors, and Processing Machine Operators	10	22.37	16.04	25.53	25.49
43-5061	Production, Planning, and Expediting Clerks	NA	22.95	19.70	24.57	22.07
43-5071	Shipping, Receiving, and Traffic Clerks	240	16.63	11.33	19.28	16.76
43-5081	Stock Clerks and Order Fillers	810	11.91	8.17	13.78	11.45
43-6011	Executive Secretaries and Executive Administrative Assistants	150	23.07	18.38	25.41	22.78
43-6012	Legal Secretaries	80	18.89	14.41	21.12	17.32
43-6013	Medical Secretaries	600	13.40	10.03	15.09	13.05
43-6014	Secretaries and Administrative Assistants, Except Legal, Medical, and Executive	1,300	17.02	12.60	19.23	16.96
43-9011	Computer Operators	20	19.62	13.62	22.62	20.80
43-9021	Data Entry Keyers	110	14.29	11.34	15.77	13.89
43-9061	Office Clerks, General	1,260	12.60	8.26	14.77	11.75
43-9199	Office and Administrative Support Workers, All Other	110	15.08	9.02	18.10	14.70
45-0000	Farming, Fishing, and Forestry Occupations	200	17.02	10.67	20.19	16.75
47-0000	Construction and Extraction Occupations	2,000	20.13	13.21	23.59	18.84
47-1011	First-Line Supervisors of Construction Trades and Extraction Workers	150	30.31	22.96	33.99	30.02
47-2021	Brickmasons and Blockmasons	30	21.28	16.03	23.90	22.05
47-2031	Carpenters	230	21.24	14.64	24.54	21.06
47-2041	Carpet Installers	NA	16.10	12.18	18.06	16.16
47-2051	Cement Masons and Concrete Finishers	120	21.25	15.84	23.95	21.70
47-2061	Construction Laborers	330	17.28	12.07	19.88	14.59
47-2071	Paving, Surfacing, and Tamping Equipment Operators	50	21.12	13.07	25.15	23.18
47-2073	Operating Engineers and Other Construction Equipment Operators	220	18.12	13.53	20.42	17.98
47-2111	Electricians	220	22.01	16.43	24.80	22.57
47-2141	Painters, Construction and Maintenance	NA	13.16	8.05	15.72	15.25
47-2152	Plumbers, Pipefitters, and Steamfitters	130	22.62	15.62	26.11	20.55
47-3012	HelpersCarpenters	80	12.82	12.18	13.15	13.10
47-3015	HelpersPipelayers, Plumbers, Pipefitters, and Steamfitters	NA	14.10	8.43	16.94	15.59
47-4011	Construction and Building Inspectors	70	23.15	16.81	26.32	23.67

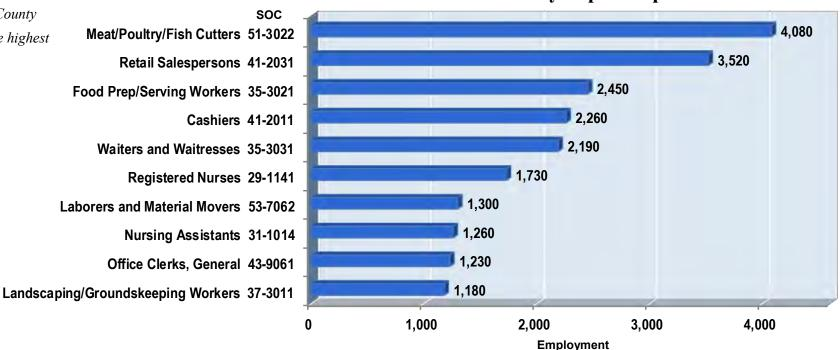
CODE	OCCUPATIONAL TITLES	Empl	(\$)Mean	(\$)Entry	(\$)Exp	(\$)Median
40.0000		0.050	00.40	40.07	00.40	04.45
<u>49-0000</u>	Installation, Maintenance, and Repair Occupations	2,350	22.12	13.37	26.49	21.45
49-1011	First-Line Supervisors of Mechanics, Installers, and Repairers	240	32.30	23.38	36.76	32.98
49-2011	Computer, Automated Teller, and Office Machine Repairers	40	16.86	10.55	20.02	19.00
49-2022	Telecommunications Equipment Installers and Repairers, Except Line Installers	NA	22.09	19.64	23.31	20.66
49-2094	Electrical and Electronics Repairers, Commercial and Industrial Equipment	30	28.80	25.10	30.65	30.18
49-2098	Security and Fire Alarm Systems Installers	30	24.58	18.01	27.87	24.62
49-3021	Automotive Body and Related Repairers	30	20.10	13.22	23.54	17.26
49-3023	Automotive Service Technicians and Mechanics	420	17.96	12.23	20.83	16.37
49-3031	Bus and Truck Mechanics and Diesel Engine Specialists	60	20.74	15.83	23.20	20.12
49-3041	Farm Equipment Mechanics and Service Technicians	30	18.70	15.65	20.23	18.68
49-3042	Mobile Heavy Equipment Mechanics, Except Engines	40	19.95	15.09	22.37	19.63
49-3053	Outdoor Power Equipment and Other Small Engine Mechanics	NA	15.53	13.16	16.72	15.63
49-9012	Control and Valve Installers and Repairers, Except Mechanical Door	30	21.04	15.31	23.91	20.27
49-9021	Heating, Air Conditioning, and Refrigeration Mechanics and Installers	120	23.86	17.84	26.86	22.20
49-9041	Industrial Machinery Mechanics	150	24.78	20.07	27.14	25.45
49-9051	Electrical Power-Line Installers and Repairers	30	27.51	23.52	29.51	28.29
49-9062	Medical Equipment Repairers	20	18.96	13.55	21.66	16.31
49-9071	Maintenance and Repair Workers, General	400	17.56	11.95	20.36	17.08
49-9091	Coin, Vending, and Amusement Machine Servicers and Repairers	30	15.10	11.57	16.87	14.04
49-9098	HelpersInstallation, Maintenance, and Repair Workers	110	11.81	9.63	12.90	11.85
49-9099	Installation, Maintenance, and Repair Workers, All Other	40	29.50	18.90	34.80	29.65
<u>51-0000</u>	Production Occupations	2,750	16.70	10.48	19.81	16.01
51-1011	First-Line Supervisors of Production and Operating Workers	160	29.90	21.10	34.30	30.49
51-2092	Team Assemblers	500	14.72	10.70	16.73	14.23
51-2099	Assemblers and Fabricators, All Other	40	15.31	11.43	17.25	15.56
51-3011	Bakers	40	12.42	9.27	13.99	12.59
51-3021	Butchers and Meat Cutters	150	17.25	9.33	21.21	17.18
51-4031	Cutting, Punching, and Press Machine Operators, Metal and Plastic	NA	14.78	12.97	15.69	13.92
51-4041	Machinists	NA	25.39	22.41	26.88	26.49
51-4121	Welders, Cutters, Solderers, and Brazers	70	19.16	14.94	21.27	18.90
51-5112	Printing Press Operators	40	14.70	9.87	17.11	15.50
51-6011	Laundry and Dry-Cleaning Workers	150	9.09	8.13	9.57	8.94
51-6031	Sewing Machine Operators	NA	14.24	11.36	15.68	13.79
51-6052	Tailors, Dressmakers, and Custom Sewers	NA	14.87	12.07	16.27	15.49
	,		-	-	-	

52

CODE	OCCUPATIONAL TITLES	Empl	(\$)Mean	(\$)Entry	(\$)Exp	(\$)Median
		•				
51-6099	Textile, Apparel, and Furnishings Workers, All Other	NA	14.79	8.06	18.16	10.80
51-8031	Water and Wastewater Treatment Plant and System Operators	50	17.58	14.47	19.14	17.35
51-9061	Inspectors, Testers, Sorters, Samplers, and Weighers	110	20.32	13.50	23.73	19.71
51-9083	Ophthalmic Laboratory Technicians	20	13.47	10.77	14.82	13.43
51-9121	Coating, Painting, and Spraying Machine Setters, Operators, and Tenders	20	16.17	13.18	17.66	14.75
51-9122	Painters, Transportation Equipment	20	19.85	16.59	21.47	17.47
51-9198	HelpersProduction Workers	NA	11.43	8.09	13.10	10.14
<u>53-0000</u>	Transportation and Material Moving Occupations	4,500	15.76	8.88	19.20	14.47
53-1021	First-Line Supervisors of Helpers, Laborers, and Material Movers, Hand	120	21.97	15.73	25.09	22.38
53-1031	First-Line Supervisors of Transportation and Vehicle Operators	90	26.17	18.25	30.13	24.87
53-3021	Bus Drivers, Transit and Intercity	40	16.50	13.00	18.26	18.39
53-3022	Bus Drivers, School or Special Client	670	14.57	10.64	16.54	14.39
53-3031	Driver/Sales Workers	NA	9.31	8.02	9.95	8.47
53-3032	Heavy and Tractor-Trailer Truck Drivers	470	19.53	16.12	21.24	18.42
53-3033	Light Truck or Delivery Services Drivers	410	16.54	8.30	20.67	12.53
53-3041	Taxi Drivers and Chauffeurs	90	9.71	8.18	10.47	9.29
53-3099	Motor Vehicle Operators, All Other	70	12.50	8.13	14.68	9.06
53-6021	Parking Lot Attendants	90	9.72	8.04	10.56	9.14
53-6031	Automotive and Watercraft Service Attendants	70	10.63	8.10	11.89	10.17
53-7032	Excavating and Loading Machine and Dragline Operators	NA	22.22	20.68	22.99	21.88
53-7051	Industrial Truck and Tractor Operators	210	18.17	12.40	21.05	19.86
53-7061	Cleaners of Vehicles and Equipment	200	10.79	8.08	12.15	8.93
53-7062	Laborers and Freight, Stock, and Material Movers, Hand	1,000	12.94	8.90	14.96	12.18
53-7064	Packers and Packagers, Hand	180	13.66	8.02	16.48	11.10
53-7081	Refuse and Recyclable Material Collectors	20	18.28	13.78	20.53	18.19

Sussex County Top Occupations

Figure 6— Sussex County occupations with the highest employment levels



Sussex County Highest Paid Occupations

CODE	OCCUPATIONAL TITLES	(\$)Mean	Empl
29-1067	Surgeons	126.89	NA
29-1069	Physicians and Surgeons, All Other	124.13	170
29-1021	Dentists, General	109.18	NA
29-1062	Family and General Practitioners	101.32	50
29-1063	Internists, General	88.53	NA
11-2021	Marketing Managers	86.43	10
29-1151	Nurse Anesthetists	77.47	NA
11-3121	Human Resources Managers	73.84	20
29-1065	Pediatricians, General	70.00	NA
29-1131	Veterinarians	60.96	50

Figure 7 - Sussex County occupations with the highest mean hourly wage

CODE	OCCUPATIONAL TITLES	Empl	(\$)Mean	(\$)Entry	(\$)Exp	(\$)Median
00-0000	Total all occupations	70,670	18.18	9.27	22.64	14.01
<u>11-0000</u>	Management Occupations	1,470	54.62	30.75	66.56	48.36
11-1021	General and Operations Managers	500	57.34	33.28	69.36	48.31
11-2021	Marketing Managers	10	86.43	41.86	108.72	86.00
11-3011	Administrative Services Managers	NA	48.76	39.37	53.46	49.84
11-3021	Computer and Information Systems Managers	20	60.90	45.94	68.38	58.55
11-3031	Financial Managers	80	60.69	41.05	70.52	52.10
11-3051	Industrial Production Managers	90	52.27	39.58	58.61	50.28
11-3071	Transportation, Storage, and Distribution Managers	NA	39.17	33.35	42.08	35.78
11-3121	Human Resources Managers	20	73.84	44.72	88.39	60.16
11-9021	Construction Managers	20	41.32	33.71	45.12	41.26
11-9031	Education Administrators, Preschool and Childcare Center/Program	20	26.30	13.23	32.84	23.55
11-9032	Education Administrators, Elementary and Secondary School	120	108,504	95,046	115,233	109,458
11-9051	Food Service Managers	50	28.74	23.19	31.52	26.93
11-9111	Medical and Health Services Managers	90	54.61	39.37	62.22	51.17
11-9131	Postmasters and Mail Superintendents	20	34.69	28.61	37.72	34.89
11-9141	Property, Real Estate, and Community Association Managers	80	30.92	17.41	37.67	27.26
11-9151	Social and Community Service Managers	60	28.50	21.82	31.85	28.18
11-9199	Managers, All Other	40	48.69	39.68	53.19	46.94
<u>13-0000</u>	Business and Financial Operations Occupations	1,450	29.38	17.97	35.09	26.67
13-1022	Wholesale and Retail Buyers, Except Farm Products	40	22.34	15.36	25.83	23.16
13-1023	Purchasing Agents, Except Wholesale, Retail, and Farm Products	70	26.21	17.60	30.52	24.65
13-1031	Claims Adjusters, Examiners, and Investigators	20	33.83	30.46	35.52	33.86
13-1041	Compliance Officers	110	27.18	20.16	30.69	25.82
13-1051	Cost Estimators	160	27.33	19.19	31.40	25.98
13-1071	Human Resources Specialists	130	26.89	18.27	31.19	23.80
13-1111	Management Analysts	80	37.60	23.89	44.46	33.32
13-1121	Meeting, Convention, and Event Planners	30	18.01	12.81	20.62	14.69
13-1131	Fundraisers	10	22.04	16.75	24.68	23.30
13-1151	Training and Development Specialists	60	30.51	19.25	36.14	29.55
13-1161	Market Research Analysts and Marketing Specialists	110	32.28	16.67	40.09	28.37
13-1199	Business Operations Specialists, All Other	30	33.93	23.04	39.37	33.08
13-2011	Accountants and Auditors	340	29.02	18.68	34.18	26.82

0005			(4) 5.5	(A) = .	(4) =	(A) B B B B
CODE	OCCUPATIONAL TITLES	Empl	(\$)Mean	(\$)Entry	(\$)Exp	(\$)Median
13-2051	Financial Analysts	20	49.26	29.40	59.19	40.46
13-2052	Personal Financial Advisors	40	42.35	20.17	53.44	31.57
13-2072	Loan Officers	80	33.54	20.24	40.19	31.72
13-2082	Tax Preparers	20	13.61	9.41	15.70	15.00
13-2099	Financial Specialists, All Other	NA NA	24.41	17.68	27.77	22.42
10 2000	Timariolal operation, 7 in outloi	10.		17.00	,	22.12
15-0000	Computer and Mathematical Occupations	480	34.49	21.25	41.11	33.09
15-1121	Computer Systems Analysts	70	39.03	29.06	44.01	36.45
15-1131	Computer Programmers	60	34.49	24.22	39.63	36.42
15-1132	Software Developers, Applications	70	48.24	39.49	52.62	44.99
15-1134	Web Developers	10	19.24	15.96	20.87	17.62
15-1142	Network and Computer Systems Administrators	100	29.58	21.71	33.52	30.36
15-1143	Computer Network Architects	20	37.41	29.47	41.38	36.84
15-1151	Computer User Support Specialists	70	21.53	15.73	24.43	20.74
15-1152	Computer Network Support Specialists	40	27.78	18.37	32.48	24.98
<u>17-0000</u>	Architecture and Engineering Occupations	360	33.08	19.59	39.82	31.59
17-1022	Surveyors	30	35.38	25.31	40.41	31.97
17-2051	Civil Engineers	30	38.93	30.60	43.10	37.03
17-2071	Electrical Engineers	40	38.74	28.59	43.81	36.74
17-2081	Environmental Engineers	NA	37.34	29.75	41.13	39.52
17-2112	Industrial Engineers	10	35.16	25.78	39.85	31.34
17-2141	Mechanical Engineers	60	43.74	35.85	47.69	42.93
17-3011	Architectural and Civil Drafters	20	22.81	16.27	26.08	22.65
17-3013	Mechanical Drafters	20	21.40	18.15	23.02	21.15
17-3022	Civil Engineering Technicians	30	20.11	15.48	22.43	19.63
17-3031	Surveying and Mapping Technicians	40	18.41	15.05	20.09	18.20
<u>19-0000</u>	Life, Physical, and Social Science Occupations	180	27.68	16.11	33.47	25.50
19-1031	Conservation Scientists	20	23.85	15.51	28.02	22.89
19-2041	Environmental Scientists and Specialists, Including Health	20	30.57	23.71	34.00	26.46
19-3031	Clinical, Counseling, and School Psychologists	30	32.23	22.70	37.00	33.44
19-3051	Urban and Regional Planners	10	21.76	17.45	23.91	21.70

CODE	OCCUPATIONAL TITLES	Empl	(\$)Mean	(\$)Entry	(\$)Eyn	(\$)Median
OODL	OCCUPATIONAL TITLES	ЕШЫ	(ψ)ivicari	(Ф/ЕППУ	(Ψ)ΕΧΡ	(ψ)Νισαιαιτ
21-0000	Community and Social Services Occupations	960	20.35	14.29	23.38	19.25
21-1014	Mental Health Counselors	70	15.52	13.04	16.75	14.76
21-1015	Rehabilitation Counselors	140	16.99	14.32	18.33	16.30
21-1021	Child, Family, and School Social Workers	140	19.44	15.35	21.49	19.14
21-1022	Healthcare Social Workers	120	22.57	18.28	24.71	21.95
21-1023	Mental Health and Substance Abuse Social Workers	40	22.41	17.66	24.78	21.20
21-1091	Health Educators	20	31.10	19.35	36.97	32.50
21-1093	Social and Human Service Assistants	90	15.49	12.06	17.20	16.23
21-1094	Community Health Workers	20	17.47	13.06	19.68	16.20
21-1099	Community and Social Service Specialists, All Other	40	13.04	8.29	15.42	11.87
21-2011	Clergy	10	24.98	20.85	27.05	22.70
<u>23-0000</u>	Legal Occupations	440	36.80	19.71	45.35	27.50
23-1011	Lawyers	120	60.89	40.03	71.32	55.82
23-1023	Judges, Magistrate Judges, and Magistrates	30	57.32	36.14	67.91	40.36
23-2011	Paralegals and Legal Assistants	210	23.19	17.55	26.01	23.36
23-2099	Legal Support Workers, All Other	NA	28.66	24.29	30.85	27.78
<u>25-0000</u>	Education, Training, and Library Occupations	4,160	23.10	12.09	28.60	23.23
25-1072	Nursing Instructors and Teachers, Postsecondary	50	75,585	66,850	79,952	73,026
25-2011	Preschool Teachers, Except Special Education	370	11.19	8.47	12.54	10.37
25-2022	Middle School Teachers, Except Special and Career/Technical Education	NA	60,542	46,758	67,434	59,455
25-3021	Self-Enrichment Education Teachers	30	28.30	13.93	35.48	28.62
25-3098	Substitute Teachers	NA	12.02	9.39	13.34	12.55
25-4021	Librarians	80	24.10	16.65	27.83	22.36
25-4031	Library Technicians	50	13.19	9.71	14.92	11.85
25-9031	Instructional Coordinators	100	27.51	19.09	31.72	29.08
25-9041	Teacher Assistants	800	31,953	21,395	37,231	33,158
		100		40.04		40.00
<u>27-0000</u>	Arts, Design, Entertainment, Sports, and Media Occupations	490	21.64	10.81	27.06	16.22
27-1023	Floral Designers	30	9.71	8.21	10.46	9.05
27-1024	Graphic Designers	NA	16.93	13.27	18.76	15.48
27-1026	Merchandise Displayers and Window Trimmers	NA 400	16.14	13.44	17.50	16.45
27-2022	Coaches and Scouts	130	33,071	23,695	37,759	29,500

CODE	OCCUPATIONAL TITLES	Empl	(\$)Mean	(\$)Entry	(\$)Exp	(\$)Median
		_				
27-3031	Public Relations Specialists	20	26.32	20.33	29.32	26.49
27-3041	Editors	10	25.26	17.06	29.36	21.88
<u>29-0000</u>	Healthcare Practitioners and Technical Occupations	4,820	37.04	17.34	46.89	29.80
29-1021	Dentists, General	NA	109.18	73.77	N/A	90.00
29-1031	Dietitians and Nutritionists	40	29.18	23.41	32.07	30.61
29-1041	Optometrists	NA	45.91	41.14	48.30	42.92
29-1051	Pharmacists	210	54.18	42.01	60.26	56.68
29-1062	Family and General Practitioners	50	101.32	66.83	118.56	90.02
29-1063	Internists, General	NA	88.53	46.95	109.32	86.49
29-1065	Pediatricians, General	NA	70.00	51.01	79.50	63.35
29-1067	Surgeons	NA	126.89	N/A	N/A	90.00
29-1069	Physicians and Surgeons, All Other	170	124.13	N/A	N/A	90.09
29-1071	Physician Assistants	40	60.51	49.46	66.04	59.05
29-1122	Occupational Therapists	50	34.75	24.38	39.94	30.66
29-1123	Physical Therapists	80	52.21	34.82	60.90	43.67
29-1126	Respiratory Therapists	80	28.33	22.94	31.02	28.35
29-1127	Speech-Language Pathologists	80	35.76	26.41	40.44	35.81
29-1131	Veterinarians	50	60.96	41.12	70.88	59.98
29-1141	Registered Nurses	1,730	32.97	24.92	36.99	32.46
29-1151	Nurse Anesthetists	NA	77.47	70.90	80.75	80.05
29-1171	Nurse Practitioners	70	44.97	36.38	49.27	44.79
29-2011	Medical and Clinical Laboratory Technologists	80	29.04	23.32	31.90	28.98
29-2012	Medical and Clinical Laboratory Technicians	40	17.87	14.16	19.73	17.14
29-2021	Dental Hygienists	NA	36.54	33.11	38.26	36.62
29-2031	Cardiovascular Technologists and Technicians	50	30.48	21.03	35.20	31.93
29-2032	Diagnostic Medical Sonographers	20	31.82	26.56	34.45	30.82
29-2033	Nuclear Medicine Technologists	10	36.52	27.00	41.29	39.52
29-2034	Radiologic Technologists	130	29.99	22.83	33.57	28.60
29-2035	Magnetic Resonance Imaging Technologists	50	31.44	23.65	35.33	31.41
29-2041	Emergency Medical Technicians and Paramedics	300	16.68	11.84	19.10	14.10
29-2051	Dietetic Technicians	80	13.29	10.41	14.73	13.14
29-2052	Pharmacy Technicians	240	12.16	9.94	13.26	11.48
29-2055	Surgical Technologists	60	19.24	15.85	20.94	18.80
29-2056	Veterinary Technologists and Technicians	40	14.69	12.87	15.60	14.67

CODE	OCCUPATIONAL TITLES	Empl	(\$)Mean	(\$)Entry	(\$)Exp	(\$)Median
00.0004	Linear d Duratical and Linear d Vanational Number	440	04.04	40.44	00.05	04.70
29-2061	Licensed Practical and Licensed Vocational Nurses	410	21.91	18.44	23.65	21.78
29-2071	Medical Records and Health Information Technicians	110	16.45	12.44	18.45	15.66
29-2081	Opticians, Dispensing	NA	17.85	14.22	19.66	18.15
29-2099	Health Technologists and Technicians, All Other	NA	18.63	15.10	20.39	17.04
29-9011	Occupational Health and Safety Specialists	30	31.23	18.55	37.56	27.12
31-0000	Healthcare Support Occupations	2,490	13.76	10.43	15.42	13.12
31-1011	Home Health Aides	380	10.79	10.33	11.02	10.64
31-1014	Nursing Assistants	1,260	13.10	10.67	14.31	13.05
31-1015	Orderlies	20	11.94	9.50	13.15	11.89
31-2011	Occupational Therapy Assistants	20	24.28	20.88	25.98	23.08
31-2021	Physical Therapist Assistants	40	25.95	20.61	28.63	25.81
31-2022	Physical Therapist Aides	60	14.34	13.16	14.92	13.85
31-9011	Massage Therapists	20	27.55	19.06	31.79	27.98
31-9091	Dental Assistants	60	19.57	16.52	21.10	19.44
31-9092	Medical Assistants	410	14.31	11.83	15.55	14.10
31-9093	Medical Equipment Preparers	30	14.75	11.48	16.38	14.58
31-9094	Medical Transcriptionists	20	17.10	14.63	18.34	16.78
31-9096	Veterinary Assistants and Laboratory Animal Caretakers	70	15.62	10.86	18.01	14.19
31-9097	Phlebotomists	70	15.60	12.40	17.20	14.85
33-0000	Protective Service Occupations	1,380	19.31	11.46	23.24	17.28
33-1012	First-Line Supervisors of Police and Detectives	50	41.40	31.51	46.34	42.10
33-1099	First-Line Supervisors of Protective Service Workers, All Other	20	19.70	13.18	22.96	20.47
33-3051	Police and Sheriff's Patrol Officers	330	27.71	18.02	32.56	27.35
33-9032	Security Guards	200	11.90	9.01	13.35	11.73
33-9092	Lifeguards, Ski Patrol, and Other Recreational Protective Service Workers	200	12.54	9.74	13.95	12.91
33-9099	Protective Service Workers, All Other	70	10.73	9.30	11.45	10.51
<u>35-0000</u>	Food Preparation and Serving-Related Occupations	9,880	10.75	8.06	12.09	9.64
35-1011	Chefs and Head Cooks	50	24.77	17.38	28.46	22.91
35-1012	First-Line Supervisors of Food Preparation and Serving Workers	650	17.13	11.13	20.13	16.15
35-2011	Cooks, Fast Food	NA	8.84	7.96	9.28	8.81
35-2012	Cooks, Institution and Cafeteria	490	13.79	12.43	14.47	13.65
35-2014	Cooks, Restaurant	960	12.17	10.02	13.25	11.87

CODE	OCCUPATIONAL TITLES	Empl	(\$)Mean	(\$)Entry	(\$)Exp	(\$)Median
35-2015	Cooks, Short Order	NA	10.42	10.22	10.52	10.50
35-2021	Food Preparation Workers	640	9.92	8.07	10.84	9.26
35-3011	Bartenders	430	10.71	8.08	12.02	9.78
35-3021	Combined Food Preparation and Serving Workers, Including Fast Food	2,450	9.33	8.05	9.96	8.73
35-3022	Counter Attendants, Cafeteria, Food Concession, and Coffee Shop	NA	8.63	8.05	8.92	8.60
35-3031	Waiters and Waitresses	2,190	10.64	8.05	11.93	10.02
35-3041	Food Servers, Nonrestaurant	NA	9.11	7.98	9.67	8.79
35-9011	Dining Room and Cafeteria Attendants and Bartender Helpers	220	8.25	8.08	8.34	8.47
35-9021	Dishwashers	480	9.27	8.08	9.87	9.26
35-9031	Hosts and Hostesses, Restaurant, Lounge, and Coffee Shop	410	8.92	8.06	9.34	8.89
<u>37-0000</u>	Building and Grounds Cleaning and Maintenance Occupations	3,260	11.95	8.06	13.89	10.83
37-1011	First-Line Supervisors of Housekeeping and Janitorial Workers	100	18.06	12.47	20.86	18.69
37-1012	First-Line Supervisors of Landscaping and Lawn Workers	100	22.63	17.95	24.98	21.04
37-2011	Janitors and Cleaners, Except Maids and Housekeeping Cleaners	1,180	11.42	8.07	13.10	9.73
37-2012	Maids and Housekeeping Cleaners	600	10.06	8.04	11.07	8.94
37-3011	Landscaping and Groundskeeping Workers	1,180	11.53	9.13	12.73	11.06
<u>39-0000</u>	Personal Care and Service Occupations	NA	N/A	N/A	N/A	N/A
39-1021	First-Line Supervisors of Personal Service Workers	NA	23.96	18.52	26.67	24.93
39-2021	Nonfarm Animal Caretakers	110	9.33	8.01	9.99	8.66
39-3091	Amusement and Recreation Attendants	180	8.82	8.08	9.19	8.71
39-4031	Morticians, Undertakers, and Funeral Directors	20	23.74	17.71	26.75	22.18
39-5093	Shampooers	40	9.16	7.99	9.75	9.21
39-9011	Childcare Workers	NA	10.70	8.02	12.03	10.16
39-9031	Fitness Trainers and Aerobics Instructors	240	15.55	9.34	18.65	13.42
39-9032	Recreation Workers	120	13.02	8.91	15.07	11.74
<u>41-0000</u>	Sales and Related Occupations	8,710	15.27	8.19	18.80	11.40
41-1011	First-Line Supervisors of Retail Sales Workers	930	20.68	12.55	24.74	18.68
41-1012	First-Line Supervisors of Non-Retail Sales Workers	60	41.59	25.54	49.62	36.64
41-2011	Cashiers	2,260	9.68	8.13	10.46	9.28
41-2021	Counter and Rental Clerks	320	13.64	8.77	16.07	12.80
41-2022	Parts Salespersons	220	13.93	9.78	16.01	13.65
41-2031	Retail Salespersons	3,520	12.64	8.15	14.88	10.15

CODE	OCCUPATIONAL TITLES	Empl	(\$)Mean	(\$)Entry	(\$)Exp	(\$)Median
44 2044	Advantising Color Agents	CO	04.00	40.05	0F 4F	40.40
41-3011	Advertising Sales Agents	60	21.22	13.35	25.15	18.49
41-3021	Insurance Sales Agents	140	29.88	16.68	36.48	20.64
41-3031	Securities, Commodities, and Financial Services Sales Agents	40	37.08	17.22	47.01	28.12
41-3041	Travel Agents	30	17.75 28.28	13.41	19.92	16.83
41-3099	Sales Representatives, Services, All Other	220	39.23	14.52	35.16	21.58
41-4011	Sales Reps., Wholesale and Manuf., Technical and Scientific Products	80		26.02	45.84	39.05
41-4012	Sales Reps., Wholesale and Manuf., Except Tech. and Scientific Products	550	27.40	13.20	34.50	24.46
41-9011	Demonstrators and Product Promoters	20	12.04	9.81	13.15	10.96
41-9022	Real Estate Sales Agents	140	20.78	12.93	24.71	18.28
41-9099	Sales and Related Workers, All Other	80	15.48	9.08	18.68	15.15
42 0000	Office and Administrative Compant Occupations	0.070	45.00	10.11	47.07	44.07
<u>43-0000</u>	Office and Administrative Support Occupations	9,670	15.28	10.11	17.87	14.27
43-1011	First-Line Supervisors of Office and Administrative Support Workers	540	23.68	17.16	26.94	22.57
43-2011	Switchboard Operators, Including Answering Service	40	12.17	9.89	13.31	12.18
43-3021	Billing and Posting Clerks	250	17.30	12.12	19.90	16.46
43-3031	Bookkeeping, Accounting, and Auditing Clerks	1,110	17.72	12.74	20.21	17.62
43-3051	Payroll and Timekeeping Clerks	60	16.46	11.71	18.84	15.10
43-3061	Procurement Clerks	50	14.37	10.47	16.33	13.64
43-3071	Tellers	290	13.23	10.31	14.69	12.85
43-4031	Court, Municipal, and License Clerks	170	16.22	13.08	17.79	16.34
43-4051	Customer Service Representatives	600	13.64	9.74	15.59	13.00
43-4061	Eligibility Interviewers, Government Programs	10	15.61	12.62	17.11	15.06
43-4071	File Clerks	30	14.50	10.19	16.66	14.42
43-4081	Hotel, Motel, and Resort Desk Clerks	260	10.31	8.28	11.33	10.29
43-4111	Interviewers, Except Eligibility and Loan	150	15.48	12.72	16.86	14.73
43-4121	Library Assistants, Clerical	80	11.04	8.06	12.53	10.47
43-4131	Loan Interviewers and Clerks	170	14.82	11.55	16.46	14.25
43-4141	New Accounts Clerks	40	16.11	14.54	16.90	16.29
43-4151	Order Clerks	100	11.98	8.75	13.59	11.37
43-4161	Human Resources Assistants, Except Payroll and Timekeeping	50	15.81	11.91	17.75	16.12
43-4171	Receptionists and Information Clerks	370	11.36	9.21	12.43	11.17
43-5021	Couriers and Messengers	10	12.05	8.11	14.02	12.31
43-5031	Police, Fire, and Ambulance Dispatchers	50	16.34	12.48	18.27	16.15
43-5032	Dispatchers, Except Police, Fire, and Ambulance	80	15.93	11.73	18.03	16.28
43-5041	Meter Readers, Utilities	10	22.46	19.04	24.18	22.26

62

CODE	OCCUPATIONAL TITLES	Email	(企) M a a ra	(¢) = 4 m :	(食) [(¢)Madian
CODE	OCCUPATIONAL TITLES	⊏mpi	(\$)iviean	(\$)Entry	(⊅)⊏xb	(\$)Median
43-5051	Postal Service Clerks	60	23.71	18.51	26.31	25.88
43-5052	Postal Service Mail Carriers	240	24.13	19.09	26.65	25.65
43-5061	Production, Planning, and Expediting Clerks	60	20.04	13.23	23.44	18.22
43-5071	Shipping, Receiving, and Traffic Clerks	250	14.81	10.39	17.03	14.02
43-5081	Stock Clerks and Order Fillers	1,040	11.21	8.18	12.72	11.10
43-5111	Weighers, Measurers, Checkers, and Samplers, Recordkeeping	60	11.91	8.69	13.52	10.96
43-6011	Executive Secretaries and Executive Administrative Assistants	70	25.55	17.95	29.35	26.46
43-6012	Legal Secretaries	50	19.83	14.82	22.34	20.17
43-6013	Medical Secretaries	720	14.68	11.27	16.39	14.38
43-6014	Secretaries and Administrative Assistants, Except Legal, Medical, and Executive	1,010	15.46	11.35	17.51	14.79
43-9011	Computer Operators	10	16.29	10.73	19.07	13.82
43-9021	Data Entry Keyers	90	14.00	11.58	15.22	13.51
43-9051	Mail Clerks and Mail Machine Operators, Except Postal Service	20	14.29	11.31	15.78	14.10
43-9061	Office Clerks, General	1,230	13.40	8.91	15.65	13.21
43-9199	Office and Administrative Support Workers, All Other	60	17.62	14.06	19.40	17.99
<u>45-0000</u>	Farming, Fishing, and Forestry Occupations	460	17.07	11.95	19.62	16.86
45-1011	First-Line Supervisors of Farming, Fishing, and Forestry Workers	50	23.50	18.29	26.11	22.36
45-2091	Agricultural Equipment Operators	40	12.03	9.49	13.30	10.90
45-2092	Farmworkers and Laborers, Crop, Nursery, and Greenhouse	30	11.47	8.69	12.85	10.93
45-2093	Farmworkers, Farm, Ranch, and Aquacultural Animals	250	16.18	13.04	17.75	16.37
47-0000	Construction and Extraction Occupations	2,980	17.95	11.78	21.04	16.65
47-1011	First-Line Supervisors of Construction Trades and Extraction Workers	160	23.90	18.19	26.75	21.73
47-2031	Carpenters	660	17.82	12.21	20.62	16.77
47-2051	Cement Masons and Concrete Finishers	50	22.31	15.67	25.63	21.80
47-2061	Construction Laborers	650	14.50	10.16	16.67	13.33
47-2071	Paving, Surfacing, and Tamping Equipment Operators	NA	17.62	13.94	19.47	17.40
47-2073	Operating Engineers and Other Construction Equipment Operators	290	18.01	12.81	20.60	16.77
47-2111	Electricians	210	24.77	18.84	27.74	23.67
47-2141	Painters, Construction and Maintenance	60	14.31	11.73	15.61	13.98
47-2152	Plumbers, Pipefitters, and Steamfitters	110	23.26	14.27	27.76	23.07
47-2161	Plasterers and Stucco Masons	NA	15.76	12.01	17.63	14.99
47-2211	Sheet Metal Workers	120	20.20	16.05	22.28	19.59
47-3013	HelpersElectricians	130	13.82	9.54	15.96	14.61

CODE	OCCUPATIONAL TITLES	Empl	(\$)Mean	(\$)Entry	(\$)Exp	(\$)Median
47.0040			40.50	40.00	40.00	10.00
47-3019	Helpers, Construction Trades, All Other	NA	13.58	13.02	13.86	13.36
47-4011	Construction and Building Inspectors	60	18.94	13.24	21.79	18.17
47-4099	Construction and Related Workers, All Other	60	17.04	12.30	19.41	17.13
47-5021	Earth Drillers, Except Oil and Gas	30	21.19	15.54	24.01	20.21
49-0000	Installation, Maintenance, and Repair Occupations	3,090	19.77	13.06	23.12	18.37
49-1011	First-Line Supervisors of Mechanics, Installers, and Repairers	250	30.01	20.69	34.67	27.51
49-2094	Electrical and Electronics Repairers, Commercial and Industrial Equipment	40	20.65	18.00	21.98	20.57
49-3021	Automotive Body and Related Repairers	70	15.75	11.94	17.66	15.45
49-3023	Automotive Service Technicians and Mechanics	260	16.85	12.04	19.26	16.90
49-3031	Bus and Truck Mechanics and Diesel Engine Specialists	90	22.34	19.22	23.90	22.05
49-3041	Farm Equipment Mechanics and Service Technicians	60	14.10	11.80	15.26	13.39
49-3042	Mobile Heavy Equipment Mechanics, Except Engines	100	20.26	15.86	22.45	18.57
49-3053	Outdoor Power Equipment and Other Small Engine Mechanics	80	15.47	13.25	16.58	15.33
49-9021	Heating, Air Conditioning, and Refrigeration Mechanics and Installers	380	22.19	17.52	24.53	21.29
49-9031	Home Appliance Repairers	20	17.48	13.40	19.52	16.71
49-9041	Industrial Machinery Mechanics	240	19.21	15.05	21.29	18.48
49-9062	Medical Equipment Repairers	20	21.86	16.42	24.58	20.86
49-9071	Maintenance and Repair Workers, General	710	17.06	13.55	18.81	16.81
49-9095	Manufactured Building and Mobile Home Installers	NA	14.13	10.47	15.97	15.03
49-9098	HelpersInstallation, Maintenance, and Repair Workers	110	11.18	9.64	11.95	10.98
49-9099	Installation, Maintenance, and Repair Workers, All Other	120	15.02	9.30	17.88	14.22
<u>51-0000</u>	Production Occupations	7,700	13.72	9.97	15.59	11.54
51-1011	First-Line Supervisors of Production and Operating Workers	390	26.73	20.31	29.95	24.52
51-2099	Assemblers and Fabricators, All Other	50	12.77	9.74	14.29	12.80
51-3011	Bakers	50	11.33	8.19	12.89	11.40
51-3021	Butchers and Meat Cutters	60	18.46	11.69	21.85	18.25
51-3022	Meat, Poultry, and Fish Cutters and Trimmers	4,080	11.27	9.92	11.94	10.95
51-3092	Food Batchmakers	140	10.31	8.67	11.13	10.38
51-3099	Food Processing Workers, All Other	170	12.27	10.37	13.22	12.36
51-4041	Machinists	70	21.22	16.85	23.41	20.69
51-4072	Molding, Coremaking, and Casting Machine Operators, Metal and Plastic	20	12.58	10.43	13.66	11.11
51-4121	Welders, Cutters, Solderers, and Brazers	40	16.61	11.52	19.16	17.01
51-5112	Printing Press Operators	NA	20.57	14.96	23.38	17.75

CODE	OCCUPATIONAL TITLES	Empl	(\$)Mean	(\$)Entry	(\$)Exp	(\$)Median
54.0044	1 1 1 1 1 1 1 1 1 1 1 1 1 1 1 1 1 1 1	70	40.00	0.47	44.05	40.40
51-6011	Laundry and Dry-Cleaning Workers	70	10.22	8.17	11.25	10.16
51-7042	Woodworking Machine Setters, Operators, and Tenders, Except Sawing	60	14.58	12.03	15.86	14.67
51-8031	Water and Wastewater Treatment Plant and System Operators	90	17.93	12.71	20.54	17.44
51-9011	Chemical Equipment Operators and Tenders	210	18.89	13.03	21.82	18.43
51-9023	Mixing and Blending Machine Setters, Operators, and Tenders	20	14.74	13.28	15.48	14.05
51-9122	Painters, Transportation Equipment	20	17.63	15.55	18.66	17.47
51-9192	Cleaning, Washing, and Metal Pickling Equipment Operators and Tenders	150	11.00	9.79	11.60	10.77
51-9195	Molders, Shapers, and Casters, Except Metal and Plastic	30	13.17	10.18	14.66	11.82
51-9196	Paper Goods Machine Setters, Operators, and Tenders	10	16.78	12.70	18.82	16.59
51-9198	HelpersProduction Workers	40	12.19	9.18	13.70	12.38
<u>53-0000</u>	Transportation and Material Moving Occupations	4,820	14.50	9.53	16.99	12.57
53-1021	First-Line Supervisors of Helpers, Laborers, and Material Movers, Hand	70	23.16	16.91	26.29	22.02
53-1031	First-Line Supervisors of Transportation and Vehicle Operators	140	25.37	18.53	28.79	25.38
53-3022	Bus Drivers, School or Special Client	560	15.66	10.77	18.10	16.59
53-3031	Driver/Sales Workers	130	14.74	8.67	17.77	13.69
53-3032	Heavy and Tractor-Trailer Truck Drivers	1,020	17.99	12.36	20.80	17.70
53-3033	Light Truck or Delivery Services Drivers	380	13.05	8.99	15.08	12.44
53-3041	Taxi Drivers and Chauffeurs	170	12.89	9.81	14.44	11.13
53-3099	Motor Vehicle Operators, All Other	NA	12.89	8.98	14.84	11.67
53-5021	Captains, Mates, and Pilots of Water Vessels	20	46.67	35.32	52.34	50.45
53-7021	Crane and Tower Operators	10	15.25	13.29	16.23	15.45
53-7032	Excavating and Loading Machine and Dragline Operators	30	23.16	18.10	25.69	21.20
53-7051	Industrial Truck and Tractor Operators	90	14.39	8.97	17.10	13.31
53-7061	Cleaners of Vehicles and Equipment	160	13.21	9.13	15.25	11.20
53-7062	Laborers and Freight, Stock, and Material Movers, Hand	1,300	10.82	9.24	11.60	10.69
53-7064	Packers and Packagers, Hand	390	10.61	9.29	11.27	10.56
53-7081	Refuse and Recyclable Material Collectors	140	16.77	11.58	19.36	16.25

ACKNOWLEDGEMENTS

This report uses the data derived from the Occupational Employment Statistics program. The data were gathered and analyzed by Joylynn Munn, Mark Wallner and Holly Firlein. Kim Johnstone created the layout of the publication.

We would like to express our appreciation to all of the employers who participated in the survey; without their support, this publication would not be possible.

If you need additional information about this or other publications, contact our office at:

Delaware Department of Labor
Office of Occupational & Labor Market Information
19 West Lea Blvd.
Wilmington, DE 19802
(302) 761-8069
(800) 452-1589

All publications are available online at www.delawareworks.com/oolmi.



Delaware Department of Labor
Office of Occupational & Labor Market Information
19 West Lea Boulevard
Wilmington, Delaware 19802
www.delawareworks.com/oolmi