


DELAWARE WAGES 2014

Occupational Employment Statistics









Delaware Department of Labor Office of Occupational & Labor Market Information John J. McMahon, Jr., Secretary Published June 2015

Table of Contents

INTRODUCTION page 1

3	STATEWIDE WAGE DATA
4	Standard Occupational Classification (SOC) Major Groups Employment Levels and Mean Wage (<i>Figure 1</i>)
24	NEW CASTLE COUNTY WAGE DATA
25	Top Occupations (Figure 2)
25	Highest Paid Occupations (Figure 3)
43	KENT COUNTY WAGE DATA
44	Top Occupations (Figure 4)
44	Highest Paid Occupations (Figure 5)
56	SUSSEX COUNTY WAGE DATA
57	Top Occupations (<i>Figure 6</i>)
57	Highest Paid Occupations (<i>Figure 7</i>)

ACKNOWLEDGEMENTS inside back cover

INTRODUCTION

The Occupational Employment Statistics (OES) program is a cooperative effort of the U.S. Bureau of Labor Statistics (BLS) and the Office of Occupational and Labor Market Information (OOLMI) in the Delaware Department of Labor. As outlined in more detail below. BLS developed the procedures and methodology, while OOLMI conducts the survey and tabulates the responses. A software program developed by the North Carolina State Employment Security Commission is used to produce the wage and employment estimates. This means that these estimates are not official BLS estimates, but in most cases they are identical to the official BLS estimates. When they differ, it is by miniscule amounts. We do not use the official BLS estimates because they are not provided for Sussex or New Castle Counties, only *Kent County (because it is a single-county* metropolitan statistical area).

The OES program has ordinarily used three years of survey data, in order to increase reliability. Beginning in 2003, data collection was done twice per year, with half the sample surveyed in the spring and half in the fall. Wage estimates are now updated once per year, after the results from the

spring survey are available. The estimates in this publication were derived from surveys conducted from the fall of 2011 through the spring of 2014. Data from years prior to 2014 were updated to expected 2014 values using national cost index factors.

The survey universe is all employers covered by the state Unemployment Insurance program, both private and public. This covers about 92 percent of the state's workers. Self-employed, some non-profit organizations, and most agricultural employees are excluded. All establishments (units) with 250 or more employees are automatically included in the survey, while those with fewer employees are randomly sampled for inclusion in the survey. The smallest units have the lowest probability of selection. Details are provided in the table below. Only data from the fall panel of surveys in 2011 and spring panel in 2014

are included in the 2014 wage estimates, which is why they are approximately half the size of the other years, which include both spring and fall panels.

Response rates averaged 75 percent over the four years of the survey. Non-responding units have data imputed to them by means of a hot-deck "nearest neighbor" technique. This method finds the responding establishment (donor) which most closely resembles the non-responding establishment, based on industry, size class, and area. The donor's data are then imputed to the non-responding unit.

Occupations are classified using the Standard Occupational Classification (SOC) system, which consists of 22 major groups, 97 minor groups, 461 broad occupations, and 840 detailed occupations. Estimates at the major group and detailed occupation levels are included in this publication. More information regarding the SOC system and occupational definitions can be found on the BLS website, http://www.bls.gov/soc.

Year	Survey Universe		Survey Universe Survey Sample		Usable Response		
	Units	Employment	Units	Employment	Units	Employment	
2011	27,938	402,865	758	47,318	577	38,730	
2012	27,797	405,253	1,528	100,803	1,161	75,608	
2013	28,213	413,409	1,517	93,123	1,165	68,032	
2014	29,858	425,502	753	38,519	584	25,066	

Employers are not asked to supply exact wage rates for their employees. They are requested to indicate how many of their workers within each occupation are earning wages within each of the 12 ranges listed below. Conversion between hourly and annual wages is based on a 40 hour week, 52 week year (2,080 hours per year). Some occupations, for instance teachers, typically

pay (including commissions, piece rates, and production bonuses), tips, longevity pay, on-call pay, and portal-to-portal pay. Not included are back pay, overtime pay, severance pay, shift differentials, premium pay for holidays or weekends, meal and lodging allowances, uniform allowances, non-production bonuses, profit sharing distributions, or stock bonuses.

Range	Hourly Wage	Annual Wage
A	Under \$9.25	Under \$19,240
В	\$9.25 to \$11.74	\$19,240 to \$24,439
С	\$11.75 to \$14.74	\$24,440 to \$30,679
D	\$14.75 to \$18.74	\$30,680 to \$38,999
Е	\$18.75 to \$23.99	\$39,000 to \$49,919
F	\$24.00 to \$30.24	\$49,920 to \$62,919
G	\$30.25 to \$38.49	\$62,920 to \$80,079
Н	\$38.50 to \$48.99	\$80,080 to \$101,919
I	\$49.00 to \$61.99	\$101,920 to \$128,959
J	\$62.00 to \$78.74	\$128,960 to \$163,799
K	\$78.75 to \$99.99	\$163,800 to \$207,999
L	\$100.00 and over	\$208,000 and over

Although a wide variety of statistics are estimated from the raw data, we publish only five: employment level (EMPL) for all employers in the area (state or county), including those not in the survey; the mean (average) wage (MEAN); median wage (MEDIAN), which half the workers in an occupation make less than, and the other half more than; and entry-


work a different schedule. Only annual wages are reported for these occupations. In the wage tables, these are printed in **bold** type. The table above shows the wage ranges used in the 2014 survey.

Wages include base rate, cost-of-living allowances, hazardous duty pay, incentive

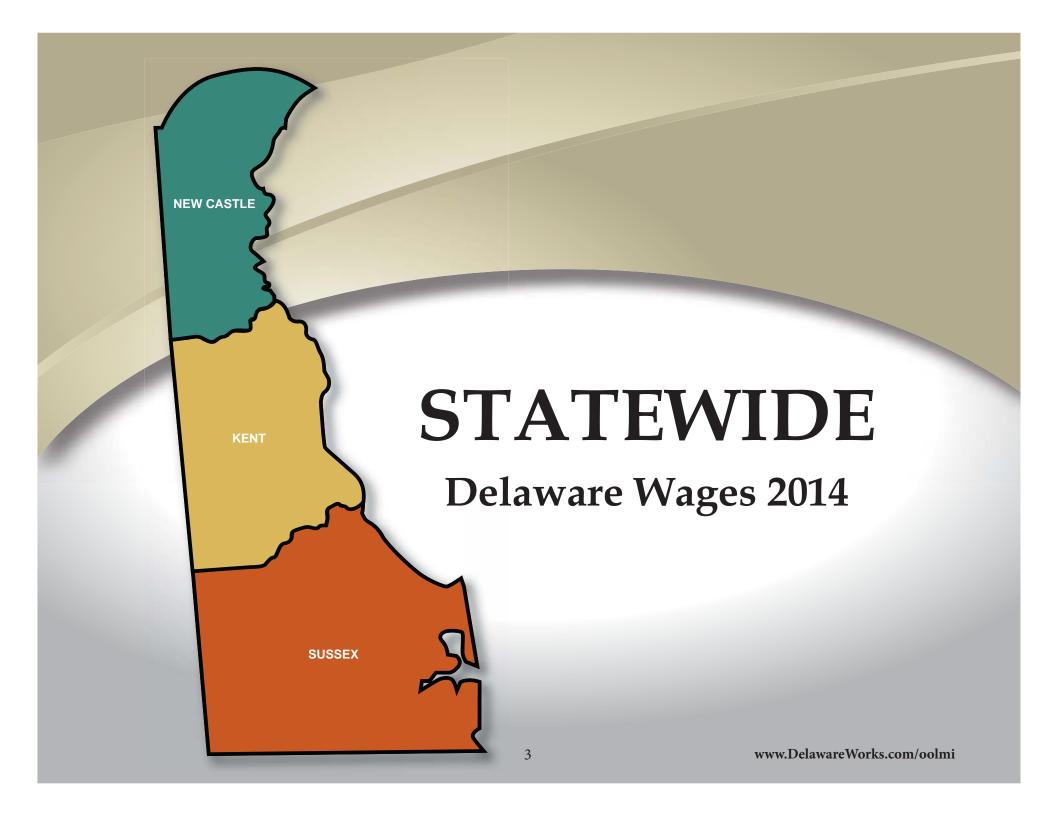
level (ENTRY) and experienced (EXP) wage rates. NA in the employment field means that the employment estimate does not meet publishability standards, but the wage estimates do. N/A in one of the wage fields signifies that a large portion of the responses are in the highest, unbounded wage category and a valid wage estimate is

not possible. When all the wage estimates for an occupation do not meet standards, no estimates for the occupation are published.

To determine entry and experienced wage rates, an occupation's wage distribution is divided into thirds. The mean of the lowest third is the entry-level wage rate. The mean of the highest two-thirds is the experienced wage rate. It is important to note that employers are not requested to supply information on their workers' amount of experience.



(Occupational Employment Report sample)



Standard Occupational Classification Major Groups Employment Levels and Mean Wage

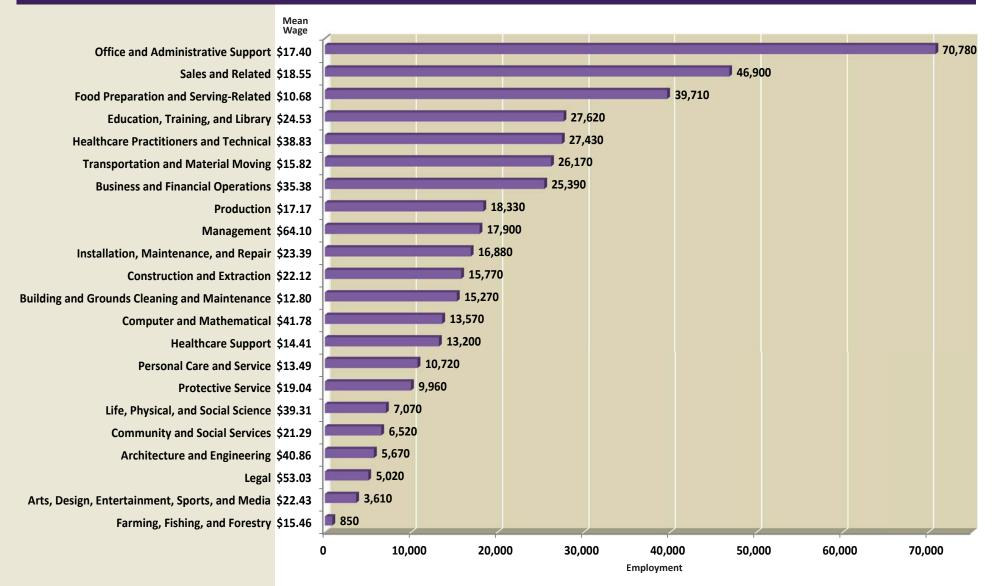


Figure 1 - Employment distribution and mean hourly wage for Standard Occupational Classification (SOC) major occupational groups

CODE	OCCUPATIONAL TITLES	Empl	(\$)Mean	(\$)Entry	(\$)Exp	(\$)Median
00-0000	Total all occupations	424,330	23.76	10.17	30.56	18.03
<u>11-0000</u>	Management Occupations	17,900	64.10	35.60	78.36	57.02
11-1021	General and Operations Managers	4,320	68.32	38.67	83.15	58.49
11-2011	Advertising and Promotions Managers	50	70.21	45.56	82.53	67.94
11-2021	Marketing Managers	810	70.59	43.91	83.94	67.33
11-2022	Sales Managers	760	78.36	43.51	95.78	72.50
11-2031	Public Relations and Fundraising Managers	160	67.33	44.66	78.66	65.78
11-3011	Administrative Services Managers	660	50.01	35.26	57.38	48.19
11-3021	Computer and Information Systems Managers	1,090	73.82	50.48	85.49	70.58
11-3031	Financial Managers	2,210	75.31	47.99	88.97	67.40
11-3051	Industrial Production Managers	310	61.15	41.32	71.07	52.65
11-3061	Purchasing Managers	100	61.27	45.82	68.99	63.01
11-3071	Transportation, Storage, and Distribution Managers	290	55.82	36.52	65.46	54.10
11-3111	Compensation and Benefits Managers	50	62.87	42.23	73.18	57.84
11-3121	Human Resources Managers	320	65.51	44.40	76.06	59.90
11-3131	Training and Development Managers	60	61.79	42.55	71.42	55.36
11-9021	Construction Managers	440	53.14	36.29	61.57	51.00
11-9031	Education Administrators, Preschool and Childcare Center/Program	190	23.59	16.98	26.89	21.67
11-9032	Education Administrators, Elementary and Secondary School	770	109,447	92,065	118,138	111,179
11-9033	Education Administrators, Postsecondary	360	68.36	40.05	82.51	57.37
11-9039	Education Administrators, All Other	50	54.37	28.02	67.55	40.39
11-9041	Architectural and Engineering Managers	480	70.18	52.84	78.85	67.90
11-9051	Food Service Managers	340	30.45	21.38	34.99	27.21
11-9061	Funeral Service Managers	30	49.65	33.53	57.72	39.86
11-9071	Gaming Managers	20	40.67	24.10	48.95	40.99
11-9081	Lodging Managers	70	38.18	24.13	45.21	36.78
11-9111	Medical and Health Services Managers	710	53.89	38.26	61.71	47.41
11-9121	Natural Sciences Managers	560	88.38	59.60	102.77	82.40
11-9131	Postmasters and Mail Superintendents	40	36.06	29.78	39.20	37.32
11-9141	Property, Real Estate, and Community Association Managers	400	31.97	19.55	38.18	28.88
11-9151	Social and Community Service Managers	760	31.46	24.58	34.90	29.91
11-9199	Managers, All Other	920	68.81	37.99	84.21	61.21

CODE	OCCUPATIONAL TITLES	Empl	(\$)Mean	(\$)Entry	(\$)Exp	(\$)Median
<u>13-0000</u>	Business and Financial Operations Occupations	25,390	35.38	21.66	42.25	32.02
13-1022	Wholesale and Retail Buyers, Except Farm Products	130	27.31	18.12	31.91	26.66
13-1022	Purchasing Agents, Except Wholesale, Retail, and Farm Products	680	31.99	21.42	37.28	30.56
13-1023	Claims Adjusters, Examiners, and Investigators	730	31.48	22.81	35.82	30.72
13-1041	Compliance Officers	1,050	37.85	21.52	46.02	33.08
13-1051	Cost Estimators	1,190	32.86	21.37	38.60	31.97
13-1071	Human Resources Specialists	1,590	30.96	20.52	36.17	28.82
13-1075	Labor Relations Specialists	400	28.85	16.23	35.17	30.93
13-1111	Management Analysts	1,850	40.64	24.77	48.58	36.60
13-1121	Meeting, Convention, and Event Planners	180	22.16	16.12	25.17	21.51
13-1131	Fundraisers	230	28.30	18.82	33.05	26.75
13-1141	Compensation, Benefits, and Job Analysis Specialists	160	35.43	23.14	41.57	32.93
13-1151	Training and Development Specialists	880	33.17	22.07	38.72	31.71
13-1161	Market Research Analysts and Marketing Specialists	1,820	37.32	24.30	43.83	34.64
13-1199	Business Operations Specialists, All Other	1,240	33.52	22.57	39.00	32.84
13-2011	Accountants and Auditors	4,700	35.71	23.03	42.05	32.90
13-2021	Appraisers and Assessors of Real Estate	150	22.96	16.86	26.01	22.13
13-2031	Budget Analysts	130	33.99	24.08	38.94	32.71
13-2041	Credit Analysts	1,140	31.97	17.79	39.06	25.66
13-2051	Financial Analysts	2,730	40.42	23.27	48.99	35.91
13-2052	Personal Financial Advisors	910	47.23	21.29	60.21	37.77
13-2053	Insurance Underwriters	420	30.34	19.90	35.57	27.22
13-2061	Financial Examiners	NA	36.84	25.79	42.37	32.90
13-2071	Credit Counselors	120	19.18	16.19	20.67	18.06
13-2072	Loan Officers	1,050	31.61	18.46	38.18	28.94
13-2081	Tax Examiners and Collectors, and Revenue Agents	110	30.17	20.43	35.05	28.19
13-2099	Financial Specialists, All Other	650	33.44	22.18	39.07	31.29
<u>15-0000</u>	Computer and Mathematical Occupations	13,570	41.78	26.77	49.28	41.04
15-1111	Computer and Information Research Scientists	90	40.02	29.37	45.34	39.33
15-1121	Computer Systems Analysts	3,160	42.99	28.63	50.17	42.98
15-1122	Information Security Analysts	240	47.69	33.98	54.55	48.76
	· ·					

CODE	OCCUPATIONAL TITLES	Empl	(\$)Mean	(\$)Entry	(\$)Exp	(\$)Median
15 1101	Computer Drogrammers	1 210	44 64	20.60	47 F7	26.07
15-1131	Computer Programmers	1,210	41.61	29.69	47.57	36.87
15-1132	Software Developers, Applications	2,500	46.89	34.54	53.06	46.34
15-1133 15-1134	Software Developers, Systems Software	NA 390	51.55 39.15	40.04 26.63	57.30 45.42	51.93 39.40
15-1134	Web Developers Database Administrators	450	42.41	27.53	49.85	41.85
15-1141			34.59	24.08	39.85	32.88
15-1142	Network and Computer Systems Administrators	1,100 590	51.77	36.17	59.57	50.43
15-1143	Computer Network Architects				29.99	25.38
	Computer User Support Specialists	1,260	26.08	18.26		
15-1152	Computer Network Support Specialists	480	30.10	20.01	35.15	26.33
15-1199	Computer Occupations, All Other	180	37.08	27.88	41.67	35.69
15-2031	Operations Research Analysts	550	39.65	25.72	46.61	37.71
15-2041	Statisticians	90	45.67	23.92	56.54	41.38
47 0000	Analytications and Engineering Occupations	F 070	40.00	22.75	40.40	27.04
<u>17-0000</u>	Architecture and Engineering Occupations	5,670	40.86	23.75	49.42	37.94
17-1011	Architects, Except Landscape and Naval	160	43.12	29.44	49.96	40.90
17-1012	Landscape Architects	50	31.21	21.05	36.29	22.79
17-1021	Cartographers and Photogrammetrists	20	27.24	21.22	30.25	27.82
17-1022	Surveyors	80	31.75	22.64	36.30	31.30
17-2011	Aerospace Engineers	NA	45.86	33.57	52.00	45.02
17-2041	Chemical Engineers	690	61.57	40.78	71.96	62.31
17-2051	Civil Engineers	880	41.69	29.83	47.62	39.20
17-2071	Electrical Engineers	460	45.52	34.28	51.14	44.12
17-2081	Environmental Engineers	170	38.86	28.85	43.86	34.95
17-2111	Health and Safety Engineers	60	50.41	38.70	56.26	48.91
17-2112	Industrial Engineers	520	43.58	30.79	49.98	42.05
17-2131	Materials Engineers	30	41.88	31.23	47.21	41.87
17-2141	Mechanical Engineers	710	46.48	32.21	53.61	43.57
17-2199	Engineers, All Other	NA	48.20	37.12	53.74	50.87
17-3011	Architectural and Civil Drafters	310	26.63	18.13	30.88	25.16
17-3012	Electrical and Electronics Drafters	90	28.75	20.35	32.95	28.48
17-3013	Mechanical Drafters	160	29.86	18.72	35.44	25.88
17-3022	Civil Engineering Technicians	450	21.14	15.52	23.94	20.49

CODE	OCCUPATIONAL TITLES	Empl	(\$)Mean	(\$)Entry	(\$)Exp	(\$)Median
47.0000	Floridad and Floridada Fordada Tadada a	400	00.04	40.00	00.50	00.00
17-3023	Electrical and Electronics Engineering Technicians	160	26.64	18.80	30.56	26.82
17-3025	Environmental Engineering Technicians	40	23.28	16.81	26.51	21.76
17-3026	Industrial Engineering Technicians	140	29.54	22.03	33.29	30.94
17-3027	Mechanical Engineering Technicians	40	30.10	25.29	32.50	29.59
17-3031	Surveying and Mapping Technicians	120	19.11	14.84	21.25	18.53
19-0000	Life, Physical, and Social Science Occupations	7,070	39.31	23.49	47.21	35.54
19-1013	Soil and Plant Scientists	70	28.14	19.14	32.63	23.58
19-1021	Biochemists and Biophysicists	210	44.35	27.99	52.53	44.18
19-1022	Microbiologists	160	29.25	19.96	33.89	24.20
19-1029	Biological Scientists, All Other	20	39.68	31.31	43.86	39.20
19-1031	Conservation Scientists	40	27.18	18.52	31.51	25.35
19-1032	Foresters	10	26.51	22.71	28.40	24.82
19-2012	Physicists	30	50.09	23.42	63.42	31.36
19-2031	Chemists	3,380	45.27	31.26	52.28	43.42
19-2032	Materials Scientists	NA	32.49	18.47	39.50	26.92
19-2042	Geoscientists, Except Hydrologists and Geographers	70	42.70	25.72	51.19	40.34
19-2043	Hydrologists	NA	39.11	31.92	42.71	41.00
19-3011	Economists	30	36.45	26.40	41.47	32.40
19-3022	Survey Researchers	70	25.12	16.33	29.51	25.39
19-3031	Clinical, Counseling, and School Psychologists	280	38.95	25.81	45.52	38.18
19-3051	Urban and Regional Planners	210	32.35	23.38	36.84	29.32
19-3093	Historians	20	28.27	23.17	30.83	26.60
19-3099	Social Scientists and Related Workers, All Other	40	33.13	22.99	38.21	32.45
19-4011	Agricultural and Food Science Technicians	40	17.89	13.30	20.19	16.40
19-4021	Biological Technicians	90	19.56	12.82	22.93	17.86
19-4031	Chemical Technicians	920	29.94	22.62	33.61	31.97
19-4091	Environmental Science and Protection Technicians, Including Health	270	17.16	12.81	19.34	17.02
19-4092	Forensic Science Technicians	30	24.66	16.26	28.86	26.07
19-4093	Forest and Conservation Technicians	10	16.42	11.22	19.02	14.03
19-4099	Life, Physical, and Social Science Technicians, All Other	130	24.85	18.03	28.26	24.74

CODE	OCCUPATIONAL TITLES	Empl	(\$)Mean	(\$)Entry	(\$)Exp	(\$)Median
21-0000	Community and Social Services Occupations	6,520	21.29	14.61	24.64	19.95
21-1011	Substance Abuse and Behavioral Disorder Counselors	180	20.18	15.60	22.47	18.35
21-1012	Educational, Guidance, School, and Vocational Counselors	990	29.02	19.86	33.60	29.46
21-1013	Marriage and Family Therapists	250	24.44	22.14	25.59	24.50
21-1014	Mental Health Counselors	550	19.45	13.87	22.24	19.21
21-1015	Rehabilitation Counselors	NA	17.23	13.35	19.16	16.79
21-1019	Counselors, All Other	40	15.91	13.32	17.21	15.38
21-1021	Child, Family, and School Social Workers	1,120	18.98	14.65	21.15	17.94
21-1022	Healthcare Social Workers	500	23.47	18.10	26.15	22.85
21-1023	Mental Health and Substance Abuse Social Workers	360	24.10	17.64	27.33	22.23
21-1029	Social Workers, All Other	90	30.04	21.43	34.35	30.74
21-1091	Health Educators	150	30.20	20.50	35.05	30.15
21-1093	Social and Human Service Assistants	480	14.56	11.70	16.00	14.23
21-1094	Community Health Workers	190	16.55	12.87	18.39	16.17
21-1099	Community and Social Service Specialists, All Other	510	17.62	11.81	20.52	17.19
21-2011	Clergy	60	27.25	19.69	31.04	24.76
<u>23-0000</u>	Legal Occupations	5,020	53.03	23.59	67.75	44.44
23-1011	Lawyers	2,880	70.16	41.57	84.46	61.93
23-1021	Administrative Law Judges, Adjudicators, and Hearing Officers	80	30.69	18.44	36.81	22.85
23-1023	Judges, Magistrate Judges, and Magistrates	130	66.56	38.88	80.41	60.75
23-2011	Paralegals and Legal Assistants	1,280	26.77	19.24	30.54	25.23
23-2091	Court Reporters	60	24.85	14.22	30.17	26.68
23-2093	Title Examiners, Abstractors, and Searchers	NA	20.56	17.57	22.06	20.81
23-2099	Legal Support Workers, All Other	330	36.06	22.05	43.07	29.21
<u>25-0000</u>	Education, Training, and Library Occupations	27,620	24.53	12.46	30.57	23.47
25-1011	Business Teachers, Postsecondary	380	83,179	45,441	102,048	74,353
25-1021	Computer Science Teachers, Postsecondary	130	81,099	51,738	95,780	74,793
25-1022	Mathematical Science Teachers, Postsecondary	190	72,463	55,460	80,964	70,040
25-1052	Chemistry Teachers, Postsecondary	70	75,614	50,733	88,055	70,758
25-1066	Psychology Teachers, Postsecondary	60	77,256	43,763	94,002	72,262

CODE	OCCUPATIONAL TITLES	Empl	(\$)Mean	(\$)Entry	(\$)Exp	(\$)Median
25-1067	Sociology Teachers, Postsecondary	80	70,129	64,558	72,915	69,916
25-1071	Health Specialties Teachers, Postsecondary	220	86,942	60,106	100,360	72,451
25-1072	Nursing Instructors and Teachers, Postsecondary	280	75,970	61,760	83,074	74,058
25-1081	Education Teachers, Postsecondary	210	69,572	38,691	85,012	67,721
25-1111	Criminal Justice and Law Enforcement Teachers, Postsecondary	60	70,829	59,719	76,384	71,528
25-1112	Law Teachers, Postsecondary	NA	120,154	33,689	163,386	96,280
25-1113	Social Work Teachers, Postsecondary	110	72,788	56,936	80,714	71,290
25-1121	Art, Drama, and Music Teachers, Postsecondary	340	61,602	41,978	71,414	58,836
25-1123	English Language and Literature Teachers, Postsecondary	260	64,569	52,562	70,572	67,026
25-1125	History Teachers, Postsecondary	50	73,973	45,286	88,317	69,565
25-1194	Vocational Education Teachers, Postsecondary	220	26.90	19.16	30.78	25.47
25-1199	Postsecondary Teachers, All Other	90	52,871	29,252	64,680	52,019
25-2011	Preschool Teachers, Except Special Education	1,880	11.77	9.14	13.09	11.19
25-2012	Kindergarten Teachers, Except Special Education	470	58,512	41,671	66,933	58,116
25-2021	Elementary School Teachers, Except Special Education	4,540	58,675	42,244	66,890	56,812
25-2022	Middle School Teachers, Except Special and Career/Technical Education	2,090	58,191	42,678	65,948	56,891
25-2031	Secondary School Teachers, Except Special and Career/Technical Education	3,390	58,925	43,343	66,716	58,048
25-2052	Special Education Teachers, Kindergarten and Elementary School	1,210	63,023	48,461	70,304	61,203
25-2054	Special Education Teachers, Secondary School	290	62,592	50,605	68,586	61,594
25-2059	Special Education Teachers, All Other	150	70,365	52,451	79,322	69,723
25-3011	Adult Basic and Secondary Education and Literacy Teachers and Instructors	350	29.23	19.22	34.23	32.33
25-3021	Self-Enrichment Education Teachers	330	24.42	12.47	30.39	26.59
25-3097	Teachers and Instructors, All Other, Except Substitute Teachers	510	37,327	19,549	46,215	33,841
25-3098	Substitute Teachers	NA	13.00	10.25	14.38	13.11
25-4011	Archivists	NA	21.44	16.94	23.68	19.69
25-4012	Curators	70	26.98	19.11	30.91	25.56
25-4013	Museum Technicians and Conservators	90	19.98	13.69	23.13	15.97
25-4021	Librarians	490	31.92	22.13	36.82	32.52
25-4031	Library Technicians	210	18.65	12.83	21.56	18.30
25-9011	Audio-Visual and Multimedia Collections Specialists	70	19.67	13.34	22.83	18.25
25-9021	Farm and Home Management Advisors	160	24.48	18.96	27.23	23.25
25-9031	Instructional Coordinators	750	32.22	21.54	37.56	32.70

CODE	OCCUPATIONAL TITLES	Empl	(\$)Mean	(\$)Entry	(\$)Exp	(\$)Median
25-9041	Teacher Assistants	3,100	26,386	18,556	30,301	26,373
25-9099	Education, Training, and Library Workers, All Other	150	16.58	10.73	19.50	14.50
27-0000	Arts, Design, Entertainment, Sports, and Media Occupations	3,610	22.43	10.87	28.21	19.70
27-1011	Art Directors	50	36.41	27.61	40.81	36.07
27-1021	Commercial and Industrial Designers	10	36.28	25.55	41.65	35.20
27-1023	Floral Designers	130	13.44	9.08	15.62	13.13
27-1024	Graphic Designers	430	24.40	16.23	28.49	24.03
27-1025	Interior Designers	140	27.69	16.64	33.22	21.94
27-1026	Merchandise Displayers and Window Trimmers	440	13.47	9.37	15.51	12.70
27-2012	Producers and Directors	110	32.87	21.91	38.35	29.74
27-2022	Coaches and Scouts	660	33,117	19,075	40,139	26,554
27-2023	Umpires, Referees, and Other Sports Officials	120	31,775	17,788	38,768	23,379
27-3031	Public Relations Specialists	530	31.34	20.06	36.97	28.34
27-3041	Editors	170	29.04	18.71	34.20	26.20
27-3042	Technical Writers	140	33.21	20.81	39.41	31.72
27-3043	Writers and Authors	70	29.71	16.81	36.17	23.93
27-3091	Interpreters and Translators	20	22.24	18.35	24.19	22.77
27-4011	Audio and Video Equipment Technicians	70	21.66	14.96	25.01	20.94
27-4021	Photographers	80	21.67	10.51	27.25	20.98
27-4031	Camera Operators, Television, Video, and Motion Picture	30	19.90	11.09	24.30	23.62
27-4099	Media and Communication Equipment Workers, All Other	10	33.12	26.21	36.57	32.72
29-0000	Healthcare Practitioners and Technical Occupations	27,430	38.83	19.79	48.36	32.22
29-1011	Chiropractors	90	48.92	25.54	60.61	52.52
29-1021	Dentists, General	290	108.09	69.52	N/A	92.29
29-1022	Oral and Maxillofacial Surgeons	NA	135.38	N/A	N/A	100.00
29-1031	Dietitians and Nutritionists	150	28.89	20.49	33.10	28.36
29-1041	Optometrists	130	48.81	34.40	56.01	44.79
29-1051	Pharmacists	790	54.77	42.15	61.08	57.20
29-1062	Family and General Practitioners	550	75.47	52.94	86.74	72.70
29-1063	Internists, General	90	87.09	43.31	108.98	83.35

CODE	OCCUPATIONAL TITLES	Empl	(\$)Mean	(\$)Entry	(\$)Exp	(\$)Median
29-1064	Obstetricians and Gynecologists	120	113.75	79.84	N/A	93.46
29-1065	Pediatricians, General	NA	76.37	51.14	88.99	69.49
29-1066	Psychiatrists	110	77.17	23.63	103.94	86.51
29-1069	Physicians and Surgeons, All Other	1,340	98.50	40.53	N/A	92.61
29-1071	Physician Assistants	410	50.58	40.95	55.40	49.17
29-1081	Podiatrists	40	74.87	52.93	85.84	69.57
29-1122	Occupational Therapists	230	38.00	29.99	42.01	36.44
29-1123	Physical Therapists	630	39.04	30.29	43.41	38.01
29-1124	Radiation Therapists	60	42.32	31.05	47.96	43.24
29-1125	Recreational Therapists	90	18.69	15.56	20.26	17.43
29-1126	Respiratory Therapists	350	31.18	23.37	35.09	28.44
29-1127	Speech-Language Pathologists	420	36.36	24.95	42.07	35.33
29-1128	Exercise Physiologists	20	27.40	20.40	30.91	23.63
29-1131	Veterinarians	230	61.89	34.39	75.65	51.82
29-1141	Registered Nurses	10,090	33.73	26.80	37.19	33.60
29-1151	Nurse Anesthetists	NA	86.81	59.22	100.60	82.48
29-1161	Nurse Midwives	40	42.56	34.88	46.41	42.81
29-1171	Nurse Practitioners	510	46.78	38.61	50.87	45.04
29-1181	Audiologists	NA	37.72	33.15	40.00	38.02
29-1199	Health Diagnosing and Treating Practitioners, All Other	NA	34.19	29.74	36.42	33.51
29-2011	Medical and Clinical Laboratory Technologists	420	30.52	24.53	33.51	31.18
29-2012	Medical and Clinical Laboratory Technicians	180	21.30	15.60	24.15	20.87
29-2021	Dental Hygienists	710	33.97	27.19	37.36	34.45
29-2031	Cardiovascular Technologists and Technicians	360	26.82	17.05	31.71	26.73
29-2032	Diagnostic Medical Sonographers	160	33.60	28.44	36.18	33.44
29-2033	Nuclear Medicine Technologists	90	35.99	30.63	38.67	35.49
29-2034	Radiologic Technologists and Technicians	600	28.31	22.00	31.47	27.75
29-2035	Magnetic Resonance Imaging Technologists	260	34.06	29.77	36.21	34.12
29-2041	Emergency Medical Technicians and Paramedics	1,310	17.77	12.52	20.39	16.65
29-2051	Dietetic Technicians	130	14.61	10.76	16.54	14.03
29-2052	Pharmacy Technicians	1,020	14.59	10.29	16.73	13.46
29-2055	Surgical Technologists	330	21.02	16.30	23.38	20.67

CODE	OCCUPATIONAL TITLES	Empl	(\$)Mean	(\$)Entry	(\$)Exp	(\$)Median
00 0050	W	050	10.00	44.00	40.04	45.00
29-2056	Veterinary Technologists and Technicians	350	16.02	11.98	18.04	15.26
29-2057	Ophthalmic Medical Technicians	270	17.87	13.43	20.10	17.59
29-2061	Licensed Practical and Licensed Vocational Nurses	2,020	22.93	18.67	25.06	22.74
29-2071	Medical Records and Health Information Technicians	430	18.03	13.29	20.40	17.36
29-2081	Opticians, Dispensing	380	18.07	13.49	20.36	17.80
29-2091	Orthotists and Prosthetists	20	32.65	18.31	39.81	29.66
29-2099	Health Technologists and Technicians, All Other	260	20.23	14.29	23.19	17.80
29-9011	Occupational Health and Safety Specialists	350	34.23	22.17	40.25	33.83
29-9012	Occupational Health and Safety Technicians	30	24.79	17.58	28.40	24.24
29-9091	Athletic Trainers	80	43,621	33,199	48,833	43,530
29-9099	Healthcare Practitioners and Technical Workers, All Other	30	30.00	15.13	37.43	22.19
<u>31-0000</u>	Healthcare Support Occupations	13,200	14.41	10.82	16.20	13.51
31-1011	Home Health Aides	2,720	12.66	10.09	13.94	11.59
31-1013	Psychiatric Aides	130	14.68	13.00	15.51	13.78
31-1014	Nursing Assistants	5,520	13.43	11.24	14.53	13.26
31-1015	Orderlies	310	13.03	11.52	13.78	13.24
31-2011	Occupational Therapy Assistants	80	26.44	15.87	31.72	25.66
31-2012	Occupational Therapy Aides	20	14.60	10.41	16.69	14.75
31-2021	Physical Therapist Assistants	210	27.19	20.82	30.37	26.50
31-2022	Physical Therapist Aides	410	11.41	9.41	12.40	10.88
31-9011	Massage Therapists	140	25.86	13.81	31.88	22.98
31-9091	Dental Assistants	750	18.15	14.16	20.14	18.42
31-9092	Medical Assistants	1,900	15.39	12.26	16.95	15.00
31-9093	Medical Equipment Preparers	160	17.06	13.52	18.83	16.72
31-9094	Medical Transcriptionists	150	15.75	10.73	18.26	15.78
31-9095	Pharmacy Aides	NA	10.63	9.35	11.27	10.47
31-9096	Veterinary Assistants and Laboratory Animal Caretakers	180	12.88	9.68	14.48	11.56
31-9097	Phlebotomists	470	17.59	14.21	19.29	17.09
31-9099	Healthcare Support Workers, All Other	40	20.53	17.22	22.19	19.47

CODE	OCCUPATIONAL TITLES	Empl	(\$)Mean	(\$)Entry	(\$)Exp	(\$)Median
33-0000	Protective Service Occupations	9,960	19.04	10.24	23.43	15.93
33-1012	First-Line Supervisors of Police and Detectives	320	45.78	36.47	50.44	45.67
33-1021	First-Line Supervisors of Fire Fighting and Prevention Workers	40	37.86	30.79	41.39	37.19
33-1099	First-Line Supervisors of Protective Service Workers, All Other	350	21.05	13.51	24.82	20.44
33-2011	Firefighters	310	22.16	15.43	25.52	22.73
33-3021	Detectives and Criminal Investigators	80	48.34	28.73	58.15	52.98
33-3041	Parking Enforcement Workers	30	17.39	15.11	18.53	17.10
33-3051	Police and Sheriff's Patrol Officers	1,750	30.82	22.26	35.09	30.96
33-9011	Animal Control Workers	40	15.44	13.22	16.55	15.24
33-9021	Private Detectives and Investigators	60	25.44	16.26	30.03	23.08
33-9031	Gaming Surveillance Officers and Gaming Investigators	80	14.93	11.48	16.66	14.38
33-9032	Security Guards	3,730	11.92	8.93	13.42	11.13
33-9091	Crossing Guards	350	16.08	12.00	18.12	15.51
33-9092	Lifeguards, Ski Patrol, and Other Recreational Protective Service Workers	390	10.70	8.10	12.00	10.13
33-9099	Protective Service Workers, All Other	240	14.18	9.52	16.50	12.40
<u>35-0000</u>	Food Preparation and Serving-Related Occupations	39,710	10.68	8.14	11.95	9.40
35-1011	Chefs and Head Cooks	230	25.68	18.90	29.07	26.18
35-1012	First-Line Supervisors of Food Preparation and Serving Workers	2,950	17.95	12.28	20.79	17.55
35-2011	Cooks, Fast Food	NA	8.61	8.08	8.87	8.74
35-2012	Cooks, Institution and Cafeteria	2,730	14.17	11.61	15.46	14.01
35-2014	Cooks, Restaurant	3,980	11.61	9.05	12.89	11.46
35-2015	Cooks, Short Order	340	11.05	9.05	12.05	11.00
35-2021	Food Preparation Workers	2,090	9.96	8.16	10.86	9.46
35-3011	Bartenders	1,370	9.97	8.11	10.90	9.36
35-3021	Combined Food Preparation and Serving Workers, Including Fast Food	11,650	8.84	8.16	9.17	8.77
35-3022	Counter Attendants, Cafeteria, Food Concession, and Coffee Shop	870	9.47	8.11	10.15	9.08
35-3031	Waiters and Waitresses	7,570	10.11	8.14	11.09	9.66
35-3041	Food Servers, Nonrestaurant	920	10.13	8.10	11.14	9.27
35-9011	Dining Room and Cafeteria Attendants and Bartender Helpers	770	8.49	8.14	8.66	8.72
35-9021	Dishwashers	1,850	9.29	8.14	9.87	9.20
35-9031	Hosts and Hostesses, Restaurant, Lounge, and Coffee Shop	1,710	8.81	8.12	9.15	8.83

CODE	OCCUPATIONAL TITLES	Empl	(\$)Mean	(\$)Entry	(\$)Ехр	(\$)Median
35-9099	Food Preparation and Serving Related Workers, All Other	110	11.92	9.70	13.03	11.17
	· · · · · · · · · · · · · · · · · · ·					
<u>37-0000</u>	Building and Grounds Cleaning and Maintenance Occupations	15,270	12.80	8.55	14.92	11.54
37-1011	First-Line Supervisors of Housekeeping and Janitorial Workers	650	19.90	14.49	22.60	20.21
37-1012	First-Line Supervisors of Landscaping and Groundskeeping Workers	340	25.91	18.80	29.47	24.09
37-2011	Janitors and Cleaners, Except Maids and Housekeeping Cleaners	7,940	12.27	8.32	14.25	11.43
37-2012	Maids and Housekeeping Cleaners	2,820	10.29	8.14	11.36	9.67
37-2019	Building Cleaning Workers, All Other	80	23.18	15.69	26.92	17.85
37-2021	Pest Control Workers	210	17.66	12.67	20.15	16.81
37-3011	Landscaping and Groundskeeping Workers	3,190	12.79	9.54	14.42	11.66
37-3013	Tree Trimmers and Pruners	20	20.06	13.17	23.51	20.74
37-3019	Grounds Maintenance Workers, All Other	10	21.73	11.32	26.94	26.53
39-0000	Personal Care and Service Occupations	10,720	13.49	8.40	16.03	11.34
39-1012	Slot Supervisors	NA	18.27	12.79	21.01	18.65
39-1021	First-Line Supervisors of Personal Service Workers	560	21.05	12.78	25.19	20.31
39-2011	Animal Trainers	40	19.00	11.41	22.79	19.94
39-2021	Nonfarm Animal Caretakers	650	10.49	8.12	11.68	9.24
39-3021	Motion Picture Projectionists	NA	10.36	8.15	11.47	9.82
39-3031	Ushers, Lobby Attendants, and Ticket Takers	210	9.58	8.12	10.31	9.04
39-3091	Amusement and Recreation Attendants	960	9.78	8.12	10.61	9.19
39-3093	Locker Room, Coatroom, and Dressing Room Attendants	70	9.00	8.20	9.40	8.93
39-4021	Funeral Attendants	140	14.82	10.24	17.12	15.84
39-4031	Morticians, Undertakers, and Funeral Directors	80	34.12	22.50	39.93	33.63
39-5012	Hairdressers, Hairstylists, and Cosmetologists	1,750	17.13	9.11	21.14	14.10
39-5092	Manicurists and Pedicurists	NA	10.75	9.20	11.53	10.38
39-5093	Shampooers	250	8.37	8.14	8.48	8.64
39-5094	Skincare Specialists	20	18.95	9.81	23.52	14.65
39-6011	Baggage Porters and Bellhops	20	11.87	8.16	13.72	9.87
39-6012	Concierges	NA	12.36	10.59	13.24	11.01
39-7011	Tour Guides and Escorts	200	11.39	8.44	12.86	11.88
39-9011	Childcare Workers	1,340	10.16	8.11	11.19	9.71

CODE	OCCUPATIONAL TITLES	Empl	(\$)Mean	(\$)Entry	(\$)Exp	(\$)Median
39-9021	Personal Care Aides	1,140	12.55	10.35	13.66	12.06
39-9031	Fitness Trainers and Aerobics Instructors	1,000	15.74	9.26	18.98	14.40
39-9032	Recreation Workers	850	12.43	9.09	14.10	11.89
39-9041	Residential Advisors	270	12.19	9.95	13.32	11.34
39-9099	Personal Care and Service Workers, All Other	NA	11.19	8.06	12.76	9.01
41-0000	Sales and Related Occupations	46,900	18.55	8.33	23.66	12.50
41-1011	First-Line Supervisors of Retail Sales Workers	4,010	23.06	14.49	27.34	21.31
41-1012	First-Line Supervisors of Non-Retail Sales Workers	580	46.90	27.38	56.66	41.16
41-2011	Cashiers	10,620	9.78	8.22	10.57	9.17
41-2012	Gaming Change Persons and Booth Cashiers	NA	12.93	9.36	14.72	12.46
41-2021	Counter and Rental Clerks	1,380	15.82	9.64	18.92	14.02
41-2022	Parts Salespersons	710	15.66	10.36	18.31	15.09
41-2031	Retail Salespersons	17,990	12.36	8.23	14.43	10.15
41-3011	Advertising Sales Agents	330	23.54	15.68	27.47	22.94
41-3021	Insurance Sales Agents	1,060	31.37	13.55	40.28	21.66
41-3031	Securities, Commodities, and Financial Services Sales Agents	1,630	46.53	22.14	58.72	35.98
41-3041	Travel Agents	180	20.18	12.85	23.84	17.14
41-3099	Sales Representatives, Services, All Other	2,420	28.98	14.65	36.15	24.34
41-4011	Sales Reps., Wholesale and Manuf., Technical and Scientific Products	1,290	52.11	32.10	62.11	48.94
41-4012	Sales Reps., Wholesale and Manuf., Except Tech. and Scientific Products	3,090	30.16	18.42	36.03	27.65
41-9011	Demonstrators and Product Promoters	100	13.54	10.11	15.25	13.30
41-9021	Real Estate Brokers	70	31.88	19.62	38.01	24.01
41-9022	Real Estate Sales Agents	730	29.13	15.11	36.15	23.09
41-9031	Sales Engineers	60	62.54	44.25	71.68	62.89
41-9041	Telemarketers	NA	13.47	8.80	15.81	11.98
43-0000	Office and Administrative Support Occupations	70,780	17.40	11.00	20.59	16.30
43-1011	First-Line Supervisors of Office and Administrative Support Workers	4,930	27.20	18.52	31.54	25.73
43-2011	Switchboard Operators, Including Answering Service	290	13.19	9.97	14.80	13.00
43-2021	Telephone Operators	50	15.31	12.77	16.57	14.86
43-3021	Billing and Posting Clerks and Machine Operators	2,360	16.95	12.24	19.30	16.63

CODE	OCCUPATIONAL TITLES	Empl	(\$)Mean	(\$)Entry	(\$)Exp	(\$)Median
43-3031	Bookkeeping, Accounting, and Auditing Clerks	6,240	19.79	14.07	22.65	19.79
43-3041	Gaming Cage Workers	140	12.20	10.09	13.26	11.52
43-3051	Payroll and Timekeeping Clerks	430	20.83	14.51	23.99	20.99
43-3061	Procurement Clerks	210	19.53	13.34	22.63	19.80
43-3071	Tellers	2,200	13.16	10.65	14.41	12.57
43-3099	Financial Clerks, All Other	190	23.29	17.07	26.40	22.58
43-4011	Brokerage Clerks	280	24.23	17.00	27.85	24.56
43-4031	Court, Municipal, and License Clerks	830	16.33	13.09	17.94	16.31
43-4041	Credit Authorizers, Checkers, and Clerks	NA	18.22	13.37	20.65	18.11
43-4051	Customer Service Representatives	6,520	17.27	11.58	20.12	16.48
43-4061	Eligibility Interviewers, Government Programs	160	17.47	13.09	19.66	16.34
43-4071	File Clerks	580	14.13	10.12	16.14	13.77
43-4081	Hotel, Motel, and Resort Desk Clerks	620	11.20	8.25	12.67	10.41
43-4111	Interviewers, Except Eligibility and Loan	660	16.93	12.90	18.95	16.77
43-4121	Library Assistants, Clerical	460	10.53	8.94	11.32	10.39
43-4131	Loan Interviewers and Clerks	990	16.88	12.22	19.21	15.85
43-4141	New Accounts Clerks	290	18.99	13.42	21.77	17.97
43-4151	Order Clerks	450	16.35	11.35	18.85	16.76
43-4161	Human Resources Assistants, Except Payroll and Timekeeping	450	17.20	13.34	19.14	17.07
43-4171	Receptionists and Information Clerks	2,460	12.20	9.42	13.60	11.61
43-4181	Reservation and Transportation Ticket Agents and Travel Clerks	60	15.73	10.62	18.29	15.57
43-4199	Information and Record Clerks, All Other	250	19.54	14.16	22.23	20.09
43-5021	Couriers and Messengers	200	12.51	8.26	14.64	12.56
43-5031	Police, Fire, and Ambulance Dispatchers	220	19.71	15.57	21.77	19.51
43-5032	Dispatchers, Except Police, Fire, and Ambulance	680	18.16	13.90	20.29	18.07
43-5041	Meter Readers, Utilities	110	23.52	18.21	26.17	24.02
43-5051	Postal Service Clerks	230	24.37	19.05	27.03	26.72
43-5052	Postal Service Mail Carriers	980	24.98	19.70	27.63	27.40
43-5053	Postal Service Mail Sorters, Processors, and Processing Machine Operators	410	24.21	20.08	26.27	26.21
43-5061	Production, Planning, and Expediting Clerks	380	25.09	18.31	28.48	25.28
43-5071	Shipping, Receiving, and Traffic Clerks	1,940	15.38	10.26	17.95	14.60
43-5081	Stock Clerks and Order Fillers	5,970	11.66	8.25	13.37	10.86

CODE	OCCUPATIONAL TITLES	Empl	(\$)Mean	(\$)Entry	(\$)Exp	(\$)Median
43-5111	Weighers Measurers Checkers and Samplers Recordkeeping	140	15.45	11.03	17.66	14.69
	Weighers, Measurers, Checkers, and Samplers, Recordkeeping Executive Secretaries and Executive Administrative Assistants					
43-6011		1,160	27.62	21.12	30.88	27.00
43-6012	Legal Secretaries	1,290	24.21	16.98	27.83	23.93
43-6013	Medical Secretaries	4,270	16.15	12.13	18.17	16.09
43-6014	Secretaries and Administrative Assistants, Except Legal, Medical, and Exec.	7,150	17.81	13.02	20.20	17.14
43-9011	Computer Operators	300	21.72	16.60	24.29	21.88
43-9021	Data Entry Keyers	NA	13.25	9.86	14.95	13.01
43-9022	Word Processors and Typists	120	20.89	14.45	24.12	20.67
43-9031	Desktop Publishers	NA	17.44	13.04	19.64	14.46
43-9041	Insurance Claims and Policy Processing Clerks	810	20.53	15.13	23.22	20.41
43-9051	Mail Clerks and Mail Machine Operators, Except Postal Service	470	12.90	8.43	15.13	12.17
43-9061	Office Clerks, General	6,700	13.44	8.95	15.69	13.00
43-9071	Office Machine Operators, Except Computer	510	14.31	11.33	15.79	14.26
43-9199	Office and Administrative Support Workers, All Other	480	18.27	12.94	20.93	17.84
45-0000	Farming, Fishing, and Forestry Occupations	850	15.46	9.60	18.39	14.21
45-1011	First-Line Supervisors of Farming, Fishing, and Forestry Workers	90	26.01	20.25	28.89	25.61
45-2011	Agricultural Inspectors	140	21.26	17.25	23.26	21.97
45-2041	Graders and Sorters, Agricultural Products	NA	10.09	8.15	11.07	9.46
45-2091	Agricultural Equipment Operators	80	14.49	10.08	16.70	14.53
45-2092	Farmworkers and Laborers, Crop, Nursery, and Greenhouse	50	14.51	10.79	16.37	14.26
45-2093	Farmworkers, Farm, Ranch, and Aquacultural Animals	170	11.89	9.89	12.89	11.21
<u>47-0000</u>	Construction and Extraction Occupations	15,770	22.12	14.18	26.09	20.77
47-1011	First-Line Supervisors of Construction Trades and Extraction Workers	1,530	31.89	23.23	36.22	31.55
47-2011	Boilermakers	20	25.22	18.54	28.57	25.56
47-2021	Brickmasons and Blockmasons	260	23.98	19.64	26.15	24.38
47-2022	Stonemasons	30	19.75	14.49	22.37	18.85
47-2031	Carpenters	1,980	21.66	15.36	24.81	20.69
47-2041	Carpet Installers	NA	18.93	13.38	21.71	19.04
47-2042	Floor Layers, Except Carpet, Wood, and Hard Tiles	NA	22.80	20.74	23.82	22.37
47-2044	Tile and Marble Setters	NA	18.35	16.37	19.35	17.30

CODE	OCCUPATIONAL TITLES	Empl	(\$)Mean	(\$)Entry	(\$)Exp	(\$)Median
47.0054	0 111	440	00.00	45.40	00.40	40.00
47-2051	Cement Masons and Concrete Finishers	410	20.80	15.40	23.49	19.96
47-2061	Construction Laborers	2,320	15.95	11.58	18.13	15.08
47-2071	Paving, Surfacing, and Tamping Equipment Operators	270	22.45	16.24	25.55	22.13
47-2073	Operating Engineers and Other Construction Equipment Operators	1,150	19.42	14.11	22.08	18.77
47-2081	Drywall and Ceiling Tile Installers	330	20.38	15.19	22.97	19.15
47-2111	Electricians	2,080	25.46	17.20	29.59	24.22
47-2121	Glaziers	NA	18.36	14.20	20.44	17.61
47-2132	Insulation Workers, Mechanical	310	21.10	15.75	23.77	18.73
47-2141	Painters, Construction and Maintenance	480	18.23	13.53	20.58	18.19
47-2142	Paperhangers	60	18.77	14.08	21.12	18.40
47-2151	Pipelayers	80	19.07	14.27	21.47	18.00
47-2152	Plumbers, Pipefitters, and Steamfitters	940	27.07	20.31	30.45	26.67
47-2161	Plasterers and Stucco Masons	NA	18.69	13.74	21.17	19.32
47-2181	Roofers	180	17.61	11.94	20.44	17.00
47-2211	Sheet Metal Workers	510	24.45	17.88	27.73	25.18
47-2221	Structural Iron and Steel Workers	160	22.69	17.77	25.16	22.92
47-3011	HelpersBrick-, Block-, Stonemasons, and Tile and Marble Setters	50	14.89	10.27	17.20	15.59
47-3012	HelpersCarpenters	280	12.82	10.35	14.05	12.65
47-3013	HelpersElectricians	210	12.95	9.12	14.87	13.39
47-3014	HelpersPainters, Paperhangers, Plasterers, and Stucco Masons	40	13.14	9.93	14.75	13.03
47-3015	HelpersPipelayers, Plumbers, Pipefitters, and Steamfitters	NA	11.93	8.77	13.51	12.54
47-3016	HelpersRoofers	NA	11.25	9.73	12.01	11.17
47-3019	Helpers, Construction Trades, All Other	60	13.93	11.18	15.31	13.93
47-4011	Construction and Building Inspectors	540	28.59	19.77	32.99	26.12
47-4041	Hazardous Materials Removal Workers	NA	19.48	13.53	22.45	17.61
47-4051	Highway Maintenance Workers	80	17.93	12.57	20.61	17.73
47-4061	Rail-Track Laying and Maintenance Equipment Operators	50	27.67	22.67	30.17	26.87
47-4071	Septic Tank Servicers and Sewer Pipe Cleaners	NA	18.66	12.35	21.82	17.59
47-4099	Construction and Related Workers, All Other	170	19.51	13.60	22.46	17.92
47-5021	Earth Drillers, Except Oil and Gas	40	22.22	18.20	24.22	21.64

CODE	OCCUPATIONAL TITLES	Empl	(\$)Mean	(\$)Entry	(\$)Exp	(\$)Median
49-0000	Installation, Maintenance, and Repair Occupations	16,880	23.39	14.29	27.94	22.49
49-1011	First-Line Supervisors of Mechanics, Installers, and Repairers	1,430	33.41	24.20	38.01	33.06
49-2011	Computer, Automated Teller, and Office Machine Repairers	440	18.23	13.22	20.73	17.94
49-2021	Radio, Cellular, and Tower Equipment Installers and Repairers	80	21.97	15.86	25.02	21.03
49-2091	Avionics Technicians	100	24.36	14.84	29.12	26.79
49-2094	Electrical and Electronics Repairers, Commercial and Industrial Equipment	260	30.20	23.63	33.49	31.65
49-2095	Electrical and Electronics Repairers, Powerhouse, Substation, and Relay	230	34.25	30.30	36.23	34.41
49-2096	Electronic Equipment Installers and Repairers, Motor Vehicles	NA	16.17	12.82	17.85	15.15
49-2097	Electronic Home Entertainment Equipment Installers and Repairers	NA	18.48	13.73	20.85	18.70
49-2098	Security and Fire Alarm Systems Installers	190	24.22	17.63	27.52	23.23
49-3011	Aircraft Mechanics and Service Technicians	450	27.18	22.23	29.66	27.78
49-3021	Automotive Body and Related Repairers	370	21.57	14.39	25.16	20.62
49-3023	Automotive Service Technicians and Mechanics	1,850	19.59	12.73	23.01	18.12
49-3031	Bus and Truck Mechanics and Diesel Engine Specialists	480	23.37	18.50	25.80	23.22
49-3041	Farm Equipment Mechanics and Service Technicians	150	17.94	13.05	20.38	18.18
49-3042	Mobile Heavy Equipment Mechanics, Except Engines	360	22.78	16.36	25.99	23.56
49-3051	Motorboat Mechanics and Service Technicians	NA	16.43	9.35	19.97	17.05
49-3052	Motorcycle Mechanics	NA	19.42	14.13	22.06	18.63
49-3053	Outdoor Power Equipment and Other Small Engine Mechanics	160	17.06	13.83	18.68	16.83
49-3092	Recreational Vehicle Service Technicians	40	16.35	12.13	18.46	16.67
49-3093	Tire Repairers and Changers	NA	12.57	8.17	14.77	9.39
49-9012	Control and Valve Installers and Repairers, Except Mechanical Door	130	31.18	21.23	36.15	32.77
49-9021	Heating, Air Conditioning, and Refrigeration Mechanics and Installers	1,890	24.71	18.89	27.61	24.54
49-9031	Home Appliance Repairers	110	16.81	11.96	19.23	16.04
49-9041	Industrial Machinery Mechanics	870	24.63	18.06	27.91	24.69
49-9043	Maintenance Workers, Machinery	NA	23.61	16.87	26.98	21.11
49-9044	Millwrights	60	21.33	13.81	25.09	21.46
49-9051	Electrical Power-Line Installers and Repairers	420	33.50	23.95	38.28	34.45
49-9052	Telecommunications Line Installers and Repairers	420	30.73	24.25	33.96	33.02
49-9062	Medical Equipment Repairers	90	28.15	19.37	32.54	26.70
49-9069	Precision Instrument and Equipment Repairers, All Other	100	26.36	21.02	29.02	23.44
49-9071	Maintenance and Repair Workers, General	3,450	19.62	13.45	22.70	18.32

CODE	OCCUPATIONAL TITLES	Empl	(\$)Mean	(\$)Entry	(\$)Exp	(\$)Median
49-9091	Coin, Vending, and Amusement Machine Servicers and Repairers	50	17.45	12.51	19.92	14.98
49-9094	Locksmiths and Safe Repairers	100	17.55	14.56	19.04	16.68
49-9095	Manufactured Building and Mobile Home Installers	NA	14.61	10.69	16.57	15.27
49-9098	HelpersInstallation, Maintenance, and Repair Workers	550	11.47	9.10	12.65	11.19
49-9099	Installation, Maintenance, and Repair Workers, All Other	430	19.33	11.49	23.25	17.19
<u>51-0000</u>	Production Occupations	18,330	17.17	9.95	20.78	14.44
51-1011	First-Line Supervisors of Production and Operating Workers	1,280	29.99	21.11	34.43	28.52
51-2022	Electrical and Electronic Equipment Assemblers	340	14.75	9.43	17.40	14.31
51-2023	Electromechanical Equipment Assemblers	30	20.29	18.26	21.31	20.44
51-2041	Structural Metal Fabricators and Fitters	140	19.35	14.56	21.74	19.07
51-2092	Team Assemblers	NA	14.54	9.99	16.82	13.95
51-2099	Assemblers and Fabricators, All Other	530	12.81	9.52	14.45	12.80
51-3011	Bakers	510	12.80	8.57	14.91	12.39
51-3021	Butchers and Meat Cutters	370	17.90	10.19	21.75	19.23
51-3022	Meat, Poultry, and Fish Cutters and Trimmers	3,520	11.32	9.40	12.28	11.23
51-3023	Slaughterers and Meat Packers	440	11.03	9.09	11.99	10.77
51-3092	Food Batchmakers	240	10.62	9.56	11.14	10.63
51-3099	Food Processing Workers, All Other	250	12.23	9.78	13.45	12.68
51-4011	Computer-Controlled Machine Tool Operators, Metal and Plastic	190	19.02	13.42	21.82	18.22
51-4021	Extruding and Drawing Machine Operators and Tenders, Metal and Plastic	230	18.15	12.51	20.98	18.04
51-4031	Cutting, Punching, and Press Machine Operators, Metal and Plastic	310	16.51	12.48	18.52	16.45
51-4033	Grinding, Lapping, Polishing, and Buffing Mach. Tool Operators, Metal and Plastic	110	15.13	11.70	16.85	14.55
51-4034	Lathe and Turning Machine Tool Operators, Metal and Plastic	30	13.78	8.10	16.62	13.18
51-4041	Machinists	480	25.21	19.28	28.18	26.25
51-4072	Molding, Coremaking, and Casting Machine Operators, Metal and Plastic	110	13.65	9.82	15.56	12.47
51-4111	Tool and Die Makers	20	26.86	18.55	31.01	26.75
51-4121	Welders, Cutters, Solderers, and Brazers	490	22.99	16.25	26.36	22.99
51-5111	Prepress Technicians and Workers	40	18.74	13.07	21.58	17.94
51-5112	Printing Press Operators	380	19.97	11.96	23.98	20.30
51-5113	Print Binding and Finishing Workers	60	14.13	8.22	17.09	12.02
51-6011	Laundry and Dry-Cleaning Workers	630	11.04	8.65	12.23	10.83

CODE	OCCUPATIONAL TITLES	Empl	(\$)Mean	(\$)Entry	(\$)Exp	(\$)Median
E4 C004	Discours Toutile Commont and Deleted Metaviele	470	0.00	0.00	0.00	0.00
51-6021	Pressers, Textile, Garment, and Related Materials	170	8.98	8.32	9.32	9.02
51-6031	Sewing Machine Operators	70	12.56	8.19	14.74	11.92
51-6052	Tailors, Dressmakers, and Custom Sewers	30	15.47	12.45	16.98	15.15
51-6091	Extruding and Forming Machine Operators, Synthetic and Glass Fibers	NA	18.30	14.63	20.14	18.44
51-6093	Upholsterers	NA	17.84	13.22	20.15	17.42
51-7011	Cabinetmakers and Bench Carpenters	130	19.73	15.84	21.68	19.55
51-7021	Furniture Finishers	NA	15.91	13.28	17.22	14.17
51-7042	Woodworking Machine Setters, Operators, and Tenders, Except Sawing	80	14.38	11.34	15.90	14.21
51-8012	Power Distributors and Dispatchers	110	38.34	29.52	42.75	38.45
51-8021	Stationary Engineers and Boiler Operators	60	27.79	21.86	30.75	28.93
51-8031	Water and Wastewater Treatment Plant and System Operators	250	20.47	15.10	23.16	19.80
51-8091	Chemical Plant and System Operators	160	31.48	26.45	33.99	32.69
51-8092	Gas Plant Operators	40	31.26	23.37	35.21	28.32
51-8093	Petroleum Pump System Operators, Refinery Operators, and Gaugers	NA	26.47	25.85	26.77	26.69
51-8099	Plant and System Operators, All Other	NA	29.06	22.70	32.24	27.51
51-9011	Chemical Equipment Operators and Tenders	820	25.08	17.72	28.76	25.27
51-9012	Separating, Filtering, Clarifying, Precipitating, and Still Machine Operators	100	18.94	13.12	21.84	17.31
51-9021	Crushing, Grinding, and Polishing Machine Setters, Operators, and Tenders	50	16.24	12.17	18.28	15.87
51-9023	Mixing and Blending Machine Setters, Operators, and Tenders	NA	18.54	14.37	20.62	18.14
51-9032	Cutting and Slicing Machine Setters, Operators, and Tenders	90	17.33	12.70	19.65	17.15
51-9041	Extruding, Forming, Pressing, and Compacting Machine Operators	140	20.08	16.11	22.07	19.45
51-9061	Inspectors, Testers, Sorters, Samplers, and Weighers	1,010	18.44	11.37	21.98	16.94
51-9071	Jewelers and Precious Stone and Metal Workers	20	16.18	9.65	19.44	17.93
51-9083	Ophthalmic Laboratory Technicians	30	13.93	11.57	15.10	14.07
51-9111	Packaging and Filling Machine Operators and Tenders	600	17.42	10.03	21.11	14.36
51-9121	Coating, Painting, and Spraying Machine Setters, Operators, and Tenders	50	19.49	10.95	23.76	16.47
51-9122	Painters, Transportation Equipment	170	20.69	15.54	23.26	18.32
51-9151	Photographic Process Workers and Processing Machine Operators	50	11.33	8.83	12.58	10.98
51-9191	Adhesive Bonding Machine Operators and Tenders	30	13.33	8.58	15.71	12.19
51-9192	Cleaning, Washing, and Metal Pickling Equipment Operators and Tenders	240	11.06	9.02	12.08	10.73
51-9195	Molders, Shapers, and Casters, Except Metal and Plastic	60	14.35	9.91	16.56	14.31
51-9196	Paper Goods Machine Setters, Operators, and Tenders	NA	18.51	13.07	21.23	17.86

CODE	OCCUPATIONAL TITLES	Empl	(\$)Mean	(\$)Entry	(\$)Exp	(\$)Median
51-9198	HelpersProduction Workers	410	12.50	8.98	14.26	11.59
<u>53-0000</u>	Transportation and Material Moving Occupations	26,170	15.82	9.36	19.05	13.88
53-1021	First-Line Supervisors of Helpers, Laborers, and Material Movers, Hand	550	24.66	17.38	28.30	23.56
53-1031	First-Line Supervisors of Transportation and Vehicle Operators	710	28.22	19.49	32.59	26.84
53-2011	Airline Pilots, Copilots, and Flight Engineers	30	107,275	88,230	116,797	112,926
53-2012	Commercial Pilots	NA	89,012	62,023	102,507	95,693
53-3011	Ambulance Drivers and Attendants, Except Emergency Medical Technicians	80	12.86	10.77	13.90	13.08
53-3021	Bus Drivers, Transit and Intercity	410	18.50	13.18	21.16	17.82
53-3022	Bus Drivers, School or Special Client	2,150	15.12	11.66	16.85	15.40
53-3031	Driver/Sales Workers	1,520	10.10	8.28	11.01	9.13
53-3032	Heavy and Tractor-Trailer Truck Drivers	3,760	20.52	14.51	23.52	19.76
53-3033	Light Truck or Delivery Services Drivers	2,570	14.86	9.23	17.68	12.80
53-3041	Taxi Drivers and Chauffeurs	470	12.91	9.87	14.43	12.36
53-3099	Motor Vehicle Operators, All Other	NA	12.65	8.26	14.84	10.26
53-4011	Locomotive Engineers	50	30.65	22.98	34.49	30.01
53-5011	Sailors and Marine Oilers	NA	17.64	10.78	21.06	17.04
53-5021	Captains, Mates, and Pilots of Water Vessels	50	35.94	23.30	42.26	33.39
53-6021	Parking Lot Attendants	470	10.07	8.23	11.00	9.44
53-6031	Automotive and Watercraft Service Attendants	280	13.39	9.29	15.44	12.10
53-6051	Transportation Inspectors	270	18.74	13.03	21.60	14.05
53-7011	Conveyor Operators and Tenders	10	13.04	11.00	14.07	13.02
53-7021	Crane and Tower Operators	110	20.69	16.58	22.75	19.90
53-7032	Excavating and Loading Machine and Dragline Operators	130	22.78	16.98	25.67	22.27
53-7051	Industrial Truck and Tractor Operators	1,170	16.74	11.23	19.49	16.13
53-7061	Cleaners of Vehicles and Equipment	800	10.49	8.22	11.63	9.62
53-7062	Laborers and Freight, Stock, and Material Movers, Hand	7,330	13.07	9.40	14.91	11.56
53-7063	Machine Feeders and Offbearers	280	19.72	16.87	21.14	20.48
53-7064	Packers and Packagers, Hand	1,460	10.75	8.23	12.00	10.20
53-7081	Refuse and Recyclable Material Collectors	420	18.37	13.12	20.99	18.43


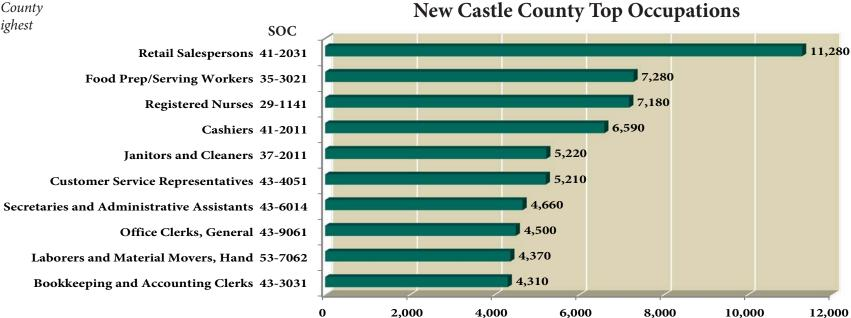


Figure 2 - New Castle County occupations with the highest employment levels



New Castle County Highest Paid Occupations

CODE	OCCUPATIONAL TITLES	(\$)Mean	Empl
29-1064	Obstetricians and Gynecologists	114.26	70
29-1021	Dentists, General	107.78	240
29-1063	Internists, General	98.69	60
11-1011	Chief Executives	97.61	210
29-1069	Physicians and Surgeons, All Other	94.19	1,110
11-9121	Natural Sciences Managers	91.05	520
29-1065	Pediatricians, General	84.28	NA
11-2022	Sales Managers	78.56	600
11-3021	Computer and Information Systems Managers	75.92	980
11-3031	Financial Managers	75.86	2,020

Figure 3 - New Castle County occupations with the highest mean hourly wage

Employment

CODE	OCCUPATIONAL TITLES	Empl	(\$)Mean	(\$)Entry	(\$)Exp	(\$)Median
00-0000	Total all occupations	287,700	25.87	10.58	33.51	19.87
<u>11-0000</u>	Management Occupations	13,850	67.34	38.05	81.99	60.60
11-1011	Chief Executives	210	97.61	51.59	120.62	93.26
11-1021	General and Operations Managers	3,250	72.05	41.60	87.28	62.68
11-2011	Advertising and Promotions Managers	40	75.71	56.84	85.15	70.44
11-2021	Marketing Managers	780	70.70	43.70	84.19	67.45
11-2022	Sales Managers	600	78.56	43.69	96.00	74.00
11-2031	Public Relations and Fundraising Managers	140	68.32	45.58	79.70	66.43
11-3011	Administrative Services Managers	470	50.74	34.36	58.93	48.00
11-3021	Computer and Information Systems Managers	980	75.92	53.30	87.23	72.42
11-3031	Financial Managers	2,020	75.86	48.50	89.53	68.52
11-3051	Industrial Production Managers	180	66.28	41.42	78.71	54.70
11-3061	Purchasing Managers	80	62.50	47.42	70.04	63.95
11-3071	Transportation, Storage, and Distribution Managers	240	56.98	36.05	67.44	56.51
11-3111	Compensation and Benefits Managers	40	64.59	43.14	75.32	59.18
11-3121	Human Resources Managers	260	68.65	48.35	78.79	61.97
11-3131	Training and Development Managers	60	63.41	44.06	73.09	56.38
11-9021	Construction Managers	370	54.24	36.24	63.24	51.64
11-9031	Education Administrators, Preschool and Childcare Center/Program	130	22.26	16.71	25.03	20.99
11-9032	Education Administrators, Elementary and Secondary School	380	109,678	91,595	118,720	112,887
11-9033	Education Administrators, Postsecondary	180	66.70	38.31	80.90	56.29
11-9039	Education Administrators, All Other	40	57.61	27.85	72.49	40.51
11-9041	Architectural and Engineering Managers	NA	71.60	55.20	79.80	69.11
11-9051	Food Service Managers	190	31.18	22.86	35.34	28.26
11-9061	Funeral Service Managers	20	49.81	36.80	56.32	51.43
11-9081	Lodging Managers	50	35.21	23.19	41.22	32.72
11-9111	Medical and Health Services Managers	510	55.94	39.17	64.32	48.28
11-9121	Natural Sciences Managers	520	91.05	62.70	105.22	84.50
11-9131	Postmasters and Mail Superintendents	10	38.40	31.88	41.66	37.32
11-9141	Property, Real Estate, and Community Association Managers	290	32.47	19.89	38.75	28.88
11-9151	Social and Community Service Managers	550	32.67	25.29	36.37	31.42
11-9199	Managers, All Other	770	72.05	39.44	88.36	64.79

CODE	OCCUPATIONAL TITLES	Empl	(\$)Mean	(\$)Entry	(\$)Exp	(\$)Median
<u>13-0000</u>	Business and Financial Operations Occupations	21,340	36.46	22.26	43.56	33.13
13-1022	Wholesale and Retail Buyers, Except Farm Products	70	27.54	18.08	32.26	26.22
13-1022	Purchasing Agents, Except Wholesale, Retail, and Farm Products	510	33.79	22.75	39.31	32.44
13-1023	Claims Adjusters, Examiners, and Investigators	670	30.95	22.75	35.05	30.15
13-1031	Compliance Officers	750	42.16	23.51	51.49	38.70
13-1051	Cost Estimators	890	34.07	22.82	39.69	33.59
13-1031	Human Resources Specialists	1,170	32.52	21.58	37.98	30.54
13-1075	Labor Relations Specialists	260	31.11	20.30	36.51	32.30
13-1081	Logisticians	NA NA	44.83	29.33	52.58	39.97
13-1111	Management Analysts	1,520	42.17	25.51	50.50	38.54
13-1121	Meeting, Convention, and Event Planners	130	22.95	17.44	25.71	22.05
13-1131	Fundraisers	200	29.12	19.04	34.17	27.75
13-1141	Compensation, Benefits, and Job Analysis Specialists	130	36.28	23.44	42.70	33.94
13-1151	Training and Development Specialists	690	33.97	22.38	39.76	32.76
13-1161	Market Research Analysts and Marketing Specialists	1,590	38.31	25.98	44.47	35.49
13-1199	Business Operations Specialists, All Other	1,020	33.78	22.76	39.29	33.27
13-2011	Accountants and Auditors	3,930	36.97	23.88	43.52	34.21
13-2021	Appraisers and Assessors of Real Estate	50	25.95	16.46	30.69	24.85
13-2031	Budget Analysts	70	37.57	26.86	42.93	37.70
13-2041	Credit Analysts	1,120	31.76	17.74	38.76	25.46
13-2051	Financial Analysts	2,680	40.46	23.22	49.08	35.91
13-2052	Personal Financial Advisors	840	46.90	21.24	59.72	37.73
13-2053	Insurance Underwriters	410	30.39	19.94	35.61	27.31
13-2061	Financial Examiners	NA	37.44	25.96	43.18	33.27
13-2071	Credit Counselors	80	19.16	16.25	20.61	17.91
13-2072	Loan Officers	890	30.93	18.01	37.39	27.63
13-2081	Tax Examiners and Collectors, and Revenue Agents	80	30.75	20.60	35.83	28.61
13-2082	Tax Preparers	100	14.07	10.50	15.86	11.30
13-2099	Financial Specialists, All Other	630	33.44	22.10	39.11	31.35

CODE	OCCUPATIONAL TITLES	Empl	(\$)Mean	(\$)Entry	(\$)Exp	(\$)Median
<u>15-0000</u>	Computer and Mathematical Occupations	12,190	42.60	27.46	50.17	42.03
15-1111	Computer and Information Research Scientists	90	40.02	29.37	45.34	39.33
15-1121	Computer Systems Analysts	2,950	43.19	28.44	50.57	43.33
15-1122	Information Security Analysts	200	49.79	36.28	56.55	51.10
15-1131	Computer Programmers	1,040	42.47	30.32	48.54	37.28
15-1132	Software Developers, Applications	2,370	46.94	34.47	53.17	46.57
15-1133	Software Developers, Systems Software	NA	51.60	40.10	57.34	51.98
15-1134	Web Developers	340	40.19	28.85	45.86	40.03
15-1141	Database Administrators	390	42.93	28.07	50.36	43.07
15-1142	Network and Computer Systems Administrators	850	36.28	25.13	41.86	34.54
15-1143	Computer Network Architects	510	53.12	37.13	61.11	52.80
15-1151	Computer User Support Specialists	1,070	26.64	18.63	30.64	25.93
15-1152	Computer Network Support Specialists	400	30.63	19.94	35.98	26.95
15-1199	Computer Occupations, All Other	130	37.46	28.80	41.79	35.71
15-2031	Operations Research Analysts	530	40.15	26.30	47.08	38.36
15-2041	Statisticians	90	47.27	25.04	58.39	43.68
<u>17-0000</u>	Architecture and Engineering Occupations	4,400	43.21	25.74	51.95	40.29
17-1011	Architects, Except Landscape and Naval	110	40.33	28.60	46.20	38.32
17-1012	Landscape Architects	NA	30.55	20.97	35.34	21.92
17-1021	Cartographers and Photogrammetrists	20	26.87	20.54	30.03	27.23
17-1022	Surveyors	50	31.98	22.11	36.91	30.91
17-2041	Chemical Engineers	680	61.87	41.10	72.25	62.65
17-2051	Civil Engineers	600	44.13	30.55	50.93	41.60
17-2071	Electrical Engineers	390	46.79	35.91	52.24	45.08
17-2081	Environmental Engineers	110	40.85	29.81	46.37	36.62
17-2112	Industrial Engineers	430	44.39	30.86	51.16	42.92
17-2131	Materials Engineers	20	43.02	34.48	47.29	43.57
17-2141	Mechanical Engineers	610	46.25	31.65	53.55	43.28
17-2199	Engineers, All Other	40	47.46	35.87	53.25	50.63
17-3011	Architectural and Civil Drafters	220	28.02	18.50	32.77	26.75
17-3012	Electrical and Electronics Drafters	70	28.67	20.27	32.87	28.69

CODE	OCCUPATIONAL TITLES	Empl	(\$)Mean	(\$)Entry	(\$)Exp	(\$)Median
17-3013	Mechanical Drafters	130	31.39	18.62	37.78	27.73
17-3022	Civil Engineering Technicians	210	21.50	16.01	24.24	20.87
17-3023	Electrical and Electronics Engineering Technicians	150	27.12	19.11	31.13	27.75
17-3025	Environmental Engineering Technicians	10	27.41	21.10	30.56	28.11
17-3026	Industrial Engineering Technicians	120	30.74	23.38	34.42	31.99
17-3027	Mechanical Engineering Technicians	40	30.10	25.29	32.50	29.59
17-3029	Engineering Technicians, Except Drafters, All Other	20	24.35	14.76	29.14	20.85
17-3031	Surveying and Mapping Technicians	60	20.66	15.36	23.31	20.64
<u>19-0000</u>	Life, Physical, and Social Science Occupations	6,280	40.62	24.97	48.44	36.45
19-1013	Soil and Plant Scientists	40	26.94	18.78	31.02	24.37
19-1021	Biochemists and Biophysicists	190	45.19	28.25	53.66	45.61
19-1022	Microbiologists	140	29.88	19.89	34.87	25.61
19-1031	Conservation Scientists	10	26.24	20.00	29.36	24.63
19-2012	Physicists	30	47.81	23.20	60.12	29.25
19-2031	Chemists	3,340	45.44	31.42	52.45	43.64
19-2032	Materials Scientists	NA	32.33	18.45	39.27	26.72
19-2042	Geoscientists, Except Hydrologists and Geographers	60	43.45	24.71	52.83	42.15
19-2043	Hydrologists	NA	40.42	36.32	42.48	41.87
19-3011	Economists	20	41.13	28.96	47.22	37.47
19-3022	Survey Researchers	70	25.12	16.33	29.51	25.39
19-3031	Clinical, Counseling, and School Psychologists	210	38.03	25.00	44.54	36.24
19-3051	Urban and Regional Planners	90	38.16	25.67	44.41	35.11
19-4021	Biological Technicians	90	19.43	12.72	22.78	18.00
19-4031	Chemical Technicians	900	30.27	23.29	33.76	32.13
19-4091	Environmental Science and Protection Technicians, Including Health	200	17.29	12.94	19.47	17.21
19-4099	Life, Physical, and Social Science Technicians, All Other	120	24.57	17.75	27.97	24.41
<u>21-0000</u>	Community and Social Services Occupations	4,360	21.57	14.91	24.90	19.96
21-1011	Substance Abuse and Behavioral Disorder Counselors	140	19.94	15.94	21.94	18.33
21-1012	Educational, Guidance, School, and Vocational Counselors	670	28.71	19.36	33.38	28.52
21-1013	Marriage and Family Therapists	150	24.72	22.62	25.76	24.54

CODE	OCCUPATIONAL TITLES	Empl	(\$)Mean	(\$)Entry	(\$)Exp	(\$)Median
21-1014	Mental Health Counselors	420	20.37	14.38	23.37	20.39
21-1015	Rehabilitation Counselors	NA	16.85	13.36	18.59	16.52
21-1019	Counselors, All Other	30	15.69	13.31	16.87	15.12
21-1021	Child, Family, and School Social Workers	760	19.18	14.90	21.33	17.82
21-1022	Healthcare Social Workers	320	23.50	17.99	26.25	23.18
21-1023	Mental Health and Substance Abuse Social Workers	230	24.68	18.01	28.02	22.04
21-1029	Social Workers, All Other	60	31.27	22.93	35.45	32.71
21-1091	Health Educators	110	30.62	22.39	34.73	30.75
21-1093	Social and Human Service Assistants	260	14.56	11.53	16.07	14.34
21-1094	Community Health Workers	120	17.42	13.81	19.22	16.99
21-1099	Community and Social Service Specialists, All Other	350	18.71	13.21	21.46	17.43
21-2011	Clergy	40	27.42	19.06	31.60	25.45
23-0000	<u>Legal Occupations</u>	4,110	55.74	25.51	70.86	48.19
23-1011	Lawyers	2,560	70.75	41.78	85.23	63.76
23-1023	Judges, Magistrate Judges, and Magistrates	70	69.15	39.46	83.99	90.09
23-2011	Paralegals and Legal Assistants	950	28.09	19.55	32.37	26.59
23-2093	Title Examiners, Abstractors, and Searchers	NA	21.04	18.98	22.07	21.25
23-2099	Legal Support Workers, All Other	230	40.15	23.08	48.69	33.28
<u>25-0000</u>	Education, Training, and Library Occupations	18,270	24.60	12.54	30.64	23.09
25-1011	Business Teachers, Postsecondary	260	82,889	40,183	104,242	75,768
25-1021	Computer Science Teachers, Postsecondary	80	78,050	47,020	93,565	73,198
25-1022	Mathematical Science Teachers, Postsecondary	130	72,442	50,235	83,546	68,969
25-1052	Chemistry Teachers, Postsecondary	70	76,338	51,963	88,525	70,811
25-1066	Psychology Teachers, Postsecondary	50	72,855	42,434	88,065	70,671
25-1067	Sociology Teachers, Postsecondary	60	70,610	63,319	74,256	70,151
25-1071	Health Specialties Teachers, Postsecondary	140	92,545	57,400	110,117	73,186
25-1072	Nursing Instructors and Teachers, Postsecondary	130	75,914	58,381	84,680	75,383
25-1081	Education Teachers, Postsecondary	NA	70,461	39,991	85,696	69,259
25-1111	Criminal Justice and Law Enforcement Teachers, Postsecondary	20	67,299	46,194	77,852	69,889
25-1113	Social Work Teachers, Postsecondary	60	72,822	54,197	82,135	70,600

CODE	OCCUPATIONAL TITLES	Empl	(\$)Mean	(\$)Entry	(\$)Exp	(\$)Median
25-1123	English Language and Literature Teachers, Postsecondary	200	63,569	49,849	70,428	66,160
25-1125	History Teachers, Postsecondary	50	73,974	45,286	88,318	69,564
25-1194	Vocational Education Teachers, Postsecondary	110	26.20	15.53	31.53	24.23
25-1199	Postsecondary Teachers, All Other	80	49,926	25,955	61,912	47,775
25-2011	Preschool Teachers, Except Special Education	1,350	11.93	9.12	13.34	11.37
25-2012	Kindergarten Teachers, Except Special Education	360	59,517	40,108	69,221	60,703
25-2021	Elementary School Teachers, Except Special Education	3,700	59,030	41,948	67,571	57,120
25-2022	Middle School Teachers, Except Special and Career/Technical Education	NA	57,581	41,840	65,451	55,684
25-2031	Secondary School Teachers, Except Special and Career/Technical Education	1,420	59,945	41,895	68,969	58,507
25-2052	Special Education Teachers, Kindergarten and Elementary School	900	64,974	49,042	72,940	63,749
25-2054	Special Education Teachers, Secondary School	70	61,212	48,913	67,362	58,243
25-2059	Special Education Teachers, All Other	130	70,186	51,733	79,412	69,995
25-3011	Adult Basic and Secondary Education and Literacy Teachers and Instructors	120	23.98	14.58	28.68	23.72
25-3021	Self-Enrichment Education Teachers	290	23.47	12.03	29.19	23.14
25-3097	Teachers and Instructors, All Other, Except Substitute Teachers	400	36,864	20,659	44,967	34,134
25-3098	Substitute Teachers	NA	13.39	10.79	14.68	13.41
25-4012	Curators	NA	26.92	18.76	31.00	25.32
25-4013	Museum Technicians and Conservators	70	22.27	13.97	26.41	19.34
25-4021	Librarians	290	35.52	26.21	40.17	37.67
25-4031	Library Technicians	140	20.80	15.09	23.65	20.93
25-9011	Audio-Visual and Multimedia Collections Specialists	30	19.61	12.69	23.07	19.19
25-9031	Instructional Coordinators	500	32.23	20.51	38.09	31.75
25-9041	Teacher Assistants	2,010	26,400	18,214	30,493	26,612
25-9099	Education, Training, and Library Workers, All Other	50	17.19	9.71	20.92	14.09
<u>27-0000</u>	Arts, Design, Entertainment, Sports, and Media Occupations	2,570	23.50	11.16	29.67	21.03
27-1011	Art Directors	40	36.61	27.71	41.07	36.31
27-1014	Multimedia Artists and Animators	30	37.64	29.29	41.82	37.36
27-1023	Floral Designers	80	15.12	11.69	16.84	15.31
27-1024	Graphic Designers	300	26.44	18.38	30.47	26.78
27-1025	Interior Designers	100	29.78	19.46	34.95	22.63
27-1026	Merchandise Displayers and Window Trimmers	330	12.93	9.19	14.80	11.66

CODE	OCCUPATIONAL TITLES	Empl	(\$)Mean	(\$)Entry	(\$) Exp	(\$)Median
27-1027	Set and Exhibit Designers	10	17.86	9.87	21.85	15.11
27-2012	Producers and Directors	90	34.35	22.98	40.04	29.95
27-2022	Coaches and Scouts	460	33,667	19,057	40,971	26,235
27-2023	Umpires, Referees, and Other Sports Officials	NA	26,042	17,937	30,095	22,393
27-3031	Public Relations Specialists	390	32.43	20.74	38.28	28.73
27-3041	Editors	110	28.88	19.19	33.73	26.75
27-3042	Technical Writers	120	33.70	20.02	40.55	31.98
27-3043	Writers and Authors	60	29.32	16.83	35.57	23.43
27-3091	Interpreters and Translators	20	23.00	20.09	24.45	23.16
27-4011	Audio and Video Equipment Technicians	60	22.05	15.21	25.46	21.22
27-4012	Broadcast Technicians	30	10.75	8.09	12.07	8.76
27-4021	Photographers	60	24.37	13.08	30.01	23.85
27-4031	Camera Operators, Television, Video, and Motion Picture	20	17.20	10.50	20.54	14.87
<u>29-0000</u>	Healthcare Practitioners and Technical Occupations	18,670	40.75	21.34	50.46	33.47
29-1011	Chiropractors	60	49.50	26.71	60.90	54.61
29-1021	Dentists, General	240	107.78	70.75	N/A	92.18
29-1031	Dietitians and Nutritionists	90	29.74	21.45	33.89	28.84
29-1041	Optometrists	80	43.95	30.04	50.90	42.37
29-1051	Pharmacists	460	57.67	50.85	61.08	58.07
29-1062	Family and General Practitioners	400	73.76	53.98	83.65	72.99
29-1063	Internists, General	60	98.69	54.29	120.90	91.83
29-1064	Obstetricians and Gynecologists	70	114.26	82.27	N/A	92.43
29-1065	Pediatricians, General	NA	84.28	58.53	97.16	73.33
29-1066	Psychiatrists	100	74.89	23.37	100.66	83.42
29-1069	Physicians and Surgeons, All Other	1,110	94.19	35.11	123.73	92.39
29-1071	Physician Assistants	330	49.94	40.81	54.51	48.57
29-1081	Podiatrists	40	70.71	50.56	80.79	68.15
29-1122	Occupational Therapists	180	38.02	31.20	41.44	36.24
29-1123	Physical Therapists	440	37.07	28.96	41.13	36.68
29-1125	Recreational Therapists	80	18.67	15.54	20.23	17.42
29-1126	Respiratory Therapists	240	32.63	24.04	36.92	28.61

CODE	OCCUPATIONAL TITLES	Empl	(\$)Mean	(\$)Entry	(\$)Exp	(\$)Median
29-1127	Speech-Language Pathologists	340	35.74	23.86	41.68	34.42
29-1128	Exercise Physiologists	20	28.17	20.82	31.85	26.79
29-1131	Veterinarians	130	59.27	35.59	71.10	55.81
29-1141	Registered Nurses	7,180	34.17	27.92	37.30	34.11
29-1161	Nurse Midwives	20	41.73	33.14	46.03	40.69
29-1171	Nurse Practitioners	340	45.88	38.64	49.50	44.63
29-1181	Audiologists	30	37.72	33.15	40.00	38.02
29-1199	Health Diagnosing and Treating Practitioners, All Other	10	34.39	32.65	35.26	33.51
29-2011	Medical and Clinical Laboratory Technologists	280	30.95	25.58	33.64	31.91
29-2012	Medical and Clinical Laboratory Technicians	130	22.34	16.88	25.07	21.88
29-2021	Dental Hygienists	530	34.30	26.70	38.10	35.09
29-2031	Cardiovascular Technologists and Technicians	240	25.20	16.39	29.61	24.38
29-2032	Diagnostic Medical Sonographers	120	33.46	28.48	35.95	33.32
29-2033	Nuclear Medicine Technologists	70	36.33	31.39	38.80	35.70
29-2034	Radiologic Technologists and Technicians	380	27.44	21.30	30.51	26.92
29-2035	Magnetic Resonance Imaging Technologists	210	34.08	30.72	35.76	34.09
29-2041	Emergency Medical Technicians and Paramedics	590	19.65	15.45	21.75	17.91
29-2051	Dietetic Technicians	40	15.83	11.94	17.77	15.49
29-2052	Pharmacy Technicians	570	16.09	11.13	18.57	14.92
29-2055	Surgical Technologists	220	21.40	17.14	23.53	21.09
29-2056	Veterinary Technologists and Technicians	240	15.28	11.76	17.04	14.49
29-2057	Ophthalmic Medical Technicians	160	18.29	13.67	20.60	18.22
29-2061	Licensed Practical and Licensed Vocational Nurses	1,130	24.30	19.57	26.67	24.70
29-2071	Medical Records and Health Information Technicians	290	18.79	14.63	20.86	18.29
29-2081	Opticians, Dispensing	NA	17.51	12.79	19.88	17.24
29-2091	Orthotists and Prosthetists	20	32.65	18.31	39.81	29.66
29-2099	Health Technologists and Technicians, All Other	130	20.51	13.61	23.96	18.21
29-9011	Occupational Health and Safety Specialists	240	37.32	26.94	42.51	36.49
29-9012	Occupational Health and Safety Technicians	20	26.42	17.38	30.93	28.09
29-9091	Athletic Trainers	50	42,470	31,144	48,133	42,766
29-9099	Healthcare Practitioners and Technical Workers, All Other	30	30.12	16.17	37.10	22.19

CODE	OCCUPATIONAL TITLES	Empl	(\$)Mean	(\$)Entry	(\$)Exp	(\$)Median
04 0000	Hardtham Comment Comment	0.500	44.00	44.05	40.00	40.04
<u>31-0000</u>	Healthcare Support Occupations	8,530	14.96	11.25	16.82	13.94
31-1011	Home Health Aides	1,660	13.35	10.03	15.02	12.01
31-1013	Psychiatric Aides	130	14.70	12.99	15.56	13.79
31-1014	Nursing Assistants	3,470	13.63	11.71	14.60	13.45
31-1015	Orderlies	250	13.08	11.91	13.67	13.24
31-2011	Occupational Therapy Assistants	60	27.45	16.01	33.17	26.92
31-2021	Physical Therapist Assistants	140	28.25	21.51	31.62	27.35
31-2022	Physical Therapist Aides	320	11.26	9.22	12.28	10.77
31-9011	Massage Therapists	100	28.02	16.12	33.97	25.87
31-9091	Dental Assistants	560	18.56	14.53	20.57	19.03
31-9092	Medical Assistants	1,160	16.21	12.57	18.02	16.03
31-9093	Medical Equipment Preparers	110	17.56	14.57	19.05	17.15
31-9094	Medical Transcriptionists	70	18.70	15.82	20.13	18.10
31-9096	Veterinary Assistants and Laboratory Animal Caretakers	80	12.63	9.30	14.29	11.46
31-9097	Phlebotomists	350	18.19	15.19	19.69	17.54
31-9099	Healthcare Support Workers, All Other	40	20.25	17.52	21.61	19.46
33-0000	Protective Service Occupations	6,370	18.44	9.67	22.82	14.86
33-1012	First-Line Supervisors of Police and Detectives	180	46.35	38.22	50.42	45.45
33-1021	First-Line Supervisors of Fire Fighting and Prevention Workers	30	37.71	30.62	41.26	36.78
33-1099	First-Line Supervisors of Protective Service Workers, All Other	260	20.22	13.03	23.82	19.34
33-2011	Firefighters	250	22.70	15.58	26.26	23.82
33-3021	Detectives and Criminal Investigators	70	49.92	29.62	60.07	56.94
33-3041	Parking Enforcement Workers	20	17.60	16.20	18.30	17.33
33-3051	Police and Sheriff's Patrol Officers	1,080	31.35	23.57	35.25	31.33
33-9021	Private Detectives and Investigators	50	27.28	16.71	32.56	23.99
33-9032	Security Guards	3,130	12.00	9.11	13.45	11.17
33-9091	Crossing Guards	260	14.95	12.15	16.35	14.83
33-9099	Protective Service Workers, All Other	100	13.03	9.06	15.02	12.05
	, , , , , , , , , , , , , , , , , , ,					

CODE	OCCUPATIONAL TITLES	Empl	(\$)Mean	(\$)Entry	(\$)Exp	(\$)Median
<u>35-0000</u>	Food Preparation and Serving-Related Occupations	22,650	10.81	8.15	12.14	9.47
35-1011	Chefs and Head Cooks	110	26.45	21.22	29.06	26.62
35-1012	First-Line Supervisors of Food Preparation and Serving Workers	1,660	18.37	12.93	21.09	18.14
35-2011	Cooks, Fast Food	210	9.06	8.12	9.53	8.95
35-2012	Cooks, Institution and Cafeteria	1,650	14.42	11.31	15.97	14.30
35-2014	Cooks, Restaurant	2,330	11.74	8.96	13.14	11.68
35-2015	Cooks, Short Order	210	11.39	8.98	12.59	11.73
35-2021	Food Preparation Workers	970	10.11	8.16	11.08	9.80
35-3011	Bartenders	810	10.24	8.10	11.30	9.70
35-3021	Combined Food Preparation and Serving Workers, Including Fast Food	7,280	8.89	8.17	9.26	8.79
35-3022	Counter Attendants, Cafeteria, Food Concession, and Coffee Shop	420	10.33	8.12	11.43	9.97
35-3031	Waiters and Waitresses	4,000	10.14	8.13	11.15	9.68
35-3041	Food Servers, Nonrestaurant	560	10.88	8.15	12.25	10.42
35-9011	Dining Room and Cafeteria Attendants and Bartender Helpers	430	8.52	8.12	8.72	8.74
35-9021	Dishwashers	1,070	9.25	8.14	9.80	9.11
35-9031	Hosts and Hostesses, Restaurant, Lounge, and Coffee Shop	870	8.86	8.10	9.24	8.85
35-9099	Food Preparation and Serving Related Workers, All Other	80	11.88	9.38	13.13	11.07
<u>37-0000</u>	Building and Grounds Cleaning and Maintenance Occupations	9,410	13.07	8.75	15.23	11.81
37-1011	First-Line Supervisors of Housekeeping and Janitorial Workers	460	20.51	14.64	23.44	20.79
37-1012	First-Line Supervisors of Landscaping and Groundskeeping Workers	190	27.61	19.26	31.79	27.72
37-2011	Janitors and Cleaners, Except Maids and Housekeeping Cleaners	5,220	12.68	8.59	14.72	12.01
37-2012	Maids and Housekeeping Cleaners	1,690	10.23	8.14	11.27	9.88
37-2021	Pest Control Workers	110	18.53	11.96	21.81	17.63
37-3011	Landscaping and Groundskeeping Workers	1,670	12.85	9.73	14.41	11.88
37-3013	Tree Trimmers and Pruners	20	20.06	13.17	23.51	20.74
39-0000	Personal Care and Service Occupations	7,760	13.17	8.51	15.50	11.43
39-1021	First-Line Supervisors of Personal Service Workers	420	20.07	11.71	24.26	18.74
39-1021	Animal Trainers	30	20.16	13.89	23.29	20.49
39-2011	Nonfarm Animal Caretakers	420	10.76	8.14	12.08	9.58
39-3031	Ushers, Lobby Attendants, and Ticket Takers	200	9.64	8.13	10.40	9.06
	Warra Marca 2014 New Costle County	200	J.U -1		10.40	

CODE	OCCUPATIONAL TITLES	Empl	(\$)Mean	(\$)Entry	(\$)Exp	(\$)Median
39-3091	Amusement and Recreation Attendants	570	10.28	8.11	11.37	9.49
39-3093	Locker Room, Coatroom, and Dressing Room Attendants	NA	8.93	8.20	9.29	8.86
39-4021	Funeral Attendants	80	15.83	12.24	17.62	16.53
39-4031	Morticians, Undertakers, and Funeral Directors	20	41.00	27.36	47.82	40.79
39-5012	Hairdressers, Hairstylists, and Cosmetologists	1,240	15.93	9.12	19.33	14.05
39-5092	Manicurists and Pedicurists	NA	10.43	9.91	10.69	10.46
39-5093	Shampooers	160	8.17	8.12	8.19	8.57
39-5094	Skincare Specialists	NA	14.27	9.85	16.48	13.46
39-6011	Baggage Porters and Bellhops	20	9.98	8.16	10.89	9.49
39-7011	Tour Guides and Escorts	NA	12.04	9.14	13.48	12.66
39-9011	Childcare Workers	1,050	10.17	8.10	11.20	9.80
39-9021	Personal Care Aides	990	12.88	10.45	14.09	12.48
39-9031	Fitness Trainers and Aerobics Instructors	730	15.57	9.17	18.77	13.48
39-9032	Recreation Workers	570	12.26	9.21	13.79	12.10
39-9041	Residential Advisors	220	12.03	10.17	12.96	11.22
39-9099	Personal Care and Service Workers, All Other	NA	10.90	8.06	12.32	8.94
<u>41-0000</u>	Sales and Related Occupations	31,100	19.94	8.36	25.73	13.14
41-1011	First-Line Supervisors of Retail Sales Workers	2,380	23.03	15.04	27.02	21.20
41-1012	First-Line Supervisors of Non-Retail Sales Workers	470	48.71	28.20	58.96	42.69
41-2011	Cashiers	6,590	9.80	8.22	10.59	9.13
41-2021	Counter and Rental Clerks	890	17.37	10.30	20.90	15.83
41-2022	Parts Salespersons	320	16.72	10.21	19.97	15.53
41-2031	Retail Salespersons	11,280	11.85	8.23	13.66	9.85
41-3011	Advertising Sales Agents	210	23.61	16.34	27.24	21.76
41-3021	Insurance Sales Agents	860	29.88	12.91	38.36	21.00
41-3031	Securities, Commodities, and Financial Services Sales Agents	1,560	46.48	22.47	58.49	35.99
41-3041	Travel Agents	140	21.25	12.87	25.45	17.48
41-3099	Sales Representatives, Services, All Other	1,900	29.95	14.75	37.55	25.13
41-4011	Sales Reps., Wholesale and Manuf., Technical and Scientific Products	1,120	53.87	33.14	64.24	51.11
41-4012	Sales Reps., Wholesale and Manuf., Except Tech. and Scientific Products	2,360	30.58	19.84	35.95	28.53
41-9011	Demonstrators and Product Promoters	40	14.86	11.75	16.42	15.57

CODE	OCCUPATIONAL TITLES	Empl	(\$)Mean	(\$)Entry	(\$)Exp	(\$)Median
41-9021	Real Estate Brokers	NA	27.14	19.67	30.87	22.81
41-9022	Real Estate Sales Agents	490	31.74	15.06	40.07	24.33
41-9031	Sales Engineers	50	64.77	43.85	75.23	64.78
41-9041	Telemarketers	NA	13.21	8.81	15.41	11.73
<u>43-0000</u>	Office and Administrative Support Occupations	50,200	18.00	11.23	21.38	16.90
43-1011	First-Line Supervisors of Office and Administrative Support Workers	3,600	28.51	19.49	33.01	26.84
43-2011	Switchboard Operators, Including Answering Service	200	13.82	10.59	15.44	13.86
43-2021	Telephone Operators	40	15.49	12.78	16.85	15.16
43-3021	Billing and Posting Clerks and Machine Operators	1,710	17.41	12.80	19.71	17.05
43-3031	Bookkeeping, Accounting, and Auditing Clerks	4,310	20.66	14.78	23.61	20.61
43-3051	Payroll and Timekeeping Clerks	320	22.06	16.68	24.76	22.00
43-3061	Procurement Clerks	120	22.11	16.58	24.87	22.77
43-3071	Tellers	1,550	13.16	10.73	14.38	12.48
43-3099	Financial Clerks, All Other	NA	23.25	16.94	26.40	22.53
43-4011	Brokerage Clerks	NA	24.40	17.14	28.03	24.70
43-4031	Court, Municipal, and License Clerks	370	16.22	12.85	17.91	16.21
43-4041	Credit Authorizers, Checkers, and Clerks	NA	17.89	13.34	20.17	17.49
43-4051	Customer Service Representatives	5,210	18.09	12.32	20.97	17.28
43-4061	Eligibility Interviewers, Government Programs	130	17.67	13.27	19.87	16.48
43-4071	File Clerks	440	13.90	9.74	15.97	13.34
43-4081	Hotel, Motel, and Resort Desk Clerks	230	10.48	8.29	11.57	10.19
43-4111	Interviewers, Except Eligibility and Loan	390	17.72	14.43	19.37	17.53
43-4121	Library Assistants, Clerical	320	10.56	9.45	11.12	10.47
43-4131	Loan Interviewers and Clerks	740	17.54	12.93	19.84	16.57
43-4141	New Accounts Clerks	180	20.45	13.57	23.89	20.36
43-4151	Order Clerks	310	17.35	12.72	19.67	18.12
43-4161	Human Resources Assistants, Except Payroll and Timekeeping	280	17.26	13.01	19.38	17.14
43-4171	Receptionists and Information Clerks	1,590	12.87	9.87	14.37	12.21
43-4181	Reservation and Transportation Ticket Agents and Travel Clerks	40	13.81	9.12	16.16	14.61
43-4199	Information and Record Clerks, All Other	110	19.32	14.00	21.98	19.04
43-5021	Couriers and Messengers	170	12.54	8.29	14.66	12.57

CODE	OCCUPATIONAL TITLES	Empl	(\$)Mean	(\$)Entry	(\$)Exp	(\$)Median
43-5031	Police, Fire, and Ambulance Dispatchers	140	20.83	16.74	22.87	20.59
43-5032	Dispatchers, Except Police, Fire, and Ambulance	480	18.18	14.23	20.15	18.11
43-5041	Meter Readers, Utilities	90	23.90	18.71	26.50	24.85
43-5051	Postal Service Clerks	130	24.48	19.52	26.96	26.72
43-5052	Postal Service Mail Carriers	570	25.37	20.98	27.57	27.50
43-5053	Postal Service Mail Sorters, Processors, and Processing Machine Operators	400	24.28	20.29	26.27	26.21
43-5061	Production, Planning, and Expediting Clerks	250	26.87	20.35	30.12	27.29
43-5071	Shipping, Receiving, and Traffic Clerks	1,330	15.38	9.92	18.11	14.85
43-5081	Stock Clerks and Order Fillers	3,950	11.50	8.23	13.14	10.60
43-5111	Weighers, Measurers, Checkers, and Samplers, Recordkeeping	60	15.01	10.70	17.17	15.55
43-6011	Executive Secretaries and Executive Administrative Assistants	940	28.38	22.09	31.52	27.77
43-6012	Legal Secretaries	1,120	24.91	18.03	28.35	24.73
43-6013	Medical Secretaries	2,910	16.78	12.79	18.77	16.71
43-6014	Secretaries and Administrative Assistants, Except Legal, Medical, and Executive	4,660	18.16	13.31	20.58	17.29
43-9011	Computer Operators	250	21.78	16.65	24.35	21.88
43-9021	Data Entry Keyers	820	13.07	9.58	14.81	12.91
43-9022	Word Processors and Typists	90	22.06	16.29	24.95	21.32
43-9031	Desktop Publishers	NA	17.68	13.32	19.86	14.56
43-9041	Insurance Claims and Policy Processing Clerks	630	20.38	15.57	22.79	20.29
43-9051	Mail Clerks and Mail Machine Operators, Except Postal Service	430	12.94	8.36	15.22	12.11
43-9061	Office Clerks, General	4,500	13.59	8.84	15.97	13.14
43-9071	Office Machine Operators, Except Computer	460	14.31	11.19	15.87	14.29
43-9199	Office and Administrative Support Workers, All Other	310	18.64	13.24	21.34	18.09
<u>45-0000</u>	Farming, Fishing, and Forestry Occupations	NA	15.99	8.75	19.60	14.22
45-1011	First-Line Supervisors of Farming, Fishing, and Forestry Workers	NA	26.64	20.50	29.71	26.14
45-2011	Agricultural Inspectors	30	20.78	16.83	22.76	19.61
<u>47-0000</u>	Construction and Extraction Occupations	10,160	23.23	14.71	27.50	21.89
47-1011	First-Line Supervisors of Construction Trades and Extraction Workers	1,080	33.04	24.25	37.43	32.42
47-2011	Boilermakers	20	24.57	18.32	27.69	24.90
47-2021	Brickmasons and Blockmasons	190	24.80	20.64	26.89	25.08
Delaware Wages 2014 - New Castle County 38 www.DelawareWorks.com/o					/1:	

CODE	OCCUPATIONAL TITLES	Empl	(\$)Mean	(\$)Entry	(\$) Exp	(\$)Median
47-2031	Carpenters	1,130	23.45	18.03	26.16	22.50
47-2041	Carpet Installers	NA	19.17	13.05	22.24	19.62
47-2051	Cement Masons and Concrete Finishers	210	20.08	15.58	22.33	18.85
47-2061	Construction Laborers	1,360	16.00	11.58	18.21	15.48
47-2071	Paving, Surfacing, and Tamping Equipment Operators	170	23.87	18.69	26.46	23.24
47-2073	Operating Engineers and Other Construction Equipment Operators	670	20.23	14.81	22.93	19.88
47-2081	Drywall and Ceiling Tile Installers	NA	20.58	14.89	23.43	20.01
47-2111	Electricians	1,410	26.41	17.27	30.98	24.53
47-2132	Insulation Workers, Mechanical	160	21.72	16.48	24.35	21.27
47-2141	Painters, Construction and Maintenance	370	19.08	15.10	21.07	19.11
47-2142	Paperhangers	60	18.77	14.08	21.12	18.40
47-2151	Pipelayers	80	19.10	14.24	21.53	18.05
47-2152	Plumbers, Pipefitters, and Steamfitters	720	27.80	21.80	30.80	27.35
47-2181	Roofers	140	19.09	14.39	21.44	18.10
47-2211	Sheet Metal Workers	250	25.38	17.60	29.28	25.77
47-2221	Structural Iron and Steel Workers	150	23.04	18.21	25.46	23.33
47-3011	HelpersBrick-, Block-, Stonemasons, and Tile and Marble Setters	30	15.65	10.90	18.03	16.32
47-3012	HelpersCarpenters	160	11.93	10.54	12.62	11.55
47-3013	HelpersElectricians	70	13.75	12.25	14.50	13.53
47-3014	HelpersPainters, Paperhangers, Plasterers, and Stucco Masons	40	13.14	9.93	14.75	13.03
47-3015	HelpersPipelayers, Plumbers, Pipefitters, and Steamfitters	60	11.98	9.35	13.29	12.45
47-3019	Helpers, Construction Trades, All Other	30	14.02	10.60	15.73	15.30
47-4011	Construction and Building Inspectors	370	30.53	20.73	35.42	27.10
47-4051	Highway Maintenance Workers	50	19.50	13.85	22.33	20.00
47-4099	Construction and Related Workers, All Other	100	21.31	15.91	24.00	18.89
49-0000	Installation, Maintenance, and Repair Occupations	10,830	24.31	14.93	29.00	23.67
49-1011	First-Line Supervisors of Mechanics, Installers, and Repairers	850	34.24	25.19	38.76	33.82
49-2011	Computer, Automated Teller, and Office Machine Repairers	380	18.60	14.13	20.84	18.08
49-2021	Radio, Cellular, and Tower Equipment Installers and Repairers	NA	22.89	15.92	26.38	22.12
49-2091	Avionics Technicians	NA	20.95	13.17	24.84	17.53
49-2094	Electrical and Electronics Repairers, Commercial and Industrial Equipment	190	32.31	29.07	33.92	33.01

			(4)	(A) = .		/A\\
CODE	OCCUPATIONAL TITLES	Empl	(\$)Mean	(\$)Entry	(\$)Exp	(\$)Median
40 2005	Floatrical and Floatragica Danairara Daviarhayaa Cyhatetian and Dalay	220	24.45	20.70	20.24	24.52
49-2095	Electrical and Electronics Repairers, Powerhouse, Substation, and Relay	220	34.45	30.72	36.31	34.53
49-2096	Electronic Equipment Installers and Repairers, Motor Vehicles	NA 170	15.95	12.75	17.55	14.97
49-2098	Security and Fire Alarm Systems Installers	170	23.92	17.39	27.19	22.95
49-3011	Aircraft Mechanics and Service Technicians	290	26.58	20.58	29.58	27.07
49-3021	Automotive Body and Related Repairers	280	21.85	14.60	25.47	20.64
49-3023	Automotive Service Technicians and Mechanics	1,080	20.90	13.43	24.63	19.33
49-3031	Bus and Truck Mechanics and Diesel Engine Specialists	350	24.00	18.81	26.60	23.90
49-3042	Mobile Heavy Equipment Mechanics, Except Engines	200	24.16	17.79	27.34	24.89
49-3043	Rail Car Repairers	100	19.10	15.77	20.76	18.50
49-3051	Motorboat Mechanics and Service Technicians	NA	21.52	21.39	21.58	21.68
49-3053	Outdoor Power Equipment and Other Small Engine Mechanics	80	18.08	14.06	20.09	17.72
49-3093	Tire Repairers and Changers	NA	14.42	8.10	17.59	13.60
49-9012	Control and Valve Installers and Repairers, Except Mechanical Door	90	33.50	28.08	36.21	33.97
49-9021	Heating, Air Conditioning, and Refrigeration Mechanics and Installers	1,320	25.66	19.44	28.77	25.68
49-9031	Home Appliance Repairers	80	17.58	12.76	19.99	16.88
49-9041	Industrial Machinery Mechanics	420	27.68	22.35	30.35	27.64
49-9044	Millwrights	50	22.65	14.84	26.56	23.66
49-9051	Electrical Power-Line Installers and Repairers	260	34.78	26.75	38.80	35.87
49-9052	Telecommunications Line Installers and Repairers	280	29.20	19.74	33.94	32.17
49-9069	Precision Instrument and Equipment Repairers, All Other	NA	26.41	21.36	28.94	23.08
49-9071	Maintenance and Repair Workers, General	2,280	20.37	13.32	23.90	19.30
49-9091	Coin, Vending, and Amusement Machine Servicers and Repairers	10	14.35	13.40	14.83	14.09
49-9094	Locksmiths and Safe Repairers	NA	17.18	14.28	18.63	16.43
49-9098	HelpersInstallation, Maintenance, and Repair Workers	310	11.26	8.48	12.66	10.88
49-9099	Installation, Maintenance, and Repair Workers, All Other	240	19.23	12.46	22.61	17.76
<u>51-0000</u>	Production Occupations	8,580	20.18	11.28	24.63	18.65
51-1011	First-Line Supervisors of Production and Operating Workers	710	32.04	22.74	36.70	29.94
51-2022	Electrical and Electronic Equipment Assemblers	300	14.85	9.51	17.53	14.52
51-2041	Structural Metal Fabricators and Fitters	110	19.74	14.83	22.20	19.80
51-2092	Team Assemblers	NA	14.68	10.07	16.99	14.02
51-2099	Assemblers and Fabricators, All Other	420	12.68	9.50	14.28	12.75
3. 2000	. 1000 m. 1000	.29	12.00	0.00	. 1.20	12.70

CODE	OCCUPATIONAL TITLES	Empl	(\$)Mean	(\$)Entry	(\$)Exp	(\$)Median
51-3011	Bakers	340	13.44	8.79	15.76	13.10
51-3021	Butchers and Meat Cutters	180	16.81	9.91	20.27	17.48
51-4011	Computer-Controlled Machine Tool Operators, Metal and Plastic	180	19.10	13.52	21.89	18.37
51-4021	Extruding and Drawing Machine Operators and Tenders, Metal and Plastic	180	19.12	14.37	21.49	18.73
51-4031	Cutting, Punching, and Press Machine Operators, Metal and Plastic	140	16.66	12.11	18.94	16.81
51-4033	Grinding, Lapping, Polishing, and Buffing Mach. Tool Operators, Metal and Plastic	100	16.09	13.48	17.40	15.04
51-4041	Machinists	280	26.60	22.11	28.85	27.11
51-4121	Welders, Cutters, Solderers, and Brazers	300	25.01	18.52	28.25	25.39
51-5111	Prepress Technicians and Workers	30	20.63	15.92	22.99	19.77
51-5112	Printing Press Operators	300	21.11	13.21	25.07	21.97
51-5113	Print Binding and Finishing Workers	60	14.34	8.22	17.41	12.42
51-6011	Laundry and Dry-Cleaning Workers	450	11.39	9.16	12.51	11.26
51-6021	Pressers, Textile, Garment, and Related Materials	140	8.98	8.32	9.31	9.04
51-6031	Sewing Machine Operators	20	16.68	11.81	19.11	17.04
51-6091	Extruding and Forming Machine Operators, Synthetic and Glass Fibers	NA	18.30	14.63	20.14	18.44
51-6093	Upholsterers	NA	17.91	12.82	20.45	17.40
51-7011	Cabinetmakers and Bench Carpenters	90	19.59	15.53	21.62	20.22
51-8021	Stationary Engineers and Boiler Operators	40	27.74	21.15	31.03	29.43
51-8031	Water and Wastewater Treatment Plant and System Operators	100	23.47	17.58	26.42	22.65
51-8091	Chemical Plant and System Operators	160	31.50	26.57	33.96	32.71
51-8092	Gas Plant Operators	30	34.31	26.93	38.00	29.69
51-9011	Chemical Equipment Operators and Tenders	660	26.24	18.65	30.03	26.80
51-9012	Separating, Filtering, Clarifying, Precipitating, and Still Machine Operators	70	18.71	12.80	21.66	17.30
51-9021	Crushing, Grinding, and Polishing Machine Operators	30	17.64	13.65	19.63	16.98
51-9023	Mixing and Blending Machine Operators	100	19.07	15.06	21.07	18.68
51-9032	Cutting and Slicing Machine Operators	80	17.34	12.79	19.62	17.21
51-9041	Extruding, Forming, Pressing, and Compacting Machine Operators	30	20.04	15.25	22.44	19.32
51-9061	Inspectors, Testers, Sorters, Samplers, and Weighers	440	21.73	13.95	25.62	21.56
51-9071	Jewelers and Precious Stone and Metal Workers	NA	17.48	11.72	20.36	19.39
51-9081	Dental Laboratory Technicians	30	22.32	14.84	26.06	20.72
51-9121	Coating, Painting, and Spraying Machine Setters, Operators, and Tenders	30	21.07	9.88	26.66	17.07
51-9122	Painters, Transportation Equipment	130	21.15	15.73	23.87	18.50

CODE	OCCUPATIONAL TITLES	Empl	(\$)Mean	(\$)Entry	(\$)Exp	(\$)Median
51-9151	Photographic Process Workers and Processing Machine Operators	40	10.85	8.60	11.98	10.46
51-9191	Adhesive Bonding Machine Operators and Tenders	NA	15.24	10.93	17.39	14.02
51-9191	Molders, Shapers, and Casters, Except Metal and Plastic	50	14.40	9.94	16.63	14.02
51-9195	Paper Goods Machine Setters, Operators, and Tenders	20	16.65	13.91	18.03	16.34
51-9198	HelpersProduction Workers	250	13.25	9.33	15.20	12.37
51-9199	Production Workers, All Other	50	19.61	10.27	24.28	20.53
51-5155	1 Toddelloff Workers, All Other	50	13.01	10.21	24.20	20.55
53-0000	Transportation and Material Moving Occupations	15,820	16.27	9.44	19.69	14.32
53-1021	First-Line Supervisors of Helpers, Laborers, and Material Movers, Hand	320	25.29	17.49	29.18	24.01
53-1031	First-Line Supervisors of Transportation and Vehicle Operators	460	27.96	19.35	32.27	26.59
53-2012	Commercial Pilots	NA	88,272	64,027	100,395	78,173
53-3011	Ambulance Drivers and Attendants, Except Emergency Medical Technicians	70	12.84	10.58	13.97	13.06
53-3021	Bus Drivers, Transit and Intercity	350	18.82	13.27	21.59	17.83
53-3022	Bus Drivers, School or Special Client	1,030	16.29	13.39	17.75	16.59
53-3031	Driver/Sales Workers	1,060	9.86	8.30	10.64	9.18
53-3032	Heavy and Tractor-Trailer Truck Drivers	2,040	22.63	15.98	25.95	21.80
53-3033	Light Truck or Delivery Services Drivers	1,760	15.20	9.57	18.02	13.27
53-3041	Taxi Drivers and Chauffeurs	320	12.54	9.76	13.92	12.01
53-3099	Motor Vehicle Operators, All Other	NA	13.81	8.27	16.58	12.96
53-5011	Sailors and Marine Oilers	NA	18.49	11.74	21.86	17.89
53-5021	Captains, Mates, and Pilots of Water Vessels	30	38.29	26.25	44.31	33.65
53-6021	Parking Lot Attendants	330	10.17	8.23	11.14	9.58
53-6031	Automotive and Watercraft Service Attendants	110	14.40	9.25	16.97	12.04
53-6051	Transportation Inspectors	160	20.44	13.11	24.11	14.69
53-7021	Crane and Tower Operators	90	20.85	16.74	22.90	19.96
53-7032	Excavating and Loading Machine and Dragline Operators	90	22.54	16.82	25.40	22.59
53-7051	Industrial Truck and Tractor Operators	890	17.28	11.72	20.06	16.56
53-7061	Cleaners of Vehicles and Equipment	540	10.86	8.23	12.17	10.09
53-7062	Laborers and Freight, Stock, and Material Movers, Hand	4,370	13.17	9.49	15.01	11.57
53-7064	Packers and Packagers, Hand	740	10.83	8.24	12.13	9.94
53-7081	Refuse and Recyclable Material Collectors	280	18.98	13.81	21.57	19.26


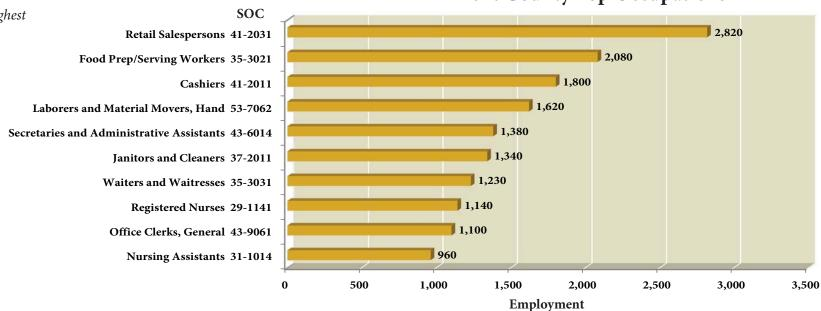


Figure 4 - Kent County occupations with the highest employment levels

Kent County Top Occupations



Kent County Highest Paid Occupations

CODE	OCCUPATIONAL TITLES	(\$)Mean	Empl
29-1021	Dentists, General	107.11	20
29-1069	Physicians and Surgeons, All Other	106.83	110
29-1062	Family and General Practitioners	77.73	60
23-1011	Lawyers	70.43	180
11-3031	Financial Managers	68.59	80
11-9041	Architectural and Engineering Managers	65.04	50
29-1041	Optometrists	60.38	30
29-1051	Pharmacists	59.22	110
29-1011	Chiropractors	57.32	10
11-1021	General and Operations Managers	56.92	490

Figure 5 - Kent County occupations with the highest mean hourly wage

CODE	OCCUPATIONAL TITLES	Empl	(\$)Mean	(\$)Entry	(\$)Exp	(\$)Median
00-0000	Total all occupations	61,100	19.81	9.30	25.06	15.68
<u>11-0000</u>	Management Occupations	2,230	52.21	30.08	63.28	47.66
11-1021	General and Operations Managers	490	56.92	34.11	68.33	50.71
11-3011	Administrative Services Managers	70	43.27	33.51	48.16	40.25
11-3021	Computer and Information Systems Managers	80	50.84	35.39	58.57	48.13
11-3031	Financial Managers	80	68.59	41.56	82.10	52.45
11-3051	Industrial Production Managers	30	54.13	43.37	59.51	51.42
11-3061	Purchasing Managers	10	56.30	37.81	65.55	59.58
11-3071	Transportation, Storage, and Distribution Managers	20	48.27	33.86	55.48	49.84
11-3121	Human Resources Managers	40	45.09	34.26	50.50	38.88
11-9021	Construction Managers	40	50.62	39.48	56.19	51.12
11-9031	Education Administrators, Preschool and Childcare Center/Program	40	23.63	18.54	26.18	21.88
11-9041	Architectural and Engineering Managers	50	65.04	47.13	73.99	56.45
11-9051	Food Service Managers	80	31.12	21.17	36.10	24.79
11-9081	Lodging Managers	10	38.79	29.96	43.20	40.53
11-9111	Medical and Health Services Managers	90	42.94	34.51	47.15	40.70
11-9131	Postmasters and Mail Superintendents	10	35.35	30.22	37.91	36.29
11-9141	Property, Real Estate, and Community Association Managers	20	27.53	20.90	30.84	22.53
11-9151	Social and Community Service Managers	150	28.57	23.26	31.23	28.14
11-9199	Managers, All Other	90	52.68	35.84	61.11	44.73
<u>13-0000</u>	Business and Financial Operations Occupations	2,310	29.10	19.00	34.15	27.03
13-1022	Wholesale and Retail Buyers, Except Farm Products	20	29.65	20.11	34.42	32.34
13-1023	Purchasing Agents, Except Wholesale, Retail, and Farm Products	80	28.80	21.37	32.52	27.68
13-1041	Compliance Officers	200	27.01	19.22	30.90	25.23
13-1051	Cost Estimators	110	31.54	19.68	37.48	27.85
13-1071	Human Resources Specialists	250	26.58	19.07	30.33	25.01
13-1081	Logisticians	50	33.64	26.58	37.18	31.96
13-1111	Management Analysts	230	30.21	22.13	34.26	27.51
13-1121	Meeting, Convention, and Event Planners	20	21.84	16.96	24.29	21.39
13-1131	Fundraisers	20	24.61	19.30	27.26	23.60
13-1141	Compensation, Benefits, and Job Analysis Specialists	20	32.78	20.32	39.01	32.11

CODE	OCCUPATIONAL TITLES	Empl	(\$)Mean	(\$)Entry	(\$)Exp	(\$)Median
13-1151	Training and Development Specialists	130	28.65	21.13	32.41	26.96
13-1161	Market Research Analysts and Marketing Specialists	60	31.01	18.40	37.32	26.27
13-1199	Business Operations Specialists, All Other	170	32.46	22.06	37.66	31.95
13-2011	Accountants and Auditors	420	27.77	19.02	32.14	25.80
13-2021	Appraisers and Assessors of Real Estate	70	21.52	17.53	23.52	21.50
13-2031	Budget Analysts	60	29.13	22.16	32.61	27.86
13-2051	Financial Analysts	30	36.54	25.86	41.88	35.18
13-2052	Personal Financial Advisors	40	53.84	25.49	68.02	41.11
13-2061	Financial Examiners	30	30.78	22.69	34.82	28.56
13-2072	Loan Officers	60	36.08	25.76	41.24	35.55
13-2081	Tax Examiners and Collectors, and Revenue Agents	20	26.66	19.12	30.43	23.80
<u>15-0000</u>	Computer and Mathematical Occupations	840	33.12	22.45	38.45	31.58
15-1121	Computer Systems Analysts	150	39.02	30.96	43.05	39.81
15-1131	Computer Programmers	120	33.81	25.88	37.77	32.89
15-1132	Software Developers, Applications	60	42.35	32.45	47.31	42.21
15-1141	Database Administrators	30	36.70	25.79	42.15	31.64
15-1142	Network and Computer Systems Administrators	130	26.08	20.45	28.89	25.67
15-1143	Computer Network Architects	60	42.27	31.06	47.87	38.90
15-1151	Computer User Support Specialists	120	24.51	17.48	28.03	24.51
15-1152	Computer Network Support Specialists	40	25.19	21.20	27.19	24.26
<u>17-0000</u>	Architecture and Engineering Occupations	690	30.96	19.54	36.67	29.51
17-1011	Architects, Except Landscape and Naval	10	33.58	26.38	37.18	33.11
17-2051	Civil Engineers	230	36.27	28.38	40.22	34.57
17-2071	Electrical Engineers	10	40.00	30.03	44.99	39.19
17-2141	Mechanical Engineers	NA	49.18	37.33	55.11	45.03
17-3011	Architectural and Civil Drafters	50	22.18	17.02	24.76	21.93
17-3022	Civil Engineering Technicians	160	21.32	14.94	24.52	20.82
17-3026	Industrial Engineering Technicians	20	23.44	17.50	26.41	23.41
17-3031	Surveying and Mapping Technicians	20	18.95	15.03	20.91	18.95

CODE	OCCUPATIONAL TITLES	Empl	(\$)Mean	(\$)Entry	(\$)Exp	(\$)Median
<u>19-0000</u>	Life, Physical, and Social Science Occupations	560	28.69	19.18	33.45	27.07
19-1022	Microbiologists	20	24.84	20.23	27.14	22.34
19-2031	Chemists	40	29.44	23.44	32.44	27.67
19-2041	Environmental Scientists and Specialists, Including Health	150	27.70	20.60	31.25	26.15
19-3011	Economists	10	32.44	24.99	36.16	30.16
19-3031	Clinical, Counseling, and School Psychologists	40	40.21	30.18	45.22	40.58
19-3051	Urban and Regional Planners	100	28.57	23.03	31.35	27.77
19-4031	Chemical Technicians	20	17.93	15.82	18.98	17.08
19-4091	Environmental Science and Protection Technicians, Including Health	30	18.24	14.94	19.88	17.16
<u>21-0000</u>	Community and Social Services Occupations	1,140	20.73	13.50	24.35	19.95
21-1011	Substance Abuse and Behavioral Disorder Counselors	10	16.56	13.20	18.23	16.69
21-1012	Educational, Guidance, School, and Vocational Counselors	200	29.45	21.10	33.63	30.52
21-1013	Marriage and Family Therapists	70	23.91	21.40	25.16	23.80
21-1014	Mental Health Counselors	30	18.46	14.28	20.56	17.66
21-1015	Rehabilitation Counselors	60	16.84	13.16	18.69	16.20
21-1021	Child, Family, and School Social Workers	220	17.68	13.25	19.89	17.43
21-1022	Healthcare Social Workers	60	24.08	18.11	27.06	22.85
21-1023	Mental Health and Substance Abuse Social Workers	60	24.46	17.97	27.70	24.69
21-1029	Social Workers, All Other	20	30.53	21.58	35.00	32.04
21-1091	Health Educators	20	26.21	16.29	31.17	20.01
21-1093	Social and Human Service Assistants	150	13.92	11.59	15.08	13.71
21-1094	Community Health Workers	50	15.08	11.61	16.82	14.75
21-1099	Community and Social Service Specialists, All Other	70	15.23	10.44	17.63	13.58
23-0000	Legal Occupations	460	43.68	18.78	56.13	28.76
23-1011	Lawyers	180	70.43	41.44	84.92	54.70
23-2011	Paralegals and Legal Assistants	130	21.85	17.65	23.95	21.06
23-2099	Legal Support Workers, All Other	50	23.75	18.13	26.56	23.73

0000			(A) = =	(A) = .	(4)=	(A) 1.1
CODE	OCCUPATIONAL TITLES	Empl	(\$)Mean	(\$)Entry	(\$)Exp	(\$)Median
		4.000	00.00	4.4.00	04.00	25.42
<u>25-0000</u>	Education, Training, and Library Occupations	4,820	26.08	14.32	31.96	25.46
25-1071	Health Specialties Teachers, Postsecondary	30	84,506	64,243	94,638	71,729
25-1194	Vocational Education Teachers, Postsecondary	90	26.34	24.32	27.35	25.47
25-2011	Preschool Teachers, Except Special Education	210	11.93	9.17	13.31	11.28
25-2012	Kindergarten Teachers, Except Special Education	NA	54,007	43,090	59,466	55,992
25-2021	Elementary School Teachers, Except Special Education	680	55,346	43,370	61,334	54,244
25-3021	Self-Enrichment Education Teachers	10	27.49	16.80	32.84	30.91
25-3097	Teachers and Instructors, All Other, Except Substitute Teachers	80	42,363	16,812	55,138	36,379
25-4021	Librarians	120	27.43	22.53	29.88	26.99
25-4031	Library Technicians	50	15.15	11.63	16.91	15.04
25-9031	Instructional Coordinators	120	34.52	27.09	38.23	34.97
25-9041	Teacher Assistants	620	27,320	20,025	30,968	26,569
25-9099	Education, Training, and Library Workers, All Other	80	16.59	10.93	19.43	15.49
27-0000	Arts, Design, Entertainment, Sports, and Media Occupations	530	20.76	10.42	25.93	19.42
27-1023	Floral Designers	20	10.42	8.14	11.56	9.18
27-1024	Graphic Designers	80	19.53	14.08	22.26	17.85
27-1026	Merchandise Displayers and Window Trimmers	30	13.00	9.11	14.94	13.10
27-2012	Producers and Directors	10	26.48	18.93	30.26	23.24
27-2022	Coaches and Scouts	70	28,366	17,247	33,925	19,129
27-3031	Public Relations Specialists	120	28.15	19.20	32.62	26.85
27-4021	Photographers	20	18.38	9.26	22.94	16.89
29-0000	Healthcare Practitioners and Technical Occupations	3,710	33.41	16.65	41.80	28.00
29-1011	Chiropractors	10	57.32	28.17	71.90	42.05
29-1021	Dentists, General	20	107.11	67.05	N/A	93.46
29-1031	Dietitians and Nutritionists	20	25.64	17.31	29.80	22.84
29-1041	Optometrists	30	60.38	45.05	68.04	65.64
29-1051	Pharmacists	110	59.22	45.78	65.94	61.98
29-1062	Family and General Practitioners	60	77.73	61.46	85.87	69.06
29-1069	Physicians and Surgeons, All Other	110	106.83	59.57	N/A	93.08
29-1071	Physician Assistants	40	52.83	42.76	57.86	49.48
20 1071	- Hydiolani Addictanto	70	32.00	-r ∠ .1 U	37.00	45.40

CODE	OCCUPATIONAL TITLES	Empl	(\$)Mean	(\$)Entry	(\$)Exp	(\$)Median
29-1122	Occupational Therapists	30	35.42	21.45	42.41	34.24
29-1123	Physical Therapists	110	41.72	33.16	46.01	40.97
29-1127	Speech-Language Pathologists	30	36.04	28.79	39.67	34.82
29-1141	Registered Nurses	1,140	31.46	26.36	34.01	30.46
29-1171	Nurse Practitioners	80	48.67	39.69	53.15	45.44
29-2012	Medical and Clinical Laboratory Technicians	NA	22.36	16.84	25.12	24.27
29-2021	Dental Hygienists	130	31.11	26.90	33.21	32.68
29-2034	Radiologic Technologists and Technicians	NA	29.06	25.57	30.81	28.76
29-2041	Emergency Medical Technicians and Paramedics	260	16.69	12.91	18.58	14.90
29-2052	Pharmacy Technicians	200	12.37	10.03	13.53	11.45
29-2055	Surgical Technologists	50	21.51	15.83	24.35	20.98
29-2061	Licensed Practical and Licensed Vocational Nurses	430	20.80	16.79	22.81	20.80
29-2071	Medical Records and Health Information Technicians	60	15.91	13.04	17.34	14.43
29-2081	Opticians, Dispensing	NA	19.41	14.31	21.96	19.17
29-2099	Health Technologists and Technicians, All Other	70	21.83	14.53	25.48	18.38
29-9011	Occupational Health and Safety Specialists	60	23.74	17.07	27.07	22.03
31-0000	Healthcare Support Occupations	2,280	13.29	10.06	14.90	13.20
31-1011	Home Health Aides	610	11.78	10.02	12.66	11.77
31-1014	Nursing Assistants	960	13.18	10.43	14.55	13.25
31-1015	Orderlies	40	13.03	10.65	14.21	13.24
31-2011	Occupational Therapy Assistants	10	23.87	14.79	28.41	23.23
31-2021	Physical Therapist Assistants	30	25.00	20.00	27.49	25.18
31-2022	Physical Therapist Aides	NA	11.99	9.43	13.27	11.57
31-9091	Dental Assistants	130	15.38	11.37	17.38	16.03
31-9092	Medical Assistants	270	14.04	11.90	15.12	13.82
31-9094	Medical Transcriptionists	60	11.97	10.46	12.73	11.06
33-0000	Protective Service Occupations	2,120	20.61	12.24	24.80	17.60
33-1012	First-Line Supervisors of Police and Detectives	80	46.85	36.09	52.23	46.42
33-1099	First-Line Supervisors of Protective Service Workers, All Other	60	25.46	19.23	28.58	25.86
33-3051	Police and Sheriff's Patrol Officers	350	31.97	21.91	37.00	32.04
			2		22	

CODE	OCCUPATIONAL TITLES	Empl	(\$)Mean	(\$)Entry	(\$)Exp	(\$)Median
22 2222	Constitut Oscardo	200	44.00	0.40	40.70	40.00
33-9032	Security Guards	380	11.23	8.13	12.78	10.20
33-9099	Protective Service Workers, All Other	70	18.72	13.76	21.20	18.14
35-0000	Food Preparation and Serving-Related Occupations	6,590	10.21	8.15	11.23	9.09
35-1011	Chefs and Head Cooks	NA	26.40	19.92	29.65	27.04
35-1012	First-Line Supervisors of Food Preparation and Serving Workers	490	17.42	12.17	20.04	17.03
35-2011	Cooks, Fast Food	180	8.15	8.08	8.19	8.58
35-2012	Cooks, Institution and Cafeteria	490	13.87	11.96	14.82	13.81
35-2014	Cooks, Restaurant	630	10.55	8.26	11.70	10.45
35-2015	Cooks, Short Order	NA	8.55	8.15	8.75	8.81
35-2021	Food Preparation Workers	290	8.99	8.14	9.41	8.91
35-3011	Bartenders	180	10.55	8.17	11.74	10.19
35-3021	Combined Food Preparation and Serving Workers, Including Fast Food	2,080	8.46	8.17	8.60	8.67
35-3022	Counter Attendants, Cafeteria, Food Concession, and Coffee Shop	110	8.59	8.12	8.82	8.74
35-3031	Waiters and Waitresses	1,230	9.53	8.15	10.22	9.09
35-3041	Food Servers, Nonrestaurant	NA	8.55	8.05	8.79	8.64
35-9011	Dining Room and Cafeteria Attendants and Bartender Helpers	NA	8.99	8.17	9.40	8.95
35-9021	Dishwashers	300	8.83	8.16	9.17	8.93
35-9031	Hosts and Hostesses, Restaurant, Lounge, and Coffee Shop	300	8.77	8.14	9.08	8.79
<u>37-0000</u>	Building and Grounds Cleaning and Maintenance Occupations	2,090	11.84	8.22	13.66	10.66
37-1011	First-Line Supervisors of Housekeeping and Janitorial Workers	70	16.81	12.58	18.92	16.66
37-1012	First-Line Supervisors of Landscaping, Lawn Service, and Groundskeepers	NA	27.14	17.92	31.75	30.14
37-2011	Janitors and Cleaners, Except Maids and Housekeeping Cleaners	1,340	11.29	8.23	12.83	10.55
37-2012	Maids and Housekeeping Cleaners	290	9.26	8.18	9.81	9.00
37-2021	Pest Control Workers	20	16.04	13.37	17.37	15.89
37-3011	Landscaping and Groundskeeping Workers	320	11.88	9.17	13.24	11.39
20,0000	Paragral Core and Samina Occupations	4 570	40.00	0.45	10.01	40.04
<u>39-0000</u>	Personal Care and Service Occupations First Line Supervisors of Personal Service Workers	1,570	13.39	8.15	16.01	10.91
39-1021	First-Line Supervisors of Personal Service Workers	40	22.93	17.27	25.76	22.41
39-2011	Animal Trainers	10	15.06	8.06	18.56	10.19
39-2021	Nonfarm Animal Caretakers	150	10.38	8.09	11.52	9.07

CODE	OCCUPATIONAL TITLES	Empl	(\$)Mean	(\$)Entry	(\$)Exp	(\$)Median
39-3091	Amusement and Recreation Attendants	230	8.79	8.15	9.11	8.87
39-5012	Hairdressers, Hairstylists, and Cosmetologists	240	15.44	8.63	18.84	11.38
39-9011	Childcare Workers	NA	10.41	8.20	11.51	9.76
39-9031	Fitness Trainers and Aerobics Instructors	100	16.28	10.05	19.39	17.41
39-9032	Recreation Workers	130	12.76	8.94	14.68	11.16
39-9041	Residential Advisors	NA	12.86	9.10	14.74	12.53
<u>41-0000</u>	Sales and Related Occupations	6,560	14.76	8.21	18.03	11.19
41-1011	First-Line Supervisors of Retail Sales Workers	620	23.76	15.81	27.74	22.25
41-1012	First-Line Supervisors of Non-Retail Sales Workers	40	37.63	19.16	46.86	30.32
41-2011	Cashiers	1,800	9.65	8.21	10.37	9.16
41-2021	Counter and Rental Clerks	240	12.48	8.75	14.35	12.45
41-2022	Parts Salespersons	150	15.53	10.91	17.84	15.85
41-2031	Retail Salespersons	2,820	12.12	8.20	14.08	10.31
41-3011	Advertising Sales Agents	70	22.96	14.40	27.24	24.60
41-3021	Insurance Sales Agents	110	38.95	16.99	49.92	26.52
41-3031	Securities, Commodities, and Financial Services Sales Agents	40	53.04	17.64	70.74	42.61
41-3099	Sales Representatives, Services, All Other	190	23.29	15.16	27.36	18.92
41-4011	Sales Reps., Wholesale and Manuf., Technical and Scientific Products	NA	35.84	29.23	39.14	34.37
41-4012	Sales Reps., Wholesale and Manuf., Except Tech. and Scientific Products	190	32.08	17.08	39.58	27.51
41-9022	Real Estate Sales Agents	80	17.63	13.89	19.50	16.35
41-9099	Sales and Related Workers, All Other	60	21.85	13.05	26.25	21.00
43-0000	Office and Administrative Support Occupations	9,710	15.73	10.13	18.53	14.82
43-1011	First-Line Supervisors of Office and Administrative Support Workers	670	22.02	15.66	25.20	21.38
43-2011	Switchboard Operators, Including Answering Service	40	12.48	10.48	13.48	11.76
43-3011	Bill and Account Collectors	110	17.09	11.90	19.69	15.87
43-3021	Billing and Posting Clerks and Machine Operators	350	14.94	10.59	17.12	14.82
43-3031	Bookkeeping, Accounting, and Auditing Clerks	770	17.12	11.80	19.78	16.23
43-3051	Payroll and Timekeeping Clerks	60	18.61	12.64	21.59	19.43
43-3061	Procurement Clerks	30	18.82	15.25	20.60	19.00
43-3071	Tellers	240	12.97	10.73	14.09	12.71
-10 007 1		2-10	12.07	10.70	17.03	12.11

CODE	OCCUPATIONAL TITLES	Empl	(\$)Mean	(\$)Entry	(\$)Exp	(\$)Median
43-4031	Court, Municipal, and License Clerks	290	16.48	13.38	18.03	16.32
43-4051	Customer Service Representatives	570	12.63	8.12	14.89	11.07
43-4071	File Clerks	90	15.10	12.03	16.63	15.59
43-4081	Hotel, Motel, and Resort Desk Clerks	80	8.99	8.19	9.39	8.97
43-4111	Interviewers, Except Eligibility and Loan	NA	15.75	11.63	17.81	15.28
43-4121	Library Assistants, Clerical	NA	9.60	8.24	10.29	9.83
43-4131	Loan Interviewers and Clerks	90	14.40	9.67	16.76	13.62
43-4141	New Accounts Clerks	40	17.24	13.40	19.16	14.84
43-4151	Order Clerks	60	14.41	10.12	16.56	15.27
43-4161	Human Resources Assistants, Except Payroll and Timekeeping	110	17.47	14.52	18.94	17.25
43-4171	Receptionists and Information Clerks	400	10.30	8.23	11.33	9.90
43-4199	Information and Record Clerks, All Other	120	20.04	14.76	22.67	20.81
43-5031	Police, Fire, and Ambulance Dispatchers	40	19.94	15.74	22.04	19.64
43-5032	Dispatchers, Except Police, Fire, and Ambulance	80	19.55	11.98	23.34	20.92
43-5041	Meter Readers, Utilities	10	21.21	14.98	24.32	19.76
43-5051	Postal Service Clerks	40	23.90	17.67	27.02	26.72
43-5052	Postal Service Mail Carriers	160	24.05	18.47	26.84	26.39
43-5053	Postal Service Mail Sorters, Processors, and Processing Machine Operators	10	22.69	16.37	25.86	25.82
43-5061	Production, Planning, and Expediting Clerks	40	21.48	18.57	22.93	21.35
43-5071	Shipping, Receiving, and Traffic Clerks	260	17.05	11.10	20.03	17.11
43-5081	Stock Clerks and Order Fillers	920	11.77	8.22	13.55	10.91
43-5111	Weighers, Measurers, Checkers, and Samplers, Recordkeeping	30	18.44	13.39	20.96	19.90
43-6011	Executive Secretaries and Executive Administrative Assistants	140	23.68	18.88	26.08	23.44
43-6012	Legal Secretaries	90	17.04	12.12	19.50	15.98
43-6013	Medical Secretaries	580	14.52	11.27	16.15	14.38
43-6014	Secretaries and Administrative Assistants, Except Legal, Medical, and Executive	1,380	17.31	12.85	19.54	17.13
43-9011	Computer Operators	30	22.46	18.16	24.61	22.68
43-9021	Data Entry Keyers	110	14.02	10.94	15.56	13.57
43-9041	Insurance Claims and Policy Processing Clerks	70	20.94	12.80	25.01	23.95
43-9051	Mail Clerks and Mail Machine Operators, Except Postal Service	10	13.06	9.95	14.61	13.15
43-9061	Office Clerks, General	1,100	13.00	8.99	15.01	12.61
43-9199	Office and Administrative Support Workers, All Other	80	18.03	11.69	21.20	17.82

CODE	OCCUPATIONAL TITLES	Empl	(\$)Mean	(\$)Entry	(\$)Exp	(\$)Median
45-0000	Farming, Fishing, and Forestry Occupations	210	16.80	10.85	19.78	16.20
47-0000	Construction and Extraction Occupations	2,120	20.32	13.30	23.83	18.92
47-1011	First-Line Supervisors of Construction Trades and Extraction Workers	160	31.53	23.82	35.38	31.84
47-2021	Brickmasons and Blockmasons	30	21.31	15.64	24.15	22.15
47-2031	Carpenters	300	19.78	12.46	23.43	17.61
47-2051	Cement Masons and Concrete Finishers	140	22.90	17.85	25.43	24.10
47-2061	Construction Laborers	350	16.49	12.21	18.63	14.44
47-2071	Paving, Surfacing, and Tamping Equipment Operators	50	19.97	13.21	23.35	17.02
47-2073	Operating Engineers and Other Construction Equipment Operators	200	17.45	13.32	19.51	17.65
47-2111	Electricians	300	21.43	16.11	24.08	21.35
47-2141	Painters, Construction and Maintenance	NA	14.92	8.16	18.30	10.62
47-2152	Plumbers, Pipefitters, and Steamfitters	120	23.86	19.34	26.13	22.67
47-3012	HelpersCarpenters	70	13.50	11.66	14.42	13.55
47-4011	Construction and Building Inspectors	80	24.66	18.76	27.61	25.57
47-4051	Highway Maintenance Workers	10	15.62	12.78	17.04	15.92
<u>49-0000</u>	Installation, Maintenance, and Repair Occupations	2,390	21.73	13.01	26.09	20.68
49-1011	First-Line Supervisors of Mechanics, Installers, and Repairers	240	31.55	22.05	36.29	31.18
49-2011	Computer, Automated Teller, and Office Machine Repairers	30	16.17	10.15	19.19	16.76
49-2022	Telecommunications Equip. Installers and Repairers, Except Line Installers	70	25.05	19.51	27.82	24.69
49-2094	Electrical and Electronics Repairers, Commercial and Industrial Equipment	30	28.30	23.87	30.51	30.19
49-3011	Aircraft Mechanics and Service Technicians	NA	28.84	26.43	30.05	28.88
49-3021	Automotive Body and Related Repairers	30	19.65	13.80	22.58	18.82
49-3023	Automotive Service Technicians and Mechanics	450	17.82	12.02	20.72	16.04
49-3031	Bus and Truck Mechanics and Diesel Engine Specialists	50	21.72	17.07	24.05	20.99
49-3041	Farm Equipment Mechanics and Service Technicians	40	18.08	12.56	20.84	18.21
49-3042	Mobile Heavy Equipment Mechanics, Except Engines	50	20.22	14.87	22.90	19.74
49-3053	Outdoor Power Equipment and Other Small Engine Mechanics	30	15.38	13.19	16.48	15.47
49-9012	Control and Valve Installers and Repairers, Except Mechanical Door	30	23.37	16.15	26.98	21.69
49-9021	Heating, Air Conditioning, and Refrigeration Mechanics and Installers	100	20.86	16.68	22.96	20.86
49-9041	Industrial Machinery Mechanics	210	23.28	17.50	26.17	23.82

CODE	OCCUPATIONAL TITLES	Empl	(\$)Mean	(\$)Entry	(\$)Exp	(\$)Median
49-9071	Maintenance and Repair Workers, General	430	18.27	12.19	21.31	17.98
49-9091	Coin, Vending, and Amusement Machine Servicers and Repairers	30	17.38	12.05	20.04	14.95
49-9098	HelpersInstallation, Maintenance, and Repair Workers	120	12.29	9.77	13.55	12.22
49-9099	Installation, Maintenance, and Repair Workers, All Other	50	32.12	22.56	36.91	34.07
<u>51-0000</u>	<u>Production Occupations</u>	3,060	14.37	9.58	16.77	11.82
51-1011	First-Line Supervisors of Production and Operating Workers	170	28.04	19.49	32.32	26.84
51-2092	Team Assemblers	260	14.01	9.76	16.14	13.58
51-2099	Assemblers and Fabricators, All Other	70	14.23	10.11	16.30	14.22
51-3011	Bakers	90	11.74	8.15	13.54	10.51
51-3021	Butchers and Meat Cutters	120	18.49	9.47	23.01	20.38
51-3099	Food Processing Workers, All Other	70	12.28	10.22	13.32	12.90
51-4031	Cutting, Punching, and Press Machine Operators, Metal and Plastic	NA	16.19	13.26	17.65	15.80
51-4041	Machinists	30	20.73	12.10	25.04	21.53
51-4121	Welders, Cutters, Solderers, and Brazers	60	19.61	15.58	21.62	19.56
51-5112	Printing Press Operators	NA	13.03	9.09	15.00	11.75
51-6011	Laundry and Dry-Cleaning Workers	110	9.85	8.21	10.67	9.36
51-6031	Sewing Machine Operators	30	10.34	8.18	11.42	9.10
51-6052	Tailors, Dressmakers, and Custom Sewers	NA	14.94	12.90	15.96	14.75
51-6099	Textile, Apparel, and Furnishings Workers, All Other	10	14.34	8.22	17.40	10.46
51-8031	Water and Wastewater Treatment Plant and System Operators	60	18.24	14.98	19.87	17.96
51-9061	Inspectors, Testers, Sorters, Samplers, and Weighers	160	17.26	10.50	20.64	14.22
51-9083	Ophthalmic Laboratory Technicians	NA	15.20	13.50	16.05	15.14
51-9111	Packaging and Filling Machine Operators and Tenders	170	12.02	9.21	13.43	11.20
51-9121	Coating, Painting, and Spraying Machine Setters, Operators, and Tenders	20	17.12	13.36	19.01	16.47
51-9122	Painters, Transportation Equipment	10	18.75	13.16	21.54	16.98
51-9198	HelpersProduction Workers	NA	11.00	8.21	12.40	10.32
53-0000	Transportation and Material Moving Occupations	5,100	15.03	8.98	18.06	13.17
53-1021	First-Line Supervisors of Helpers, Laborers, and Material Movers, Hand	140	23.53	16.75	26.92	23.02
53-1031	First-Line Supervisors of Transportation and Vehicle Operators	90	24.24	17.57	27.57	22.74
53-3022	Bus Drivers, School or Special Client	640	13.74	10.72	15.24	13.71

CODE	OCCUPATIONAL TITLES	Empl	(\$)Mean	(\$)Entry	(\$)Exp	(\$)Median
53-3031	Driver/Sales Workers	240	9.43	8.25	10.02	8.81
53-3032	Heavy and Tractor-Trailer Truck Drivers	540	17.39	10.69	20.73	17.52
53-3033	Light Truck or Delivery Services Drivers	330	16.83	8.59	20.95	12.38
53-3041	Taxi Drivers and Chauffeurs	90	12.69	10.37	13.85	12.63
53-3099	Motor Vehicle Operators, All Other	140	10.27	8.28	11.26	8.73
53-6021	Parking Lot Attendants	130	9.83	8.21	10.64	9.20
53-6031	Automotive and Watercraft Service Attendants	60	10.63	8.78	11.56	10.47
53-7051	Industrial Truck and Tractor Operators	170	16.08	11.07	18.59	15.01
53-7061	Cleaners of Vehicles and Equipment	200	9.25	8.21	9.77	9.00
53-7062	Laborers and Freight, Stock, and Material Movers, Hand	1,620	14.17	9.20	16.66	12.81
53-7064	Packers and Packagers, Hand	260	10.18	8.19	11.17	9.81
53-7081	Refuse and Recyclable Material Collectors	30	17.85	13.85	19.86	16.88

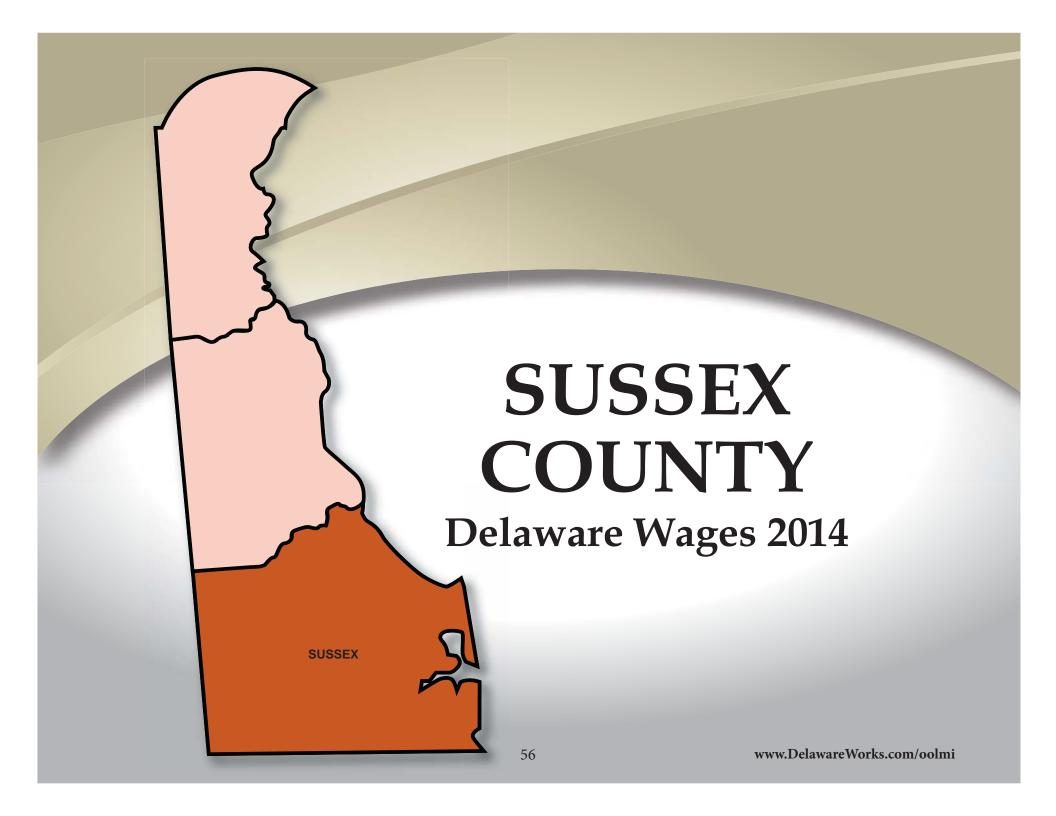
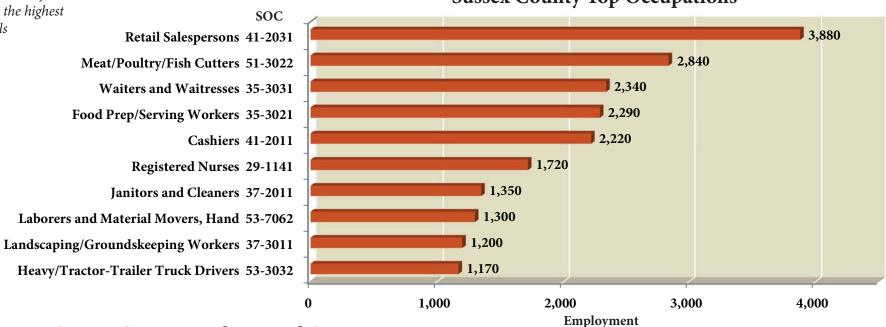


Figure 6 - Sussex County occupations with the highest employment levels

Sussex County Top Occupations



Sussex County Highest Paid Occupations

CODE	OCCUPATIONAL TITLES	(\$)Mean	Empl
29-1069	Physicians and Surgeons, All Other	129.34	130
29-1067	Surgeons	112.99	50
29-1021	Dentists, General	111.10	30
29-1064	Obstetricians and Gynecologists	109.41	NA
29-1062	Family and General Practitioners	80.92	90
29-1151	Nurse Anesthetists	78.91	NA
11-3031	Financial Managers	71.95	80
11-3121	Human Resources Managers	65.53	20
11-2021	Marketing Managers	63.04	10
29-1065	Pediatricians, General	62.74	NA

Figure 7 - Sussex County occupations with the highest mean hourly wage

CODE	OCCUPATIONAL TITLES	Empl	(\$)Mean	(\$)Entry	(\$)Exp	(\$)Median
00-0000	Total all occupations	72,480	18.61	9.35	23.25	14.39
<u>11-0000</u>	Management Occupations	1,670	53.57	31.22	64.75	47.91
11-1021	General and Operations Managers	550	56.74	32.86	68.69	46.36
11-2021	Marketing Managers	10	63.04	48.87	70.13	56.59
11-3011	Administrative Services Managers	NA	50.63	40.83	55.53	51.34
11-3021	Computer and Information Systems Managers	20	59.94	47.12	66.35	61.08
11-3031	Financial Managers	80	71.95	45.85	85.00	56.37
11-3051	Industrial Production Managers	100	53.88	41.18	60.22	49.85
11-3071	Transportation, Storage, and Distribution Managers	10	44.60	39.17	47.32	44.34
11-3121	Human Resources Managers	20	65.53	45.98	75.31	58.66
11-9021	Construction Managers	20	41.18	33.68	44.93	40.56
11-9031	Education Administrators, Preschool and Childcare Center/Program	20	31.66	18.40	38.29	37.85
11-9032	Education Administrators, Elementary and Secondary School	140	109,984	91,972	118,990	109,532
11-9041	Architectural and Engineering Managers	20	61.53	45.79	69.40	61.32
11-9051	Food Service Managers	70	26.18	21.14	28.70	24.77
11-9111	Medical and Health Services Managers	90	54.10	38.81	61.74	50.56
11-9131	Postmasters and Mail Superintendents	20	35.03	28.90	38.10	35.23
11-9141	Property, Real Estate, and Community Association Managers	80	31.51	18.42	38.05	31.07
11-9151	Social and Community Service Managers	70	27.95	22.96	30.44	28.14
11-9199	Managers, All Other	50	52.31	40.29	58.31	50.27
<u>13-0000</u>	Business and Financial Operations Occupations	1,540	30.07	18.30	35.96	27.16
13-1022	Wholesale and Retail Buyers, Except Farm Products	30	25.13	16.86	29.26	25.55
13-1023	Purchasing Agents, Except Wholesale, Retail, and Farm Products	70	23.12	15.34	27.01	22.36
13-1031	Claims Adjusters, Examiners, and Investigators	20	28.36	19.63	32.73	31.59
13-1041	Compliance Officers	90	26.07	19.87	29.17	25.04
13-1051	Cost Estimators	180	27.90	18.76	32.48	24.93
13-1071	Human Resources Specialists	150	26.29	18.25	30.31	25.49
13-1081	Logisticians	40	39.28	30.60	43.62	41.47
13-1111	Management Analysts	70	41.07	25.85	48.68	36.22
13-1121	Meeting, Convention, and Event Planners	30	18.38	13.55	20.79	15.21
13-1131	Fundraisers	10	21.48	16.94	23.75	19.24

13-1151 Training and Development Specialists 50 34.13 20.70 40.85 33.63 31-1161 Market Research Analysts and Marketing Specialists 160 29.92 16.52 36.47 27.55 31-1199 Business Operations Specialists, All Other 30 31.84 18.34 38.59 31.04 33.201 Accountants and Auditors 30 31.84 18.34 38.59 31.04 32.201 Appraisers and Assessors of Real Estate 30 21.20 16.24 23.68 20.95 31.2041 Credit Analysts 20 44.58 26.74 53.50 42.70 31.2021 Financial Analysts 20 39.12 30.90 43.23 37.10 31.2052 Personal Financial Advisors 30 47.78 19.99 61.67 28.00 31.2072 Loan Officers 90 35.14 23.18 41.12 33.79 31.2082 Tax Preparers 10 14.98 11.18 16.87 16.01 15.0000 Computer and Mathematical Occupations 45.000 49.97 40.12 54.90 46.07 15.1134 Web Developers Applications 60 49.97 40.12 54.90 46.07 15.1134 Web Developers Administrators 20 45.43 26.14 55.07 37.95 15.1141 Database Administrators 20 45.43 26.14 55.07 37.95 15.1141 Database Administrators 20 45.43 26.14 55.07 37.95 15.1151 Computer Network Architects 20 44.32 32.98 49.99 41.93 15.1151 Computer Network Architects 20 44.32 32.98 49.99 41.93 15.1151 Computer Network Architects 20 31.82 23.88 35.79 32.90 17.2041 Chemical Engineers 40 37.22 28.84 41.42 36.02 47.2001 17.200	CODE	OCCUPATIONAL TITLES	Empl	(\$)Mean	(\$)Entry	(\$)Exp	(\$)Median
13-1161 Market Research Analysts and Marketing Specialists 160 29.82 16.52 36.47 27.55 13-1199 Business Operations Specialists, All Other 30 31.84 18.34 38.59 31.02 13-2011 Appraisers and Auditors 30 30.22 19.83 36.32 27.83 13-2021 Appraisers and Assessors of Real Estate 30 21.20 16.24 23.68 20.95 13-2041 Credit Analysts 20 44.58 26.74 53.50 42.70 13-2051 Financial Analysts 20 39.12 30.90 43.23 37.10 13-2072 Loan Officers 90 35.14 23.18 41.12 33.79 13-2082 Tax Preparers 10 14.98 11.18 16.87 16.01 15-0000 Computer and Mathematical Occupations 450 36.45 20.94 44.20 35.16 15-1121 Computer Network Analysts 450 36.45 20.94 44.20 35.16 15-11							
13-1199 Business Operations Specialists, All Other 30 31.84 18.34 38.59 31.04 13-2011 Accountants and Auditors 330 30.82 19.83 36.32 27.83 13-2021 Appraisers and Assessors of Real Estate 30 21.20 16.24 23.68 20.95 13-2051 Financial Analysts 20 39.12 30.90 43.23 37.10 13-2052 Personal Financial Advisors 30 47.78 19.99 61.67 28.00 13-2072 Loan Officers 30 36.44 23.18 41.12 33.79 13-2082 Tax Preparers 10 14.98 11.18 16.87 16.01 15-000 Computer and Mathematical Occupations 450 36.45 20.94 44.20 35.16 15-1012 Computer Systems Analysts 40 44.46 33.59 49.89 42.74 15-1132 Software Developers, Applications 60 49.97 40.12 54.90 46.07 15-1141 <td>13-1151</td> <td>Training and Development Specialists</td> <td>50</td> <td>34.13</td> <td>20.70</td> <td>40.85</td> <td>33.63</td>	13-1151	Training and Development Specialists	50	34.13	20.70	40.85	33.63
13-2011 Accountants and Auditors 330 30.82 19.83 36.32 27.83 13-2021 Appraisers and Assessors of Real Estate 30 21.20 16.24 23.68 20.95 13-2041 Credit Analysts 20 44.58 26.74 53.50 42.70 13-2052 Financial Analysts 20 39.12 30.90 43.23 37.10 13-2052 Personal Financial Advisors 30 47.78 19.99 61.67 28.00 13-2072 Loan Officers 90 35.14 23.18 41.12 33.79 13-2082 Tax Preparers 10 14.98 11.18 16.87 16.01 13-2082 Tax Preparers 450 36.45 20.94 44.20 35.16 15-000 Computer Systems Analysts 40 44.46 33.59 49.89 42.74 15-1132 Software Developers, Applications 60 49.97 40.12 54.90 46.07 15-1142 Nework and Computer Systems Administr							
13-2021 Appraisers and Assessors of Real Estate 30 21.20 16.24 23.68 20.95 13-2041 Credit Analysts 20 34.58 26.74 53.50 42.70 13-2052 Financial Analysts 20 39.12 30.90 43.23 37.10 13-2072 Loan Officers 30 47.78 19.99 61.67 28.00 13-2072 Loan Officers 90 35.14 23.18 41.12 33.79 13-2082 Tax Preparers 10 14.98 11.18 16.07 16.01 15-000 Computer and Mathematical Occupations 450 36.45 20.94 44.20 35.16 15-1121 Computer Systems Analysts 40 44.46 33.59 49.89 42.74 15-1132 Software Developers, Applications 60 49.97 40.12 54.90 46.07 15-1141 Database Administrators 20 45.43 26.14 55.07 37.95 15-1142 Network Architects		·					
13-2041 Credit Analysts 20 44.58 26.74 53.50 42.70 13-2051 Financial Analysts 20 39.12 30.90 43.23 37.10 13-2052 Personal Financial Advisors 30 47.78 19.99 61.67 28.00 13-2072 Loan Officers 90 35.14 23.18 41.12 33.79 13-2082 Tax Preparers 10 14.98 11.18 16.87 16.01 15-0000 Computer and Mathematical Occupations 450 36.45 20.94 44.20 35.16 15-1121 Computer Systems Analysts 40 44.46 33.59 49.89 42.74 15-1132 Software Developers, Applications 60 49.97 40.12 54.90 46.07 15-1141 Database Administrators 10 18.56 16.07 19.81 17.49 15-1142 Network and Computer Systems Administrators 120 31.95 22.63 36.61 32.82 15-1142 Network A	13-2011	Accountants and Auditors	330	30.82	19.83	36.32	27.83
13-2051 Financial Analysts 20 39.12 30.90 43.23 37.10 13-2052 Personal Financial Advisors 30 47.78 19.99 61.67 28.00 13-2072 Loan Officers 90 35.14 23.18 41.12 33.79 13-2082 Tax Preparers 10 14.98 11.18 16.07 16.01 15-000 Computer and Mathematical Occupations 450 36.45 20.94 44.20 35.16 15-1121 Computer Systems Analysts 40 44.46 33.59 49.89 42.74 15-1132 Software Developers, Applications 60 49.97 40.12 54.90 46.07 15-1143 Web Developers 10 18.56 16.07 19.81 17.49 15-1141 Database Administrators 20 45.43 26.14 55.07 37.95 15-1142 Network and Computer Systems Administrators 120 31.95 22.63 36.61 32.82 15-1143 Computer Ne	13-2021	Appraisers and Assessors of Real Estate	30	21.20	16.24	23.68	20.95
13-2052 Personal Financial Advisors 30 47.78 19.99 61.67 28.00 13-2072 Loan Officers 90 35.14 23.18 41.12 33.79 13-2082 Tax Preparers 10 14.98 11.18 16.87 16.01 15-0000 Computer and Mathematical Occupations 450 36.45 20.94 44.20 35.16 15-1121 Computer Systems Analysts 40 44.46 33.59 49.89 42.74 15-132 Software Developers, Applications 60 49.97 40.12 54.90 46.07 15-134 Web Developers 10 18.56 16.07 19.81 17.49 15-134 Database Administrators 20 45.43 26.14 55.07 37.95 15-142 Network and Computer Systems Administrators 120 31.95 22.63 36.61 32.82 15-143 Computer Network Architects 20 44.32 32.98 49.99 41.93 15-151 Compute	13-2041	Credit Analysts	20	44.58	26.74	53.50	42.70
13-2072 Loan Officers 90 35.14 23.18 41.12 33.79 13-2082 Tax Preparers 10 14.98 11.18 16.87 16.01 15-0000 Computer and Mathematical Occupations 450 36.45 20.94 44.20 35.16 15-1121 Computer Systems Analysts 40 44.46 33.59 49.89 42.74 15-1132 Software Developers, Applications 60 49.97 40.12 54.90 46.07 15-1134 Web Developers 10 18.56 16.07 19.81 17.49 15-1141 Database Administrators 20 45.43 26.14 55.07 37.95 15-1142 Network and Computer Systems Administrators 120 31.95 22.63 36.61 32.82 15-1143 Computer Network Architects 20 44.32 32.98 49.99 41.93 15-1152 Computer Vetwork Support Specialists 70 20.28 15.78 22.54 19.11 15-1152	13-2051	Financial Analysts	20	39.12	30.90	43.23	37.10
13-2082 Tax Preparers 10 14.98 11.18 16.87 16.01 15-0000 Computer and Mathematical Occupations 450 36.45 20.94 44.20 35.16 15-1121 Computer Systems Analysts 40 44.46 33.59 49.89 42.74 15-1132 Software Developers, Applications 60 49.97 40.12 54.90 46.07 15-1134 Web Developers 10 18.56 16.07 19.81 17.49 15-1141 Database Administrators 20 45.43 26.14 55.07 37.95 15-1141 Database Administrators 120 31.95 22.63 36.61 32.82 15-1142 Network and Computer Systems Administrators 120 31.95 22.63 36.61 32.82 15-1145 Computer Network Architects 20 44.32 32.98 49.99 41.93 15-1152 Computer User Support Specialists 70 20.28 15.78 22.54 19.11 17-2020 </td <td>13-2052</td> <td>Personal Financial Advisors</td> <td>30</td> <td>47.78</td> <td>19.99</td> <td>61.67</td> <td>28.00</td>	13-2052	Personal Financial Advisors	30	47.78	19.99	61.67	28.00
15-0000 Computer and Mathematical Occupations 450 36.45 20.94 44.20 35.16 15-1121 Computer Systems Analysts 40 44.46 33.59 49.89 42.74 15-1132 Software Developers, Applications 60 49.97 40.12 54.90 46.07 15-1134 Web Developers 10 18.56 16.07 19.81 17.49 15-1141 Database Administrators 20 45.43 26.14 55.07 37.95 15-1142 Network and Computer Systems Administrators 120 31.95 22.63 36.61 32.82 15-1143 Computer Network Architects 20 44.32 32.98 49.99 41.93 15-1151 Computer User Support Specialists 70 20.28 15.78 22.54 19.11 15-1152 Computer Network Support Specialists 30 29.87 18.78 35.42 26.47 17-0000 Architecture and Engineering Occupations 490 35.65 20.04 43.45 35.17	13-2072	Loan Officers	90	35.14	23.18	41.12	33.79
15-1121 Computer Systems Analysts 40 44.46 33.59 49.89 42.74 15-1132 Software Developers, Applications 60 49.97 40.12 54.90 46.07 15-1134 Web Developers 10 18.56 16.07 19.81 17.49 15-1141 Database Administrators 20 45.43 26.14 55.07 37.95 15-1142 Network and Computer Systems Administrators 120 31.95 22.63 36.61 32.82 15-1143 Computer Network Architects 20 44.32 32.98 49.99 41.93 15-1151 Computer User Support Specialists 70 20.28 15.78 22.54 19.11 15-1152 Computer Network Support Specialists 30 29.87 18.78 35.42 26.47 17-0000 Architecture and Engineering Occupations 490 35.65 20.04 43.45 35.17 17-2025 Surveyors 20 31.82 23.88 35.79 32.90 17-2041 Chemical Engineers 10 41.27 35.18 44.32	13-2082	Tax Preparers	10	14.98	11.18	16.87	16.01
15-1121 Computer Systems Analysts 40 44.46 33.59 49.89 42.74 15-1132 Software Developers, Applications 60 49.97 40.12 54.90 46.07 15-1134 Web Developers 10 18.56 16.07 19.81 17.49 15-1141 Database Administrators 20 45.43 26.14 55.07 37.95 15-1142 Network and Computer Systems Administrators 120 31.95 22.63 36.61 32.82 15-1143 Computer Network Architects 20 44.32 32.98 49.99 41.93 15-1151 Computer User Support Specialists 70 20.28 15.78 22.54 19.11 15-1152 Computer Network Support Specialists 30 29.87 18.78 35.42 26.47 17-0000 Architecture and Engineering Occupations 490 35.65 20.04 43.45 35.17 17-2025 Surveyors 20 31.82 23.88 35.79 32.90 17-2041 Chemical Engineers 10 41.27 35.18 44.32							
15-1132 Software Developers, Applications 60 49.97 40.12 54.90 46.07 15-1134 Web Developers 10 18.56 16.07 19.81 17.49 15-1141 Database Administrators 20 45.43 26.14 55.07 37.95 15-1142 Network and Computer Systems Administrators 120 31.95 22.63 36.61 32.82 15-1143 Computer Network Architects 20 44.32 32.98 49.99 41.93 15-1151 Computer Sypport Specialists 70 20.28 15.78 22.54 19.11 15-1152 Computer Network Support Specialists 30 29.87 18.78 35.42 26.47 17-0000 Architecture and Engineering Occupations 490 35.65 20.04 43.45 35.17 17-1022 Surveyors 20 31.82 23.88 35.79 32.90 17-2041 Chemical Engineers 10 41.27 35.18 44.32 42.42 17-2071 Electrical Engineers 30 39.10 29.95 43.68 37	<u>15-0000</u>	Computer and Mathematical Occupations	450	36.45	20.94	44.20	35.16
15-1134 Web Developers 10 18.56 16.07 19.81 17.49 15-1141 Database Administrators 20 45.43 26.14 55.07 37.95 15-1142 Network and Computer Systems Administrators 120 31.95 22.63 36.61 32.82 15-1143 Computer Network Architects 20 44.32 32.98 49.99 41.93 15-1151 Computer User Support Specialists 70 20.28 15.78 22.54 19.11 15-1152 Computer Network Support Specialists 30 29.87 18.78 35.42 26.47 17-2000 Architecture and Engineering Occupations 490 35.65 20.04 43.45 35.17 17-2020 Surveyors 20 31.82 23.88 35.79 32.90 17-2041 Chemical Engineers 10 41.27 35.18 44.32 42.42 17-2051 Civil Engineers 30 39.10 29.95 43.68 37.94 17-2081 Environmental Engineers 40 37.22 28.84 41.42 36.02	15-1121	Computer Systems Analysts	40	44.46	33.59	49.89	42.74
15-1141 Database Administrators 20 45.43 26.14 55.07 37.95 15-1142 Network and Computer Systems Administrators 120 31.95 22.63 36.61 32.82 15-1143 Computer Network Architects 20 44.32 32.98 49.99 41.93 15-1151 Computer User Support Specialists 70 20.28 15.78 22.54 19.11 15-1152 Computer Network Support Specialists 30 29.87 18.78 35.42 26.47 17-0000 Architecture and Engineering Occupations 490 35.65 20.04 43.45 35.17 17-2021 Chemical Engineers 10 41.27 35.18 44.32 42.42 17-2041 Chemical Engineers 10 41.27 35.18 44.32 42.42 17-2051 Civil Engineers 30 39.10 29.95 43.68 37.94 17-2081 Environmental Engineers 40 37.22 28.84 41.42 36.02 17-2112 Industrial Engineers NA 41.15 35.48 43.99 <	15-1132	Software Developers, Applications	60	49.97	40.12	54.90	46.07
15-1142 Network and Computer Systems Administrators 120 31.95 22.63 36.61 32.82 15-1143 Computer Network Architects 20 44.32 32.98 49.99 41.93 15-1151 Computer User Support Specialists 70 20.28 15.78 22.54 19.11 15-1152 Computer Network Support Specialists 30 29.87 18.78 35.42 26.47 17-0000 Architecture and Engineering Occupations 490 35.65 20.04 43.45 35.17 17-1022 Surveyors 20 31.82 23.88 35.79 32.90 17-2041 Chemical Engineers 10 41.27 35.18 44.32 42.42 17-2051 Civil Engineers 30 39.10 29.95 43.68 37.94 17-2071 Electrical Engineers 40 37.22 28.84 41.42 36.02 17-2081 Environmental Engineers NA 41.15 35.48 43.99 42.30 17-2112 Industrial Engineers 40 37.90 28.93 42.38 36.98 <td>15-1134</td> <td>Web Developers</td> <td>10</td> <td>18.56</td> <td>16.07</td> <td>19.81</td> <td>17.49</td>	15-1134	Web Developers	10	18.56	16.07	19.81	17.49
15-1143 Computer Network Architects 20 44.32 32.98 49.99 41.93 15-1151 Computer User Support Specialists 70 20.28 15.78 22.54 19.11 15-1152 Computer Network Support Specialists 30 29.87 18.78 35.42 26.47 17-0000 Architecture and Engineering Occupations 490 35.65 20.04 43.45 35.17 17-1022 Surveyors 20 31.82 23.88 35.79 32.90 17-2041 Chemical Engineers 10 41.27 35.18 44.32 42.42 17-2051 Civil Engineers 30 39.10 29.95 43.68 37.94 17-2071 Electrical Engineers 40 37.22 28.84 41.42 36.02 17-2081 Environmental Engineers NA 41.15 35.48 43.99 42.30 17-2112 Industrial Engineers 40 37.90 28.93 42.38 36.98 17-2141 Mechanical Engineers 70 47.93 36.88 53.46 44.29	15-1141	Database Administrators	20	45.43	26.14	55.07	37.95
15-1151 Computer User Support Specialists 70 20.28 15.78 22.54 19.11 15-1152 Computer Network Support Specialists 30 29.87 18.78 35.42 26.47 17-0000 Architecture and Engineering Occupations 490 35.65 20.04 43.45 35.17 17-1022 Surveyors 20 31.82 23.88 35.79 32.90 17-2041 Chemical Engineers 10 41.27 35.18 44.32 42.42 17-2051 Civil Engineers 30 39.10 29.95 43.68 37.94 17-2071 Electrical Engineers 40 37.22 28.84 41.42 36.02 17-2081 Environmental Engineers NA 41.15 35.48 43.99 42.30 17-2112 Industrial Engineers 40 37.90 28.93 42.38 36.98 17-2141 Mechanical Engineers 70 47.93 36.88 53.46 44.29 17-3011 Architectural and Civil Drafters 30 24.19 17.62 27.47 22.46 <tr< td=""><td>15-1142</td><td>Network and Computer Systems Administrators</td><td>120</td><td>31.95</td><td>22.63</td><td>36.61</td><td>32.82</td></tr<>	15-1142	Network and Computer Systems Administrators	120	31.95	22.63	36.61	32.82
15-1152 Computer Network Support Specialists 30 29.87 18.78 35.42 26.47 17-0000 Architecture and Engineering Occupations 490 35.65 20.04 43.45 35.17 17-1022 Surveyors 20 31.82 23.88 35.79 32.90 17-2041 Chemical Engineers 10 41.27 35.18 44.32 42.42 17-2051 Civil Engineers 30 39.10 29.95 43.68 37.94 17-2071 Electrical Engineers 40 37.22 28.84 41.42 36.02 17-2081 Environmental Engineers NA 41.15 35.48 43.99 42.30 17-2112 Industrial Engineers 40 37.90 28.93 42.38 36.98 17-2141 Mechanical Engineers 70 47.93 36.88 53.46 44.29 17-3011 Architectural and Civil Drafters 30 24.19 17.62 27.47 22.46 17-3013 Mechanical Drafters 20 22.11 19.48 23.43 21.73	15-1143	Computer Network Architects	20	44.32	32.98	49.99	41.93
17-0000Architecture and Engineering Occupations49035.6520.0443.4535.1717-1022Surveyors2031.8223.8835.7932.9017-2041Chemical Engineers1041.2735.1844.3242.4217-2051Civil Engineers3039.1029.9543.6837.9417-2071Electrical Engineers4037.2228.8441.4236.0217-2081Environmental EngineersNA41.1535.4843.9942.3017-2112Industrial Engineers4037.9028.9342.3836.9817-2141Mechanical Engineers7047.9336.8853.4644.2917-3011Architectural and Civil Drafters3024.1917.6227.4722.4617-3013Mechanical Drafters2022.1119.4823.4321.73	15-1151	Computer User Support Specialists	70	20.28	15.78	22.54	19.11
17-1022 Surveyors 20 31.82 23.88 35.79 32.90 17-2041 Chemical Engineers 10 41.27 35.18 44.32 42.42 17-2051 Civil Engineers 30 39.10 29.95 43.68 37.94 17-2071 Electrical Engineers 40 37.22 28.84 41.42 36.02 17-2081 Environmental Engineers NA 41.15 35.48 43.99 42.30 17-2112 Industrial Engineers 40 37.90 28.93 42.38 36.98 17-2141 Mechanical Engineers 70 47.93 36.88 53.46 44.29 17-3011 Architectural and Civil Drafters 30 24.19 17.62 27.47 22.46 17-3013 Mechanical Drafters 20 22.11 19.48 23.43 21.73	15-1152	Computer Network Support Specialists	30	29.87	18.78	35.42	26.47
17-1022 Surveyors 20 31.82 23.88 35.79 32.90 17-2041 Chemical Engineers 10 41.27 35.18 44.32 42.42 17-2051 Civil Engineers 30 39.10 29.95 43.68 37.94 17-2071 Electrical Engineers 40 37.22 28.84 41.42 36.02 17-2081 Environmental Engineers NA 41.15 35.48 43.99 42.30 17-2112 Industrial Engineers 40 37.90 28.93 42.38 36.98 17-2141 Mechanical Engineers 70 47.93 36.88 53.46 44.29 17-3011 Architectural and Civil Drafters 30 24.19 17.62 27.47 22.46 17-3013 Mechanical Drafters 20 22.11 19.48 23.43 21.73							
17-2041 Chemical Engineers 10 41.27 35.18 44.32 42.42 17-2051 Civil Engineers 30 39.10 29.95 43.68 37.94 17-2071 Electrical Engineers 40 37.22 28.84 41.42 36.02 17-2081 Environmental Engineers NA 41.15 35.48 43.99 42.30 17-2112 Industrial Engineers 40 37.90 28.93 42.38 36.98 17-2141 Mechanical Engineers 70 47.93 36.88 53.46 44.29 17-3011 Architectural and Civil Drafters 30 24.19 17.62 27.47 22.46 17-3013 Mechanical Drafters 20 22.11 19.48 23.43 21.73	<u>17-0000</u>	Architecture and Engineering Occupations	490	35.65	20.04	43.45	35.17
17-2051 Civil Engineers 30 39.10 29.95 43.68 37.94 17-2071 Electrical Engineers 40 37.22 28.84 41.42 36.02 17-2081 Environmental Engineers NA 41.15 35.48 43.99 42.30 17-2112 Industrial Engineers 40 37.90 28.93 42.38 36.98 17-2141 Mechanical Engineers 70 47.93 36.88 53.46 44.29 17-3011 Architectural and Civil Drafters 30 24.19 17.62 27.47 22.46 17-3013 Mechanical Drafters 20 22.11 19.48 23.43 21.73	17-1022	Surveyors	20	31.82	23.88	35.79	32.90
17-2071 Electrical Engineers 40 37.22 28.84 41.42 36.02 17-2081 Environmental Engineers NA 41.15 35.48 43.99 42.30 17-2112 Industrial Engineers 40 37.90 28.93 42.38 36.98 17-2141 Mechanical Engineers 70 47.93 36.88 53.46 44.29 17-3011 Architectural and Civil Drafters 30 24.19 17.62 27.47 22.46 17-3013 Mechanical Drafters 20 22.11 19.48 23.43 21.73	17-2041	Chemical Engineers	10	41.27	35.18	44.32	42.42
17-2081 Environmental Engineers NA 41.15 35.48 43.99 42.30 17-2112 Industrial Engineers 40 37.90 28.93 42.38 36.98 17-2141 Mechanical Engineers 70 47.93 36.88 53.46 44.29 17-3011 Architectural and Civil Drafters 30 24.19 17.62 27.47 22.46 17-3013 Mechanical Drafters 20 22.11 19.48 23.43 21.73	17-2051	Civil Engineers	30	39.10	29.95	43.68	37.94
17-2112 Industrial Engineers 40 37.90 28.93 42.38 36.98 17-2141 Mechanical Engineers 70 47.93 36.88 53.46 44.29 17-3011 Architectural and Civil Drafters 30 24.19 17.62 27.47 22.46 17-3013 Mechanical Drafters 20 22.11 19.48 23.43 21.73	17-2071	Electrical Engineers	40	37.22	28.84	41.42	36.02
17-2141 Mechanical Engineers 70 47.93 36.88 53.46 44.29 17-3011 Architectural and Civil Drafters 30 24.19 17.62 27.47 22.46 17-3013 Mechanical Drafters 20 22.11 19.48 23.43 21.73	17-2081	Environmental Engineers	NA	41.15	35.48	43.99	42.30
17-3011 Architectural and Civil Drafters 30 24.19 17.62 27.47 22.46 17-3013 Mechanical Drafters 20 22.11 19.48 23.43 21.73	17-2112	Industrial Engineers	40	37.90	28.93	42.38	36.98
17-3013 Mechanical Drafters 20 22.11 19.48 23.43 21.73	17-2141	Mechanical Engineers	70	47.93	36.88	53.46	44.29
	17-3011	Architectural and Civil Drafters	30	24.19	17.62	27.47	22.46
17-3022 Civil Engineering Technicians 40 19.66 15.05 21.96 18.54	17-3013	Mechanical Drafters	20	22.11	19.48	23.43	21.73
	17-3022	Civil Engineering Technicians	40	19.66	15.05	21.96	18.54

CODE	OCCUPATIONAL TITLES	Empl	(\$)Mean	(\$)Entry	(\$)Exp	(\$)Median
17-3031	Surveying and Mapping Technicians	30	16.16	13.59	17.45	16.66
19-0000	Life, Physical, and Social Science Occupations	220	29.28	16.38	35.73	26.00
19-2041	Environmental Scientists and Specialists, Including Health	30	29.93	25.15	32.33	26.99
19-3051	Urban and Regional Planners	NA	22.34	18.63	24.20	22.27
	· · · · · · · · · · · · · · · · · · ·					
21-0000	Community and Social Services Occupations	970	20.66	14.59	23.70	19.61
21-1011	Substance Abuse and Behavioral Disorder Counselors	NA	22.85	14.91	26.83	20.50
21-1012	Educational, Guidance, School, and Vocational Counselors	100	31.49	24.14	35.16	33.12
21-1021	Child, Family, and School Social Workers	140	19.91	15.84	21.95	19.24
21-1022	Healthcare Social Workers	120	23.05	18.38	25.39	22.36
21-1023	Mental Health and Substance Abuse Social Workers	NA	21.34	17.17	23.43	19.95
21-1093	Social and Human Service Assistants	70	15.88	12.71	17.47	16.28
21-1094	Community Health Workers	20	14.92	12.84	15.96	14.35
21-1099	Community and Social Service Specialists, All Other	80	15.23	9.72	17.98	16.35
21-2011	Clergy	10	25.09	21.27	26.99	23.34
<u>23-0000</u>	<u>Legal Occupations</u>	450	37.71	20.92	46.10	28.04
23-1011	Lawyers	140	59.46	38.23	70.08	55.23
23-1023	Judges, Magistrate Judges, and Magistrates	30	60.11	37.35	71.48	40.32
23-2011	Paralegals and Legal Assistants	200	23.71	19.15	26.00	24.05
23-2099	Legal Support Workers, All Other	NA	29.68	24.72	32.16	28.46
<u>25-0000</u>	Education, Training, and Library Occupations	4,540	22.60	11.38	28.20	22.22
25-1072	Nursing Instructors and Teachers, Postsecondary	50	77,098	67,444	81,924	74,314
25-2011	Preschool Teachers, Except Special Education	310	10.95	9.24	11.80	10.71
25-3098	Substitute Teachers	NA	12.20	9.88	13.36	12.61
25-4021	Librarians	80	25.36	16.98	29.56	23.19
25-4031	Library Technicians	30	13.12	10.42	14.47	12.72
25-9021	Farm and Home Management Advisors	120	22.55	18.22	24.72	22.05
25-9031	Instructional Coordinators	130	29.98	21.70	34.12	32.42
25-9041	Teacher Assistants	470	25,104	18,061	28,626	25,264

27-1024 Graphic Designers 50 19.90 15.35 22.17 18.36 27-1025 Interior Designers 40 23.86 13.96 28.81 17.52 27-1026 Merchandise Displayers and Window Trimmers NA 16.61 12.92 18.45 16.57 27-2012 Producers and Directors 130 33,723 23,296 38,935 29,699 27-3031 Public Relations Specialists 20 29.17 19.37 34.07 29.09 29-000 Healthcare Practitioners and Technical Occupations 4,910 35.88 16.66 45.49 29.50 29-1011 Chiropractors 20 41.07 21.15 51.04 43.20 29-1021 Dentists, General 30 111.10 70.54 N/A 91.66 29-1041 Optometrists 30 28.76 22.26 32.02 29.56 29-1042 Detitians and Nutritionists 30 28.76 22.26 32.02 29.56 29-1041 Optom	CODE	OCCUPATIONAL TITLES	Empl	(\$)Mean	(\$)Entry	(\$)Exp	(\$)Median
27-1023 Floral Designers 30 10.63 8.29 11.80 9.05 27-1024 Graphic Designers 50 19.90 15.35 22.17 18.36 27-1025 Interior Designers 40 23.86 13.96 28.81 17.52 27-1026 Merchandise Displayers and Window Trimmers NA 16.61 12.92 18.45 16.55 27-2012 Producers and Directors 10 26.88 19.72 30.47 27.02 27-2022 Coaches and Scouts 130 33.723 23.298 38.935 29.69 27-3031 Public Relations Specialists 20 29.17 19.37 34.07 29.95 29-1012 Chiriporactors 20 41.07 21.15 51.04 43.22 29-1012 Dentists, General 30 111.10 70.54 N/A 91.66 29-1021 Dentists, General 30 28.76 22.26 32.02 29.5 29-1041 Optometrists 30 <t< td=""><td></td><td></td><td></td><td></td><td></td><td></td><td></td></t<>							
27-1024 Graphic Designers 50 19.90 15.35 22.17 18.36 27-1025 Interior Designers 40 23.86 11.96 28.81 17.52 27-1026 Merchandise Displayers and Window Trimmers NA 16.61 12.92 18.45 16.55 27-2012 Producers and Directors 130 26.88 19.72 30.47 27.02 27-2022 Coaches and Scouts 130 33,723 23,298 38,935 29,692 27-3031 Public Relations Specialists 20 29.17 19.37 34.07 29.95 29-000 Healthcare Practitioners and Technical Occupations 4,910 35.88 16.66 45.49 29.56 29-1011 Chiropractors 20 41.07 21.15 51.04 48.20 29-1021 Dentists, General 30 111.10 70.54 N/A 91.66 29-1041 Optometrists 30 28.76 22.26 32.02 29.56 29-1042 Pation and Su	-						
27-1025 Interior Designers 40 23.86 13.96 28.81 17.55 27-1026 Merchandise Displayers and Window Trimmers NA 16.61 12.92 18.45 16.57 27-2012 Producers and Directors 10 26.88 19.72 30.47 27.02 27-2022 Coaches and Scouts 130 33,723 23.298 38,935 29,692 27-3031 Public Relations Specialists 20 29.17 19.37 34.07 29.93 29-000 Healthcare Practitioners and Technical Occupations 4,910 35.88 16.66 45.49 29.56 29-1011 Chiropractors 20 41.07 21.15 51.04 43.22 29-1021 Dentists, General 30 111.10 70.54 N/A 91.66 29-1031 Dietitians and Nutritionists 30 28.76 22.26 32.02 29.56 29-1042 Dentests, General 30 111.10 70.54 N/A 91.64 29-1045 <td< td=""><td></td><td>•</td><td></td><td></td><td></td><td></td><td>9.05</td></td<>		•					9.05
27-1026 Merchandise Displayers and Window Trimmers NA 16.61 12.92 18.45 16.57 27-2012 Producers and Directors 10 26.88 19.72 30.47 27.00 27-2022 Coaches and Scouts 130 33,723 23,928 38,935 29,935 27-3031 Public Relations Specialists 20 29.17 19.37 34.07 29.93 29-000 Healthcare Practitioners and Technical Occupations 4,910 35.88 16.66 45.49 29.55 29-1011 Chiropractors 20 41.07 21.15 51.04 43.22 29-1021 Dentists, General 30 111.10 70.54 N/A 49.16 29-1041 Optometrists 30 28.76 22.26 32.02 29.56 29-1042 Potometrists NA 49.40 41.90 53.16 44.38 29-1043 Districtions and Surgeons and Gynecologists NA 109.41 60.25 N/A 29-1062 Featility and Gene							18.36
27-2012 Producers and Directors 10 26.88 19.72 30.47 27.02 27-2022 Coaches and Scouts 130 33,723 23,298 38,935 29,694 27-3031 Public Relations Specialists 20 29.17 19.37 34.07 29.93 29-000 Healthcare Practitioners and Technical Occupations 4,910 35.88 16.66 45.49 29.50 29-1011 Chiropractors 20 41.07 21.15 51.04 43.22 29-1021 Dentists, General 30 111.10 70.54 N/A 41.66 29-1031 Dietitians and Nutritionists 30 28.76 22.26 32.02 29.52 29-1041 Optometrists NA 49.40 41.90 53.16 44.30 29-1062 Family and General Practitioners 90 80.92 43.56 99.60 75.00 29-1062 Family and General Practitioners 90 80.92 43.56 99.60 75.00 29-1062 <td< td=""><td></td><td>-</td><td></td><td></td><td></td><td></td><td>17.53</td></td<>		-					17.53
27-2022 Coaches and Scouts 130 33,723 23,298 38,935 29,694 27-3031 Public Relations Specialists 20 29.17 19.37 34.07 29.93 29-0000 Healthcare Practitioners and Technical Occupations 4,910 35.88 16.66 45.49 29.55 29-1011 Chiropractors 20 41.07 21.15 51.04 43.20 29-1021 Dentists, General 30 111.10 70.54 N/A 91.66 29-1031 Dietitians and Nutritionists 30 28.76 22.26 32.02 29.52 29-1041 Optometrists NA 49.40 41.90 53.16 44.30 29-1042 Family and General Practitioners 90 80.92 43.56 99.60 75.00 29-1064 Obstetricians and Gynecologists NA 109.41 60.25 N/A 94.22 29-1067 Surgeons 50 112.99 84.04 N/A 92.86 29-1067 Physicians and S							
27-3031 Public Relations Specialists 20 29.17 19.37 34.07 29.93 29-0000 Healthcare Practitioners and Technical Occupations 4,910 35.88 16.66 45.49 29.56 29-1011 Chiropractors 20 41.07 21.15 51.04 43.22 29-1021 Dentists, General 30 111.10 70.54 N/A 91.66 29-1031 Dietitians and Nutritionists 30 28.76 22.26 32.02 29.54 29-1041 Optometrists NA 49.40 41.90 53.16 44.33 29-1042 Pempting and General Practitioners 90 80.92 43.56 99.60 75.00 29-1046 Obstetricians and Gynecologists NA 109.41 60.25 N/A 94.22 29-1067 Pediatricians, General NA 62.74 49.80 69.21 56.40 29-1068 Pulysician Assistants 40 53.30 42.40 58.75 53.83 29-1071 P							27.05
29-0000 Healthcare Practitioners and Technical Occupations 4,910 35.88 16.66 45.49 29.56 29-1011 Chiropractors 20 41.07 21.15 51.04 43.20 29-1021 Dentists, General 30 111.10 70.54 N/A 91.66 29-1031 Dietitians and Nutritionists 30 28.76 22.26 32.02 29.52 29-1041 Optometrists NA 49.40 41.90 53.16 44.38 29-1062 Family and General Practitioners 90 80.92 43.56 99.60 75.00 29-1064 Obstetricians and Gynecologists NA 109.41 60.25 N/A 94.2 29-1065 Pediatricians, General NA 62.74 49.80 69.21 56.40 29-1069 Physicians and Surgeons, All Other 130 129.34 N/A N/A 94.50 29-1071 Physician Assistants 40 53.30 42.40 58.75 53.82 29-1122 O							29,694
29-1011 Chiropractors 20 41.07 21.15 51.04 43.20 29-1021 Dentists, General 30 111.10 70.54 N/A 91.60 29-1031 Diettians and Nutritionists 30 28.76 22.26 32.02 29.5 29-1040 Optometrists NA 49.40 41.90 53.16 44.38 29-1062 Family and General Practitioners 90 80.92 43.56 99.60 75.00 29-1065 Fediatricians and Gynecologists NA 109.41 60.25 N/A 94.22 29-1065 Pediatricians, General NA 62.74 49.80 69.21 56.40 29-1067 Surgeons 50 112.99 84.04 N/A 92.86 29-1069 Physicians and Surgeons, All Other 130 129.34 N/A N/A 94.55 29-1071 Physician Assistants 40 53.30 42.40 58.75 53.60 29-1122 Pocupational Therapists 80	27-3031	Public Relations Specialists	20	29.17	19.37	34.07	29.93
29-1011 Chiropractors 20 41.07 21.15 51.04 43.20 29-1021 Dentists, General 30 111.10 70.54 N/A 91.60 29-1031 Diettians and Nutritionists 30 28.76 22.26 32.02 29.5 29-1040 Optometrists NA 49.40 41.90 53.16 44.38 29-1062 Family and General Practitioners 90 80.92 43.56 99.60 75.00 29-1065 Fediatricians and Gynecologists NA 109.41 60.25 N/A 94.22 29-1065 Pediatricians, General NA 62.74 49.80 69.21 56.40 29-1067 Surgeons 50 112.99 84.04 N/A 92.86 29-1069 Physicians and Surgeons, All Other 130 129.34 N/A N/A 94.55 29-1071 Physician Assistants 40 53.30 42.40 58.75 53.60 29-1122 Pocupational Therapists 80							
29-1021 Dentists, General 30 111.10 70.54 N/A 91.66 29-1031 Dietitians and Nutritionists 30 28.76 22.26 32.02 29.54 29-1041 Optometrists NA 49.40 41.90 53.16 44.36 29-1062 Family and General Practitioners 90 80.92 43.56 99.60 75.00 29-1064 Obstetricians and Gynecologists NA 109.41 60.25 N/A 94.2° 29-1065 Pediatricians, General NA 62.74 49.80 69.21 56.40 29-1067 Surgeons 50 112.99 84.04 N/A 92.86 29-1069 Physician Sand Surgeons, All Other 130 129.34 N/A N/A 99.28 29-1067 Physician Assistants 40 53.30 42.40 58.75 53.80 29-1071 Physician Assistants 40 53.30 42.40 58.75 53.80 29-1122 Occupational Therapists <t< td=""><td></td><td>Healthcare Practitioners and Technical Occupations</td><td>4,910</td><td>35.88</td><td>16.66</td><td>45.49</td><td>29.56</td></t<>		Healthcare Practitioners and Technical Occupations	4,910	35.88	16.66	45.49	29.56
29-1031 Dietitians and Nutritionists 30 28.76 22.26 32.02 29.56 29-1041 Optometrists NA 49.40 41.90 53.16 44.36 29-1062 Family and General Practitioners 90 80.92 43.56 99.60 75.00 29-1064 Obstetricians and Gynecologists NA 109.41 60.25 N/A 94.2° 29-1065 Pediatricians, General NA 62.74 49.80 69.21 56.40 29-1067 Surgeons 50 112.99 84.04 N/A 92.80 29-1069 Physicians and Surgeons, All Other 130 129.34 N/A N/A 92.80 29-1071 Physician Assistants 40 53.30 42.40 58.75 53.83 29-1122 Occupational Therapists 40 53.30 42.40 58.75 53.83 29-1123 Physical Therapists 80 46.28 34.91 51.97 42.26 29-1126 Respiratory Therapists	29-1011	Chiropractors	20	41.07	21.15	51.04	43.20
29-1041 Optometrists NA 49.40 41.90 53.16 44.33 29-1062 Family and General Practitioners 90 80.92 43.56 99.60 75.00 29-1064 Obstetricians and Gynecologists NA 109.41 60.25 N/A 94.22 29-1065 Pediatricians, General NA 62.74 49.80 69.21 56.40 29-1067 Surgeons 50 112.99 84.04 N/A 92.86 29-1069 Physicians and Surgeons, All Other 130 129.34 N/A N/A 94.56 29-1071 Physician Assistants 40 53.30 42.40 58.75 53.82 29-1122 Occupational Therapists 20 41.57 32.31 46.20 42.66 29-1123 Physical Therapists 80 46.28 34.91 51.97 42.25 29-1126 Respiratory Therapists 70 27.96 21.97 30.96 27.76 29-1127 Speech-Language Pathologists	29-1021	Dentists, General	30	111.10	70.54	N/A	91.66
29-1062 Family and General Practitioners 90 80.92 43.56 99.60 75.00 29-1064 Obstetricians and Gynecologists NA 109.41 60.25 N/A 94.22 29-1065 Pediatricians, General NA 62.74 49.80 69.21 56.40 29-1067 Surgeons 50 112.99 84.04 N/A 99.60 29-1069 Physicians and Surgeons, All Other 130 129.34 N/A N/A 94.50 29-1071 Physician Assistants 40 53.30 42.40 58.75 53.82 29-1122 Occupational Therapists 20 41.57 32.31 46.20 42.60 29-1123 Physical Therapists 80 46.28 34.91 51.97 42.26 29-1126 Respiratory Therapists 70 27.96 21.97 30.96 27.76 29-1127 Speech-Language Pathologists NA 41.40 32.57 45.82 41.07 29-1131 Veterinarians 40 56.89 41.30 64.68 60.86 29-1141	29-1031	Dietitians and Nutritionists	30	28.76	22.26	32.02	29.54
29-1064 Obstetricians and Gynecologists NA 109.41 60.25 N/A 94.22 29-1065 Pediatricians, General NA 62.74 49.80 69.21 56.40 29-1067 Surgeons 50 112.99 84.04 N/A 92.86 29-1069 Physicians and Surgeons, All Other 130 129.34 N/A N/A 94.50 29-1071 Physician Assistants 40 53.30 42.40 58.75 53.82 29-1122 Occupational Therapists 20 41.57 32.31 46.20 42.60 29-1123 Physical Therapists 80 46.28 34.91 51.97 42.26 29-1126 Respiratory Therapists 70 27.96 21.97 30.96 27.76 29-1127 Speech-Language Pathologists NA 41.40 32.57 45.82 41.07 29-1131 Veterinarians 40 56.89 41.30 64.68 60.86 29-1141 Registered Nurses 1,720 33.43 25.07 37.61 32.85 29-1151	29-1041	Optometrists	NA	49.40	41.90	53.16	44.38
29-1065 Pediatricians, General NA 62.74 49.80 69.21 56.44 29-1067 Surgeons 50 112.99 84.04 N/A 92.86 29-1069 Physicians and Surgeons, All Other 130 129.34 N/A N/A 94.50 29-1071 Physician Assistants 40 53.30 42.40 58.75 53.82 29-1122 Occupational Therapists 20 41.57 32.31 46.20 42.67 29-1123 Physical Therapists 80 46.28 34.91 51.97 42.25 29-1126 Respiratory Therapists 70 27.96 21.97 30.96 27.76 29-1127 Speech-Language Pathologists NA 41.40 32.57 45.82 41.07 29-1131 Veterinarians 40 56.89 41.30 64.68 60.86 29-1141 Registered Nurses 1,720 33.43 25.07 37.61 32.85 29-1151 Nurse Anesthetists NA	29-1062	Family and General Practitioners	90	80.92	43.56	99.60	75.00
29-1067 Surgeons 50 112.99 84.04 N/A 92.86 29-1069 Physicians and Surgeons, All Other 130 129.34 N/A N/A 94.50 29-1071 Physician Assistants 40 53.30 42.40 58.75 53.82 29-1122 Occupational Therapists 20 41.57 32.31 46.20 42.67 29-1123 Physical Therapists 80 46.28 34.91 51.97 42.25 29-1126 Respiratory Therapists 70 27.96 21.97 30.96 27.76 29-1127 Speech-Language Pathologists NA 41.40 32.57 45.82 41.07 29-1131 Veterinarians 40 56.89 41.30 64.68 60.86 29-1141 Registered Nurses 1,720 33.43 25.07 37.61 32.86 29-1151 Nurse Anesthetists NA 78.91 72.36 82.19 81.49 29-2011 Medical and Clinical Laboratory Technologists 90 29.27 22.93 32.44 28.64 29-2012<	29-1064	Obstetricians and Gynecologists	NA	109.41	60.25	N/A	94.21
29-1069 Physicians and Surgeons, All Other 130 129.34 N/A N/A 94.50 29-1071 Physician Assistants 40 53.30 42.40 58.75 53.82 29-1122 Occupational Therapists 20 41.57 32.31 46.20 42.67 29-1123 Physical Therapists 80 46.28 34.91 51.97 42.25 29-1126 Respiratory Therapists 70 27.96 21.97 30.96 27.76 29-1127 Speech-Language Pathologists NA 41.40 32.57 45.82 41.07 29-1131 Veterinarians 40 56.89 41.30 64.68 60.86 29-1141 Registered Nurses 1,720 33.43 25.07 37.61 32.86 29-1151 Nurse Anesthetists NA 78.91 72.36 82.19 81.48 29-21171 Nurse Practitioners 80 49.00 37.24 54.88 47.84 29-2011 Medical and Clinical Laboratory Technologists 90 29.27 22.93 32.44 28.64 29-2012 Medical and Clinical Laboratory Technologists 40 17.85 13.69 19.93 17.03	29-1065	Pediatricians, General	NA	62.74	49.80	69.21	56.40
29-1071 Physician Assistants 40 53.30 42.40 58.75 53.82 29-1122 Occupational Therapists 20 41.57 32.31 46.20 42.62 29-1123 Physical Therapists 80 46.28 34.91 51.97 42.25 29-1126 Respiratory Therapists 70 27.96 21.97 30.96 27.76 29-1127 Speech-Language Pathologists NA 41.40 32.57 45.82 41.07 29-1131 Veterinarians 40 56.89 41.30 64.68 60.86 29-1141 Registered Nurses 1,720 33.43 25.07 37.61 32.89 29-1151 Nurse Anesthetists NA 78.91 72.36 82.19 81.49 29-1171 Nurse Practitioners 80 49.00 37.24 54.88 47.84 29-2011 Medical and Clinical Laboratory Technologists 90 29.27 22.93 32.44 28.64 29-2012 Medical and Clinical Laboratory Technicians 40 17.85 13.69 19.93 17.03 </td <td>29-1067</td> <td>Surgeons</td> <td>50</td> <td>112.99</td> <td>84.04</td> <td>N/A</td> <td>92.86</td>	29-1067	Surgeons	50	112.99	84.04	N/A	92.86
29-1122 Occupational Therapists 20 41.57 32.31 46.20 42.67 29-1123 Physical Therapists 80 46.28 34.91 51.97 42.25 29-1126 Respiratory Therapists 70 27.96 21.97 30.96 27.76 29-1127 Speech-Language Pathologists NA 41.40 32.57 45.82 41.07 29-1131 Veterinarians 40 56.89 41.30 64.68 60.86 29-1141 Registered Nurses 1,720 33.43 25.07 37.61 32.86 29-1151 Nurse Anesthetists NA 78.91 72.36 82.19 81.46 29-1171 Nurse Practitioners 80 49.00 37.24 54.88 47.84 29-2011 Medical and Clinical Laboratory Technologists 90 29.27 22.93 32.44 28.64 29-2012 Medical and Clinical Laboratory Technicians 40 17.85 13.69 19.93 17.03	29-1069	Physicians and Surgeons, All Other	130	129.34	N/A	N/A	94.50
29-1123 Physical Therapists 80 46.28 34.91 51.97 42.25 29-1126 Respiratory Therapists 70 27.96 21.97 30.96 27.76 29-1127 Speech-Language Pathologists NA 41.40 32.57 45.82 41.07 29-1131 Veterinarians 40 56.89 41.30 64.68 60.86 29-1141 Registered Nurses 1,720 33.43 25.07 37.61 32.89 29-1151 Nurse Anesthetists NA 78.91 72.36 82.19 81.49 29-1171 Nurse Practitioners 80 49.00 37.24 54.88 47.84 29-2011 Medical and Clinical Laboratory Technologists 90 29.27 22.93 32.44 28.64 29-2012 Medical and Clinical Laboratory Technicians 40 17.85 13.69 19.93 17.03	29-1071	Physician Assistants	40	53.30	42.40	58.75	53.82
29-1126 Respiratory Therapists 70 27.96 21.97 30.96 27.76 29-1127 Speech-Language Pathologists NA 41.40 32.57 45.82 41.07 29-1131 Veterinarians 40 56.89 41.30 64.68 60.86 29-1141 Registered Nurses 1,720 33.43 25.07 37.61 32.89 29-1151 Nurse Anesthetists NA 78.91 72.36 82.19 81.49 29-1171 Nurse Practitioners 80 49.00 37.24 54.88 47.84 29-2011 Medical and Clinical Laboratory Technologists 90 29.27 22.93 32.44 28.64 29-2012 Medical and Clinical Laboratory Technicians 40 17.85 13.69 19.93 17.03	29-1122	Occupational Therapists	20	41.57	32.31	46.20	42.61
29-1127 Speech-Language Pathologists NA 41.40 32.57 45.82 41.07 29-1131 Veterinarians 40 56.89 41.30 64.68 60.86 29-1141 Registered Nurses 1,720 33.43 25.07 37.61 32.89 29-1151 Nurse Anesthetists NA 78.91 72.36 82.19 81.49 29-1171 Nurse Practitioners 80 49.00 37.24 54.88 47.84 29-2011 Medical and Clinical Laboratory Technologists 90 29.27 22.93 32.44 28.64 29-2012 Medical and Clinical Laboratory Technicians 40 17.85 13.69 19.93 17.03	29-1123	Physical Therapists	80	46.28	34.91	51.97	42.25
29-1131 Veterinarians 40 56.89 41.30 64.68 60.86 29-1141 Registered Nurses 1,720 33.43 25.07 37.61 32.89 29-1151 Nurse Anesthetists NA 78.91 72.36 82.19 81.49 29-1171 Nurse Practitioners 80 49.00 37.24 54.88 47.84 29-2011 Medical and Clinical Laboratory Technologists 90 29.27 22.93 32.44 28.64 29-2012 Medical and Clinical Laboratory Technicians 40 17.85 13.69 19.93 17.03	29-1126	Respiratory Therapists	70	27.96	21.97	30.96	27.76
29-1141 Registered Nurses 1,720 33.43 25.07 37.61 32.89 29-1151 Nurse Anesthetists NA 78.91 72.36 82.19 81.49 29-1171 Nurse Practitioners 80 49.00 37.24 54.88 47.84 29-2011 Medical and Clinical Laboratory Technologists 90 29.27 22.93 32.44 28.64 29-2012 Medical and Clinical Laboratory Technicians 40 17.85 13.69 19.93 17.03	29-1127	Speech-Language Pathologists	NA	41.40	32.57	45.82	41.07
29-1151 Nurse Anesthetists NA 78.91 72.36 82.19 81.49 29-1171 Nurse Practitioners 80 49.00 37.24 54.88 47.84 29-2011 Medical and Clinical Laboratory Technologists 90 29.27 22.93 32.44 28.64 29-2012 Medical and Clinical Laboratory Technicians 40 17.85 13.69 19.93 17.03	29-1131	Veterinarians	40	56.89	41.30	64.68	60.86
29-1171 Nurse Practitioners 80 49.00 37.24 54.88 47.84 29-2011 Medical and Clinical Laboratory Technologists 90 29.27 22.93 32.44 28.64 29-2012 Medical and Clinical Laboratory Technicians 40 17.85 13.69 19.93 17.03	29-1141	Registered Nurses	1,720	33.43	25.07	37.61	32.89
29-2011 Medical and Clinical Laboratory Technologists 90 29.27 22.93 32.44 28.64 29-2012 Medical and Clinical Laboratory Technicians 40 17.85 13.69 19.93 17.03	29-1151	Nurse Anesthetists	NA	78.91	72.36	82.19	81.49
29-2012 Medical and Clinical Laboratory Technicians 40 17.85 13.69 19.93 17.03	29-1171	Nurse Practitioners	80	49.00	37.24	54.88	47.84
	29-2011	Medical and Clinical Laboratory Technologists	90	29.27	22.93	32.44	28.64
·	29-2012	, , , , , , , , , , , , , , , , , , , ,	40	17.85	13.69	19.93	17.03
/ U	29-2021	Dental Hygienists	60	37.19	32.78	39.39	37.48
, ,			80				31.89

CODE	OCCUPATIONAL TITLES	Empl	(\$)Mean	(\$)Entry	(\$)Exp	(\$)Median
29-2032	Diagnostic Medical Sonographers	30	34.15	28.86	36.79	33.99
29-2032	Nuclear Medicine Technologists	10	36.78	30.23	40.05	36.80
29-2033	Radiologic Technologists and Technicians	130	30.78	22.33	34.29	29.13
29-2034	Magnetic Resonance Imaging Technologists	40	33.12	24.75	37.30	33.24
29-2033	Emergency Medical Technicians and Paramedics	460	15.98	11.41	18.26	14.38
29-2041	Pharmacy Technicians	250	12.92	10.38	14.19	12.60
29-2055	Surgical Technologists	60	19.12	16.02	20.68	18.30
29-2056	Veterinary Technologists and Technicians	50	15.63	11.64	17.63	14.40
29-2061	Licensed Practical and Licensed Vocational Nurses		21.14			21.20
29-2061		410 70	17.48	17.72 12.38	22.85 20.03	14.99
	Medical Records and Health Information Technicians					
29-2081	Opticians, Dispensing	50	18.64	15.55	20.18	18.98 17.01
29-2099	Health Technologists and Technicians, All Other	60	17.59	15.49	18.64	
29-9011	Occupational Health and Safety Specialists	40	31.22	19.58	37.04	30.10
24 0000	Healthcare Support Occupations	2,370	13.51	10.41	15.06	12.83
<u>31-0000</u>		·				
31-1011	Home Health Aides	450	11.28	10.40	11.72	10.81
31-1014	Nursing Assistants	1,080	13.01	10.45	14.29	13.03
31-1015	Orderlies	20	12.41	9.56	13.84	11.82
31-2021	Physical Therapist Assistants	30	24.97	20.98	26.96	25.00
31-2022	Physical Therapist Aides	60	11.90	10.40	12.65	11.18
31-9011	Massage Therapists	30	25.39	16.01	30.08	24.44
31-9091	Dental Assistants	60	19.97	16.56	21.68	20.07
31-9092	Medical Assistants	450	14.09	11.66	15.31	13.87
31-9093	Medical Equipment Preparers	30	15.51	12.31	17.11	14.84
31-9094	Medical Transcriptionists	20	17.04	14.42	18.35	16.66
31-9096	Veterinary Assistants and Laboratory Animal Caretakers	60	14.00	9.93	16.03	12.47
<u>33-0000</u>	Protective Service Occupations	1,410	19.28	11.25	23.30	17.28
33-1012	First-Line Supervisors of Police and Detectives	50	42.06	31.88	47.15	43.03
33-1099	First-Line Supervisors of Protective Service Workers, All Other	30	19.54	11.49	23.56	19.63
33-3051	Police and Sheriff's Patrol Officers	320	27.73	18.61	32.29	27.05
33-9032	Security Guards	210	11.66	9.08	12.95	11.13

CODE	OCCUPATIONAL TITLES	Empl	(\$)Mean	(\$)Entry	(\$)Exp	(\$)Median
33-9092	Lifeguards, Ski Patrol, and Other Recreational Protective Service Workers	200	12.10	8.57	13.86	12.64
	<u> </u>					
<u>35-0000</u>	Food Preparation and Serving-Related Occupations	10,460	10.69	8.13	11.96	9.68
35-1011	Chefs and Head Cooks	50	22.62	16.00	25.94	22.72
35-1012	First-Line Supervisors of Food Preparation and Serving Workers	810	17.41	11.24	20.50	16.78
35-2011	Cooks, Fast Food	NA	8.52	8.06	8.76	8.74
35-2012	Cooks, Institution and Cafeteria	590	13.74	12.13	14.55	13.67
35-2014	Cooks, Restaurant	1,030	11.96	9.75	13.07	11.76
35-2015	Cooks, Short Order	100	11.03	10.46	11.32	10.81
35-2021	Food Preparation Workers	840	10.12	8.16	11.09	9.52
35-3011	Bartenders	380	9.15	8.11	9.66	8.92
35-3021	Combined Food Preparation and Serving Workers, Including Fast Food	2,290	9.00	8.14	9.43	8.79
35-3022	Counter Attendants, Cafeteria, Food Concession, and Coffee Shop	340	8.70	8.10	9.00	8.77
35-3031	Waiters and Waitresses	2,340	10.35	8.14	11.45	10.01
35-3041	Food Servers, Nonrestaurant	NA	9.19	8.07	9.76	9.00
35-9011	Dining Room and Cafeteria Attendants and Bartender Helpers	240	8.23	8.15	8.27	8.61
35-9021	Dishwashers	480	9.68	8.12	10.46	9.84
35-9031	Hosts and Hostesses, Restaurant, Lounge, and Coffee Shop	540	8.74	8.12	9.04	8.81
37-0000	Building and Grounds Cleaning and Maintenance Occupations	3,600	12.79	8.45	14.96	11.62
37-1011	First-Line Supervisors of Housekeeping and Janitorial Workers	120	19.20	15.31	21.14	19.82
37-1012	First-Line Supervisors of Landscaping and Groundskeeping Workers	120	22.89	18.60	25.03	21.49
37-2011	Janitors and Cleaners, Except Maids and Housekeeping Cleaners	1,350	11.77	8.16	13.58	10.55
37-2012	Maids and Housekeeping Cleaners	710	11.08	8.14	12.56	10.69
37-2021	Pest Control Workers	80	16.89	13.58	18.54	16.65
37-3011	Landscaping and Groundskeeping Workers	1,200	12.96	9.35	14.77	11.54
	, and a second of the second o	,				
39-0000	Personal Care and Service Occupations	1,380	N/A	N/A	N/A	N/A
39-1021	First-Line Supervisors of Personal Service Workers	100	24.27	16.82	28.00	25.15
39-2021	Nonfarm Animal Caretakers	80	9.35	8.13	9.95	8.82
39-3091	Amusement and Recreation Attendants	160	9.38	8.14	10.01	9.00
39-4031	Morticians, Undertakers, and Funeral Directors	30	28.45	19.36	32.99	30.46
- 1						

CODE	OCCUPATIONAL TITLES	Empl	(\$)Mean	(\$)Entry	(\$)Exp	(\$)Median
39-5092	Manicurists and Pedicurists	30	15.21	9.79	17.92	13.54
39-5093	Shampooers	60	8.97	8.19	9.36	8.92
39-9011	Childcare Workers	NA	9.79	8.10	10.63	9.13
39-9021	Personal Care Aides	100	10.41	10.09	10.57	10.58
39-9031	Fitness Trainers and Aerobics Instructors	NA	16.11	9.31	19.51	15.66
39-9032	Recreation Workers	140	12.81	8.78	14.83	11.82
<u>41-0000</u>	Sales and Related Occupations	9,130	16.34	8.42	20.31	12.11
41-1011	First-Line Supervisors of Retail Sales Workers	1,010	22.69	12.87	27.60	20.90
41-1012	First-Line Supervisors of Non-Retail Sales Workers	60	39.24	28.50	44.61	37.52
41-2011	Cashiers	2,220	9.86	8.23	10.68	9.32
41-2021	Counter and Rental Clerks	240	13.48	9.50	15.47	12.68
41-2022	Parts Salespersons	240	14.33	10.19	16.41	14.20
41-2031	Retail Salespersons	3,880	14.03	8.25	16.92	11.01
41-3011	Advertising Sales Agents	50	24.14	15.10	28.66	21.83
41-3031	Securities, Commodities, and Financial Services Sales Agents	40	42.84	14.86	56.83	26.43
41-3041	Travel Agents	30	16.43	13.30	18.00	16.29
41-3099	Sales Representatives, Services, All Other	310	26.26	14.97	31.90	24.02
41-4011	Sales Reps., Wholesale and Manuf., Technical and Scientific Products	120	40.71	27.22	47.46	40.22
41-4012	Sales Reps., Wholesale and Manuf., Except Tech. and Scientific Products	510	26.41	13.63	32.80	23.87
41-9011	Demonstrators and Product Promoters	NA	12.25	9.79	13.48	11.20
41-9022	Real Estate Sales Agents	160	27.11	17.11	32.11	28.26
41-9099	Sales and Related Workers, All Other	NA	14.95	9.14	17.85	13.05
43-0000	Office and Administrative Support Occupations	10,230	15.80	10.62	18.40	14.70
43-1011	First-Line Supervisors of Office and Administrative Support Workers	610	24.26	16.90	27.94	23.25
43-2011	Switchboard Operators, Including Answering Service	40	11.04	8.64	12.23	10.89
43-3011	Bill and Account Collectors	40	15.85	10.94	18.31	14.29
43-3021	Billing and Posting Clerks and Machine Operators	290	16.65	12.23	18.86	16.31
43-3031	Bookkeeping, Accounting, and Auditing Clerks	1,140	18.28	13.46	20.69	18.40
43-3051	Payroll and Timekeeping Clerks	50	15.76	11.59	17.85	14.18
43-3061	Procurement Clerks	60	14.20	10.62	15.99	13.49

CODE	OCCUPATIONAL TITLES	Empl	(\$)Mean	(\$)Entry	(\$)Exp	(\$)Median
43-3071	Tellers	400	13.24	10.32	14.70	12.72
43-4031	Court, Municipal, and License Clerks	170	16.30	13.15	17.87	16.31
43-4051	Customer Service Representatives	600	14.54	10.52	16.55	14.09
43-4071	File Clerks	50	14.35	10.29	16.38	14.01
43-4081	Hotel, Motel, and Resort Desk Clerks	300	12.35	8.60	14.23	11.21
43-4111	Interviewers, Except Eligibility and Loan	140	15.78	12.44	17.45	15.02
43-4121	Library Assistants, Clerical	100	10.72	8.19	11.98	10.21
43-4131	Loan Interviewers and Clerks	160	15.22	10.44	17.61	14.45
43-4141	New Accounts Clerks	70	16.16	14.24	17.12	16.35
43-4151	Order Clerks	70	13.69	9.76	15.65	13.37
43-4161	Human Resources Assistants, Except Payroll and Timekeeping	60	16.42	13.07	18.10	16.03
43-4171	Receptionists and Information Clerks	460	11.54	9.57	12.53	11.35
43-5021	Couriers and Messengers	20	11.94	8.12	13.85	12.76
43-5031	Police, Fire, and Ambulance Dispatchers	40	15.90	12.60	17.54	15.97
43-5032	Dispatchers, Except Police, Fire, and Ambulance	120	17.30	13.76	19.07	17.12
43-5041	Meter Readers, Utilities	10	23.11	19.29	25.02	21.80
43-5051	Postal Service Clerks	60	24.45	19.04	27.16	26.72
43-5052	Postal Service Mail Carriers	240	24.69	19.42	27.33	26.39
43-5061	Production, Planning, and Expediting Clerks	80	20.91	14.70	24.02	20.57
43-5071	Shipping, Receiving, and Traffic Clerks	350	14.19	10.93	15.82	13.65
43-5081	Stock Clerks and Order Fillers	1,070	11.79	8.54	13.42	11.98
43-5111	Weighers, Measurers, Checkers, and Samplers, Recordkeeping	50	13.99	10.42	15.77	13.06
43-6011	Executive Secretaries and Executive Administrative Assistants	60	25.42	19.46	28.40	25.47
43-6012	Legal Secretaries	NA	22.51	15.34	26.09	21.66
43-6013	Medical Secretaries	770	15.01	11.17	16.93	14.83
43-6014	Secretaries and Administrative Assistants, Except Legal, Medical, and Executive	1,080	16.81	12.40	19.01	16.41
43-9021	Data Entry Keyers	70	14.24	11.42	15.65	13.57
43-9041	Insurance Claims and Policy Processing Clerks	NA	21.25	13.88	24.93	21.00
43-9051	Mail Clerks and Mail Machine Operators, Except Postal Service	30	12.27	9.42	13.69	11.98
43-9061	Office Clerks, General	1,070	13.27	9.37	15.22	12.87
43-9199	Office and Administrative Support Workers, All Other	90	17.14	13.31	19.06	17.20

CODE	OCCUPATIONAL TITLES	Empl	(\$)Mean	(\$)Entry	(\$)Exp	(\$)Median
45-0000	Farming, Fishing, and Forestry Occupations	400	14.47	9.76	16.82	12.73
45-1011	First-Line Supervisors of Farming, Fishing, and Forestry Workers	30	24.24	19.16	26.78	23.16
45-2091	Agricultural Equipment Operators	40	12.28	9.60	13.62	11.14
45-2092	Farmworkers and Laborers, Crop, Nursery, and Greenhouse	30	14.30	10.87	16.01	15.10
45-2093	Farmworkers, Farm, Ranch, and Aquacultural Animals	150	11.33	9.84	12.08	11.02
<u>47-0000</u>	Construction and Extraction Occupations	3,110	19.27	12.89	22.46	17.65
47-1011	First-Line Supervisors of Construction Trades and Extraction Workers	250	27.50	19.86	31.32	26.30
47-2021	Brickmasons and Blockmasons	NA	21.64	17.56	23.68	21.65
47-2031	Carpenters	540	18.96	14.62	21.14	17.70
47-2051	Cement Masons and Concrete Finishers	60	18.59	13.22	21.27	16.06
47-2061	Construction Laborers	590	15.57	11.22	17.75	14.74
47-2071	Paving, Surfacing, and Tamping Equipment Operators	NA	19.59	14.80	21.98	20.33
47-2073	Operating Engineers and Other Construction Equipment Operators	260	18.58	13.21	21.27	16.96
47-2111	Electricians	250	24.59	17.14	28.31	24.19
47-2121	Glaziers	NA	17.83	14.03	19.73	17.27
47-2141	Painters, Construction and Maintenance	60	15.32	13.30	16.34	14.71
47-2152	Plumbers, Pipefitters, and Steamfitters	100	25.51	18.37	29.08	23.51
47-2211	Sheet Metal Workers	160	21.05	16.60	23.27	20.59
47-3013	HelpersElectricians	140	12.42	8.13	14.57	12.98
47-3019	Helpers, Construction Trades, All Other	NA	14.27	13.27	14.78	13.94
47-4011	Construction and Building Inspectors	90	24.15	17.12	27.67	23.69
47-4051	Highway Maintenance Workers	10	19.30	15.67	21.11	18.67
47-4099	Construction and Related Workers, All Other	70	16.16	12.03	18.23	14.83
47-5021	Earth Drillers, Except Oil and Gas	40	22.47	18.42	24.49	21.82
<u>49-0000</u>	Installation, Maintenance, and Repair Occupations	3,200	20.74	13.79	24.21	19.22
49-1011	First-Line Supervisors of Mechanics, Installers, and Repairers	250	32.17	22.79	36.86	29.36
49-2011	Computer, Automated Teller, and Office Machine Repairers	NA	15.24	9.80	17.97	12.57
49-2094	Electrical and Electronics Repairers, Commercial and Industrial Equipment	40	21.08	18.21	22.51	21.01
49-3021	Automotive Body and Related Repairers	60	21.27	13.71	25.04	22.77
49-3023	Automotive Service Technicians and Mechanics	320	17.57	12.74	19.99	17.73

CODE	OCCUPATIONAL TITLES	Empl	(\$)Mean	(\$)Entry	(\$)Exp	(\$)Median
49-3031	Bus and Truck Mechanics and Diesel Engine Specialists	90	21.79	18.18	23.59	21.58
49-3041	Farm Equipment Mechanics and Service Technicians	80	18.11	13.57	20.38	19.09
49-3042	Mobile Heavy Equipment Mechanics, Except Engines	110	21.40	16.00	24.10	20.72
49-3053	Outdoor Power Equipment and Other Small Engine Mechanics	50	16.44	14.36	17.49	16.59
49-9021	Heating, Air Conditioning, and Refrigeration Mechanics and Installers	460	22.87	17.85	25.39	22.46
49-9031	Home Appliance Repairers	20	16.75	13.34	18.46	14.45
49-9041	Industrial Machinery Mechanics	230	20.29	15.52	22.67	19.62
49-9062	Medical Equipment Repairers	10	25.24	21.06	27.33	24.45
49-9071	Maintenance and Repair Workers, General	720	17.93	14.60	19.60	17.26
49-9095	Manufactured Building and Mobile Home Installers	NA	14.61	10.69	16.57	15.27
49-9098	HelpersInstallation, Maintenance, and Repair Workers	130	11.18	10.05	11.75	11.02
49-9099	Installation, Maintenance, and Repair Workers, All Other	NA	15.11	9.64	17.85	14.10
<u>51-0000</u>	Production Occupations	6,540	14.38	9.64	16.76	12.71
51-1011	First-Line Supervisors of Production and Operating Workers	400	27.14	19.67	30.88	26.65
51-2041	Structural Metal Fabricators and Fitters	NA	18.17	13.76	20.37	17.47
51-2092	Team Assemblers	40	15.60	10.13	18.33	15.65
51-2099	Assemblers and Fabricators, All Other	50	11.93	9.74	13.03	12.02
51-3011	Bakers	90	11.45	8.68	12.84	11.31
51-3021	Butchers and Meat Cutters	70	19.76	15.08	22.10	19.98
51-3022	Meat, Poultry, and Fish Cutters and Trimmers	2,840	11.49	9.29	12.58	11.55
51-3023	Slaughterers and Meat Packers	420	10.98	9.07	11.93	10.75
51-3092	Food Batchmakers	NA	10.68	8.54	11.75	10.59
51-3099	Food Processing Workers, All Other	180	12.25	9.85	13.46	12.62
51-4021	Extruding and Drawing Machine Operators and Tenders, Metal and Plastic	50	14.96	9.04	17.93	13.81
51-4031	Cutting, Punching, and Press Machine Operators, Metal and Plastic	40	17.08	13.76	18.75	17.27
51-4041	Machinists	100	21.14	16.79	23.31	19.60
51-4072	Molding, Coremaking, and Casting Machine Operators, Metal and Plastic	NA	13.84	9.64	15.95	12.34
51-4121	Welders, Cutters, Solderers, and Brazers	100	18.21	13.19	20.72	17.61
51-5112	Printing Press Operators	50	17.12	10.68	20.34	14.98
51-6011	Laundry and Dry-Cleaning Workers	70	10.68	8.93	11.55	10.61
51-7042	Woodworking Machine Setters, Operators, and Tenders, Except Sawing	50	14.49	12.11	15.68	14.20

CODE	OCCUPATIONAL TITLES	Empl	(\$)Mean	(\$)Entry	(\$)Exp	(\$)Median
51-8031	Water and Wastewater Treatment Plant and System Operators	100	18.70	13.71	21.20	18.45
51-9011	Chemical Equipment Operators and Tenders	160	20.36	15.49	22.80	19.68
51-9023	Mixing and Blending Machine Setters, Operators, and Tenders	20	14.72	13.54	15.31	14.16
51-9061	Inspectors, Testers, Sorters, Samplers, and Weighers	400	15.36	10.62	17.72	13.77
51-9122	Painters, Transportation Equipment	20	18.84	15.85	20.34	18.16
51-9192	Cleaning, Washing, and Metal Pickling Equipment Operators and Tenders	150	11.58	9.36	12.70	11.03
51-9198	HelpersProduction Workers	30	12.98	11.03	13.96	13.24
<u>53-0000</u>	Transportation and Material Moving Occupations	4,920	14.53	9.44	17.07	13.35
53-1021	First-Line Supervisors of Helpers, Laborers, and Material Movers, Hand	90	24.18	17.87	27.34	22.94
53-1031	First-Line Supervisors of Transportation and Vehicle Operators	120	28.02	22.11	30.98	26.95
53-3022	Bus Drivers, School or Special Client	480	14.42	10.61	16.33	14.66
53-3031	Driver/Sales Workers	200	12.11	8.19	14.07	9.58
53-3032	Heavy and Tractor-Trailer Truck Drivers	1,170	18.27	14.02	20.40	17.86
53-3033	Light Truck or Delivery Services Drivers	440	11.69	8.23	13.41	11.70
53-3041	Taxi Drivers and Chauffeurs	70	14.90	9.77	17.46	13.37
53-3099	Motor Vehicle Operators, All Other	40	12.06	8.16	14.01	11.42
53-5021	Captains, Mates, and Pilots of Water Vessels	20	34.52	22.21	40.68	34.33
53-7032	Excavating and Loading Machine and Dragline Operators	30	22.84	16.34	26.09	21.00
53-7051	Industrial Truck and Tractor Operators	110	13.47	8.51	15.95	12.70
53-7061	Cleaners of Vehicles and Equipment	60	10.48	8.20	11.63	10.04
53-7062	Laborers and Freight, Stock, and Material Movers, Hand	1,300	11.36	9.30	12.39	11.02
53-7064	Packers and Packagers, Hand	440	11.00	8.71	12.14	10.87
53-7081	Refuse and Recyclable Material Collectors	110	16.90	12.38	19.16	15.86

ACKNOWLEDGEMENTS

This report uses the data derived from the Occupational Employment Statistics (OES) program.

The data were gathered and analyzed by our OES team:

Kim Johnstone, Labor Market Information Supervisor
Joylynn Munn, Senior Labor Market Analyst
Mark Wallner, Labor Market Analyst
Michelle Thompson, Labor Market Analyst
Kristie Manley, Editor & Production Coordinator, created the layout of the publication.

We would like to express our appreciation to all of the employers who participated in the survey; without their support, this publication would not be possible. If you need additional information about this or other publications, contact our office at:

Delaware Department of Labor
Office of Occupational & Labor Market Information
19 West Lea Blvd.
Wilmington, DE 19802
(302) 761-8069 (800) 452-1589

All publications are available online at www.delawareworks.com/oolmi



Delaware Department of Labor
Office of Occupational & Labor Market Information
19 West Lea Boulevard
Wilmington, Delaware 19802
www.DelawareWorks.com/oolmi