

receptionist health programmer ations assistant computations developer data office epresentative chief

# DELAWARE MODELLA MODEL

**Occupational Employment Statistics** 

coordinator specialist agent sales associate software team engineer

Delaware Department of Labor Office of Occupational & Labor Market Information Patrice Gilliam-Johnson, Ph.D., Secretary

# Table of Contents

### **INTRODUCTION**

Annual Mean Wages and Employment for the Highest and Lowest Paying Major Occupational Groups	3
Annual Mean Wages and Employment for the Highest and Lowest Paying Major Occupational Groups	24
KENT COUNTY WAGE DATA  Annual Mean Wages and Employment for the Highest and Lowest Paying Major Occupational Groups	43
SUSSEX COUNTY WAGE DATA  Annual Mean Wages and Employment for the Highest and Lowest Paying Major Occupational Groups	56

**ACKNOWLEDGEMENTS** 

inside back cover

#### **INTRODUCTION**

The Occupational Employment Statistics (OES) program is a cooperative effort of the U.S. Bureau of Labor Statistics (BLS) and the Office of Occupational and Labor Market Information (OOLMI) in the Delaware Department of Labor. As outlined in more detail below, BLS developed the procedures and methodology, while OOLMI conducts the survey and tabulates the responses. A software program developed by the North Carolina State Employment Security Commission is used to produce the wage and employment estimates. This means that these estimates are not official BLS estimates, but in most cases they are identical to the official BLS estimates. When they differ, it is by miniscule amounts. We do not use the official BLS estimates because they are not provided for Sussex or New Castle Counties, only *Kent County (because it is a single-county* metropolitan statistical area).

The OES program has ordinarily used three years of survey data, in order to increase reliability. Beginning in 2003, data collection was done twice per year, with half the sample surveyed in the spring and half in the fall. Wage estimates are now updated

once per year, after the results from the spring survey are available. The estimates in this publication were derived from surveys conducted from the fall of 2012 through the spring of 2015. Data from years prior to 2015 were updated to expected 2015 values using national cost index factors.

The survey universe is all employers covered by the state Unemployment Insurance program, both private and public. This covers about 92 percent of the state's workers. Self-employed, some non-profit organizations, and most agricultural employees are excluded. All establishments (units) with 250 or more employees are automatically included in the survey, while those with fewer employees are randomly sampled for inclusion in the survey. The smallest units have the lowest probability of selection. Details are provided in the table below.

Response rates averaged 75 percent over the four years of the survey. Non-responding units have data imputed to them by means of a hot-

deck "nearest neighbor" technique. This method finds the responding establishment (donor) which most closely resembles the non-responding establishment, based on industry, size class, and area. The donor's data are then imputed to the non-responding unit.

Occupations are classified using the Standard Occupational Classification (SOC) system, which consists of 22 major groups, 97 minor groups, 461 broad occupations, and 840 detailed occupations. This publication does not provide data on all of the detailed occupations, as some are not employed in the state, and others were reported by too few employers to pass confidentiality restrictions. More information regarding the SOC system and occupational definitions can be found on the BLS website, <a href="http://www.bls.gov/soc.">http://www.bls.gov/soc.</a>

Year	Survey Universe		Surv	vey Sample	Usab	le Response
	Units	Employment	Units	Employment	Units	Employment
2012	27,848	407,602	791	68,520	597	52,980
2013	28,264	414,577	1,517	93,123	1,165	68,032
2014	29,858	425,502	1,531	94,723	1,182	72,127
2015	30,742	436,063	744	35,920	571	24,331

Employers are not asked to supply exact wage rates for their employees. They are requested to indicate how many of their workers within each occupation are earning wages within each of the 12 ranges listed below. Conversion between hourly and annual wages is based on a 40 hour week, 52 week year (2,080 hours per year). Some occupations, for instance teachers, typically work a different schedule. Only annual

and production bonuses), tips, longevity pay, on-call pay, and portal-to-portal pay. Not included are back pay, overtime pay, severance pay, shift differentials, premium pay for holidays or weekends, meal and lodging allowances, uniform allowances, non-production bonuses, profit sharing distributions, or stock bonuses.

Although a wide variety of statistics are

estimated from the raw data, we publish only five: the employment level (EMPL) for all employers in the area (state or county), including those not in the survey; the (average) wage mean (MEAN); the median wage (MEDIAN), where half the workers in an occupation make less than, and the other half more than; and entry-level (ENTRY) and experienced

(EXP) wage rates. NA in the employment field means that the employment estimate does not meet publishability standards, but the wage estimates do. N/A in one of the wage fields signifies that a large portion of the responses are in the highest, unbounded wage category and a valid wage estimate is

not possible. When all the wage estimates for an occupation do not meet standards, no estimates for the occupation are published.

To determine entry and experienced wage rates, an occupation's wage distribution is divided into thirds. The mean of the lowest third is the entry-level wage rate. The mean of the highest two-thirds is the experienced wage rate. It is important to note that employers are not requested to supply information on their workers' amount of experience.

uuuuuu) Vhat this report is abo	of: This form each for in-	hander should be seen	diana and man		f the con			_		ent of		*	OMR N	nn.Approve s. 1220-00			
What this report is about this page. Next, please pro in them 3, printed directly above Please see our website at http by occupation.	vide the information require your establishment name	ested beginning on page 1 e. The instructions on page	for the emplo	yees who s plain how t including a	oprovide display	uring or in the info	received rmation al, state	pay for and mel	the pay tropolita	period th n area en	at inclus	sed the ent and	velerere wage e	ce date stimates	- 1		
Deer 3 as of the refer Operating: Go Temporarity ck employees pain worked for pay in the reply en- Permanently or address at the	sed during the referent d for work during the re , report "0" in section 4 elope provided. ut of business as of top.	atus of the location(s) in farm 37  ce period: Report data c ference period. If no em of this page and return: /: Return the for and address below, the	nly for ployees the form m to the	S main	t form as sloyment the any re chedule EFEREI ANE DO DHN DO EPORT O BOX IILMING	# 4232 WCE DA E, OFFI IE MAS FOR: 9965	diwar o cocco-c TE: Ma ICE MG ONRY I	y 12,20 R NC	sears at z.	loyees de	ght con	ner of th	e tabel.	Please			
New Name: New Address: 2 Our records show that yo	ur main products or servi	ces are related to those products or services on the	[	Enter Inci	uil or par Vorkers o Vorkers s	od that is ber here t-time pa in paid la sasigned	ncluded I	the refer	Do No • Con emp	t Include tractors a sloyees n aid family	in Item	porary a sur payre	igency	ring			
ESTABLISHMENTS PR FINSHING CONCRETI ELEMENTS OF NONRI GROUT AND/OR SHOT NEW WORK ADDITION	III 10 238112 4222 8.86 00000158 8.86 00000158 III AND	DURING AND RUCTURAL PERFORMING RK MAY INCLUDE		Do atl	ase tell me:	ted firms and staff ses reports us who	ted abo	e work Enter r	Wor of a Word one of a word on a wo	nincorpo kers not a imployme cation? of location	rietors, rated fir covened int insur	and par ma by sance	iata.	FOR OFFICE USE ONL	٦.	E \$100 00 and 0 seri	Tr Empli
		-															
					A	0	С	D	E	F	G	н	1	J	К	L	F
		ı															
					A	В	С	D	E	F	G	н	-1	J	К	L	Ī
		1															
					A	0	С	D	E	F	G	н	1	J	К	L	
																	L
					A	8	С	D	E	F	G	н	1	J	К	L	Ē
					L												L
					A		С	D	E	F	G	н	1	J	К	L	F
																Ш	L
	FOR PITE CHI	1		CE Code		and Dreate		Finder		Date Sev				Total			

(Occupational Employment Report sample)

Range	Hourly Wage	Annual Wage
A	Under \$9.25	Under \$19,240
В	\$9.25 to \$11.74	\$19,240 to \$24,439
С	\$11.75 to \$14.74	\$24,440 to \$30,679
D	\$14.75 to \$18.74	\$30,680 to \$38,999
Е	\$18.75 to \$23.99	\$39,000 to \$49,919
F	\$24.00 to \$30.24	\$49,920 to \$62,919
G	\$30.25 to \$38.49	\$62,920 to \$80,079
Н	\$38.50 to \$48.99	\$80,080 to \$101,919
I	\$49.00 to \$61.99	\$101,920 to \$128,959
J	\$62.00 to \$78.74	\$128,960 to \$163,799
K	\$78.75 to \$99.99	\$163,800 to \$207,999
L	\$100.00 and over	\$208,000 and over

wages are reported for these occupations. In the wage tables, these are printed in **bold** type. The table above shows the wage ranges used in the 2015 survey.

Wages include base rate, cost-of-living allowances, hazardous duty pay, incentive pay (including commissions, piece rates,

# Statewide

receptionist health programmer

s assistant computer

services data officer

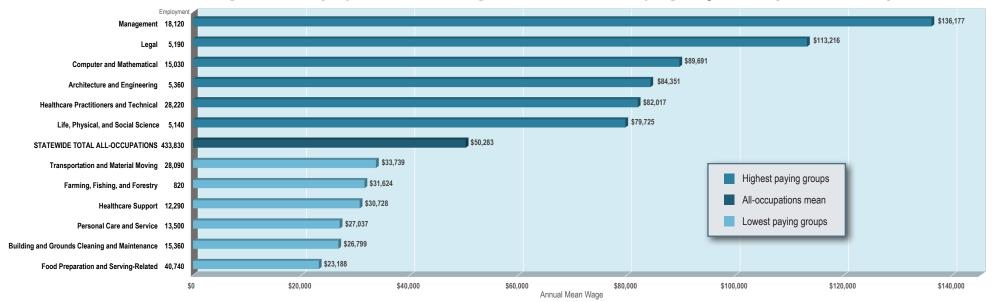
veloper fin
tor consultant
thnician clerk partner
nalyst marke
Ve payroll
coordinator specialist su
sales associate software
engineer

Delaware Wages 2015

https://lmi.delawareworks.com

### STATEWIDE

#### Annual Mean Wages and Employment for the Highest and Lowest Paying Major Occupational Groups



#### Annual Mean Wages and Employment for the Highest and Lowest Paying Occupations

SOC	OCCUPATIONAL TITLE	(\$)Annual Mean	Empl
29-1064	Obstetricians and Gynecologists	\$247,544	110
29-1067	Surgeons	\$243,922	100
29-1021	Dentists, General	\$227,157	330
29-1069	Physicians and Surgeons, All Other	\$206,452	1,480
29-1063	Internists, General	\$196,570	100
11-9121	Natural Sciences Managers	\$189,464	490
00-0000	STATEWIDE TOTAL ALL-OCCUPATIONS	\$50,283	433,830
35-9031	Hosts and Hostesses, Restaurant, Lounge, and Coffee Shop	\$18,958	1,750
51-6021	Pressers, Textile, Garment, and Related Materials	\$18,922	50
31-9095	Pharmacy Aides	\$18,775	NA
35-2011	Cooks, Fast Food	\$18,556	650
39-5093	Shampooers	\$18,463	350
35-9011	Dining Room and Cafeteria Attendants and Bartender Helpers	\$18,109	770

soc	OCCUPATIONAL TITLE	Empl	(\$)Mean	(\$)Entry	(\$)Exp	(\$)Median
00-0000	Total all occupations	433,830	24.17	10.44	31.04	18.15
<u>11-0000</u>	Management Occupations	18,120	65.47	36.11	80.15	58.11
11-1021	General and Operations Managers	4,270	69.41	38.40	84.92	57.87
11-2011	Advertising and Promotions Managers	NA	70.32	50.45	80.25	68.20
11-2021	Marketing Managers	790	75.73	48.58	89.30	72.53
11-2022	Sales Managers	800	83.01	48.34	100.35	73.53
11-2031	Public Relations and Fundraising Managers	180	68.95	44.59	81.13	65.41
11-3011	Administrative Services Managers	680	52.93	35.76	61.52	49.50
11-3021	Computer and Information Systems Managers	1,210	76.41	51.95	88.64	72.18
11-3031	Financial Managers	2,150	76.80	49.37	90.51	68.27
11-3051	Industrial Production Managers	340	66.02	42.23	77.91	56.51
11-3061	Purchasing Managers	130	65.94	49.94	73.94	67.73
11-3071	Transportation, Storage, and Distribution Managers	330	64.02	44.91	73.58	62.65
11-3111	Compensation and Benefits Managers	40	72.66	47.33	85.33	63.39
11-3121	Human Resources Managers	390	66.10	43.50	77.39	60.62
11-3131	Training and Development Managers	70	59.35	43.11	67.46	55.44
11-9021	Construction Managers	430	51.85	37.79	58.88	50.33
11-9031	Education Administrators, Preschool and Childcare Center/Program	220	24.84	18.31	28.10	23.17
11-9032	Education Administrators, Elementary and Secondary School	820	107,883	85,660	118,995	110,278
11-9033	Education Administrators, Postsecondary	340	69.54	41.45	83.59	58.96
11-9039	Education Administrators, All Other	50	54.65	32.05	65.96	44.41
11-9041	Architectural and Engineering Managers	480	69.24	52.71	77.51	66.87
11-9051	Food Service Managers	390	34.20	22.05	40.27	29.96
11-9061	Funeral Service Managers	40	48.59	33.59	56.09	42.86
11-9071	Gaming Managers	10	46.23	32.46	53.12	48.54
11-9081	Lodging Managers	90	33.49	22.72	38.87	28.91
11-9111	Medical and Health Services Managers	740	55.60	38.16	64.33	49.31
11-9121	Natural Sciences Managers	490	91.09	60.95	106.16	84.63
11-9131	Postmasters and Mail Superintendents	40	36.34	30.28	39.38	36.28
11-9141	Property, Real Estate, and Community Association Managers	380	33.65	19.63	40.67	27.86
11-9151	Social and Community Service Managers	760	31.47	24.62	34.90	30.09
11-9199	Managers, All Other	900	64.55	38.58	77.53	58.48

SOC	OCCUPATIONAL TITLE	Empl	(\$)Mean	(\$)Entry	(\$)Ехр	(\$)Median
<u>13-0000</u>	Business and Financial Operations Occupations	27,630	36.49	22.52	43.48	32.92
13-1022	Wholesale and Retail Buyers, Except Farm Products	200	26.87	19.02	30.79	26.51
13-1023	Purchasing Agents, Except Wholesale, Retail, and Farm Products	770	33.89	21.85	39.91	32.20
13-1031	Claims Adjusters, Examiners, and Investigators	570	33.40	23.95	38.12	33.04
13-1032	Insurance Appraisers, Auto Damage	NA	29.03	27.02	30.03	28.45
13-1041	Compliance Officers	950	35.30	20.49	42.70	31.70
13-1051	Cost Estimators	1,080	33.11	22.20	38.56	31.29
13-1071	Human Resources Specialists	2,000	29.73	19.28	34.96	27.41
13-1075	Labor Relations Specialists	340	28.42	15.38	34.95	30.42
13-1111	Management Analysts	2,000	40.08	24.92	47.66	36.28
13-1121	Meeting, Convention, and Event Planners	220	23.59	14.93	27.91	22.11
13-1131	Fundraisers	260	26.00	17.59	30.21	25.19
13-1141	Compensation, Benefits, and Job Analysis Specialists	170	36.48	24.05	42.69	33.14
13-1151	Training and Development Specialists	950	34.08	22.16	40.05	32.04
13-1161	Market Research Analysts and Marketing Specialists	1,920	37.30	24.26	43.82	35.11
13-1199	Business Operations Specialists, All Other	1,360	33.55	22.46	39.09	33.31
13-2011	Accountants and Auditors	5,580	37.77	24.08	44.62	34.77
13-2021	Appraisers and Assessors of Real Estate	190	28.81	20.06	33.18	26.46
13-2031	Budget Analysts	120	34.48	24.23	39.61	33.87
13-2041	Credit Analysts	1,120	34.31	18.66	42.13	26.49
13-2051	Financial Analysts	3,220	41.13	24.58	49.41	33.96
13-2052	Personal Financial Advisors	700	54.14	28.40	67.01	48.27
13-2053	Insurance Underwriters	390	31.69	19.51	37.78	29.08
13-2061	Financial Examiners	NA	42.86	27.02	50.78	36.90
13-2071	Credit Counselors	130	20.38	16.85	22.14	19.34
13-2072	Loan Officers	1,000	35.92	23.04	42.36	33.24
13-2081	Tax Examiners and Collectors, and Revenue Agents	110	29.76	19.78	34.75	27.86
13-2099	Financial Specialists, All Other	680	33.58	24.32	38.21	31.16
<u>15-0000</u>	Computer and Mathematical Occupations	15,030	43.12	27.51	50.93	42.36
15-1121	Computer Systems Analysts	3,520	45.51	31.34	52.60	44.97
15-1122	Information Security Analysts	420	46.99	32.49	54.25	46.03

SOC	OCCUPATIONAL TITLE	Empl	(\$)Mean	(\$)Entry	(\$)Exp	(\$)Median
15-1131	Computer Programmers	980	40.11	29.00	45.67	36.97
15-1132	Software Developers, Applications	2,900	46.43	33.70	52.79	45.95
15-1133	Software Developers, Systems Software	NA NA	55.29	42.91	61.48	55.00
15-1134	Web Developers	360	37.97	24.78	44.57	37.61
15-1141	Database Administrators	510	41.58	27.10	48.82	40.14
15-1142	Network and Computer Systems Administrators	1,090	36.77	24.94	42.69	33.56
15-1143	Computer Network Architects	650	53.96	37.46	62.21	53.19
15-1151	Computer User Support Specialists	1,500	26.51	19.14	30.20	25.28
15-1152	Computer Network Support Specialists	610	33.48	20.87	39.78	29.89
15-1199	Computer Occupations, All Other	NA	36.51	26.02	41.76	35.96
15-2011	Actuaries	70	48.54	30.65	57.48	47.99
15-2031	Operations Research Analysts	780	43.67	29.71	50.65	43.26
15-2041	Statisticians	130	49.97	31.59	59.17	46.91
<u>17-0000</u>	Architecture and Engineering Occupations	5,360	40.55	23.62	49.02	38.05
17-1011	Architects, Except Landscape and Naval	180	42.16	29.72	48.38	40.70
17-1012	Landscape Architects	40	31.75	21.24	37.00	23.40
17-1021	Cartographers and Photogrammetrists	10	25.71	20.85	28.14	27.56
17-1022	Surveyors	60	29.69	23.83	32.62	29.89
17-2011	Aerospace Engineers	NA	47.41	34.97	53.63	46.63
17-2031	Biomedical Engineers	20	41.30	26.12	48.90	44.24
17-2041	Chemical Engineers	530	58.23	37.04	68.83	57.84
17-2051	Civil Engineers	740	41.71	30.91	47.12	39.61
17-2071	Electrical Engineers	500	46.74	34.90	52.65	46.11
17-2081	Environmental Engineers	160	45.16	29.32	53.08	40.80
17-2111	Health and Safety Engineers	130	44.10	31.09	50.60	40.31
17-2112	Industrial Engineers	540	44.06	32.25	49.96	42.59
17-2131	Materials Engineers	30	44.55	31.61	51.02	43.01
17-2141	Mechanical Engineers	670	48.77	32.93	56.69	46.79
17-2199	Engineers, All Other	50	49.49	38.38	55.05	52.79
17-3011	Architectural and Civil Drafters	300	25.65	18.46	29.25	23.81
17-3012	Electrical and Electronics Drafters	70	29.04	19.10	34.01	30.67

soc	OCCUPATIONAL TITLE	Empl	(\$)Mean	(\$)Entry	(\$)Exp	(\$)Median
47.0040	M 1 : 1D 6	400	00.07	10.10	04.05	00.40
17-3013	Mechanical Drafters	180	29.27	19.10	34.35	26.10
17-3022	Civil Engineering Technicians	460	21.44	15.70	24.31	20.83
17-3023	Electrical and Electronics Engineering Technicians	160	26.17	18.82	29.84	26.51
17-3025	Environmental Engineering Technicians	40	22.74	15.71	26.26	20.99
17-3026	Industrial Engineering Technicians	70	28.39	22.17	31.50	28.50
17-3027	Mechanical Engineering Technicians	70	33.46	26.54	36.93	32.95
17-3029	Engineering Technicians, Except Drafters, All Other	30	24.83	16.26	29.12	22.79
17-3031	Surveying and Mapping Technicians	120	19.11	15.14	21.10	18.70
<u>19-0000</u>	Life, Physical, and Social Science Occupations	5,140	38.33	22.32	46.33	34.80
19-1013	Soil and Plant Scientists	90	24.54	20.38	26.61	23.13
19-1021	Biochemists and Biophysicists	180	41.77	26.32	49.50	39.64
19-1029	Biological Scientists, All Other	20	39.14	29.12	44.15	39.60
19-1031	Conservation Scientists	40	27.69	19.26	31.90	26.37
19-1032	Foresters	NA	27.16	22.27	29.60	27.54
19-2012	Physicists	30	50.99	23.92	64.52	32.29
19-2032	Materials Scientists	70	35.76	19.03	44.12	32.24
19-2042	Geoscientists, Except Hydrologists and Geographers	60	43.81	26.11	52.67	42.90
19-2043	Hydrologists	20	30.60	25.77	33.01	31.03
19-3011	Economists	30	35.86	26.71	40.44	32.45
19-3031	Clinical, Counseling, and School Psychologists	310	37.83	27.14	43.17	38.22
19-3051	Urban and Regional Planners	220	30.88	23.47	34.59	29.00
19-3093	Historians	20	28.70	24.02	31.04	27.24
19-3099	Social Scientists and Related Workers, All Other	40	33.07	23.83	37.70	32.28
19-4021	Biological Technicians	90	21.76	13.67	25.80	20.82
19-4031	Chemical Technicians	640	28.77	19.35	33.48	31.23
19-4061	Social Science Research Assistants	30	20.47	16.48	22.46	20.49
19-4091	Environmental Science and Protection Technicians, Including Health	160	18.41	14.49	20.36	17.89
19-4093	Forest and Conservation Technicians	10	15.53	11.14	17.73	12.18
19-4099	Life, Physical, and Social Science Technicians, All Other	120	25.28	18.41	28.71	24.78

21-1011 Su 21-1012 Ed 21-1013 Ma	ommunity and Social Services Occupations ubstance Abuse and Behavioral Disorder Counselors ducational, Guidance, School, and Vocational Counselors arriage and Family Therapists	7,190 320	21.26	14.57	2121	
21-1011 Su 21-1012 Ed 21-1013 Ma	ubstance Abuse and Behavioral Disorder Counselors ducational, Guidance, School, and Vocational Counselors	320			24.61	19.64
21-1013 Ma			19.84	15.45	22.04	18.29
	arriage and Family Theranists	1,040	29.48	19.87	34.29	30.77
04 4044 14	arriage and raining riferapists	260	24.60	22.41	25.70	24.49
21-1014 Me	ental Health Counselors	590	18.60	12.53	21.63	17.76
21-1015 Re	ehabilitation Counselors	NA	17.00	13.50	18.74	16.61
21-1019 Co	ounselors, All Other	80	13.58	10.21	15.27	12.37
21-1021 Ch	hild, Family, and School Social Workers	1,270	18.45	15.02	20.16	17.46
21-1022 He	ealthcare Social Workers	540	24.81	18.93	27.75	24.67
21-1023 Me	ental Health and Substance Abuse Social Workers	420	24.96	17.64	28.62	22.41
21-1029 So	ocial Workers, All Other	80	29.89	20.54	34.56	31.04
21-1091 He	ealth Educators	150	29.90	19.47	35.12	29.39
21-1093 So	ocial and Human Service Assistants	500	15.67	12.36	17.32	14.69
21-1094 Co	ommunity Health Workers	230	16.74	13.18	18.51	16.05
21-1099 Co	ommunity and Social Service Specialists, All Other	470	17.40	11.53	20.34	17.12
21-2011 Cle	lergy	70	27.71	20.00	31.57	25.02
23-0000 Le	egal Occupations	5,190	54.43	22.84	70.23	44.71
23-1011 La	awyers	2,970	73.24	41.83	88.94	64.58
23-1021 Ad	dministrative Law Judges, Adjudicators, and Hearing Officers	80	30.33	18.44	36.27	22.88
23-1022 Arl	rbitrators, Mediators, and Conciliators	20	18.55	16.01	19.82	17.46
23-1023 Ju	udges, Magistrate Judges, and Magistrates	120	65.80	38.86	79.27	40.37
23-2011 Pa	aralegals and Legal Assistants	1,350	26.63	19.44	30.22	24.11
23-2091 Co	ourt Reporters	60	24.26	13.58	29.60	26.86
23-2093 Tit	tle Examiners, Abstractors, and Searchers	NA	20.87	18.34	22.13	21.28
23-2099 Le	egal Support Workers, All Other	360	32.28	19.73	38.55	27.97
25-0000 Ed	ducation, Training, and Library Occupations	25,600	25.99	13.76	32.11	25.37
	usiness Teachers, Postsecondary	390	83,051	44,186	102,483	74,752
	omputer Science Teachers, Postsecondary	130	82,365	52,739	97,178	76,188
	athematical Science Teachers, Postsecondary	190	73,908	56,413	82,655	71,454
	hemistry Teachers, Postsecondary	70	77,237	51,917	89,897	72,238

soc	OCCUPATIONAL TITLE	Empl	(\$)Mean	(\$)Entry	(\$)Exp	(\$)Median
25-1066	Psychology Teachers, Postsecondary	60	78,129	44,496	94,946	73,497
25-1067	Sociology Teachers, Postsecondary	80	71,568	65,896	74,403	71,350
25-1071	Health Specialties Teachers, Postsecondary	240	87,723	59,638	101,766	73,769
25-1072	Nursing Instructors and Teachers, Postsecondary	330	86,530	63,983	97,803	78,165
25-1081	Education Teachers, Postsecondary	200	71,059	39,755	86,712	69,286
25-1111	Criminal Justice and Law Enforcement Teachers, Postsecondary	50	72,218	60,568	78,043	73,014
25-1112	Law Teachers, Postsecondary	NA	121,035	34,366	164,369	98,072
25-1113	Social Work Teachers, Postsecondary	100	74,269	58,243	82,282	72,755
25-1121	Art, Drama, and Music Teachers, Postsecondary	320	62,911	42,294	73,219	59,942
25-1123	English Language and Literature Teachers, Postsecondary	270	65,855	53,552	72,007	68,373
25-1125	History Teachers, Postsecondary	50	75,328	46,194	89,896	70,893
25-1194	Vocational Education Teachers, Postsecondary	300	25.85	17.01	30.27	25.51
25-1199	Postsecondary Teachers, All Other	80	56,450	37,195	66,077	55,650
25-2011	Preschool Teachers, Except Special Education	1,950	12.76	9.93	14.18	12.24
25-2012	Kindergarten Teachers, Except Special Education	680	59,280	44,900	66,470	58,538
25-2021	Elementary School Teachers, Except Special Education	4,360	60,246	42,466	69,136	58,853
25-2022	Middle School Teachers, Except Special and Career/Technical Education	2,650	59,459	44,742	66,818	58,760
25-2031	Secondary School Teachers, Except Special and Career/Technical Education	2,590	58,868	43,851	66,376	57,607
25-2052	Special Education Teachers, Kindergarten and Elementary School	1,320	63,704	49,548	70,782	61,922
25-2053	Special Education Teachers, Middle School	NA	68,132	44,686	79,855	69,746
25-2054	Special Education Teachers, Secondary School	290	62,198	50,728	67,933	61,830
25-2059	Special Education Teachers, All Other	100	70,824	53,621	79,426	70,051
25-3011	Adult Basic and Secondary Education and Literacy Teachers and Instructors	360	28.67	22.20	31.91	28.93
25-3021	Self-Enrichment Education Teachers	380	21.84	10.01	27.75	18.68
25-3097	Teachers and Instructors, All Other, Except Substitute Teachers	470	39,237	20,133	48,789	34,416
25-3098	Substitute Teachers	NA	12.50	10.06	13.72	11.75
25-4011	Archivists	NA	21.51	16.67	23.92	19.57
25-4012	Curators	60	26.95	18.98	30.93	25.13
25-4013	Museum Technicians and Conservators	80	20.53	13.82	23.88	16.55
25-4021	Librarians	470	32.85	22.85	37.85	33.71
25-4031	Library Technicians	240	18.93	13.14	21.83	18.62
25-9011	Audio-Visual and Multimedia Collections Specialists	70	20.26	13.69	23.54	18.98

soc	OCCUPATIONAL TITLE	Empl	(\$)Mean	(\$)Entry	(\$)Exp	(\$)Median
25-9021	Farm and Home Management Advisors	70	28.54	22.59	31.52	27.65
25-9031	Instructional Coordinators	740	32.48	21.56	37.93	32.82
25-9041	Teacher Assistants	3,150	28,456	20,475	32,446	28,747
25-9099	Education, Training, and Library Workers, All Other	150	17.49	11.51	20.48	15.36
<u>27-0000</u>	Arts, Design, Entertainment, Sports, and Media Occupations	3,720	22.82	11.17	28.65	20.21
27-1011	Art Directors	60	37.43	29.71	41.29	37.64
27-1014	Multimedia Artists and Animators	30	33.63	26.29	37.30	33.93
27-1023	Floral Designers	120	12.03	8.99	13.55	11.10
27-1024	Graphic Designers	390	25.16	17.32	29.09	24.32
27-1025	Interior Designers	150	24.49	12.01	30.73	20.40
27-1026	Merchandise Displayers and Window Trimmers	510	14.14	9.63	16.39	13.49
27-2012	Producers and Directors	100	30.52	24.48	33.54	31.38
27-2022	Coaches and Scouts	620	34,627	19,438	42,222	27,627
27-2023	Umpires, Referees, and Other Sports Officials	120	32,318	18,174	39,389	23,804
27-3022	Reporters and Correspondents	100	21.20	11.20	26.20	18.03
27-3031	Public Relations Specialists	560	31.09	19.20	37.04	28.15
27-3041	Editors	150	29.21	17.05	35.29	25.01
27-3042	Technical Writers	150	34.89	21.98	41.34	33.36
27-3043	Writers and Authors	60	30.47	15.24	38.09	27.66
27-3091	Interpreters and Translators	20	22.79	18.69	24.84	23.45
27-4021	Photographers	120	21.73	11.40	26.90	20.11
27-4031	Camera Operators, Television, Video, and Motion Picture	20	20.79	11.58	25.39	24.68
27-4099	Media and Communication Equipment Workers, All Other	10	33.74	26.83	37.20	33.05
29-0000	Healthcare Practitioners and Technical Occupations	28,220	39.43	19.89	49.20	32.66
29-1011	Chiropractors	110	56.73	43.87	63.16	56.54
29-1021	Dentists, General	330	109.21	62.78	132.42	N/A
29-1031	Dietitians and Nutritionists	170	29.77	21.59	33.86	29.49
29-1041	Optometrists	130	60.40	37.27	71.96	59.16
29-1051	Pharmacists	890	55.40	44.22	60.99	57.15
29-1062	Family and General Practitioners	490	79.32	51.68	93.13	79.15

soc	OCCUPATIONAL TITLE	Empl	(\$)Mean	(\$)Entry	(\$)Exp	(\$)Median
29-1063	Internists, General	100	94.51	48.15	117.68	N/A
29-1064	Obstetricians and Gynecologists	110	119.01	N/A	N/A	N/A
29-1065	Pediatricians, General	NA	71.67	48.03	83.50	71.28
29-1066	Psychiatrists	120	76.58	23.99	102.88	86.28
29-1067	Surgeons	100	117.27	N/A	N/A	N/A
29-1069	Physicians and Surgeons, All Other	1,480	99.26	36.70	130.53	N/A
29-1071	Physician Assistants	410	52.77	41.93	58.19	50.78
29-1081	Podiatrists	60	77.16	54.21	88.63	73.86
29-1122	Occupational Therapists	250	39.81	31.10	44.17	38.50
29-1123	Physical Therapists	660	40.16	30.84	44.82	39.06
29-1124	Radiation Therapists	60	43.20	31.70	48.95	44.15
29-1125	Recreational Therapists	90	18.76	15.73	20.28	17.51
29-1126	Respiratory Therapists	380	29.22	23.87	31.90	29.02
29-1127	Speech-Language Pathologists	440	34.36	23.94	39.57	32.88
29-1128	Exercise Physiologists	20	28.44	20.81	32.26	26.15
29-1131	Veterinarians	200	49.41	32.55	57.85	45.40
29-1141	Registered Nurses	10,370	34.33	27.15	37.92	34.16
29-1161	Nurse Midwives	40	42.89	35.42	46.63	43.47
29-1171	Nurse Practitioners	550	48.77	39.44	53.44	46.90
29-1181	Audiologists	NA	36.96	34.14	38.37	36.59
29-2011	Medical and Clinical Laboratory Technologists	440	30.99	24.98	33.99	31.68
29-2012	Medical and Clinical Laboratory Technicians	170	21.20	15.56	24.03	20.52
29-2021	Dental Hygienists	670	35.31	28.06	38.94	36.12
29-2031	Cardiovascular Technologists and Technicians	350	27.00	17.15	31.93	26.82
29-2032	Diagnostic Medical Sonographers	150	34.57	29.71	37.01	34.44
29-2033	Nuclear Medicine Technologists	80	37.08	31.99	39.62	36.42
29-2034	Radiologic Technologists and Technicians	610	28.86	22.60	32.00	28.24
29-2035	Magnetic Resonance Imaging Technologists	150	34.26	29.67	36.55	34.32
29-2041	Emergency Medical Technicians and Paramedics	1,460	17.97	12.75	20.57	16.72
29-2051	Dietetic Technicians	130	15.06	11.17	17.00	14.52
29-2052	Pharmacy Technicians	1,280	14.58	10.53	16.61	13.21
29-2055	Surgical Technologists	330	21.51	16.74	23.89	21.16

SOC	OCCUPATIONAL TITLE	Empl	(\$)Mean	(\$)Entry	(\$)Exp	(\$)Median
29-2056	Veterinary Technologists and Technicians	320	14.85	11.58	16.48	13.92
29-2057	Ophthalmic Medical Technicians	310	18.85	14.22	21.17	18.47
29-2061	Licensed Practical and Licensed Vocational Nurses	1,820	23.75	19.18	26.04	23.77
29-2071	Medical Records and Health Information Technicians	400	18.87	14.32	21.14	18.34
29-2081	Opticians, Dispensing	370	18.51	14.64	20.44	18.36
29-2091	Orthotists and Prosthetists	40	29.40	17.70	35.24	24.67
29-2092	Hearing Aid Specialists	NA	37.50	28.60	41.95	40.58
29-2099	Health Technologists and Technicians, All Other	280	21.12	15.24	24.06	19.12
29-9011	Occupational Health and Safety Specialists	360	35.12	22.61	41.38	34.15
29-9012	Occupational Health and Safety Technicians	40	24.59	16.04	28.87	24.71
29-9091	Athletic Trainers	100	40,480	32,277	44,581	37,206
29-9099	Healthcare Practitioners and Technical Workers, All Other	70	24.47	13.79	29.81	19.86
31-0000	Healthcare Support Occupations	12,290	14.77	11.28	16.52	13.91
31-1011	Home Health Aides	1,850	13.90	10.78	15.46	13.06
31-1013	Psychiatric Aides	160	14.82	13.31	15.58	14.01
31-1014	Nursing Assistants	5,140	13.63	11.42	14.74	13.47
31-1015	Orderlies	310	13.17	11.66	13.93	13.26
31-2011	Occupational Therapy Assistants	80	29.61	19.42	34.70	30.61
31-2012	Occupational Therapy Aides	20	18.53	9.93	22.82	15.80
31-2021	Physical Therapist Assistants	210	28.12	21.82	31.27	27.40
31-2022	Physical Therapist Aides	390	11.43	9.30	12.50	10.95
31-9011	Massage Therapists	130	23.51	12.39	29.08	19.66
31-9091	Dental Assistants	810	18.34	14.07	20.48	18.16
31-9092	Medical Assistants	1,840	14.88	12.11	16.26	14.74
31-9093	Medical Equipment Preparers	170	17.63	14.06	19.42	17.34
31-9094	Medical Transcriptionists	160	15.63	10.61	18.14	15.36
31-9095	Pharmacy Aides	NA	9.03	8.42	9.33	8.71
31-9096	Veterinary Assistants and Laboratory Animal Caretakers	210	12.68	9.67	14.18	11.59
31-9097	Phlebotomists	590	17.42	14.35	18.96	17.02
31-9099	Healthcare Support Workers, All Other	50	21.31	18.08	22.92	20.29

soc	OCCUPATIONAL TITLE	Empl	(\$)Mean	(\$)Entry	(\$)Exp	(\$)Median
33-0000	Protective Service Occupations	10,120	19.42	10.60	23.83	16.01
33-1012	First-Line Supervisors of Police and Detectives	310	47.22	37.79	51.93	46.70
33-1012	First-Line Supervisors of Fire Fighting and Prevention Workers	50	35.66	25.98	40.49	36.09
33-1021	First-Line Supervisors of Protective Service Workers, All Other	310	21.12	13.52	24.92	20.34
33-2011	Firefighters	480	21.39	15.00	24.58	21.03
33-2011	Fire Inspectors and Investigators	150	22.80	14.90	26.74	21.03
33-3021	Detectives and Criminal Investigators	90	44.57	24.25	54.74	45.00
33-3021	Parking Enforcement Workers	20	17.57	16.19	18.26	17.25
33-3051	Police and Sheriff's Patrol Officers	1,780	31.60	22.82	36.00	31.49
33-9021	Private Detectives and Investigators	90	25.67	16.81	30.10	23.35
33-9031	Gaming Surveillance Officers and Gaming Investigators	80	14.77	11.04	16.63	14.95
33-9032	Security Guards	3,590	12.12	9.66	13.35	11.27
33-9091	Crossing Guards	440	14.77	11.16	16.58	14.17
33-9092	Lifeguards, Ski Patrol, and Other Recreational Protective Service Workers	330	10.84	8.45	12.03	10.26
33-9099	Protective Service Workers, All Other	280	13.83	9.94	15.77	11.36
00 0000	Transacra del vice vicino de la cuito	200	10.00	0.01	10.77	11.00
<u>35-0000</u>	Food Preparation and Serving-Related Occupations	40,740	11.15	8.48	12.48	9.50
35-1011	Chefs and Head Cooks	370	22.85	18.08	25.24	21.74
35-1012	First-Line Supervisors of Food Preparation and Serving Workers	3,070	18.19	12.52	21.03	17.95
35-2011	Cooks, Fast Food	650	8.92	8.51	9.13	8.86
35-2012	Cooks, Institution and Cafeteria	2,710	14.99	12.15	16.41	14.95
35-2014	Cooks, Restaurant	4,190	11.95	9.07	13.39	11.92
35-2015	Cooks, Short Order	170	11.03	9.73	11.68	10.92
35-2021	Food Preparation Workers	1,790	10.92	8.51	12.12	10.38
35-3011	Bartenders	1,910	10.60	8.47	11.66	9.53
35-3021	Combined Food Preparation and Serving Workers, Including Fast Food	11,790	9.30	8.48	9.72	8.95
35-3022	Counter Attendants, Cafeteria, Food Concession, and Coffee Shop	1,290	9.33	8.51	9.73	9.07
35-3031	Waiters and Waitresses	7,330	10.64	8.47	11.72	9.36
35-3041	Food Servers, Nonrestaurant	1,120	10.49	8.49	11.49	9.54
35-9011	Dining Room and Cafeteria Attendants and Bartender Helpers	770	8.71	8.43	8.85	8.71
35-9021	Dishwashers	1,700	9.66	8.48	10.25	9.31

SOC	OCCUPATIONAL TITLE	Empl	(\$)Mean	(\$)Entry	(\$)Exp	(\$)Median
35-9031	Hosts and Hostesses, Restaurant, Lounge, and Coffee Shop	1,750	9.11	8.49	9.43	8.92
35-9099	Food Preparation and Serving Related Workers, All Other	140	9.79	8.35	10.52	8.76
37-0000	Building and Grounds Cleaning and Maintenance Occupations	15,360	12.88	8.82	14.92	11.56
37-1011	First-Line Supervisors of Housekeeping and Janitorial Workers	630	20.55	14.25	23.70	20.45
37-1012	First-Line Supervisors of Landscaping and Groundskeeping Workers	330	25.77	19.72	28.79	24.69
37-2011	Janitors and Cleaners, Except Maids and Housekeeping Cleaners	8,370	12.00	8.53	13.74	10.96
37-2012	Maids and Housekeeping Cleaners	2,540	10.56	8.50	11.59	9.77
37-2019	Building Cleaning Workers, All Other	120	20.01	14.13	22.95	17.64
37-2021	Pest Control Workers	230	17.40	12.89	19.66	15.99
37-3011	Landscaping and Groundskeeping Workers	3,080	13.52	10.05	15.26	12.61
37-3012	Pesticide Handlers, Sprayers, and Applicators, Vegetation	20	16.78	14.33	18.01	17.01
37-3013	Tree Trimmers and Pruners	20	20.75	13.47	24.40	21.59
37-3019	Grounds Maintenance Workers, All Other	10	19.93	10.16	24.82	20.31
<u>39-0000</u>	Personal Care and Service Occupations	13,500	13.00	8.90	15.05	11.02
39-1011	Gaming Supervisors	110	25.89	20.51	28.59	26.27
39-1012	Slot Supervisors	40	21.05	15.72	23.72	20.85
39-1021	First-Line Supervisors of Personal Service Workers	710	21.57	13.70	25.50	20.57
39-2011	Animal Trainers	30	16.89	9.98	20.35	16.88
39-2021	Nonfarm Animal Caretakers	650	10.30	8.51	11.19	9.25
39-3012	Gaming and Sports Book Writers and Runners	60	19.23	11.35	23.17	20.25
39-3031	Ushers, Lobby Attendants, and Ticket Takers	190	9.80	8.43	10.48	8.97
39-3091	Amusement and Recreation Attendants	1,180	10.14	8.46	10.97	9.31
39-3093	Locker Room, Coatroom, and Dressing Room Attendants	NA	9.27	8.43	9.69	8.88
39-4021	Funeral Attendants	140	14.78	9.61	17.37	15.42
39-4031	Morticians, Undertakers, and Funeral Directors	60	37.11	24.87	43.22	37.77
39-5012	Hairdressers, Hairstylists, and Cosmetologists	1,750	16.58	9.36	20.18	14.59
39-5092	Manicurists and Pedicurists	NA	10.35	8.37	11.34	10.06
39-5093	Shampooers	350	8.88	8.48	9.08	8.82
39-5094	Skincare Specialists	NA	15.02	10.46	17.30	13.92
39-6011	Baggage Porters and Bellhops	30	11.34	8.51	12.75	9.52

soc	OCCUPATIONAL TITLE	Empl	(\$)Mean	(\$)Entry	(\$)Exp	(\$)Median
39-6012	Concierges	10	11.97	9.87	13.03	11.07
39-7011	Tour Guides and Escorts	180	11.80	8.97	13.21	12.23
39-9011	Childcare Workers	1,410	10.41	8.48	11.37	9.95
39-9021	Personal Care Aides	3,340	11.17	10.38	11.57	10.92
39-9031	Fitness Trainers and Aerobics Instructors	1,060	16.20	9.59	19.51	14.45
39-9032	Recreation Workers	790	12.58	9.42	14.17	12.10
39-9041	Residential Advisors	240	12.39	9.71	13.74	11.39
39-9099	Personal Care and Service Workers, All Other	NA	12.12	8.53	13.92	9.34
41-0000	Sales and Related Occupations	46,260	18.58	8.67	23.54	12.22
41-1011	First-Line Supervisors of Retail Sales Workers	4,000	23.02	15.08	26.99	21.44
41-1012	First-Line Supervisors of Non-Retail Sales Workers	610	43.03	26.60	51.25	37.87
41-2011	Cashiers	10,630	9.93	8.49	10.65	9.20
41-2012	Gaming Change Persons and Booth Cashiers	NA	11.96	9.80	13.04	11.13
41-2021	Counter and Rental Clerks	1,260	14.89	9.74	17.46	13.48
41-2022	Parts Salespersons	740	16.14	10.10	19.17	15.42
41-2031	Retail Salespersons	17,550	12.17	8.49	14.01	10.25
41-3011	Advertising Sales Agents	340	23.40	15.26	27.46	20.69
41-3021	Insurance Sales Agents	1,110	31.90	13.41	41.14	21.95
41-3031	Securities, Commodities, and Financial Services Sales Agents	1,650	44.67	21.81	56.10	36.27
41-3041	Travel Agents	180	20.22	12.15	24.25	17.66
41-3099	Sales Representatives, Services, All Other	2,610	32.46	16.24	40.57	27.23
41-4011	Sales Reps., Wholesale and Manuf., Technical and Scientific Products	1,090	52.40	29.42	63.90	45.49
41-4012	Sales Reps., Wholesale and Manuf., Except Tech. and Scientific Products	3,060	31.46	17.83	38.28	27.36
41-9011	Demonstrators and Product Promoters	200	13.52	9.58	15.48	13.29
41-9021	Real Estate Brokers	NA	42.37	19.61	53.76	23.84
41-9022	Real Estate Sales Agents	610	25.22	14.50	30.58	20.14
41-9031	Sales Engineers	60	67.33	52.40	74.79	68.64
41-9041	Telemarketers	270	13.78	9.07	16.14	12.27
41-9099	Sales and Related Workers, All Other	160	23.81	9.54	30.95	19.64

SOC	OCCUPATIONAL TITLE	Empl	(\$)Mean	(\$)Entry	(\$)Exp	(\$)Median
43-0000	Office and Administrative Support Occupations	73,630	17.60	11.22	20.79	16.34
43-1011	First-Line Supervisors of Office and Administrative Support Workers	5,150	27.35	18.33	31.86	26.05
43-2011	Switchboard Operators, Including Answering Service	260	13.29	9.87	15.00	12.89
43-2021	Telephone Operators	50	15.65	13.06	16.95	15.20
43-3021	Billing and Posting Clerks and Machine Operators	2,320	17.71	13.03	20.04	17.31
43-3031	Bookkeeping, Accounting, and Auditing Clerks	6,550	19.66	14.51	22.24	19.20
43-3041	Gaming Cage Workers	170	12.06	9.44	13.37	11.45
43-3051	Payroll and Timekeeping Clerks	360	21.34	15.10	24.46	21.39
43-3061	Procurement Clerks	220	19.55	13.19	22.72	18.94
43-3071	Tellers	1,620	13.71	10.92	15.10	13.40
43-3099	Financial Clerks, All Other	190	25.49	18.01	29.22	25.07
43-4011	Brokerage Clerks	340	24.53	18.05	27.78	24.88
43-4031	Court, Municipal, and License Clerks	790	16.49	13.15	18.16	16.34
43-4041	Credit Authorizers, Checkers, and Clerks	NA	20.30	14.99	22.95	20.64
43-4051	Customer Service Representatives	7,200	17.01	10.90	20.07	16.10
43-4061	Eligibility Interviewers, Government Programs	160	17.36	12.87	19.60	16.26
43-4071	File Clerks	520	14.30	10.11	16.39	13.93
43-4081	Hotel, Motel, and Resort Desk Clerks	590	11.24	8.57	12.58	10.39
43-4111	Interviewers, Except Eligibility and Loan	690	17.34	13.35	19.34	17.17
43-4121	Library Assistants, Clerical	480	10.76	9.30	11.49	10.60
43-4131	Loan Interviewers and Clerks	1,270	17.53	12.78	19.90	16.68
43-4141	New Accounts Clerks	200	20.09	14.04	23.11	18.44
43-4151	Order Clerks	520	15.91	11.36	18.19	15.79
43-4161	Human Resources Assistants, Except Payroll and Timekeeping	540	17.51	14.66	18.93	17.20
43-4171	Receptionists and Information Clerks	2,500	12.48	9.81	13.82	11.85
43-4199	Information and Record Clerks, All Other	300	19.36	14.33	21.88	19.67
43-5031	Police, Fire, and Ambulance Dispatchers	240	20.31	15.89	22.53	19.83
43-5032	Dispatchers, Except Police, Fire, and Ambulance	720	18.82	14.87	20.80	18.23
43-5041	Meter Readers, Utilities	90	21.84	14.45	25.53	21.25
43-5051	Postal Service Clerks	240	24.27	17.57	27.63	27.30
43-5052	Postal Service Mail Carriers	1,030	24.61	17.41	28.21	28.04
43-5053	Postal Service Mail Sorters, Processors, and Processing Machine Operators	450	24.79	19.74	27.31	27.29

soc	OCCUPATIONAL TITLE	Empl	(\$)Mean	(\$)Entry	(\$)Exp	(\$)Median
43-5061	Production, Planning, and Expediting Clerks	450	24.91	17.82	28.46	24.96
43-5071	Shipping, Receiving, and Traffic Clerks	3,610	14.68	11.87	16.09	13.78
43-5081	Stock Clerks and Order Fillers	6,490	11.84	8.57	13.48	10.91
43-5111	Weighers, Measurers, Checkers, and Samplers, Recordkeeping	120	16.16	11.61	18.43	15.48
43-6011	Executive Secretaries and Executive Administrative Assistants	1,280	28.09	21.14	31.57	27.72
43-6012	Legal Secretaries	1,160	25.07	17.07	29.07	25.63
43-6013	Medical Secretaries	4,200	16.65	12.50	18.72	16.57
43-6014	Secretaries and Administrative Assistants, Except Legal, Medical, and Executive	7,530	18.24	13.45	20.63	17.56
43-9011	Computer Operators	170	20.49	15.22	23.13	20.48
43-9021	Data Entry Keyers	NA	13.62	10.28	15.28	13.36
43-9022	Word Processors and Typists	110	22.01	14.39	25.82	21.33
43-9031	Desktop Publishers	NA	17.68	13.42	19.81	14.77
43-9041	Insurance Claims and Policy Processing Clerks	730	19.87	14.34	22.64	18.73
43-9051	Mail Clerks and Mail Machine Operators, Except Postal Service	460	13.45	9.37	15.49	12.92
43-9061	Office Clerks, General	6,480	13.47	9.30	15.56	12.74
43-9071	Office Machine Operators, Except Computer	520	14.99	11.68	16.64	14.95
43-9111	Statistical Assistants	20	23.54	17.00	26.81	25.48
43-9199	Office and Administrative Support Workers, All Other	480	17.85	12.16	20.69	17.45
<u>45-0000</u>	Farming, Fishing, and Forestry Occupations	820	15.20	10.03	17.79	13.85
45-1011	First-Line Supervisors of Farming, Fishing, and Forestry Workers	60	25.75	20.29	28.48	25.42
45-2011	Agricultural Inspectors	140	21.26	16.75	23.51	22.19
45-2091	Agricultural Equipment Operators	60	13.25	9.61	15.07	12.91
45-2092	Farmworkers and Laborers, Crop, Nursery, and Greenhouse	70	14.24	10.46	16.13	13.69
45-2093	Farmworkers, Farm, Ranch, and Aquacultural Animals	260	11.81	9.90	12.77	11.36
<u>47-0000</u>	Construction and Extraction Occupations	15,240	22.68	14.73	26.66	21.05
47-1011	First-Line Supervisors of Construction Trades and Extraction Workers	1,710	34.34	25.11	38.95	32.78
47-2011	Boilermakers	30	25.30	20.09	27.91	25.50
47-2021	Brickmasons and Blockmasons	250	24.57	20.52	26.60	24.73
47-2022	Stonemasons	40	18.73	12.03	22.08	18.05
47-2031	Carpenters	1,900	21.30	15.58	24.17	20.69

soc	OCCUPATIONAL TITLE	Empl	(\$)Mean	(\$)Entry	(\$)Exp	(\$)Median
47-2041	Carpet Installers	270	19.04	14.47	21.33	18.93
47-2042	Floor Layers, Except Carpet, Wood, and Hard Tiles	NA	23.34	21.16	24.42	22.92
47-2044	Tile and Marble Setters	NA	19.50	16.52	20.99	19.09
47-2051	Cement Masons and Concrete Finishers	390	20.76	15.18	23.54	19.62
47-2061	Construction Laborers	1,950	15.99	12.34	17.82	16.07
47-2071	Paving, Surfacing, and Tamping Equipment Operators	290	20.83	15.83	23.33	21.10
47-2072	Pile-Driver Operators	10	21.15	15.33	24.06	21.39
47-2073	Operating Engineers and Other Construction Equipment Operators	1,100	20.61	15.48	23.18	20.20
47-2081	Drywall and Ceiling Tile Installers	500	21.29	15.62	24.13	19.12
47-2111	Electricians	1,950	24.56	16.68	28.50	23.60
47-2121	Glaziers	NA	18.60	14.58	20.61	17.66
47-2132	Insulation Workers, Mechanical	190	20.39	14.29	23.44	21.02
47-2141	Painters, Construction and Maintenance	430	19.04	14.46	21.33	18.51
47-2142	Paperhangers	80	18.05	12.72	20.71	17.50
47-2151	Pipelayers	120	18.69	14.32	20.88	17.46
47-2152	Plumbers, Pipefitters, and Steamfitters	980	28.27	20.50	32.15	27.46
47-2181	Roofers	210	18.61	12.20	21.82	17.46
47-2211	Sheet Metal Workers	470	24.54	16.92	28.34	25.30
47-2221	Structural Iron and Steel Workers	170	21.46	15.76	24.31	21.96
47-3011	HelpersBrick-, Block-, Stonemasons, and Tile and Marble Setters	50	14.76	10.66	16.81	14.75
47-3012	HelpersCarpenters	250	12.62	10.59	13.63	12.41
47-3013	HelpersElectricians	240	13.78	10.20	15.57	13.47
47-3014	HelpersPainters, Paperhangers, Plasterers, and Stucco Masons	50	14.30	10.56	16.18	13.71
47-3015	HelpersPipelayers, Plumbers, Pipefitters, and Steamfitters	NA	12.71	10.43	13.86	13.09
47-3019	Helpers, Construction Trades, All Other	50	14.14	11.56	15.43	14.11
47-4011	Construction and Building Inspectors	510	29.86	20.10	34.73	27.13
47-4021	Elevator Installers and Repairers	30	34.67	24.24	39.88	32.72
47-4051	Highway Maintenance Workers	80	16.68	11.13	19.46	16.46
47-4061	Rail-Track Laying and Maintenance Equipment Operators	40	28.38	23.30	30.92	27.54
47-4071	Septic Tank Servicers and Sewer Pipe Cleaners	120	19.92	14.69	22.53	18.59
47-4099	Construction and Related Workers, All Other	200	19.12	12.69	22.33	17.80
47-5021	Earth Drillers, Except Oil and Gas	70	21.55	17.83	23.42	21.15

soc	OCCUPATIONAL TITLE	Empl	(\$)Mean	(\$)Entry	(\$)Exp	(\$)Median
49-0000	Installation, Maintenance, and Repair Occupations	16,810	24.12	14.68	28.83	22.97
49-1011	First-Line Supervisors of Mechanics, Installers, and Repairers	1,480	34.79	24.50	39.93	34.37
49-2011	Computer, Automated Teller, and Office Machine Repairers	420	17.78	12.75	20.29	17.18
49-2021	Radio, Cellular, and Tower Equipment Installers and Repairers	40	22.08	17.15	24.54	21.28
49-2091	Avionics Technicians	70	24.51	14.75	29.39	27.05
49-2094	Electrical and Electronics Repairers, Commercial and Industrial Equipment	240	30.33	23.56	33.72	31.55
49-2095	Electrical and Electronics Repairers, Powerhouse, Substation, and Relay	280	35.69	31.27	37.91	35.72
49-2096	Electronic Equipment Installers and Repairers, Motor Vehicles	NA	16.73	13.24	18.47	14.87
49-2097	Electronic Home Entertainment Equipment Installers and Repairers	NA	18.34	14.01	20.50	17.42
49-2098	Security and Fire Alarm Systems Installers	240	23.45	18.08	26.13	22.83
49-3011	Aircraft Mechanics and Service Technicians	470	28.67	23.89	31.06	28.50
49-3021	Automotive Body and Related Repairers	420	21.29	14.85	24.51	19.07
49-3022	Automotive Glass Installers and Repairers	NA	16.38	11.03	19.06	16.63
49-3023	Automotive Service Technicians and Mechanics	1,870	20.75	14.12	24.06	18.61
49-3031	Bus and Truck Mechanics and Diesel Engine Specialists	460	23.64	18.74	26.09	23.31
49-3041	Farm Equipment Mechanics and Service Technicians	140	17.40	12.15	20.03	17.23
49-3042	Mobile Heavy Equipment Mechanics, Except Engines	400	23.36	16.72	26.68	23.54
49-3051	Motorboat Mechanics and Service Technicians	100	19.70	14.28	22.41	20.46
49-3053	Outdoor Power Equipment and Other Small Engine Mechanics	200	16.55	13.09	18.28	16.56
49-3092	Recreational Vehicle Service Technicians	40	16.20	11.73	18.43	16.74
49-3093	Tire Repairers and Changers	120	12.31	8.45	14.25	10.09
49-9012	Control and Valve Installers and Repairers, Except Mechanical Door	150	33.10	20.91	39.19	34.66
49-9021	Heating, Air Conditioning, and Refrigeration Mechanics and Installers	1,820	24.83	19.36	27.56	23.99
49-9031	Home Appliance Repairers	140	18.22	13.09	20.79	17.08
49-9041	Industrial Machinery Mechanics	890	25.80	18.49	29.46	25.76
49-9043	Maintenance Workers, Machinery	NA	23.00	18.46	25.27	21.99
49-9044	Millwrights	70	23.64	15.76	27.59	25.07
49-9051	Electrical Power-Line Installers and Repairers	460	35.91	25.80	40.97	37.86
49-9052	Telecommunications Line Installers and Repairers	370	32.86	28.11	35.24	34.40
49-9062	Medical Equipment Repairers	80	27.30	19.35	31.28	26.68
49-9069	Precision Instrument and Equipment Repairers, All Other	60	31.39	23.44	35.37	29.52
49-9071	Maintenance and Repair Workers, General	3,290	19.78	13.80	22.77	18.59

soc	OCCUPATIONAL TITLE	Empl	(\$)Mean	(\$)Entry	(\$)Exp	(\$)Median
49-9091	Coin, Vending, and Amusement Machine Servicers and Repairers	160	19.14	12.15	22.64	17.65
49-9094	Locksmiths and Safe Repairers	NA	17.73	13.88	19.65	16.71
49-9098	HelpersInstallation, Maintenance, and Repair Workers	550	12.49	10.09	13.69	11.88
49-9099	Installation, Maintenance, and Repair Workers, All Other	500	19.45	11.06	23.64	16.60
<u>51-0000</u>	Production Occupations	19,780	17.75	10.24	21.50	14.75
51-1011	First-Line Supervisors of Production and Operating Workers	1,340	31.45	21.00	36.68	29.76
51-2022	Electrical and Electronic Equipment Assemblers	290	16.76	12.56	18.86	16.08
51-2041	Structural Metal Fabricators and Fitters	170	19.30	14.97	21.46	18.96
51-2092	Team Assemblers	NA	14.70	10.27	16.91	13.96
51-2099	Assemblers and Fabricators, All Other	530	13.40	10.09	15.06	13.39
51-3011	Bakers	500	13.01	9.23	14.89	12.55
51-3021	Butchers and Meat Cutters	400	15.81	10.57	18.43	15.73
51-3022	Meat, Poultry, and Fish Cutters and Trimmers	3,800	11.38	9.38	12.38	11.30
51-3023	Slaughterers and Meat Packers	490	11.25	9.25	12.25	10.99
51-3092	Food Batchmakers	260	11.02	10.04	11.51	10.97
51-3093	Food Cooking Machine Operators and Tenders	50	13.52	11.26	14.66	13.45
51-3099	Food Processing Workers, All Other	250	12.55	10.12	13.76	12.99
51-4021	Extruding and Drawing Machine Operators, and Tenders, Metal and Plastic	250	17.22	10.99	20.34	16.58
51-4023	Rolling Machine Setters, Operators, and Tenders, Metal and Plastic	40	22.43	14.58	26.35	18.73
51-4031	Cutting, Punching, and Press Machine Operators, Metal and Plastic	260	15.72	11.82	17.67	15.66
51-4033	Grinding, Lapping, Polishing, and Buffing Mach. Tool Operators, Metal and Plastic	70	16.00	10.28	18.87	16.33
51-4041	Machinists	510	24.93	18.23	28.28	25.69
51-4072	Molding, Coremaking, and Casting Machine Operators, Metal and Plastic	NA	12.87	10.49	14.05	11.76
51-4111	Tool and Die Makers	10	26.67	17.75	31.14	26.60
51-4121	Welders, Cutters, Solderers, and Brazers	500	22.78	15.61	26.37	22.57
51-4122	Welding, Soldering, and Brazing Machine Setters, Operators, and Tenders	30	16.66	13.72	18.12	16.64
51-4191	Heat Treating Equipment Operators, and Tenders, Metal and Plastic	20	15.82	9.78	18.84	16.03
51-4193	Plating and Coating Machine Operators, and Tenders, Metal and Plastic	30	17.33	12.91	19.54	16.62
51-5111	Prepress Technicians and Workers	40	18.52	12.65	21.46	17.54
51-5112	Printing Press Operators	350	20.54	12.69	24.47	20.06
51-5113	Print Binding and Finishing Workers	60	14.89	8.72	17.98	11.67

soc	OCCUPATIONAL TITLE	Empl	(\$)Mean	(\$)Entry	(\$)Exp	(\$)Median
51-6011	Laundry and Dry-Cleaning Workers	870	10.67	8.46	11.78	10.10
51-6021	Pressers, Textile, Garment, and Related Materials	50	9.10	8.46	9.41	9.07
51-6031	Sewing Machine Operators	80	14.60	10.22	16.80	15.77
51-6052	Tailors, Dressmakers, and Custom Sewers	40	14.73	12.83	15.67	14.14
51-6091	Extruding and Forming Machine Operators, Synthetic and Glass Fibers	40	18.70	15.01	20.55	18.91
51-6093	Upholsterers	110	17.84	14.71	19.41	17.36
51-7011	Cabinetmakers and Bench Carpenters	160	17.38	11.77	20.18	17.51
51-7021	Furniture Finishers	20	17.01	13.52	18.75	16.23
51-7042	Woodworking Machine Setters, Operators, and Tenders, Except Sawing	80	15.40	11.28	17.46	15.00
51-8021	Stationary Engineers and Boiler Operators	40	30.04	23.90	33.11	30.83
51-8031	Water and Wastewater Treatment Plant and System Operators	350	22.29	15.73	25.58	22.10
51-8091	Chemical Plant and System Operators	160	31.42	25.31	34.47	32.55
51-8092	Gas Plant Operators	70	31.56	22.23	36.23	29.20
51-8099	Plant and System Operators, All Other	10	23.10	17.63	25.83	23.73
51-9011	Chemical Equipment Operators and Tenders	930	25.30	17.70	29.09	25.45
51-9012	Separating, Filtering, Clarifying, Precipitating, and Still Machine Operators	70	17.56	13.39	19.64	16.23
51-9021	Crushing, Grinding, and Polishing Machine Setters, Operators, and Tenders	50	16.02	11.94	18.06	15.39
51-9023	Mixing and Blending Machine Setters, Operators, and Tenders	NA	20.11	15.76	22.29	19.05
51-9032	Cutting and Slicing Machine Setters, Operators, and Tenders	NA	17.52	12.64	19.96	17.38
51-9041	Extruding, Forming, Pressing, and Compacting Machine Operators	170	20.24	16.61	22.06	19.37
51-9061	Inspectors, Testers, Sorters, Samplers, and Weighers	1,110	18.79	11.92	22.22	16.58
51-9071	Jewelers and Precious Stone and Metal Workers	NA	17.67	11.78	20.61	19.58
51-9081	Dental Laboratory Technicians	300	14.22	10.64	16.02	12.66
51-9082	Medical Appliance Technicians	50	19.04	11.83	22.65	17.18
51-9111	Packaging and Filling Machine Operators and Tenders	830	16.94	10.70	20.06	13.98
51-9121	Coating, Painting, and Spraying Machine Setters, Operators, and Tenders	90	16.44	9.74	19.79	12.99
51-9122	Painters, Transportation Equipment	180	20.66	15.88	23.05	18.66
51-9151	Photographic Process Workers and Processing Machine Operators	60	11.72	10.04	12.56	11.47
51-9191	Adhesive Bonding Machine Operators and Tenders	20	12.60	8.98	14.40	11.83
51-9192	Cleaning, Washing, and Metal Pickling Equipment Operators and Tenders	260	11.49	9.35	12.56	11.00
51-9195	Molders, Shapers, and Casters, Except Metal and Plastic	120	16.93	14.15	18.33	16.84
51-9196	Paper Goods Machine Setters, Operators, and Tenders	NA	23.65	19.34	25.80	24.47

SOC	OCCUPATIONAL TITLE	Empl	(\$)Mean	(\$)Entry	(\$)Exp	(\$)Median
51-9198	HelpersProduction Workers	340	13.11	9.86	14.73	12.10
51-9199	Production Workers, All Other	130	17.19	10.86	20.36	15.34
<u>53-0000</u>	Transportation and Material Moving Occupations	28,090	16.22	10.07	19.30	14.17
53-1021	First-Line Supervisors of Helpers, Laborers, and Material Movers, Hand	620	26.62	17.74	31.06	26.52
53-1031	First-Line Supervisors of Transportation and Vehicle Operators	770	29.84	20.48	34.52	29.00
53-2011	Airline Pilots, Copilots, and Flight Engineers	30	108,518	91,891	116,831	110,888
53-2012	Commercial Pilots	110	103,015	70,464	119,290	107,786
53-3011	Ambulance Drivers and Attendants, Except Emergency Medical Technicians	NA	13.35	10.81	14.63	13.38
53-3021	Bus Drivers, Transit and Intercity	410	18.98	13.43	21.75	17.47
53-3022	Bus Drivers, School or Special Client	2,140	14.74	11.18	16.52	14.76
53-3031	Driver/Sales Workers	1,230	12.47	8.62	14.39	10.87
53-3032	Heavy and Tractor-Trailer Truck Drivers	3,790	20.61	14.73	23.55	19.66
53-3033	Light Truck or Delivery Services Drivers	2,500	16.22	9.79	19.43	14.13
53-3041	Taxi Drivers and Chauffeurs	490	12.70	10.19	13.96	12.34
53-3099	Motor Vehicle Operators, All Other	NA	12.74	8.50	14.86	10.09
53-4011	Locomotive Engineers	60	29.96	22.02	33.94	29.08
53-5011	Sailors and Marine Oilers	60	19.08	11.66	22.79	18.39
53-5021	Captains, Mates, and Pilots of Water Vessels	50	30.99	19.57	36.71	30.16
53-6021	Parking Lot Attendants	410	10.19	8.54	11.01	9.45
53-6031	Automotive and Watercraft Service Attendants	310	13.16	9.43	15.02	11.56
53-6051	Transportation Inspectors	280	19.49	13.08	22.70	14.22
53-6099	Transportation Workers, All Other	NA	17.81	12.43	20.50	14.99
53-7011	Conveyor Operators and Tenders	20	11.81	9.98	12.73	11.87
53-7021	Crane and Tower Operators	100	23.03	16.93	26.08	21.44
53-7032	Excavating and Loading Machine and Dragline Operators	200	21.86	16.87	24.36	21.58
53-7051	Industrial Truck and Tractor Operators	1,400	16.25	12.09	18.33	15.00
53-7061	Cleaners of Vehicles and Equipment	950	10.82	8.56	11.96	9.98
53-7062	Laborers and Freight, Stock, and Material Movers, Hand	6,630	13.95	9.82	16.01	12.12
53-7063	Machine Feeders and Offbearers	340	19.62	15.55	21.65	20.82
53-7064	Packers and Packagers, Hand	NA	12.54	10.42	13.60	12.97
53-7081	Refuse and Recyclable Material Collectors	470	18.49	13.26	21.10	18.55

## New Castle County

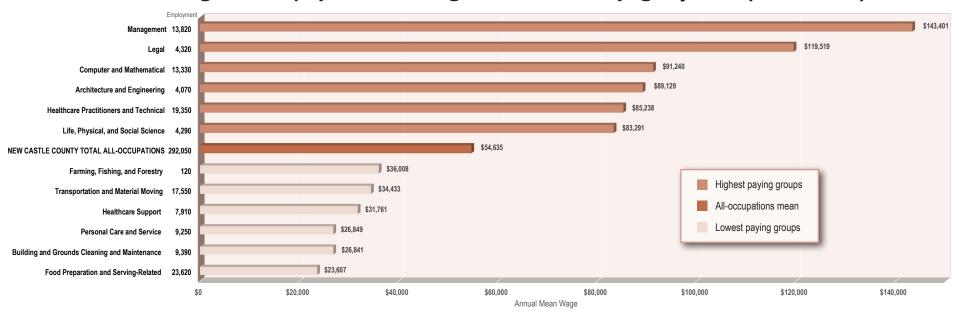


Delaware Wages 2015

https://lmi.delawareworks.com

### **NEW CASTLE COUNTY**

#### Annual Mean Wages and Employment for the Highest and Lowest Paying Major Occupational Groups



#### Annual Mean Wages and Employment for the Highest and Lowest Paying Occupations

SOC	OCCUPATIONAL TITLE	(\$)Annual Mean	Empl
11-1011	Chief Executives	\$255,928	190
29-1064	Obstetricians and Gynecologists	\$246,743	70
29-1067	Surgeons	\$238,742	50
29-1021	Dentists, General	\$232,060	280
29-1063	Internists, General	\$206,524	60
11-9121	Natural Sciences Managers	\$195,882	450
00-0000	NEW CASTLE COUNTY TOTAL ALL-OCCUPATIONS	\$54,635	292,050
35-3021	Combined Food Preparation and Serving Workers, Including Fast Food	\$19,621	7,510
39-3093	Locker Room, Coatroom, and Dressing Room Attendants	\$19,199	NA
35-9031	Hosts and Hostesses, Restaurant, Lounge, and Coffee Shop	\$18,964	900
35-2011	Cooks, Fast Food	\$18,907	250
35-9011	Dining Room and Cafeteria Attendants and Bartender Helpers	\$18,379	440
39-5093	Shampooers	\$18,090	240

soc	OCCUPATIONAL TITLE	Empl	(\$)Mean	(\$)Entry	(\$)Exp	(\$)Median
00-0000	Total all occupations	292,050	26.27	10.83	33.99	19.96
<u>11-0000</u>	Management Occupations	13,820	68.94	39.45	83.69	62.25
11-1011	Chief Executives	190	123.04	N/A	N/A	N/A
11-1021	General and Operations Managers	3,080	72.40	41.03	88.08	61.94
11-2011	Advertising and Promotions Managers	60	72.12	53.51	81.42	69.37
11-2021	Marketing Managers	750	75.82	48.47	89.49	72.62
11-2022	Sales Managers	650	83.77	49.35	100.99	74.55
11-2031	Public Relations and Fundraising Managers	160	69.66	45.01	81.98	65.55
11-3011	Administrative Services Managers	550	53.99	35.76	63.11	50.41
11-3021	Computer and Information Systems Managers	1,070	78.02	53.65	90.21	73.58
11-3031	Financial Managers	1,930	77.59	50.22	91.28	69.74
11-3051	Industrial Production Managers	210	71.00	43.96	84.52	60.89
11-3061	Purchasing Managers	110	66.98	52.72	74.11	68.50
11-3071	Transportation, Storage, and Distribution Managers	270	66.15	45.85	76.30	65.35
11-3111	Compensation and Benefits Managers	30	73.62	46.76	87.04	65.36
11-3121	Human Resources Managers	310	68.24	46.49	79.12	62.54
11-3131	Training and Development Managers	50	62.46	45.45	70.97	59.29
11-9021	Construction Managers	360	53.33	37.93	61.03	52.17
11-9031	Education Administrators, Preschool and Childcare Center/Program	150	24.14	17.52	27.45	23.39
11-9032	Education Administrators, Elementary and Secondary School	430	110,309	85,209	122,859	114,081
11-9033	Education Administrators, Postsecondary	180	69.05	40.60	83.27	58.96
11-9039	Education Administrators, All Other	40	57.94	34.52	69.66	46.07
11-9041	Architectural and Engineering Managers	NA	70.64	54.08	78.92	68.36
11-9051	Food Service Managers	170	39.15	23.47	46.99	37.64
11-9061	Funeral Service Managers	20	53.23	43.54	58.08	53.31
11-9081	Lodging Managers	60	34.93	24.83	39.98	29.67
11-9111	Medical and Health Services Managers	530	58.23	39.41	67.65	50.75
11-9121	Natural Sciences Managers	450	94.17	64.81	108.85	87.22
11-9131	Postmasters and Mail Superintendents	10	37.41	30.60	40.82	35.78
11-9141	Property, Real Estate, and Community Association Managers	240	33.75	21.12	40.07	27.88
11-9151	Social and Community Service Managers	540	32.72	25.47	36.34	32.05
11-9199	Managers, All Other	750	66.78	39.59	80.38	61.43

soc	OCCUPATIONAL TITLE	Empl	(\$)Mean	(\$)Entry	(\$)Exp	(\$)Median
<u>13-0000</u>	Business and Financial Operations Occupations	23,090	37.69	23.32	44.88	34.04
13-1022	Wholesale and Retail Buyers, Except Farm Products	130	26.19	18.99	29.79	25.95
13-1023	Purchasing Agents, Except Wholesale, Retail, and Farm Products	580	36.38	23.86	42.64	34.89
13-1031	Claims Adjusters, Examiners, and Investigators	480	33.06	24.13	37.52	32.77
13-1032	Insurance Appraisers, Auto Damage	NA	28.56	27.02	29.33	28.09
13-1041	Compliance Officers	660	38.94	22.54	47.14	36.62
13-1051	Cost Estimators	760	34.70	24.23	39.94	33.59
13-1071	Human Resources Specialists	1,480	31.19	19.86	36.86	28.89
13-1075	Labor Relations Specialists	220	30.44	18.29	36.52	31.81
13-1081	Logisticians	NA	45.15	29.70	52.88	40.74
13-1111	Management Analysts	1,650	41.49	25.92	49.28	37.87
13-1121	Meeting, Convention, and Event Planners	180	23.91	14.96	28.39	22.10
13-1131	Fundraisers	200	26.75	18.00	31.13	26.37
13-1141	Compensation, Benefits, and Job Analysis Specialists	130	38.18	24.68	44.93	34.98
13-1151	Training and Development Specialists	710	34.55	22.33	40.66	32.66
13-1161	Market Research Analysts and Marketing Specialists	1,700	37.98	25.51	44.22	35.84
13-1199	Business Operations Specialists, All Other	1,110	33.60	22.38	39.22	33.51
13-2011	Accountants and Auditors	4,760	38.92	25.06	45.85	35.97
13-2021	Appraisers and Assessors of Real Estate	NA	32.61	23.51	37.15	29.71
13-2031	Budget Analysts	70	38.46	27.64	43.87	39.50
13-2041	Credit Analysts	1,060	33.83	18.54	41.48	25.95
13-2051	Financial Analysts	3,130	41.28	24.67	49.58	33.97
13-2052	Personal Financial Advisors	630	54.38	29.00	67.07	48.92
13-2053	Insurance Underwriters	370	31.54	19.54	37.55	29.10
13-2061	Financial Examiners	NA	43.17	27.22	51.15	37.04
13-2071	Credit Counselors	50	21.41	17.04	23.60	20.19
13-2072	Loan Officers	780	36.21	22.83	42.90	32.80
13-2081	Tax Examiners and Collectors, and Revenue Agents	80	30.14	19.66	35.38	28.05
13-2099	Financial Specialists, All Other	640	33.59	24.23	38.27	31.18

SOC	OCCUPATIONAL TITLE	Empl	(\$)Mean	(\$)Entry	(\$)Exp	(\$)Median
<u>15-0000</u>	Computer and Mathematical Occupations	13,330	43.87	28.18	51.71	43.15
15-1121	Computer Systems Analysts	3,240	45.42	31.16	52.55	45.09
15-1122	Information Security Analysts	380	47.88	33.50	55.07	46.95
15-1131	Computer Programmers	760	40.68	29.35	46.35	36.58
15-1132	Software Developers, Applications	2,680	46.58	33.57	53.09	46.16
15-1133	Software Developers, Systems Software	1,250	55.44	42.92	61.70	55.06
15-1134	Web Developers	300	40.40	29.68	45.77	40.13
15-1141	Database Administrators	440	42.32	27.62	49.67	41.45
15-1142	Network and Computer Systems Administrators	860	38.34	25.58	44.71	35.06
15-1143	Computer Network Architects	540	55.41	38.45	63.90	55.36
15-1151	Computer User Support Specialists	1,270	27.14	19.73	30.84	25.75
15-1152	Computer Network Support Specialists	510	33.96	20.88	40.49	30.99
15-1199	Computer Occupations, All Other	110	36.44	25.83	41.74	35.58
15-2011	Actuaries	70	48.51	30.63	57.45	47.99
15-2031	Operations Research Analysts	750	44.04	30.18	50.97	43.60
15-2041	Statisticians	120	51.48	34.06	60.20	48.07
<u>17-0000</u>	Architecture and Engineering Occupations	4,070	42.85	25.81	51.37	40.44
17-1011	Architects, Except Landscape and Naval	130	40.72	30.22	45.97	39.76
17-1012	Landscape Architects	NA	32.58	21.15	38.30	22.31
17-1021	Cartographers and Photogrammetrists	10	24.78	19.62	27.36	26.82
17-1022	Surveyors	50	29.67	24.11	32.45	29.91
17-2011	Aerospace Engineers	NA	47.94	35.65	54.08	46.94
17-2051	Civil Engineers	480	44.50	32.18	50.67	42.47
17-2071	Electrical Engineers	400	48.18	36.92	53.81	47.19
17-2111	Health and Safety Engineers	120	43.24	30.79	49.47	38.48
17-2112	Industrial Engineers	420	44.94	32.16	51.34	43.45
17-2131	Materials Engineers	20	46.41	32.80	53.21	45.63
17-2141	Mechanical Engineers	560	48.23	32.54	56.08	46.12
17-2199	Engineers, All Other	40	49.06	37.75	54.71	52.38
17-3011	Architectural and Civil Drafters	230	26.87	18.98	30.81	25.21
17-3012	Electrical and Electronics Drafters	60	30.45	20.82	35.26	32.06

17-3013   Mechanical Drafters   140   30.72   19.17   36.49   27.68     17-3022   Civil Engineering Technicians   220   21.72   16.24   24.45   20.44     17-3023   Electrical and Electronics Engineering Technicians   140   27.03   19.40   30.65   28.38     17-3025   Environmental Engineering Technicians   20   25.18   16.76   29.39   22.57     17-3026   Industrial Engineering Technicians   40   30.62   23.19   34.33   32.21     17-3027   Mechanical Engineering Technicians   70   33.46   26.54   36.93   32.95     17-3028   Engineering Technicians   70   33.46   26.54   36.93   32.95     17-3029   Engineering Technicians   70   33.46   26.54   36.93   32.95     17-3029   Engineering Technicians   60   19.84   15.67   21.93   19.19     19-0000   Life, Physical, and Social Science Occupations   4,290   40.04   23.47   48.33   36.24     19-1013   Soil and Plant Scientists   70   25.29   19.88   27.99   23.91     19-1021   Biochemists and Biophysicists   160   42.33   26.10   50.45   40.45     19-1022   Microbiologists   160   42.33   26.10   50.45   40.45     19-1031   Conservation Scientists   20   26.70   20.01   30.04   25.42     19-2012   Physicist   30   48.65   23.70   61.13   29.91     19-2022   Materials Scientists   70   35.61   19.02   43.91   31.97     19-2032   Materials Scientists   30   48.65   23.70   61.13   29.91     19-2032   Materials Scientists   70   35.61   19.02   43.91   31.97     19-2042   Conscientists   80   43.99   25.51   53.23   43.18     19-3031   Clinical, Counseling, and School Psychologists   240   36.89   26.58   42.05   37.28     19-3031   Clinical, Counseling, and School Psychologists   40.04   29.25   20.12   33.81   31.64     19-4041   Biochemist   40.04   40.04   40.04   40.04   40.04   40.04     19-4021   Elychomical Science and Protection Technicians, Including Health   10   29.25   20.12   33.81   31.64     19-4091   Life, Physical, and Social Stervices Occupations   48.00   21.32   41.70   24.63   19.59     21-1001   Substance Abuse and Behavioral Disorder Counselors   5							
17-3022         Civil Engineering Technicians         220         21.72         16.24         24.45         20.44           17-3023         Electrical and Electronics Engineering Technicians         140         27.03         19.40         30.85         28.38           17-3026         Industrial Engineering Technicians         20         25.18         16.76         29.39         22.57           17-3027         Mechanical Engineering Technicians         70         33.46         26.54         36.93         32.95           17-3028         Engineering Technicians, Except Drafters, All Other         20         23.10         15.16         27.06         21.71           17-3021         Surveying and Mapping Technicians         60         19.84         15.67         21.93         19.19           19-002         Life, Physical, and Social Science Occupations         4,290         40.04         23.47         48.33         36.24           19-013         Soil and Plant Scientists         70         25.29         19.88         27.99         23.91           19-1012         Biochemists and Biophysicists         160         42.33         26.10         50.45         40.45           19-1022         Microbiologists         26.70         20.15         34.77	SOC	OCCUPATIONAL TITLE	Empl	(\$)Mean	(\$)Entry	(\$)Exp	(\$)Median
17-3022         Civil Engineering Technicians         220         21.72         16.24         24.45         20.44           17-3023         Electrical and Electronics Engineering Technicians         140         27.03         19.40         30.85         28.38           17-3026         Industrial Engineering Technicians         20         25.18         16.76         29.39         22.57           17-3027         Mechanical Engineering Technicians         70         33.46         26.54         36.93         32.95           17-3028         Engineering Technicians, Except Drafters, All Other         20         23.10         15.16         27.06         21.71           17-3021         Surveying and Mapping Technicians         60         19.84         15.67         21.93         19.19           19-002         Life, Physical, and Social Science Occupations         4,290         40.04         23.47         48.33         36.24           19-013         Soil and Plant Scientists         70         25.29         19.88         27.99         23.91           19-1012         Biochemists and Biophysicists         160         42.33         26.10         50.45         40.45           19-1022         Microbiologists         26.70         20.15         34.77	17-3013	Mechanical Drafters	140	30.72	19 17	36 49	27 68
17-3023         Electrical and Electronics Engineering Technicians         140         27.03         19.40         30.85         28.38           17-3025         Environmental Engineering Technicians         20         25.18         16.76         29.39         22.57           17-3026         Industrial Engineering Technicians         40         30.62         23.19         34.33         32.21           17-3027         Mechanical Engineering Technicians         70         33.46         26.54         36.93         32.95           17-3028         Engineering Technicians, Except Drafters, All Other         20         23.10         15.16         27.06         21.71           17-3031         Surveying and Mapping Technicians         60         19.84         15.67         21.93         19.19           19-001         Life, Physical, and Social Science Occupations         4.290         40.04         23.47         48.33         36.24           19-1012         Biochemists and Biophysicists         70         25.29         19.88         27.99         23.91           19-1021         Biochemists and Biophysicists         160         42.33         26.10         50.45         40.94           19-1031         Conservation Scientists         20         26.70         2							
17-3025         Environmental Engineering Technicians         20         25.18         16.76         29.39         22.57           17-3026         Industrial Engineering Technicians         40         30.62         23.19         34.33         32.21           17-3027         Mechanical Engineering Technicians         70         33.46         26.54         36.93         32.95           17-3029         Engineering Technicians, Except Drafters, All Other         20         23.10         15.16         27.06         21.71           17-3031         Surveying and Mapping Technicians         60         19.84         15.67         21.93         19.19           19-0000         Life, Physical, and Social Science Occupations         4.290         40.04         23.47         48.33         36.24           19-1013         Soil and Plant Scientists         70         25.29         19.88         27.99         23.91           19-1021         Biochemists and Biophysicists         160         42.33         26.10         50.45         40.45           19-1022         Biochemists and Biophysicists         160         42.33         26.10         50.45         40.45           19-1022         Biochemists and Biophysicists         160         42.33         26.10							
17-3026       Industrial Engineering Technicians       40       30.62       23.19       34.33       32.21         17-3027       Mechanical Engineering Technicians       70       33.46       26.54       36.93       32.95         17-3028       Engineering Technicians, Except Drafters, All Other       20       23.10       15.16       27.06       21.71         17-3031       Surveying and Mapping Technicians       60       19.84       15.67       21.93       19.19         19-000       Life, Physical, and Social Science Occupations       4.290       40.04       23.47       48.33       36.24         19-1013       Soil and Plant Scientists       70       25.29       19.88       27.99       23.91         19-1021       Biochemists and Biophysicists       160       42.33       26.10       50.45       40.45         19-1021       Microbiologists       20       29.96       20.15       34.87       26.94         19-1031       Conservation Scientists       20       26.70       20.01       30.04       25.42         19-2012       Physicists       30       48.65       23.70       61.13       29.91         19-2021       Physicists       20       67.0       35.61       19.0		•					
17-3027         Mechanical Engineering Technicians         70         33.46         26.54         36.93         32.95           17-3029         Engineering Technicians, Except Drafters, All Other         20         23.10         15.16         27.06         21.71           17-3031         Surveying and Mapping Technicians         60         19.84         15.67         21.93         19.19           19-000         Life, Physical, and Social Science Occupations         4,290         40.04         23.47         48.33         36.24           19-1013         Soil and Plant Scientists         70         25.29         19.88         27.99         23.91           19-1021         Biochemists and Biophysicists         160         42.33         26.10         50.45         40.45           19-1021         Microbiologists         120         29.96         20.15         34.87         26.94           19-1031         Conservation Scientists         20         26.70         20.01         30.04         25.42           19-2012         Physicists         30         48.65         23.70         61.13         29.91           19-2024         Geoscientists, Except Hydrologists and Geographers         50         43.99         25.51         53.23         43.18							
17-3029         Engineering Technicians, Except Drafters, All Other         20         23.10         15.16         27.06         21.71           17-3031         Surveying and Mapping Technicians         60         19.84         15.67         21.93         19.19           19-000         Life, Physical, and Social Science Occupations         4,290         40.04         23.47         48.33         36.24           19-1013         Soil and Plant Scientists         70         25.29         19.88         27.99         23.91           19-1021         Biochemists and Biophysicists         160         42.33         26.10         50.45         40.45           19-1022         Biochemists and Biophysicists         160         42.33         26.10         50.45         40.45           19-1020         Microbiologists         20         26.70         20.15         34.87         26.94           19-1031         Conservation Scientists         20         26.70         20.01         30.04         25.24           19-2012         Physicists         30         48.65         23.70         61.13         29.91           19-2024         Obescientists, Except Hydrologists and Geographers         50         43.99         25.51         53.23         43.80							
17-3031         Surveying and Mapping Technicians         60         19.84         15.67         21.93         19.19           19-000         Life, Physical, and Social Science Occupations         4,290         40.04         23.47         48.33         36.24           19-1013         Soil and Plant Scientists         70         25.29         19.88         27.99         23.91           19-1021         Biochemists and Biophysicists         160         42.33         26.10         50.45         40.45           19-1021         Biochemists and Biophysicists         160         42.33         26.10         50.45         40.45           19-1021         Microbiologists         120         29.96         20.15         34.87         26.94           19-1031         Conservation Scientists         20         26.70         20.01         30.04         25.42           19-2012         Physicists         30         48.65         23.70         61.13         29.91           19-2012         Materials Scientists         70         35.61         19.02         43.91         31.92           19-2012         Materials Scientists         70         35.61         19.02         43.91         31.92           19-2012         Geo		•					
19-000 Life, Physical, and Social Science Occupations         4,290         40.04         23.47         48.33         36.24           19-1013 Soil and Plant Scientists         70         25.29         19.88         27.99         23.91           19-1021 Biochemists and Biophysicists         160         42.33         26.10         50.45         40.45           19-1022 Microbiologists         120         29.96         20.15         34.87         26.94           19-1031 Conservation Scientists         20         26.70         20.01         30.04         25.42           19-2012 Physicists         30         48.65         23.70         61.13         29.91           19-2032 Materials Scientists         70         35.61         19.02         43.91         31.97           19-2042 Geoscientists, Except Hydrologists and Geographers         50         43.99         25.51         53.23         43.18           19-3011 Economists         10         38.77         28.53         43.90         33.60           19-3031 Clinical, Counseling, and School Psychologists         240         36.89         26.58         42.05         37.28           19-3051 Urban and Regional Planners         80         21.61         13.41         25.71         20.70							
19-1013         Soil and Plant Scientists         70         25.29         19.88         27.99         23.91           19-1021         Biochemists and Biophysicists         160         42.33         26.10         50.45         40.45           19-1022         Microbiologists         120         29.96         20.15         34.87         26.94           19-1031         Conservation Scientists         20         26.70         20.01         30.48         25.42           19-2012         Physicists         30         48.65         23.70         61.13         29.91           19-2012         Materials Scientists         70         35.61         19.02         43.91         31.97           19-2042         Geoscientists, Except Hydrologists and Geographers         50         43.99         25.51         53.23         43.18           19-3011         Economists         10         38.77         28.53         43.90         33.60           19-3031         Clinical, Counseling, and School Psychologists         240         36.89         26.58         42.05         37.28           19-4021         Biological Technicians         80         21.61         13.41         25.71         20.70           19-4021         Envir							
19-1013         Soil and Plant Scientists         70         25.29         19.88         27.99         23.91           19-1021         Biochemists and Biophysicists         160         42.33         26.10         50.45         40.45           19-1022         Microbiologists         120         29.96         20.15         34.87         26.94           19-1031         Conservation Scientists         20         26.70         20.01         30.48         25.42           19-2012         Physicists         30         48.65         23.70         61.13         29.91           19-2012         Materials Scientists         70         35.61         19.02         43.91         31.97           19-2042         Geoscientists, Except Hydrologists and Geographers         50         43.99         25.51         53.23         43.18           19-3011         Economists         10         38.77         28.53         43.90         33.60           19-3031         Clinical, Counseling, and School Psychologists         240         36.89         26.58         42.05         37.28           19-4021         Biological Technicians         80         21.61         13.41         25.71         20.70           19-4021         Envir	19-0000	Life, Physical, and Social Science Occupations	4,290	40.04	23.47	48.33	36.24
19-1021       Biochemists and Biophysicists       160       42.33       26.10       50.45       40.45         19-1022       Microbiologists       120       29.96       20.15       34.87       26.94         19-1031       Conservation Scientists       20       26.70       20.01       30.04       25.42         19-2012       Physicists       30       48.65       23.70       61.13       29.91         19-2024       Geoscientists, Except Hydrologists and Geographers       50       43.99       25.51       53.23       43.19         19-3011       Economists       10       38.77       28.53       43.90       33.60         19-3031       Clinical, Counseling, and School Psychologists       240       36.89       26.58       42.05       37.28         19-3051       Urban and Regional Planners       90       35.14       25.24       40.08       31.86         19-4021       Biological Technicians       80       21.61       13.41       25.71       20.70         19-4031       Ernimonental Science and Protection Technicians, Including Health       120       18.63       14.88       20.50       18.32         19-4091       Ernyiromental Science Abuse and Behavioral Disorder Counselors       4,840		•					
19-1022       Microbiologists       120       29.96       20.15       34.87       26.94         19-1031       Conservation Scientists       20       26.70       20.01       30.04       25.42         19-2012       Physicists       30       48.65       23.70       61.13       29.91         19-2032       Materials Scientists       70       35.61       19.02       43.91       31.97         19-2042       Geoscientists, Except Hydrologists and Geographers       50       43.99       25.51       53.23       43.18         19-3011       Economists       10       38.77       28.53       43.90       33.60         19-3031       Clinical, Counseling, and School Psychologists       240       36.89       26.58       42.05       37.28         19-3051       Urban and Regional Planners       90       35.14       25.24       40.08       31.86         19-4021       Biological Technicians       80       21.61       13.41       25.71       20.70         19-4031       Chemical Technicians       610       29.25       20.12       33.81       31.64         19-4091       Environmental Science and Protection Technicians, Including Health       120       18.63       14.88       20.							
19-1031       Conservation Scientists       20       26.70       20.01       30.04       25.42         19-2012       Physicists       30       48.65       23.70       61.13       29.91         19-2032       Materials Scientists       70       35.61       19.02       43.91       31.97         19-2042       Geoscientists, Except Hydrologists and Geographers       50       43.99       25.51       53.23       43.18         19-3011       Economists       10       38.77       28.53       43.90       33.60         19-3031       Clinical, Counseling, and School Psychologists       240       36.89       26.58       42.05       37.28         19-3051       Urban and Regional Planners       90       35.14       25.24       40.08       31.86         19-4021       Biological Technicians       80       21.61       13.41       25.71       20.70         19-4031       Chemical Technicians       610       29.25       20.12       33.81       31.64         19-4091       Environmental Science and Protection Technicians, Including Health       120       18.63       14.88       20.50       18.32         19-4092       Life, Physical, and Social Services Occupations       4,840       21.32			120				26.94
19-2032       Materials Scientists       70       35.61       19.02       43.91       31.97         19-2042       Geoscientists, Except Hydrologists and Geographers       50       43.99       25.51       53.23       43.18         19-3011       Economists       10       38.77       28.53       43.90       33.60         19-3031       Clinical, Counseling, and School Psychologists       240       36.89       26.58       42.05       37.28         19-3051       Urban and Regional Planners       90       35.14       25.24       40.08       31.86         19-4021       Biological Technicians       80       21.61       13.41       25.71       20.70         19-4031       Chemical Technicians       610       29.25       20.12       33.81       31.64         19-4091       Environmental Science and Protection Technicians, Including Health       120       18.63       14.88       20.50       18.32         19-4092       Life, Physical, and Social Services Occupations       4,840       21.32       14.70       24.63       19.59         21-0000       Community and Social Services Occupations       4,840       21.32       14.70       24.63       19.59         21-1011       Substance Abuse and Behavioral Dis		· · · · · · · · · · · · · · · · · · ·	20	26.70			25.42
19-2042       Geoscientists, Except Hydrologists and Geographers       50       43.99       25.51       53.23       43.18         19-3011       Economists       10       38.77       28.53       43.90       33.60         19-3031       Clinical, Counseling, and School Psychologists       240       36.89       26.58       42.05       37.28         19-3051       Urban and Regional Planners       90       35.14       25.24       40.08       31.86         19-4021       Biological Technicians       80       21.61       13.41       25.71       20.70         19-4031       Chemical Technicians       610       29.25       20.12       33.81       31.64         19-4091       Environmental Science and Protection Technicians, Including Health       120       18.63       14.88       20.50       18.32         19-4099       Life, Physical, and Social Science Technicians, All Other       110       25.13       18.18       28.61       24.90         21-000       Community and Social Services Occupations       4,840       21.32       14.70       24.63       19.59         21-1011       Substance Abuse and Behavioral Disorder Counselors       260       20.30       16.21       22.34       18.67         21-1012	19-2012	Physicists	30	48.65	23.70	61.13	29.91
19-3011       Economists       10       38.77       28.53       43.90       33.60         19-3031       Clinical, Counseling, and School Psychologists       240       36.89       26.58       42.05       37.28         19-3051       Urban and Regional Planners       90       35.14       25.24       40.08       31.86         19-4021       Biological Technicians       80       21.61       13.41       25.71       20.70         19-4031       Chemical Technicians       610       29.25       20.12       33.81       31.64         19-4091       Environmental Science and Protection Technicians, Including Health       120       18.63       14.88       20.50       18.32         19-4099       Life, Physical, and Social Science Technicians, All Other       110       25.13       18.18       28.61       24.90         21-0000       Community and Social Services Occupations       4,840       21.32       14.70       24.63       19.59         21-1011       Substance Abuse and Behavioral Disorder Counselors       260       20.30       16.21       22.34       18.67         21-1012       Educational, Guidance, School, and Vocational Counselors       670       28.82       19.02       33.72       28.98         21-1013 <td>19-2032</td> <td>Materials Scientists</td> <td>70</td> <td>35.61</td> <td>19.02</td> <td>43.91</td> <td>31.97</td>	19-2032	Materials Scientists	70	35.61	19.02	43.91	31.97
19-3031       Clinical, Counseling, and School Psychologists       240       36.89       26.58       42.05       37.28         19-3051       Urban and Regional Planners       90       35.14       25.24       40.08       31.86         19-4021       Biological Technicians       80       21.61       13.41       25.71       20.70         19-4031       Chemical Technicians       610       29.25       20.12       33.81       31.64         19-4091       Environmental Science and Protection Technicians, Including Health       120       18.63       14.88       20.50       18.32         19-4099       Life, Physical, and Social Science Technicians, All Other       110       25.13       18.18       28.61       24.90         21-0000       Community and Social Services Occupations       4,840       21.32       14.70       24.63       19.59         21-1011       Substance Abuse and Behavioral Disorder Counselors       260       20.30       16.21       22.34       18.67         21-1012       Educational, Guidance, School, and Vocational Counselors       670       28.82       19.02       33.72       28.98         21-1013       Marriage and Family Therapists       150       24.65       22.54       25.71       24.49	19-2042	Geoscientists, Except Hydrologists and Geographers	50	43.99	25.51	53.23	43.18
19-3051       Urban and Regional Planners       90       35.14       25.24       40.08       31.86         19-4021       Biological Technicians       80       21.61       13.41       25.71       20.70         19-4031       Chemical Technicians       610       29.25       20.12       33.81       31.64         19-4091       Environmental Science and Protection Technicians, Including Health       120       18.63       14.88       20.50       18.32         19-4099       Life, Physical, and Social Science Technicians, All Other       110       25.13       18.18       28.61       24.90         21-0000       Community and Social Services Occupations       4,840       21.32       14.70       24.63       19.59         21-1011       Substance Abuse and Behavioral Disorder Counselors       260       20.30       16.21       22.34       18.67         21-1012       Educational, Guidance, School, and Vocational Counselors       670       28.82       19.02       33.72       28.98         21-1013       Marriage and Family Therapists       150       24.65       22.54       25.71       24.49         21-1014       Mental Health Counselors       550       18.63       12.49       21.71       17.87         21-1015	19-3011		10	38.77	28.53	43.90	33.60
19-4021       Biological Technicians       80       21.61       13.41       25.71       20.70         19-4031       Chemical Technicians       610       29.25       20.12       33.81       31.64         19-4091       Environmental Science and Protection Technicians, Including Health       120       18.63       14.88       20.50       18.32         19-4099       Life, Physical, and Social Science Technicians, All Other       110       25.13       18.18       28.61       24.90         21-1011       Substance Abuse and Behavioral Disorder Counselors       260       20.30       16.21       22.34       18.67         21-1012       Educational, Guidance, School, and Vocational Counselors       670       28.82       19.02       33.72       28.98         21-1013       Marriage and Family Therapists       150       24.65       22.54       25.71       24.49         21-1014       Mental Health Counselors       550       18.63       12.49       21.71       17.87         21-1015       Rehabilitation Counselors       NA       16.77       13.22       18.54       16.58	19-3031	Clinical, Counseling, and School Psychologists	240	36.89	26.58	42.05	37.28
19-4031       Chemical Technicians       610       29.25       20.12       33.81       31.64         19-4091       Environmental Science and Protection Technicians, Including Health       120       18.63       14.88       20.50       18.32         19-4099       Life, Physical, and Social Science Technicians, All Other       110       25.13       18.18       28.61       24.90         21-0000       Community and Social Services Occupations       4,840       21.32       14.70       24.63       19.59         21-1011       Substance Abuse and Behavioral Disorder Counselors       260       20.30       16.21       22.34       18.67         21-1012       Educational, Guidance, School, and Vocational Counselors       670       28.82       19.02       33.72       28.98         21-1013       Marriage and Family Therapists       150       24.65       22.54       25.71       24.49         21-1014       Mental Health Counselors       550       18.63       12.49       21.71       17.87         21-1015       Rehabilitation Counselors       NA       16.77       13.22       18.54       16.58	19-3051	Urban and Regional Planners	90	35.14	25.24	40.08	31.86
19-4091       Environmental Science and Protection Technicians, Including Health       120       18.63       14.88       20.50       18.32         19-4099       Life, Physical, and Social Science Technicians, All Other       110       25.13       18.18       28.61       24.90         21-0000       Community and Social Services Occupations       4,840       21.32       14.70       24.63       19.59         21-1011       Substance Abuse and Behavioral Disorder Counselors       260       20.30       16.21       22.34       18.67         21-1012       Educational, Guidance, School, and Vocational Counselors       670       28.82       19.02       33.72       28.98         21-1013       Marriage and Family Therapists       150       24.65       22.54       25.71       24.49         21-1014       Mental Health Counselors       550       18.63       12.49       21.71       17.87         21-1015       Rehabilitation Counselors       NA       16.77       13.22       18.54       16.58	19-4021	Biological Technicians	80	21.61	13.41	25.71	20.70
19-4099       Life, Physical, and Social Science Technicians, All Other       110       25.13       18.18       28.61       24.90         21-0000       Community and Social Services Occupations       4,840       21.32       14.70       24.63       19.59         21-1011       Substance Abuse and Behavioral Disorder Counselors       260       20.30       16.21       22.34       18.67         21-1012       Educational, Guidance, School, and Vocational Counselors       670       28.82       19.02       33.72       28.98         21-1013       Marriage and Family Therapists       150       24.65       22.54       25.71       24.49         21-1014       Mental Health Counselors       550       18.63       12.49       21.71       17.87         21-1015       Rehabilitation Counselors       NA       16.77       13.22       18.54       16.58	19-4031	Chemical Technicians	610	29.25	20.12	33.81	31.64
21-0000Community and Social Services Occupations4,84021.3214.7024.6319.5921-1011Substance Abuse and Behavioral Disorder Counselors26020.3016.2122.3418.6721-1012Educational, Guidance, School, and Vocational Counselors67028.8219.0233.7228.9821-1013Marriage and Family Therapists15024.6522.5425.7124.4921-1014Mental Health Counselors55018.6312.4921.7117.8721-1015Rehabilitation CounselorsNA16.7713.2218.5416.58	19-4091	Environmental Science and Protection Technicians, Including Health	120	18.63	14.88	20.50	18.32
21-1011       Substance Abuse and Behavioral Disorder Counselors       260       20.30       16.21       22.34       18.67         21-1012       Educational, Guidance, School, and Vocational Counselors       670       28.82       19.02       33.72       28.98         21-1013       Marriage and Family Therapists       150       24.65       22.54       25.71       24.49         21-1014       Mental Health Counselors       550       18.63       12.49       21.71       17.87         21-1015       Rehabilitation Counselors       NA       16.77       13.22       18.54       16.58	19-4099	Life, Physical, and Social Science Technicians, All Other	110	25.13	18.18	28.61	24.90
21-1011       Substance Abuse and Behavioral Disorder Counselors       260       20.30       16.21       22.34       18.67         21-1012       Educational, Guidance, School, and Vocational Counselors       670       28.82       19.02       33.72       28.98         21-1013       Marriage and Family Therapists       150       24.65       22.54       25.71       24.49         21-1014       Mental Health Counselors       550       18.63       12.49       21.71       17.87         21-1015       Rehabilitation Counselors       NA       16.77       13.22       18.54       16.58							
21-1012       Educational, Guidance, School, and Vocational Counselors       670       28.82       19.02       33.72       28.98         21-1013       Marriage and Family Therapists       150       24.65       22.54       25.71       24.49         21-1014       Mental Health Counselors       550       18.63       12.49       21.71       17.87         21-1015       Rehabilitation Counselors       NA       16.77       13.22       18.54       16.58	<u>21-0000</u>	Community and Social Services Occupations	4,840	21.32	14.70	24.63	19.59
21-1013       Marriage and Family Therapists       150       24.65       22.54       25.71       24.49         21-1014       Mental Health Counselors       550       18.63       12.49       21.71       17.87         21-1015       Rehabilitation Counselors       NA       16.77       13.22       18.54       16.58	21-1011	Substance Abuse and Behavioral Disorder Counselors	260	20.30	16.21	22.34	18.67
21-1014       Mental Health Counselors       550       18.63       12.49       21.71       17.87         21-1015       Rehabilitation Counselors       NA       16.77       13.22       18.54       16.58	21-1012	Educational, Guidance, School, and Vocational Counselors	670	28.82	19.02	33.72	28.98
21-1015 Rehabilitation Counselors NA 16.77 13.22 18.54 16.58	21-1013	Marriage and Family Therapists	150	24.65	22.54	25.71	24.49
	21-1014	Mental Health Counselors	550	18.63	12.49	21.71	17.87
21-1019 Counselors, All Other 40 14.85 10.69 16.92 14.50	21-1015	Rehabilitation Counselors	NA	16.77	13.22	18.54	16.58
111111111111111111111111111111111111111	21-1019	Counselors, All Other	40	14.85	10.69	16.92	14.50

SOC	OCCUPATIONAL TITLE	Empl	(\$)Mean	(\$)Entry	(\$)Exp	(\$)Median
21-1021	Child, Family, and School Social Workers	800	18.54	15.15	20.24	17.52
21-1022	Healthcare Social Workers	320	24.29	18.95	26.95	24.18
21-1023	Mental Health and Substance Abuse Social Workers	280	26.26	17.74	30.52	22.69
21-1029	Social Workers, All Other	60	32.12	22.27	37.05	34.04
21-1091	Health Educators	120	30.52	21.31	35.12	30.73
21-1093	Social and Human Service Assistants	300	16.31	12.50	18.22	15.56
21-1094	Community Health Workers	170	17.04	13.37	18.87	16.26
21-1099	Community and Social Service Specialists, All Other	280	18.77	12.89	21.72	17.46
21-2011	Clergy	60	27.79	19.75	31.81	25.09
23-0000	Legal Occupations	4,320	57.46	24.76	73.81	49.26
23-1011	Lawyers	2,690	74.30	42.52	90.19	66.80
23-2011	Paralegals and Legal Assistants	1,090	27.73	19.88	31.65	25.65
23-2093	Title Examiners, Abstractors, and Searchers	NA	21.16	19.36	22.06	21.56
23-2099	Legal Support Workers, All Other	190	37.89	22.48	45.59	31.48
<u>25-0000</u>	Education, Training, and Library Occupations	16,010	26.25	13.32	32.71	25.14
25-1011	Business Teachers, Postsecondary	280	82,405	39,821	103,697	74,819
25-1021	Computer Science Teachers, Postsecondary	80	79,759	48,133	95,573	74,820
25-1022	Mathematical Science Teachers, Postsecondary	130	73,940	51,201	85,310	70,397
25-1052	Chemistry Teachers, Postsecondary	70	77,861	52,980	90,302	72,286
25-1066	Psychology Teachers, Postsecondary	50	74,363	43,329	89,880	72,095
25-1067	Sociology Teachers, Postsecondary	60	72,043	64,682	75,724	71,581
25-1071	Health Specialties Teachers, Postsecondary	160	92,292	56,459	110,209	74,296
25-1072	Nursing Instructors and Teachers, Postsecondary	170	94,491	61,796	110,838	85,877
25-1081	Education Teachers, Postsecondary	NA	71,793	40,806	87,286	70,552
25-1111	Criminal Justice and Law Enforcement Teachers, Postsecondary	20	68,684	47,227	79,413	71,328
25-1113	Social Work Teachers, Postsecondary	60	74,301	55,196	83,854	72,035
25-1121	Art, Drama, and Music Teachers, Postsecondary	320	62,896	42,241	73,223	59,920
25-1123	English Language and Literature Teachers, Postsecondary	200	64,833	50,800	71,849	67,491
25-1125	History Teachers, Postsecondary	50	75,329	46,194	89,896	70,893
25-1194	Vocational Education Teachers, Postsecondary	190	24.93	15.03	29.88	22.26

SOC	OCCUPATIONAL TITLE	Empl	(\$)Mean	(\$)Entry	(\$)Exp	(\$)Median
25-1199	Postsecondary Teachers, All Other	60	53,345	35,168	62,433	50,238
25-2011	Preschool Teachers, Except Special Education	1,460	12.80	10.01	14.20	12.48
25-2012	Kindergarten Teachers, Except Special Education	430	60,037	42,247	68,931	59,731
25-2021	Elementary School Teachers, Except Special Education	3,380	61,151	42,255	70,599	59,982
25-2022	Middle School Teachers, Except Special and Career/Technical Education	1,370	59,902	42,680	68,514	58,580
25-2031	Secondary School Teachers, Except Special and Career/Technical Education	770	60,327	42,485	69,248	58,711
25-2052	Special Education Teachers, Kindergarten and Elementary School	890	66,283	50,771	74,038	65,175
25-2054	Special Education Teachers, Secondary School	50	65,943	53,109	72,360	64,103
25-2059	Special Education Teachers, All Other	80	71,714	54,307	80,417	71,251
25-3011	Adult Basic and Secondary Education and Literacy Teachers and Instructors	130	25.47	15.66	30.37	25.75
25-3021	Self-Enrichment Education Teachers	330	20.81	9.72	26.35	17.87
25-3097	Teachers and Instructors, All Other, Except Substitute Teachers	370	38,938	21,626	47,594	34,990
25-3098	Substitute Teachers	NA	12.88	9.50	14.58	11.96
25-4012	Curators	60	26.69	18.68	30.70	24.92
25-4013	Museum Technicians and Conservators	60	22.91	14.31	27.20	20.56
25-4021	Librarians	290	36.21	27.03	40.80	38.04
25-4031	Library Technicians	160	21.07	15.39	23.91	21.24
25-9011	Audio-Visual and Multimedia Collections Specialists	40	20.45	13.05	24.14	20.21
25-9031	Instructional Coordinators	510	32.88	21.51	38.56	32.66
25-9041	Teacher Assistants	2,010	28,061	19,569	32,307	28,465
25-9099	Education, Training, and Library Workers, All Other	70	18.44	11.14	22.08	15.95
<u>27-0000</u>	Arts, Design, Entertainment, Sports, and Media Occupations	2,680	23.82	11.67	29.89	21.75
27-1011	Art Directors	60	37.47	29.77	41.32	37.61
27-1014	Multimedia Artists and Animators	30	33.63	26.29	37.30	33.93
27-1023	Floral Designers	80	12.14	9.51	13.46	11.34
27-1024	Graphic Designers	300	26.40	18.26	30.46	26.30
27-1025	Interior Designers	90	27.59	14.39	34.19	22.39
27-1026	Merchandise Displayers and Window Trimmers	370	13.89	9.63	16.02	12.96
27-2012	Producers and Directors	80	30.88	25.51	33.56	31.31
27-2022	Coaches and Scouts	440	36,474	19,875	44,773	28,266
27-2042	Musicians and Singers	10	23.81	21.36	25.03	23.01

soc	OCCUPATIONAL TITLE	Empl	(\$)Mean	(\$)Entry	(\$)Exp	(\$)Median
27-3031	Public Relations Specialists	410	32.07	20.51	37.84	28.61
27-3041	Editors	110	28.13	17.08	33.65	25.92
27-3042	Technical Writers	140	35.26	21.60	42.09	33.66
27-3043	Writers and Authors	50	29.95	14.95	37.44	27.07
27-3091	Interpreters and Translators	20	23.57	20.41	25.15	23.96
27-4012	Broadcast Technicians	20	12.27	8.55	14.12	9.05
27-4021	Photographers	80	22.98	12.05	28.45	22.13
<u>29-0000</u>	Healthcare Practitioners and Technical Occupations	19,350	40.98	21.30	50.82	33.83
29-1011	Chiropractors	90	56.48	46.67	61.39	56.52
29-1021	Dentists, General	280	111.57	N/A	N/A	N/A
29-1031	Dietitians and Nutritionists	110	30.45	21.97	34.69	30.01
29-1041	Optometrists	90	57.93	35.31	69.23	46.81
29-1051	Pharmacists	570	58.01	51.55	61.24	58.15
29-1062	Family and General Practitioners	320	79.20	53.97	91.81	81.51
29-1063	Internists, General	60	99.29	55.47	121.20	N/A
29-1064	Obstetricians and Gynecologists	70	118.63	N/A	N/A	N/A
29-1066	Psychiatrists	110	74.48	23.79	99.83	83.68
29-1067	Surgeons	50	114.78	N/A	N/A	N/A
29-1069	Physicians and Surgeons, All Other	1,160	90.98	31.77	120.58	N/A
29-1071	Physician Assistants	290	51.11	41.75	55.79	49.36
29-1081	Podiatrists	50	72.22	51.64	82.50	71.51
29-1122	Occupational Therapists	200	39.75	31.68	43.79	38.01
29-1123	Physical Therapists	470	38.43	29.57	42.86	38.11
29-1125	Recreational Therapists	70	18.77	15.70	20.30	17.46
29-1126	Respiratory Therapists	250	29.34	24.37	31.83	28.99
29-1127	Speech-Language Pathologists	370	33.79	24.02	38.68	31.88
29-1128	Exercise Physiologists	20	29.38	21.27	33.44	30.27
29-1131	Veterinarians	110	51.26	33.70	60.04	48.39
29-1141	Registered Nurses	7,440	34.77	28.28	38.01	34.72
29-1161	Nurse Midwives	20	41.03	33.36	44.86	38.63
29-1171	Nurse Practitioners	360	46.40	39.56	49.82	45.55

soc	OCCUPATIONAL TITLE	Empl	(\$)Mean	(\$)Entry	(\$)Exp	(\$)Median
29-1181	Audiologists	30	38.50	33.85	40.83	38.80
29-1101	Health Diagnosing and Treating Practitioners, All Other	10	35.50	33.22	36.64	33.84
29-2011	Medical and Clinical Laboratory Technologists	300	31.34	25.77	34.12	32.27
29-2012	Medical and Clinical Laboratory Technicians	120	22.12	16.07	25.15	21.55
29-2021	Dental Hygienists	480	35.81	27.68	39.87	37.58
29-2031	Cardiovascular Technologists and Technicians	250	25.70	16.68	30.21	24.81
29-2032	Diagnostic Medical Sonographers	100	34.52	29.87	36.84	34.36
29-2033	Nuclear Medicine Technologists	60	37.39	32.75	39.71	36.55
29-2034	Radiologic Technologists and Technicians	380	28.15	22.12	31.16	27.68
29-2035	Magnetic Resonance Imaging Technologists	110	34.10	30.75	35.77	34.19
29-2041	Emergency Medical Technicians and Paramedics	600	20.39	16.18	22.50	18.37
29-2051	Dietetic Technicians	30	17.02	13.59	18.74	16.80
29-2052	Pharmacy Technicians	810	15.32	10.50	17.74	13.71
29-2055	Surgical Technologists	230	21.85	17.67	23.93	21.54
29-2056	Veterinary Technologists and Technicians	230	14.42	11.14	16.06	13.64
29-2057	Ophthalmic Medical Technicians	270	19.03	14.45	21.32	18.90
29-2061	Licensed Practical and Licensed Vocational Nurses	990	25.68	20.85	28.10	26.00
29-2071	Medical Records and Health Information Technicians	290	19.40	15.31	21.44	18.98
29-2081	Opticians, Dispensing	260	18.13	13.99	20.20	17.87
29-2091	Orthotists and Prosthetists	30	30.62	17.97	36.95	26.49
29-2099	Health Technologists and Technicians, All Other	200	21.14	15.10	24.16	19.95
29-9011	Occupational Health and Safety Specialists	240	38.75	27.74	44.25	37.62
29-9012	Occupational Health and Safety Technicians	30	25.54	16.29	30.17	26.60
29-9091	Athletic Trainers	90	39,491	32,164	43,155	36,774
29-9099	Healthcare Practitioners and Technical Workers, All Other	30	31.50	16.44	39.02	25.65
<u>31-0000</u>	Healthcare Support Occupations	7,910	15.27	11.62	17.09	14.27
31-1011	Home Health Aides	1,230	14.59	11.15	16.32	13.43
31-1013	Psychiatric Aides	160	14.82	13.31	15.58	14.01
31-1014	Nursing Assistants	3,070	13.85	11.92	14.81	13.69
31-1015	Orderlies	240	13.30	12.24	13.84	13.26
31-2011	Occupational Therapy Assistants	60	30.76	20.12	36.08	31.87

soc	OCCUPATIONAL TITLE	Empl	(\$)Mean	(\$)Entry	(\$)Exp	(\$)Median
31-2012	Occupational Thorany Aidos	20	18.85	9.01	23.77	15.11
	Occupational Therapy Aides					
31-2021	Physical Therapist Asistants	140	28.95	21.87	32.50	27.99
31-2022	Physical Therapist Aides	270	11.17	8.94	12.28	10.76
31-9011	Massage Therapists	80	27.62	15.45	33.71	22.62
31-9091	Dental Assistants	550	19.06	14.90	21.14	18.78
31-9092	Medical Assistants	1,100	15.59	12.60	17.09	15.64
31-9093	Medical Equipment Preparers	120	18.13	15.00	19.69	17.81
31-9094	Medical Transcriptionists	80	17.30	12.17	19.87	17.43
31-9096	Veterinary Assistants and Laboratory Animal Caretakers	NA	12.05	8.80	13.67	10.99
31-9097	Phlebotomists	480	17.74	15.05	19.09	17.26
31-9099	Healthcare Support Workers, All Other	40	21.01	18.27	22.37	20.12
<u>33-0000</u>	Protective Service Occupations	6,660	18.53	10.03	22.77	14.66
33-1012	First-Line Supervisors of Police and Detectives	170	48.50	40.59	52.46	46.71
33-1021	First-Line Supervisors of Fire Fighting and Prevention Workers	50	35.40	25.49	40.35	35.85
33-1099	First-Line Supervisors of Protective Service Workers, All Other	230	19.95	12.71	23.57	19.21
33-2011	Firefighters	420	21.54	14.94	24.85	21.23
33-2021	Fire Inspectors and Investigators	100	21.60	14.24	25.28	17.97
33-3021	Detectives and Criminal Investigators	80	45.69	24.03	56.51	49.50
33-3051	Police and Sheriff's Patrol Officers	1,060	32.29	24.22	36.32	32.33
33-9021	Private Detectives and Investigators	60	24.70	15.62	29.25	22.34
33-9032	Security Guards	3,090	12.00	9.65	13.18	11.19
33-9091	Crossing Guards	370	14.29	11.14	15.87	14.10
33-9099	Protective Service Workers, All Other	150	12.33	9.93	13.54	11.02
<u>35-0000</u>	Food Preparation and Serving-Related Occupations	23,620	11.35	8.48	12.78	9.66
35-1011	Chefs and Head Cooks	230	23.31	18.66	25.64	21.92
35-1012	First-Line Supervisors of Food Preparation and Serving Workers	1,820	18.68	13.35	21.35	18.45
35-2011	Cooks, Fast Food	250	9.09	8.49	9.39	8.93
35-2012	Cooks, Institution and Cafeteria	1,600	15.37	12.12	16.99	15.42
35-2014	Cooks, Restaurant	2,390	12.13	9.02	13.68	12.32
35-2015	Cooks, Short Order	NA	10.71	8.66	11.73	10.61
	,					

SOC	OCCUPATIONAL TITLE	Empl	(\$)Mean	(\$)Entry	(\$)Exp	(\$)Median
35-2021	Food Preparation Workers	1,040	10.99	8.48	12.25	10.49
35-2021	Bartenders	1,140	11.13	8.50	12.25	10.49
		-			9.91	
35-3021	Combined Food Preparation and Serving Workers, Including Fast Food	7,510	9.43	8.48 8.51	10.59	8.99
35-3022	Counter Attendants, Cafeteria, Food Concession, and Coffee Shop	470	9.90			9.45
35-3031	Waiters and Waitresses	3,940	10.63	8.48	11.70	9.45
35-3041	Food Servers, Nonrestaurant	720	10.88	8.46	12.09	10.10
35-9011	Dining Room and Cafeteria Attendants and Bartender Helpers	440	8.84	8.45	9.03	8.79
35-9021	Dishwashers	960	9.70	8.48	10.32	9.30
35-9031	Hosts and Hostesses, Restaurant, Lounge, and Coffee Shop	900	9.12	8.49	9.43	8.93
35-9099	Food Preparation and Serving Related Workers, All Other	130	9.69	8.35	10.35	8.72
<u>37-0000</u>	Building and Grounds Cleaning and Maintenance Occupations	9,390	12.90	8.83	14.94	11.56
37-1011	First-Line Supervisors of Housekeeping and Janitorial Workers	410	21.90	14.79	25.45	21.73
37-1012	First-Line Supervisors of Landscaping and Groundskeeping Workers	160	27.09	19.43	30.92	27.31
37-2011	Janitors and Cleaners, Except Maids and Housekeeping Cleaners	5,790	11.92	8.47	13.65	10.82
37-2012	Maids and Housekeeping Cleaners	1,150	10.79	8.52	11.92	10.46
37-2021	Pest Control Workers	120	18.21	13.16	20.73	16.37
37-3011	Landscaping and Groundskeeping Workers	1,650	13.49	10.33	15.07	12.74
37-3013	Tree Trimmers and Pruners	20	20.75	13.47	24.40	21.59
<u>39-0000</u>	Personal Care and Service Occupations	9,250	12.91	8.97	14.88	11.15
39-1021	First-Line Supervisors of Personal Service Workers	510	20.85	12.81	24.87	19.70
39-2011	Animal Trainers	30	19.45	15.16	21.60	18.26
39-2021	Nonfarm Animal Caretakers	450	10.79	8.50	11.93	9.44
39-3031	Ushers, Lobby Attendants, and Ticket Takers	180	9.81	8.43	10.50	8.96
39-3091	Amusement and Recreation Attendants	760	10.44	8.48	11.41	9.41
39-3093	Locker Room, Coatroom, and Dressing Room Attendants	NA	9.23	8.42	9.63	8.83
39-4021	Funeral Attendants	70	16.20	12.23	18.18	16.87
39-4031	Morticians, Undertakers, and Funeral Directors	20	44.75	32.77	50.74	44.73
39-5012	Hairdressers, Hairstylists, and Cosmetologists	1,210	16.07	9.68	19.26	15.05
39-5092	Manicurists and Pedicurists	NA	9.84	8.36	10.58	9.86
39-5093	Shampooers	240	8.70	8.48	8.80	8.75
		<u> </u>	<u> </u>			

soc	OCCUPATIONAL TITLE	Empl	(\$)Mean	(\$)Entry	(\$)Exp	(\$)Median
39-5094	Skincare Specialists	NA	13.61	10.43	15.20	13.12
39-6011	Baggage Porters and Bellhops	30	9.83	8.51	10.49	9.28
39-6012	Concierges	10	11.97	9.87	13.03	11.07
39-7011	Tour Guides and Escorts	140	12.30	9.35	13.77	12.83
39-9011	Childcare Workers	1,020	10.36	8.47	11.31	9.95
39-9021	Personal Care Aides	2,390	11.43	10.44	11.93	11.11
39-9031	Fitness Trainers and Aerobics Instructors	740	16.68	9.57	20.23	15.17
39-9032	Recreation Workers	490	12.62	9.52	14.17	12.40
39-9041	Residential Advisors	180	12.91	10.52	14.11	11.70
39-9099	Personal Care and Service Workers, All Other	NA	11.86	8.53	13.53	9.26
<u>41-0000</u>	Sales and Related Occupations	30,110	19.88	8.71	25.47	12.83
41-1011	First-Line Supervisors of Retail Sales Workers	2,280	23.04	15.52	26.80	21.70
41-1012	First-Line Supervisors of Non-Retail Sales Workers	490	44.32	27.16	52.90	38.59
41-2011	Cashiers	6,770	10.01	8.50	10.77	9.24
41-2021	Counter and Rental Clerks	760	15.66	10.01	18.48	13.88
41-2022	Parts Salespersons	350	17.72	10.26	21.45	16.39
41-2031	Retail Salespersons	10,570	11.74	8.49	13.36	9.95
41-3011	Advertising Sales Agents	240	23.20	15.51	27.05	20.15
41-3021	Insurance Sales Agents	930	30.42	12.91	39.17	21.57
41-3031	Securities, Commodities, and Financial Services Sales Agents	1,560	44.88	22.22	56.21	36.35
41-3041	Travel Agents	140	21.88	13.40	26.12	18.87
41-3099	Sales Representatives, Services, All Other	2,040	34.05	16.59	42.78	28.67
41-4011	Sales Reps., Wholesale and Manuf., Technical and Scientific Products	950	52.50	29.34	64.07	45.44
41-4012	Sales Reps., Wholesale and Manuf., Except Tech. and Scientific Products	2,120	31.64	19.06	37.93	28.04
41-9011	Demonstrators and Product Promoters	110	14.14	9.88	16.27	14.37
41-9022	Real Estate Sales Agents	400	25.62	14.00	31.43	19.05
41-9031	Sales Engineers	NA	68.23	51.29	76.70	69.12
41-9041	Telemarketers	NA	13.47	9.11	15.65	12.10
41-9099	Sales and Related Workers, All Other	80	31.79	11.62	41.88	28.86

SOC	OCCUPATIONAL TITLE	Empl	(\$)Mean	(\$)Entry	(\$)Exp	(\$)Median
40.0000		50.400	40.00	44.50	04.04	40.00
43-0000	Office and Administrative Support Occupations	52,100	18.26	11.50	21.64	16.96
43-1011	First-Line Supervisors of Office and Administrative Support Workers	3,710	28.89	19.49	33.59	27.45
43-2011	Switchboard Operators, Including Answering Service	200	13.66	9.96	15.51	13.51
43-2021	Telephone Operators	40	15.84	13.07	17.23	15.51
43-3021	Billing and Posting Clerks and Machine Operators	1,680	18.30	13.67	20.62	17.93
43-3031	Bookkeeping, Accounting, and Auditing Clerks	4,830	20.31	14.93	23.00	20.06
43-3051	Payroll and Timekeeping Clerks	250	22.76	17.43	25.43	22.60
43-3061	Procurement Clerks	140	21.17	13.94	24.79	22.31
43-3071	Tellers	1,080	13.75	11.07	15.09	13.52
43-3099	Financial Clerks, All Other	170	25.57	17.92	29.40	25.23
43-4011	Brokerage Clerks	NA	24.64	18.15	27.89	24.98
43-4031	Court, Municipal, and License Clerks	380	16.16	12.77	17.86	16.23
43-4041	Credit Authorizers, Checkers, and Clerks	NA	20.06	14.80	22.68	20.46
43-4051	Customer Service Representatives	5,450	18.01	11.72	21.16	17.12
43-4061	Eligibility Interviewers, Government Programs	120	17.58	13.08	19.83	16.12
43-4071	File Clerks	370	14.17	9.86	16.32	13.57
43-4081	Hotel, Motel, and Resort Desk Clerks	170	11.51	9.20	12.66	11.16
43-4111	Interviewers, Except Eligibility and Loan	430	18.00	14.67	19.67	17.84
43-4121	Library Assistants, Clerical	340	10.79	9.77	11.30	10.70
43-4131	Loan Interviewers and Clerks	1,060	17.50	13.10	19.70	16.55
43-4141	New Accounts Clerks	140	21.34	14.07	24.97	20.14
43-4151	Order Clerks	320	17.44	12.82	19.74	17.93
43-4161	Human Resources Assistants, Except Payroll and Timekeeping	360	17.61	14.77	19.03	17.23
43-4171	Receptionists and Information Clerks	1,620	12.88	9.91	14.37	12.16
43-4199	Information and Record Clerks, All Other	170	18.50	14.02	20.74	17.70
43-5031	Police, Fire, and Ambulance Dispatchers	160	21.05	16.31	23.42	20.69
43-5032	Dispatchers, Except Police, Fire, and Ambulance	510	18.89	15.32	20.67	18.29
43-5041	Meter Readers, Utilities	70	20.75	14.08	24.08	21.30
43-5051	Postal Service Clerks	140	23.89	16.67	27.49	27.30
43-5052	Postal Service Mail Carriers	580	25.07	18.15	28.52	28.50
43-5053	Postal Service Mail Sorters, Processors, and Processing Machine Operators	440	24.79	19.75	27.31	27.29
43-5061	Production, Planning, and Expediting Clerks	300	25.91	18.34	29.70	26.26
10 0001	Tradector, Flamming, and Expoditing Olomo	000	20.01	10.04	20.70	20.20

SOC	OCCUPATIONAL TITLE	Empl	(\$)Mean	(\$)Entry	(\$)Exp	(\$)Median
43-5071	Shipping, Receiving, and Traffic Clerks	2,900	14.55	12.15	15.76	13.72
43-5081	Stock Clerks and Order Fillers	4,170	11.73	8.59	13.30	10.69
43-5111	Weighers, Measurers, Checkers, and Samplers, Recordkeeping	40	15.95	11.59	18.12	16.36
43-6011	Executive Secretaries and Executive Administrative Assistants	1,060	28.81	22.08	32.17	28.46
43-6012	Legal Secretaries	970	26.46	19.31	30.03	26.25
43-6013	Medical Secretaries	2,930	17.20	13.24	19.18	17.05
43-6014	Secretaries and Administrative Assistants, Except Legal, Medical, and Executive	4,860	18.72	13.82	21.17	17.05
43-9011	Computer Operators	80	19.90	15.53	22.09	19.41
43-9011	Data Entry Keyers	850	13.48	10.06	15.19	13.30
43-9021	Word Processors and Typists	80	23.68	16.73	27.15	23.56
43-9022	Desktop Publishers	NA	17.85	13.62	19.96	14.84
43-9041	Insurance Claims and Policy Processing Clerks	530	20.74	14.98	23.62	20.23
43-9051	Mail Clerks and Mail Machine Operators, Except Postal Service	340	13.59	9.00	15.88	13.14
43-9051	Office Clerks, General	4,330	13.72	9.00	15.86	12.99
43-9001	Office Machine Operators, Except Computer	4,330	15.72	11.54	16.76	15.03
	·	270	19.55	14.36	22.15	
43-9199	Office and Administrative Support Workers, All Other	210	19.55	14.30	22.13	19.47
<u>45-0000</u>	Farming, Fishing, and Forestry Occupations	120	17.31	10.66	20.64	16.31
<u>47-0000</u>	Construction and Extraction Occupations	9,760	24.01	15.22	28.40	22.37
47-1011	First-Line Supervisors of Construction Trades and Extraction Workers	1,200	36.20	26.02	41.28	34.53
47-2011	Boilermakers	30	25.30	20.09	27.91	25.50
47-2021	Brickmasons and Blockmasons	180	25.26	21.03	27.37	25.50
47-2031	Carpenters	1,040	23.38	18.41	25.86	22.79
47-2041	Carpet Installers	NA	19.51	13.74	22.39	20.05
47-2044	Tile and Marble Setters	NA	19.19	16.73	20.42	18.88
47-2051	Cement Masons and Concrete Finishers	240	19.65	15.44	21.75	19.06
47-2061	Construction Laborers	1,100	16.46	12.64	18.37	16.47
47-2071	Paving, Surfacing, and Tamping Equipment Operators	180	22.26	18.97	23.91	22.05
47-2073	Operating Engineers and Other Construction Equipment Operators	630	21.15	15.24	24.11	20.51
47-2081	Drywall and Ceiling Tile Installers	NA	22.25	15.27	25.74	21.28
47-2111	Electricians	1,350	25.54	17.05	29.78	24.25
5.1						

SOC	OCCUPATIONAL TITLE	Empl	(\$)Mean	(\$)Entry	(\$)Exp	(\$)Median
47.0400	Landating Madeson Madesonical	400	04.50	40.70	00.04	04.70
47-2132	Insulation Workers, Mechanical	160	21.56	16.79	23.94	21.78
47-2141	Painters, Construction and Maintenance	310	20.48	16.74	22.35	19.90
47-2142	Paperhangers	80	18.05	12.72	20.71	17.50
47-2151	Pipelayers	100	18.85	13.91	21.32	17.64
47-2152	Plumbers, Pipefitters, and Steamfitters	700	29.08	22.08	32.58	28.52
47-2181	Roofers	170	20.07	13.99	23.11	19.06
47-2211	Sheet Metal Workers	280	24.71	15.69	29.23	24.97
47-2221	Structural Iron and Steel Workers	160	21.53	15.85	24.37	22.09
47-3011	HelpersBrick-, Block-, Stonemasons, and Tile and Marble Setters	20	15.51	10.32	18.11	15.68
47-3012	HelpersCarpenters	170	12.02	10.60	12.74	11.65
47-3013	HelpersElectricians	110	14.53	11.79	15.91	13.52
47-3014	HelpersPainters, Paperhangers, Plasterers, and Stucco Masons	50	14.52	10.71	16.42	13.92
47-3015	HelpersPipelayers, Plumbers, Pipefitters, and Steamfitters	60	13.49	11.79	14.34	13.37
47-3019	Helpers, Construction Trades, All Other	20	14.96	10.86	17.01	16.22
47-4011	Construction and Building Inspectors	320	32.46	21.08	38.14	28.52
47-4021	Elevator Installers and Repairers	30	34.67	24.24	39.88	32.72
47-4051	Highway Maintenance Workers	40	17.56	10.71	20.98	17.85
47-4071	Septic Tank Servicers and Sewer Pipe Cleaners	80	18.80	14.41	21.00	18.78
47-4099	Construction and Related Workers, All Other	100	21.44	14.87	24.72	19.99
49-0000	Installation, Maintenance, and Repair Occupations	10,480	24.93	15.06	29.87	24.01
49-1011	First-Line Supervisors of Mechanics, Installers, and Repairers	890	36.09	26.05	41.10	35.43
49-2011	Computer, Automated Teller, and Office Machine Repairers	400	17.80	12.75	20.32	17.17
49-2091	Avionics Technicians	50	21.75	13.47	25.89	18.76
49-2094	Electrical and Electronics Repairers, Commercial and Industrial Equipment	160	32.70	28.08	35.00	33.38
49-2096	Electronic Equipment Installers and Repairers, Motor Vehicles	NA	16.73	13.24	18.47	14.87
49-2098	Security and Fire Alarm Systems Installers	180	23.53	17.79	26.40	22.88
49-3011	Aircraft Mechanics and Service Technicians	290	28.90	22.42	32.13	28.19
49-3021	Automotive Body and Related Repairers	300	21.30	14.93	24.49	18.81
49-3023	Automotive Service Technicians and Mechanics	1,080	22.06	14.59	25.80	20.27
49-3031	Bus and Truck Mechanics and Diesel Engine Specialists	300	24.96	19.79	27.54	24.78
49-3042	Mobile Heavy Equipment Mechanics, Except Engines	270	24.43	17.86	27.71	24.62
+5 50 <del>+</del> 2	Mobile Fleavy Equipment Meenanies, Except Engines	210	∠∓.∓0	17.00	21.11	27.02

soc	OCCUPATIONAL TITLE	Empl	(\$)Mean	(\$)Entry	(\$)Exp	(\$)Median
40 2042	Pail Car Panairera	70	10.54	16 14	24.24	10.02
49-3043	Rail Car Repairers	70	19.54	16.14	21.24	18.93
49-3051	Motorboat Mechanics and Service Technicians	NA	21.99	21.88	22.04	22.18
49-3053	Outdoor Power Equipment and Other Small Engine Mechanics	NA	16.67	12.94	18.54	16.88
49-3093	Tire Repairers and Changers	80	13.68	8.52	16.26	11.25
49-9012	Control and Valve Installers and Repairers, Except Mechanical Door	80	33.32	23.23	38.37	34.18
49-9021	Heating, Air Conditioning, and Refrigeration Mechanics and Installers	1,180	25.94	19.48	29.17	25.71
49-9031	Home Appliance Repairers	NA	18.91	14.40	21.17	17.89
49-9041	Industrial Machinery Mechanics	470	29.36	23.16	32.46	29.65
49-9044	Millwrights	40	24.04	16.62	27.75	25.72
49-9051	Electrical Power-Line Installers and Repairers	170	37.52	27.95	42.30	40.37
49-9052	Telecommunications Line Installers and Repairers	260	32.02	25.13	35.46	34.01
49-9062	Medical Equipment Repairers	60	28.92	22.54	32.12	27.63
49-9069	Precision Instrument and Equipment Repairers, All Other	40	34.81	26.38	39.02	32.82
49-9071	Maintenance and Repair Workers, General	2,160	20.50	13.89	23.81	19.28
49-9091	Coin, Vending, and Amusement Machine Servicers and Repairers	60	15.66	10.67	18.15	14.97
49-9094	Locksmiths and Safe Repairers	NA	17.83	14.66	19.42	16.88
49-9098	HelpersInstallation, Maintenance, and Repair Workers	350	12.55	10.17	13.74	11.61
49-9099	Installation, Maintenance, and Repair Workers, All Other	230	20.37	12.71	24.20	19.48
<u>51-0000</u>	Production Occupations	9,290	21.12	11.72	25.82	18.76
51-1011	First-Line Supervisors of Production and Operating Workers	740	34.07	22.58	39.82	32.79
51-2022	Electrical and Electronic Equipment Assemblers	270	16.87	12.60	19.01	16.20
51-2041	Structural Metal Fabricators and Fitters	110	20.85	16.42	23.07	21.18
51-2092	Team Assemblers	NA	14.88	10.16	17.24	14.16
51-2099	Assemblers and Fabricators, All Other	430	13.44	10.18	15.07	13.43
51-3011	Bakers	300	13.90	9.66	16.02	13.53
51-3021	Butchers and Meat Cutters	270	15.71	11.13	18.00	15.58
51-3022	Meat, Poultry, and Fish Cutters and Trimmers	80	11.63	8.63	13.14	12.39
51-4011	Computer-Controlled Machine Tool Operators, Metal and Plastic	70	20.30	13.23	23.84	19.01
51-4021	Extruding and Drawing Machine Operators, Metal and Plastic	160	19.89	14.87	22.41	19.48
51-4023	Rolling Machine Setters, Operators, and Tenders, Metal and Plastic	10	30.12	19.85	35.25	33.72
51-4031	Cutting, Punching, and Press Machine Operators, Metal and Plastic	140	15.20	10.48	17.56	15.41
2001	2 amily, 1 amily, and 1 1000 materials operators, metal and 1 labels	0	.0.20			

200	OCCUPATIONAL TITLE	Email	/¢\M_000	/¢\Estm	/¢\\\\\\\\\\\\\\\\\\\\\\\\\\\\\\\\\\\\	/¢\Madian
SOC	OCCUPATIONAL TITLE	Empl	(\$)Mean	(\$)Entry	(\$)Exp	(\$)Median
51-4033	Grinding, Lapping, Polishing, and Buffing Mach. Tool Operators, Metal and Plastic	NA	18.49	15.32	20.08	18.03
51-4033	Machinists	280	26.37	19.61	29.76	26.67
51-4041	Welders, Cutters, Solderers, and Brazers	350	23.99	17.55	27.21	23.67
51-4121	Welding, Soldering, and Brazing Machine Operators, and Tenders	30	16.66	13.72	18.12	16.64
51-4122	Plating and Coating Machine Operators, and Tenders Metal and Plastic	30	17.33	12.91	19.54	16.62
51-5111	Prepress Technicians and Workers	30	21.05	16.30	23.42	19.97
51-5112	Printing Press Operators  Print Dinding and Finishing Workers	270	21.88	14.01	25.82	22.56
51-5113	Print Binding and Finishing Workers	50	15.24	8.72	18.50	13.01
51-6011	Laundry and Dry-Cleaning Workers	610	10.74	8.45	11.88	10.07
51-6031	Sewing Machine Operators	30	16.37	14.78	17.16	16.82
51-6052	Tailors, Dressmakers, and Custom Sewers	10	15.63	12.13	17.38	14.14
51-6091	Extruding and Forming Machine Operators, Synthetic and Glass Fibers	40	18.70	15.01	20.55	18.91
51-6093	Upholsterers	NA	18.17	13.66	20.42	17.56
51-7011	Cabinetmakers and Bench Carpenters	120	17.19	10.77	20.40	17.89
51-8021	Stationary Engineers and Boiler Operators	40	30.22	24.59	33.04	31.03
51-8031	Water and Wastewater Treatment Plant and System Operators	180	25.11	18.59	28.37	25.77
51-8091	Chemical Plant and System Operators	160	31.41	25.37	34.43	32.55
51-8092	Gas Plant Operators	60	32.84	23.73	37.40	29.93
51-9011	Chemical Equipment Operators and Tenders	730	26.82	19.16	30.65	27.31
51-9012	Separating, Filtering, Clarifying, Precipitating, and Still Machine Operators	30	16.40	13.66	17.77	14.80
51-9021	Crushing, Grinding, and Polishing Machine Operators	30	17.06	12.08	19.54	16.69
51-9023	Mixing and Blending Machine Setters, Operators, and Tenders	170	19.56	15.91	21.38	18.44
51-9032	Cutting and Slicing Machine Setters, Operators, and Tenders	NA	17.34	12.44	19.78	17.20
51-9041	Extruding, Forming, Pressing, and Compacting Machine Operators	60	19.25	16.29	20.73	18.37
51-9061	Inspectors, Testers, Sorters, Samplers, and Weighers	520	22.05	14.16	25.99	21.14
51-9071	Jewelers and Precious Stone and Metal Workers	NA	17.67	11.78	20.61	19.58
51-9081	Dental Laboratory Technicians	40	23.34	15.66	27.18	21.47
51-9082	Medical Appliance Technicians	30	21.55	13.19	25.74	19.77
51-9111	Packaging and Filling Machine Operators and Tenders	360	16.60	11.88	18.96	13.99
51-9121	Coating, Painting, and Spraying Machine Setters, Operators, and Tenders	60	17.77	9.94	21.69	12.30
51-9122	Painters, Transportation Equipment	150	21.20	16.37	23.62	19.12
51-9151	Photographic Process Workers and Processing Machine Operators	NA	10.95	9.93	11.46	10.82

SOC	OCCUPATIONAL TITLE	Empl	(\$)Mean	(\$)Entry	(\$)Exp	(\$)Median
51-9191	Adhesive Bonding Machine Operators and Tenders	NA	14.10	10.77	15.77	13.30
51-9195	Molders, Shapers, and Casters, Except Metal and Plastic	40	17.36	12.33	19.88	15.02
51-9196	Paper Goods Machine Setters, Operators, and Tenders	20	17.14	14.03	18.69	16.71
51-9198	HelpersProduction Workers	210	14.28	10.14	16.36	13.42
51-9199	Production Workers, All Other	90	18.56	10.78	22.45	18.06
<u>53-0000</u>	<u>Transportation and Material Moving Occupations</u>	17,550	16.55	10.48	19.59	14.26
53-1021	First-Line Supervisors of Helpers, Laborers, and Material Movers, Hand	390	27.73	17.60	32.79	28.51
53-1031	First-Line Supervisors of Transportation and Vehicle Operators	490	30.26	20.32	35.23	29.62
53-2012	Commercial Pilots	80	98,324	63,211	115,881	100,490
53-3011	Ambulance Drivers and Attendants, Except Emergency Medical Technicians	NA	13.34	10.46	14.78	13.20
53-3021	Bus Drivers, Transit and Intercity	350	19.33	13.55	22.23	18.37
53-3022	Bus Drivers, School or Special Client	940	15.60	12.86	16.97	14.95
53-3031	Driver/Sales Workers	620	11.57	8.63	13.04	10.37
53-3032	Heavy and Tractor-Trailer Truck Drivers	2,270	22.76	16.30	25.99	21.75
53-3033	Light Truck or Delivery Services Drivers	1,570	16.58	10.16	19.79	14.36
53-3041	Taxi Drivers and Chauffeurs	330	12.92	10.19	14.29	12.45
53-3099	Motor Vehicle Operators, All Other	NA	13.53	8.49	16.05	12.62
53-5021	Captains, Mates, and Pilots of Water Vessels	30	32.96	17.81	40.53	31.89
53-6021	Parking Lot Attendants	270	10.25	8.54	11.10	9.51
53-6031	Automotive and Watercraft Service Attendants	180	13.56	9.24	15.72	11.53
53-6051	Transportation Inspectors	180	21.18	13.04	25.25	15.03
53-7021	Crane and Tower Operators	80	23.57	17.13	26.79	21.68
53-7032	Excavating and Loading Machine and Dragline Operators	100	23.15	17.73	25.87	23.27
53-7051	Industrial Truck and Tractor Operators	870	17.02	11.98	19.54	16.39
53-7061	Cleaners of Vehicles and Equipment	600	11.31	8.55	12.69	10.68
53-7062	Laborers and Freight, Stock, and Material Movers, Hand	4,070	13.94	9.67	16.07	12.09
53-7063	Machine Feeders and Offbearers	60	14.02	13.39	14.34	13.81
53-7064	Packers and Packagers, Hand	3,170	12.91	11.64	13.55	13.23
53-7081	Refuse and Recyclable Material Collectors	370	18.71	13.63	21.25	18.90

# **Kent County**

receptionist health programmer

Cassistant computer

Services data Officer

Intative chief fin

Ior consultant

Inclyst partner

Inclyst marke

/e payroll

coordinator specialist seles associate software

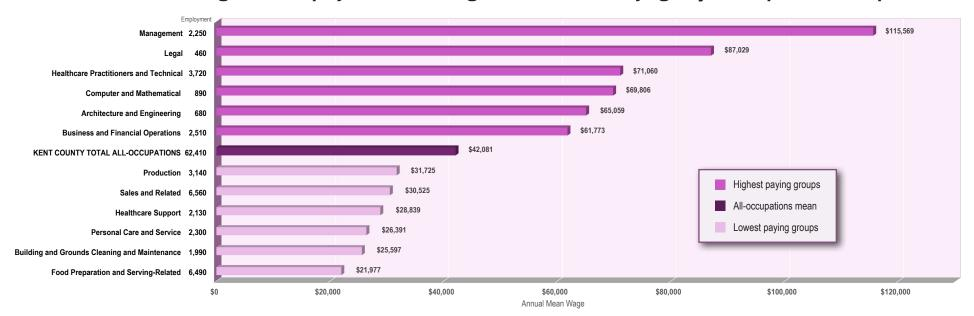
engineer

Delaware Wages 2015

https://lmi.delawareworks.com

### **KENT COUNTY**

### Annual Mean Wages and Employment for the Highest and Lowest Paying Major Occupational Groups



### Annual Mean Wages and Employment for the Highest and Lowest Paying Occupations

SOC	OCCUPATIONAL TITLE	(\$)Annual Mean	Empl
29-1069	Physicians and Surgeons, All Other	\$247,452	150
11-2021	Marketing Managers	\$163,425	10
23-1011	Lawyers	\$156,640	140
29-1062	Family and General Practitioners	\$155,290	60
11-1021	General and Operations Managers	\$141,794	540
11-3031	Financial Managers	\$138,928	80
00-0000	KENT COUNTY TOTAL ALL-OCCUPATIONS	\$42,081	62,410
39-2021	Nonfarm Animal Caretakers	\$19,118	110
43-4081	Hotel, Motel, and Resort Desk Clerks	\$19,020	110
35-3021	Combined Food Preparation and Serving Workers, Including Fast Food	\$18,879	2,150
35-9011	Dining Room and Cafeteria Attendants and Bartender Helpers	\$18,404	60
35-3022	Counter Attendants, Cafeteria, Food Concession, and Coffee Shop	\$18,025	110
35-2011	Cooks, Fast Food	\$17,898	180

11-000   Management Occupations   2,250   55.56   30.74   67.97     11-1021   General and Operations Managers   540   68.17   36.56   83.98     11-2021   Marketing Managers   10   78.57   68.11   83.80     11-3021   Computer and Information Systems Managers   70   46.86   34.85   52.86     11-3021   Computer and Information Systems Managers   70   55.15   39.42   63.02     11-3031   Financial Managers   80   66.79   42.24   79.07     11-3051   Industrial Production Managers   30   57.69   45.49   63.79     11-3051   Industrial Production Managers   10   63.73   40.52   75.34     11-3071   Transportation, Storage, and Distribution Managers   40   53.61   39.48   60.68     11-3121   Human Resources Managers   40   42.13   34.28   46.05     11-9021   Construction Managers   30   45.02   40.68   47.19     11-9031   Education Administrators, Preschool and Childcare Center/Program   NA   25.90   19.68   29.01     11-9041   Architectural and Engineering Managers   90   31.31   21.61   36.16     11-9051   Food Service Managers   90   31.31   21.61   36.16     11-9051   Food Service Managers   90   43.27   33.66   48.07     11-911   Medical and Health Services Managers   90   43.27   33.66   48.07     11-9131   Postmasters and Mail Superintendents   10   36.56   30.02   39.83     11-915   Social and Community Service Managers   40   29.29   23.93   31.96     11-9190   Business and Financial Operations Occupations   2,510   29.70   19.08   35.01     13-1002   Purchasing Agents, Except Wholesale, Retail, and Farm Products   80   28.49   21.26   32.10     13-1014   Compliance Officers   190   26.22   17.65   30.51     13-1015   Cost Estimators   26.00   35.78   28.41   39.46     13-1016   Logisticians   60   35.78   28.41   39.46     13-1081   Logisticians   60   35.78   28.41   39.46     13-1081   Logisticians   60   35.78   28.41   39.46     13-1081   Logisticians   26.01   36.60   35.78   28.41   39.46     13-1081   Logisticians   26.01   36.76   36.76   36.76     13-1081   Logisticians   26.01   36.76   36.76   36.76	soc	OCCUPATIONAL TITLE	Empl	(\$)Mean	(\$)Entry	(\$)Exp	(\$)Median
11-1021       General and Operations Managers       540       68.17       36.56       83.98         11-2021       Marketing Managers       10       78.57       68.11       83.80         11-3011       Administrative Services Managers       70       46.86       34.85       52.86         11-3021       Computer and Information Systems Managers       70       55.15       39.42       63.02         11-3031       Financial Managers       80       66.79       42.24       79.07         11-3051       Industrial Production Managers       30       57.69       45.49       63.79         11-3061       Purchasing Managers       10       63.73       40.52       75.34         11-3071       Transportation, Storage, and Distribution Managers       40       53.61       39.48       60.68         11-3121       Human Resources Managers       40       42.13       34.28       46.05         11-9021       Construction Managers       30       45.02       40.68       47.19         11-9031       Education Administrators, Preschool and Childcare Center/Program       NA       25.90       19.68       29.01         11-9041       Food Service Managers       90       31.31       21.61       36.16 </td <td>00-0000</td> <td>Total all occupations</td> <td>62,410</td> <td>20.23</td> <td>9.60</td> <td>25.55</td> <td>15.94</td>	00-0000	Total all occupations	62,410	20.23	9.60	25.55	15.94
11-2021       Marketing Managers       10       78.57       68.11       83.80         11-3011       Administrative Services Managers       70       46.86       34.85       52.86         11-3021       Computer and Information Systems Managers       70       55.15       39.42       63.02         11-3031       Financial Managers       80       66.79       42.24       79.07         11-3061       Purchasing Managers       10       63.73       40.52       75.34         11-3071       Transportation, Storage, and Distribution Managers       40       53.61       39.48       60.68         11-3121       Human Resources Managers       40       42.13       34.28       46.05         11-9021       Construction Managers       30       45.02       40.68       47.19         11-9031       Education Administrators, Preschool and Childcare Center/Program       NA       25.90       19.68       29.01         11-9041       Architectural and Engineering Managers       60       63.52       46.91       71.82         11-9051       Food Service Managers       10       29.58       26.99       30.88         11-911       Postmasters and Mail Superintendents       10       36.56       30.02       39.83<	<u>11-0000</u>	Management Occupations	2,250	55.56	30.74	67.97	48.13
11-3011       Administrative Services Managers       70       46.86       34.85       52.86         11-3021       Computer and Information Systems Managers       70       55.15       39.42       63.02         11-3031       Financial Managers       80       66.79       42.24       79.07         11-3051       Industrial Production Managers       30       57.69       45.49       63.79         11-3061       Purchasing Managers       10       63.73       40.52       75.34         11-3071       Transportation, Storage, and Distribution Managers       40       53.61       39.48       60.68         11-3021       Human Resources Managers       40       42.13       34.28       46.05         11-9021       Construction Managers       30       45.02       40.68       47.19         11-9021       Education Administrators, Preschool and Childcare Center/Program       NA       25.90       19.68       29.01         11-9041       Architectural and Engineering Managers       60       63.52       46.91       71.82         11-9051       Food Service Managers       90       31.31       21.61       36.16         11-9081       Lodging Managers       10       29.58       26.99       30.88	11-1021	General and Operations Managers	540	68.17	36.56	83.98	51.58
11-3021       Computer and Information Systems Managers       70       55.15       39.42       63.02         11-3031       Financial Managers       80       66.79       42.24       79.07         11-3051       Industrial Production Managers       30       57.69       45.49       63.79         11-3061       Purchasing Managers       10       63.73       40.52       75.34         11-3071       Transportation, Storage, and Distribution Managers       40       53.61       39.48       60.68         11-3121       Human Resources Managers       40       42.13       34.28       46.05         11-9021       Construction Managers       30       45.02       40.68       47.19         11-9031       Education Administrators, Preschool and Childcare Center/Program       NA       25.90       19.68       29.01         11-9041       Architectural and Engineering Managers       60       63.52       46.91       71.82         11-9051       Food Service Managers       90       31.31       21.61       36.16         11-9081       Lodging Managers       10       29.58       26.99       30.88         11-9111       Medical and Health Services Managers       10       36.56       30.02       39.83 <td>11-2021</td> <td>Marketing Managers</td> <td>10</td> <td>78.57</td> <td>68.11</td> <td>83.80</td> <td>80.38</td>	11-2021	Marketing Managers	10	78.57	68.11	83.80	80.38
11-3031       Financial Managers       80       66.79       42.24       79.07         11-3051       Industrial Production Managers       30       57.69       45.49       63.79         11-3061       Purchasing Managers       10       63.73       40.52       75.34       11.307         11-3071       Transportation, Storage, and Distribution Managers       40       53.61       39.48       60.68         11-3121       Human Resources Managers       40       42.13       34.28       46.05         11-9021       Construction Managers       30       45.02       40.68       47.19         11-9031       Education Administrators, Preschool and Childcare Center/Program       NA       25.90       19.68       29.01         11-9041       Architectural and Engineering Managers       60       63.52       46.91       71.82         11-9051       Food Service Managers       10       29.58       26.99       30.88         11-911       Medical and Health Services Managers       10       29.58       26.99       30.88         11-9131       Postmasters and Mail Superintendents       10       36.56       30.02       39.83         11-915       Social and Community Service Managers       140       29.29	11-3011	Administrative Services Managers	70	46.86	34.85	52.86	43.40
11-3051       Industrial Production Managers       30       57.69       45.49       63.79         11-3061       Purchasing Managers       10       63.73       40.52       75.34         11-3071       Transportation, Storage, and Distribution Managers       40       53.61       39.48       60.68         11-3121       Human Resources Managers       40       42.13       34.28       46.05         11-9021       Construction Managers       30       45.02       40.68       47.19         11-9021       Education Administrators, Preschool and Childcare Center/Program       NA       25.90       19.68       29.01         11-9041       Architectural and Engineering Managers       60       63.52       46.91       71.82         11-9051       Food Service Managers       90       31.31       21.61       36.16         11-9081       Lodging Managers       10       29.58       26.99       30.88         11-911       Medical and Health Services Managers       90       43.27       33.66       48.07         11-9131       Postmasters and Mail Superintendents       10       36.56       30.02       39.83         11-9199       Managers, All Other       90       55.38       35.87       65.13	11-3021	Computer and Information Systems Managers	70	55.15	39.42	63.02	51.60
11-3061       Purchasing Managers       10       63.73       40.52       75.34         11-3071       Transportation, Storage, and Distribution Managers       40       53.61       39.48       60.68         11-3121       Human Resources Managers       40       42.13       34.28       46.05         11-9021       Construction Managers       30       45.02       40.68       47.19         11-9031       Education Administrators, Preschool and Childcare Center/Program       NA       25.90       19.68       29.01         11-9041       Architectural and Engineering Managers       60       63.52       46.91       71.82         11-9051       Food Service Managers       90       31.31       21.61       36.16         11-9081       Lodging Managers       10       29.58       26.99       30.88         11-9111       Medical and Health Services Managers       90       43.27       33.66       48.07         11-9131       Postmasters and Mail Superintendents       10       36.56       30.02       39.83         11-9151       Social and Community Service Managers       140       29.29       23.93       31.96         11-9199       Managers, All Other       90       55.38       35.87       65.13	11-3031	Financial Managers	80	66.79	42.24	79.07	51.38
11-3071       Transportation, Storage, and Distribution Managers       40       53.61       39.48       60.68         11-3121       Human Resources Managers       40       42.13       34.28       46.05         11-9021       Construction Managers       30       45.02       40.68       47.19         11-9031       Education Administrators, Preschool and Childcare Center/Program       NA       25.90       19.68       29.01         11-9041       Architectural and Engineering Managers       60       63.52       46.91       71.82         11-9051       Food Service Managers       90       31.31       21.61       36.16         11-9081       Lodging Managers       10       29.58       26.99       30.88         11-9111       Medical and Health Services Managers       90       43.27       33.66       48.07         11-9131       Postmasters and Mail Superintendents       10       36.56       30.02       39.83         11-9151       Social and Community Service Managers       140       29.29       23.93       31.96         11-9199       Managers, All Other       90       55.38       35.87       65.13         13-1022       Wholesale and Retail Buyers, Except Farm Products       20       31.62	11-3051	Industrial Production Managers	30	57.69	45.49	63.79	53.95
11-3121       Human Resources Managers       40       42.13       34.28       46.05         11-9021       Construction Managers       30       45.02       40.68       47.19         11-9031       Education Administrators, Preschool and Childcare Center/Program       NA       25.90       19.68       29.01         11-9041       Architectural and Engineering Managers       60       63.52       46.91       71.82         11-9051       Food Service Managers       90       31.31       21.61       36.16         11-9081       Lodging Managers       10       29.58       26.99       30.88         11-9111       Medical and Health Services Managers       90       43.27       33.66       48.07         11-9131       Postmasters and Mail Superintendents       10       36.56       30.02       39.83         11-9151       Social and Community Service Managers       140       29.29       23.93       31.96         11-9199       Managers, All Other       90       55.38       35.87       65.13         13-1020       Business and Financial Operations Occupations       2,510       29.70       19.08       35.01         13-1023       Purchasing Agents, Except Wholesale, Retail, and Farm Products       80       28.49<	11-3061	Purchasing Managers	10	63.73	40.52	75.34	64.20
11-9021       Construction Managers       30       45.02       40.68       47.19         11-9031       Education Administrators, Preschool and Childcare Center/Program       NA       25.90       19.68       29.01         11-9041       Architectural and Engineering Managers       60       63.52       46.91       71.82         11-9051       Food Service Managers       90       31.31       21.61       36.16         11-9081       Lodging Managers       10       29.58       26.99       30.88         11-9111       Medical and Health Services Managers       90       43.27       33.66       48.07         11-9131       Postmasters and Mail Superintendents       10       36.56       30.02       39.83         11-9151       Social and Community Service Managers       140       29.29       23.93       31.96         11-9199       Managers, All Other       90       55.38       35.87       65.13         13-0000       Business and Financial Operations Occupations       2,510       29.70       19.08       35.01         13-1022       Wholesale and Retail Buyers, Except Farm Products       20       31.62       18.70       38.07         13-1041       Compliance Officers       190       26.22       17	11-3071	Transportation, Storage, and Distribution Managers	40	53.61	39.48	60.68	55.27
11-9031       Education Administrators, Preschool and Childcare Center/Program       NA       25.90       19.68       29.01         11-9041       Architectural and Engineering Managers       60       63.52       46.91       71.82         11-9051       Food Service Managers       90       31.31       21.61       36.16         11-9081       Lodging Managers       10       29.58       26.99       30.88         11-9111       Medical and Health Services Managers       90       43.27       33.66       48.07         11-9131       Postmasters and Mail Superintendents       10       36.56       30.02       39.83         11-9151       Social and Community Service Managers       140       29.29       23.93       31.96         11-9199       Managers, All Other       90       55.38       35.87       65.13         13-0000       Business and Financial Operations Occupations       2,510       29.70       19.08       35.01         13-1022       Wholesale and Retail Buyers, Except Farm Products       20       31.62       18.70       38.07         13-1023       Purchasing Agents, Except Wholesale, Retail, and Farm Products       80       28.49       21.26       32.10         13-1041       Compliance Officers       1	11-3121	Human Resources Managers	40	42.13	34.28	46.05	38.19
11-9041       Architectural and Engineering Managers       60       63.52       46.91       71.82         11-9051       Food Service Managers       90       31.31       21.61       36.16         11-9081       Lodging Managers       10       29.58       26.99       30.88         11-9111       Medical and Health Services Managers       90       43.27       33.66       48.07         11-9131       Postmasters and Mail Superintendents       10       36.56       30.02       39.83         11-9151       Social and Community Service Managers       140       29.29       23.93       31.96         11-9199       Managers, All Other       90       55.38       35.87       65.13         13-1022       Wholesale and Retail Buyers, Except Farm Products       20       31.62       18.70       38.07         13-1023       Purchasing Agents, Except Wholesale, Retail, and Farm Products       80       28.49       21.26       32.10         13-1041       Compliance Officers       190       26.22       17.65       30.51         13-1051       Cost Estimators       140       31.12       20.68       36.34         13-1071       Human Resources Specialists       260       25.51       19.33       28.61 <td>11-9021</td> <td>Construction Managers</td> <td>30</td> <td>45.02</td> <td>40.68</td> <td>47.19</td> <td>44.51</td>	11-9021	Construction Managers	30	45.02	40.68	47.19	44.51
11-9051       Food Service Managers       90       31.31       21.61       36.16         11-9081       Lodging Managers       10       29.58       26.99       30.88         11-9111       Medical and Health Services Managers       90       43.27       33.66       48.07         11-9131       Postmasters and Mail Superintendents       10       36.56       30.02       39.83         11-9151       Social and Community Service Managers       140       29.29       23.93       31.96         11-9199       Managers, All Other       90       55.38       35.87       65.13         13-0000       Business and Financial Operations Occupations       2,510       29.70       19.08       35.01         13-1022       Wholesale and Retail Buyers, Except Farm Products       20       31.62       18.70       38.07         13-1023       Purchasing Agents, Except Wholesale, Retail, and Farm Products       80       28.49       21.26       32.10         13-1041       Compliance Officers       190       26.22       17.65       30.51         13-1051       Cost Estimators       140       31.12       20.68       36.34         13-1071       Human Resources Specialists       260       25.51       19.33 <t< td=""><td>11-9031</td><td>Education Administrators, Preschool and Childcare Center/Program</td><td>NA</td><td>25.90</td><td>19.68</td><td>29.01</td><td>23.27</td></t<>	11-9031	Education Administrators, Preschool and Childcare Center/Program	NA	25.90	19.68	29.01	23.27
11-9081       Lodging Managers       10       29.58       26.99       30.88         11-9111       Medical and Health Services Managers       90       43.27       33.66       48.07         11-9131       Postmasters and Mail Superintendents       10       36.56       30.02       39.83         11-9151       Social and Community Service Managers       140       29.29       23.93       31.96         11-9199       Managers, All Other       90       55.38       35.87       65.13         13-0000       Business and Financial Operations Occupations       2,510       29.70       19.08       35.01         13-1022       Wholesale and Retail Buyers, Except Farm Products       20       31.62       18.70       38.07         13-1023       Purchasing Agents, Except Wholesale, Retail, and Farm Products       80       28.49       21.26       32.10         13-1041       Compliance Officers       190       26.22       17.65       30.51         13-1051       Cost Estimators       140       31.12       20.68       36.34         13-1071       Human Resources Specialists       260       25.51       19.33       28.61         13-1081       Logisticians       60       35.78       28.41       39.46 </td <td>11-9041</td> <td>Architectural and Engineering Managers</td> <td>60</td> <td>63.52</td> <td>46.91</td> <td>71.82</td> <td>55.44</td>	11-9041	Architectural and Engineering Managers	60	63.52	46.91	71.82	55.44
11-9111       Medical and Health Services Managers       90       43.27       33.66       48.07         11-9131       Postmasters and Mail Superintendents       10       36.56       30.02       39.83         11-9151       Social and Community Service Managers       140       29.29       23.93       31.96         11-9199       Managers, All Other       90       55.38       35.87       65.13         13-0000       Business and Financial Operations Occupations       2,510       29.70       19.08       35.01         13-1022       Wholesale and Retail Buyers, Except Farm Products       20       31.62       18.70       38.07         13-1023       Purchasing Agents, Except Wholesale, Retail, and Farm Products       80       28.49       21.26       32.10         13-1041       Compliance Officers       190       26.22       17.65       30.51         13-1051       Cost Estimators       140       31.12       20.68       36.34         13-1071       Human Resources Specialists       260       25.51       19.33       28.61         13-1081       Logisticians       60       35.78       28.41       39.46	11-9051	Food Service Managers	90	31.31	21.61	36.16	27.18
11-9131       Postmasters and Mail Superintendents       10       36.56       30.02       39.83         11-9151       Social and Community Service Managers       140       29.29       23.93       31.96         11-9199       Managers, All Other       90       55.38       35.87       65.13         13-0000       Business and Financial Operations Occupations       2,510       29.70       19.08       35.01         13-1022       Wholesale and Retail Buyers, Except Farm Products       20       31.62       18.70       38.07         13-1023       Purchasing Agents, Except Wholesale, Retail, and Farm Products       80       28.49       21.26       32.10         13-1041       Compliance Officers       190       26.22       17.65       30.51         13-1051       Cost Estimators       140       31.12       20.68       36.34         13-1071       Human Resources Specialists       260       25.51       19.33       28.61         13-1081       Logisticians       60       35.78       28.41       39.46	11-9081	Lodging Managers	10	29.58	26.99	30.88	28.82
11-9151       Social and Community Service Managers       140       29.29       23.93       31.96         11-9199       Managers, All Other       90       55.38       35.87       65.13         13-0000       Business and Financial Operations Occupations       2,510       29.70       19.08       35.01         13-1022       Wholesale and Retail Buyers, Except Farm Products       20       31.62       18.70       38.07         13-1023       Purchasing Agents, Except Wholesale, Retail, and Farm Products       80       28.49       21.26       32.10         13-1041       Compliance Officers       190       26.22       17.65       30.51         13-1051       Cost Estimators       140       31.12       20.68       36.34         13-1071       Human Resources Specialists       260       25.51       19.33       28.61         13-1081       Logisticians       60       35.78       28.41       39.46	11-9111	Medical and Health Services Managers	90	43.27	33.66	48.07	40.58
11-9199       Managers, All Other       90       55.38       35.87       65.13         13-0000       Business and Financial Operations Occupations       2,510       29.70       19.08       35.01         13-1022       Wholesale and Retail Buyers, Except Farm Products       20       31.62       18.70       38.07         13-1023       Purchasing Agents, Except Wholesale, Retail, and Farm Products       80       28.49       21.26       32.10         13-1041       Compliance Officers       190       26.22       17.65       30.51         13-1051       Cost Estimators       140       31.12       20.68       36.34         13-1071       Human Resources Specialists       260       25.51       19.33       28.61         13-1081       Logisticians       60       35.78       28.41       39.46	11-9131	Postmasters and Mail Superintendents	10	36.56	30.02	39.83	36.54
13-0000       Business and Financial Operations Occupations       2,510       29.70       19.08       35.01         13-1022       Wholesale and Retail Buyers, Except Farm Products       20       31.62       18.70       38.07         13-1023       Purchasing Agents, Except Wholesale, Retail, and Farm Products       80       28.49       21.26       32.10         13-1041       Compliance Officers       190       26.22       17.65       30.51         13-1051       Cost Estimators       140       31.12       20.68       36.34         13-1071       Human Resources Specialists       260       25.51       19.33       28.61         13-1081       Logisticians       60       35.78       28.41       39.46	11-9151	Social and Community Service Managers	140	29.29	23.93	31.96	28.16
13-1022       Wholesale and Retail Buyers, Except Farm Products       20       31.62       18.70       38.07         13-1023       Purchasing Agents, Except Wholesale, Retail, and Farm Products       80       28.49       21.26       32.10         13-1041       Compliance Officers       190       26.22       17.65       30.51         13-1051       Cost Estimators       140       31.12       20.68       36.34         13-1071       Human Resources Specialists       260       25.51       19.33       28.61         13-1081       Logisticians       60       35.78       28.41       39.46	11-9199	Managers, All Other	90	55.38	35.87	65.13	43.65
13-1022       Wholesale and Retail Buyers, Except Farm Products       20       31.62       18.70       38.07         13-1023       Purchasing Agents, Except Wholesale, Retail, and Farm Products       80       28.49       21.26       32.10         13-1041       Compliance Officers       190       26.22       17.65       30.51         13-1051       Cost Estimators       140       31.12       20.68       36.34         13-1071       Human Resources Specialists       260       25.51       19.33       28.61         13-1081       Logisticians       60       35.78       28.41       39.46							
13-1023       Purchasing Agents, Except Wholesale, Retail, and Farm Products       80       28.49       21.26       32.10         13-1041       Compliance Officers       190       26.22       17.65       30.51         13-1051       Cost Estimators       140       31.12       20.68       36.34         13-1071       Human Resources Specialists       260       25.51       19.33       28.61         13-1081       Logisticians       60       35.78       28.41       39.46	<u>13-0000</u>	<b>Business and Financial Operations Occupations</b>	2,510	29.70	19.08	35.01	27.03
13-1041       Compliance Officers       190       26.22       17.65       30.51       17.65       17.65       30.34       17.65       30.34       17.65       17.65       30.34       17.65       17.65       17.65       17.65       17.65       17.65       17.65       17.65       17.65       17.65       17.65       17.65<	13-1022	Wholesale and Retail Buyers, Except Farm Products	20	31.62	18.70	38.07	34.78
13-1051       Cost Estimators       140       31.12       20.68       36.34	13-1023	Purchasing Agents, Except Wholesale, Retail, and Farm Products	80	28.49	21.26	32.10	26.17
13-1071 Human Resources Specialists       260       25.51       19.33       28.61         13-1081 Logisticians       60       35.78       28.41       39.46	13-1041	Compliance Officers	190	26.22	17.65	30.51	23.37
13-1081 Logisticians 60 35.78 28.41 39.46	13-1051	Cost Estimators	140	31.12	20.68	36.34	26.34
, and the second se	13-1071	Human Resources Specialists	260	25.51	19.33	28.61	23.43
13-1111 Management Analysts 230 29.22 21.55 33.05	13-1081	Logisticians	60	35.78	28.41	39.46	34.92
•	13-1111	Management Analysts	230	29.22	21.55	33.05	26.49
13-1121 Meeting, Convention, and Event Planners 30 22.37 15.94 25.59	13-1121	Meeting, Convention, and Event Planners	30	22.37	15.94	25.59	22.09
13-1131 Fundraisers 30 28.16 20.55 31.97	13-1131	Fundraisers	30	28.16	20.55	31.97	26.15
13-1141 Compensation, Benefits, and Job Analysis Specialists 20 28.94 20.60 33.11	13-1141	Compensation, Benefits, and Job Analysis Specialists	20	28.94	20.60	33.11	26.45

soc	OCCUPATIONAL TITLE	Empl	(\$)Mean	(\$)Entry	(\$)Exp	(\$)Median
13-1151	Training and Development Specialists	150	29.90	21.27	34.21	27.98
13-1161	Market Research Analysts and Marketing Specialists	80	31.28	19.14	37.35	24.13
13-1199	Business Operations Specialists, All Other	180	33.48	23.00	38.72	33.04
13-2011	Accountants and Auditors	440	30.00	19.07	35.46	26.39
13-2021	Appraisers and Assessors of Real Estate	50	22.99	19.43	24.77	22.64
13-2031	Budget Analysts	50	28.85	21.99	32.28	28.05
13-2051	Financial Analysts	30	35.26	24.34	40.73	35.05
13-2052	Personal Financial Advisors	40	56.48	28.45	70.50	44.37
13-2072	Loan Officers	90	34.62	25.14	39.36	34.63
13-2081	Tax Examiners and Collectors, and Revenue Agents	20	26.62	19.64	30.11	23.73
<u>15-0000</u>	Computer and Mathematical Occupations	890	33.56	22.53	39.07	31.86
15-1121	Computer Systems Analysts	160	41.06	32.49	45.35	41.12
15-1131	Computer Programmers	110	33.63	25.16	37.87	32.40
15-1132	Software Developers, Applications	80	40.82	31.59	45.44	39.68
15-1133	Software Developers, Systems Software	20	51.36	45.06	54.52	54.09
15-1134	Web Developers	30	33.95	18.98	41.44	30.93
15-1141	Database Administrators	30	34.00	25.06	38.48	30.75
15-1142	Network and Computer Systems Administrators	140	27.77	21.44	30.93	26.44
15-1143	Computer Network Architects	60	42.76	32.02	48.13	39.04
15-1151	Computer User Support Specialists	150	24.03	16.41	27.85	24.88
15-1152	Computer Network Support Specialists	50	26.19	21.48	28.54	24.52
15-2031	Operations Research Analysts	NA	31.67	22.53	36.23	27.00
<u>17-0000</u>	Architecture and Engineering Occupations	680	31.28	19.88	36.98	30.28
17-1011	Architects, Except Landscape and Naval	10	33.47	25.36	37.53	33.90
17-2051	Civil Engineers	220	36.35	28.54	40.25	34.62
17-2071	Electrical Engineers	10	39.78	31.02	44.16	40.38
17-2081	Environmental Engineers	50	32.03	25.96	35.06	32.31
17-2112	Industrial Engineers	60	41.47	32.99	45.71	40.48
17-2141	Mechanical Engineers	10	48.07	36.40	53.91	44.40
17-3011	Architectural and Civil Drafters	40	22.10	17.41	24.45	22.10

soc	OCCUPATIONAL TITLE	Empl	(\$)Mean	(\$)Entry	(\$)Exp	(\$)Median
17-3022	Civil Engineering Technicians	160	21.49	15.06	24.71	20.84
17-3031	Surveying and Mapping Technicians	20	18.95	14.30	21.28	19.27
<u>19-0000</u>	Life, Physical, and Social Science Occupations	650	29.05	19.57	33.79	27.27
19-1022	Microbiologists	90	31.53	21.97	36.31	29.63
19-2031	Chemists	40	29.02	22.90	32.09	26.96
19-2041	Environmental Scientists and Specialists, Including Health	140	26.34	20.30	29.35	25.53
19-3011	Economists	10	32.56	25.04	36.31	30.21
19-3031	Clinical, Counseling, and School Psychologists	50	38.16	27.02	43.73	39.22
19-3051	Urban and Regional Planners	110	28.13	22.51	30.94	27.49
19-4091	Environmental Science and Protection Technicians, Including Health	30	17.57	13.43	19.64	15.98
<u>21-0000</u>	Community and Social Services Occupations	1,210	21.04	13.83	24.65	19.99
21-1012	Educational, Guidance, School, and Vocational Counselors	200	30.23	21.35	34.67	31.58
21-1013	Marriage and Family Therapists	70	24.18	21.93	25.30	24.07
21-1015	Rehabilitation Counselors	80	18.42	13.92	20.67	19.11
21-1021	Child, Family, and School Social Workers	270	18.04	14.48	19.82	17.46
21-1022	Healthcare Social Workers	70	26.42	18.75	30.26	24.86
21-1023	Mental Health and Substance Abuse Social Workers	60	24.36	17.94	27.57	24.61
21-1029	Social Workers, All Other	20	28.35	21.25	31.90	24.31
21-1091	Health Educators	20	25.92	16.43	30.67	20.13
21-1094	Community Health Workers	50	16.19	12.27	18.14	15.43
21-1099	Community and Social Service Specialists, All Other	80	15.48	10.51	17.96	14.06
23-0000	Legal Occupations	460	41.84	18.85	53.34	26.07
23-1011	Lawyers	140	75.31	42.90	91.51	55.84
23-2011	Paralegals and Legal Assistants	150	22.27	18.75	24.02	21.41
23-2099	Legal Support Workers, All Other	70	23.36	17.17	26.46	23.97
<u>25-0000</u>	Education, Training, and Library Occupations	4,730	26.74	15.41	32.41	25.88
25-2011	Preschool Teachers, Except Special Education	210	13.48	9.76	15.33	12.31
25-2012	Kindergarten Teachers, Except Special Education	NA	51,774	35,190	60,065	55,613

soc	OCCUPATIONAL TITLE	Empl	(\$)Mean	(\$)Entry	(\$)Exp	(\$)Median
25-2021	Elementary School Teachers, Except Special Education	580	55,833	43,776	61,862	54,617
25-3021	Self-Enrichment Education Teachers	20	26.13	15.44	31.48	28.00
25-4021	Librarians	110	28.71	23.14	31.49	28.39
25-4031	Library Technicians	50	14.97	12.18	16.36	14.84
25-9031	Instructional Coordinators	130	34.21	26.58	38.02	34.55
25-9099	Education, Training, and Library Workers, All Other	70	17.15	11.39	20.03	15.92
<u>27-0000</u>	Arts, Design, Entertainment, Sports, and Media Occupations	530	21.79	9.90	27.73	19.85
27-1023	Floral Designers	20	10.70	8.52	11.78	9.51
27-1024	Graphic Designers	50	22.37	16.05	25.53	21.15
27-1026	Merchandise Displayers and Window Trimmers	40	11.13	8.40	12.50	9.50
27-2012	Producers and Directors	10	30.89	22.83	34.91	33.46
27-3031	Public Relations Specialists	110	30.41	18.56	36.33	28.04
27-4011	Audio and Video Equipment Technicians	20	22.75	18.25	25.01	23.32
27-4021	Photographers	40	20.85	9.78	26.38	17.34
29-0000	Healthcare Practitioners and Technical Occupations	3,720	34.16	16.62	42.93	28.51
29-1011		3,720	64.60	32.11	80.85	59.95
	Chiropractors  Distillana and Nutritionists					
29-1031	Dietitians and Nutritionists	30	26.41	18.59	30.32	25.71
29-1041	Optometrists	NA 120	66.78	59.57	70.38	69.71
29-1051	Pharmacists  Facility and Consequence Production and Consequence C	120	56.90	42.26	64.22	59.82
29-1062	Family and General Practitioners	60	74.66	46.81	88.58	67.60
29-1069	Physicians and Surgeons, All Other	150	118.97	N/A	N/A	N/A
29-1071	Physician Assistants	70	58.25	43.88	65.44	63.30
29-1122	Occupational Therapists	NA	36.49	23.54	42.97	35.59
29-1123	Physical Therapists	100	41.38	33.72	45.21	40.54
29-1127	Speech-Language Pathologists	40	33.04	23.65	37.73	34.32
29-1131	Veterinarians	40	44.05	31.15	50.50	37.40
29-1141	Registered Nurses	1,150	31.81	26.18	34.62	31.01
29-1171	Nurse Practitioners	90	50.72	37.26	57.45	47.46
29-2012	Medical and Clinical Laboratory Technicians	NA	22.58	17.10	25.32	23.75
29-2021	Dental Hygienists	110	31.19	26.01	33.78	32.99

soc	OCCUPATIONAL TITLE	Empl	(\$)Mean	(\$)Entry	(\$)Exp	(\$)Median
00 0004			00.40	05.70	04.07	22.27
29-2034	Radiologic Technologists and Technicians	NA	29.48	25.70	31.37	29.27
29-2041	Emergency Medical Technicians and Paramedics	330	16.35	12.93	18.07	14.69
29-2052	Pharmacy Technicians	NA	12.83	10.59	13.95	11.64
29-2055	Surgical Technologists	50	21.94	16.06	24.88	21.36
29-2061	Licensed Practical and Licensed Vocational Nurses	390	21.35	17.71	23.17	21.51
29-2071	Medical Records and Health Information Technicians	50	16.15	13.23	17.61	15.05
29-2081	Opticians, Dispensing	NA	19.17	15.62	20.95	19.37
29-2099	Health Technologists and Technicians, All Other	40	23.86	15.52	28.03	22.91
29-9011	Occupational Health and Safety Specialists	80	24.42	18.24	27.51	22.72
31-0000	Healthcare Support Occupations	2,130	13.86	10.97	15.31	13.36
31-1011	Home Health Aides	420	12.56	10.83	13.43	12.80
31-1014	Nursing Assistants	910	13.59	11.24	14.76	13.44
31-1015	Orderlies	40	12.73	10.43	13.89	13.26
31-2021	Physical Therapist Assistants	NA	27.19	22.28	29.65	27.28
31-2022	Physical Therapist Aides	30	12.49	9.47	14.00	12.32
31-9091	Dental Assistants	170	16.15	11.68	18.38	16.69
31-9092	Medical Assistants	300	13.48	11.20	14.62	13.58
31-9094	Medical Transcriptionists	50	12.31	10.69	13.12	11.33
31-9096	Veterinary Assistants and Laboratory Animal Caretakers	60	12.56	10.61	13.54	12.08
<u>33-0000</u>	Protective Service Occupations	2,070	21.52	13.31	25.62	18.16
33-1012	First-Line Supervisors of Police and Detectives	80	47.72	35.92	53.61	49.01
33-1099	First-Line Supervisors of Protective Service Workers, All Other	60	25.56	18.80	28.94	25.01
33-3051	Police and Sheriff's Patrol Officers	380	32.07	21.57	37.33	31.17
33-9021	Private Detectives and Investigators	NA	20.84	14.63	23.94	21.63
33-9032	Security Guards	290	12.59	9.50	14.13	11.60
33-9092	Lifeguards, Ski Patrol, and Other Recreational Protective Service Workers	20	10.17	9.20	10.65	10.29
33-9099	Protective Service Workers, All Other	70	19.54	14.34	22.14	19.45

SOC	OCCUPATIONAL TITLE	Empl	(\$)Mean	(\$)Entry	(\$)Exp	(\$)Median
35-0000	Food Preparation and Serving-Related Occupations	6,490	10.57	8.48	11.61	9.24
35-0000 35-1011	Chefs and Head Cooks	40	20.56	16.05	22.81	20.05
35-1011	First-Line Supervisors of Food Preparation and Serving Workers	450	17.25	11.37	20.20	17.51
35-2011	Cooks, Fast Food	180	8.60	8.56	8.63	8.76
35-2012	Cooks, Institution and Cafeteria	490	14.33	12.58	15.21	14.17
35-2014	Cooks, Restaurant	590	10.70	8.45	11.82	10.18
35-2021	Food Preparation Workers	250	10.73	8.52	10.75	9.33
35-3011	Bartenders	210	10.43	8.44	11.42	9.87
35-3021	Combined Food Preparation and Serving Workers, Including Fast Food	2,150	9.08	8.47	9.38	8.93
35-3022	Counter Attendants, Cafeteria, Food Concession, and Coffee Shop	110	8.67	8.45	8.77	8.70
35-3031	Waiters and Waitresses	1,180	10.16	8.46	11.00	9.12
35-3041	Food Servers, Nonrestaurant	NA	9.40	8.52	9.84	8.93
35-9011	Dining Room and Cafeteria Attendants and Bartender Helpers	60	8.85	8.38	9.08	8.66
35-9021	Dishwashers	210	9.40	8.49	9.85	9.13
35-9031	Hosts and Hostesses, Restaurant, Lounge, and Coffee Shop	370	9.37	8.49	9.81	8.98
<u>37-0000</u>	Building and Grounds Cleaning and Maintenance Occupations	1,990	12.31	8.76	14.08	11.13
37-1011	First-Line Supervisors of Housekeeping and Janitorial Workers	80	16.49	12.19	18.63	16.03
37-1012	First-Line Supervisors of Landscaping and Groundskeeping Workers	30	27.89	20.67	31.50	29.73
37-2011	Janitors and Cleaners, Except Maids and Housekeeping Cleaners	1,270	11.95	9.09	13.38	11.20
37-2012	Maids and Housekeeping Cleaners	310	9.62	8.50	10.18	9.15
37-2021	Pest Control Workers	20	16.59	13.70	18.04	16.28
37-3011	Landscaping and Groundskeeping Workers	260	12.27	8.84	13.99	11.55
39-0000	Personal Care and Service Occupations	2,300	12.69	8.64	14.71	10.63
39-1021	First-Line Supervisors of Personal Service Workers	60	23.79	16.84	27.26	24.26
39-2021	Nonfarm Animal Caretakers	110	9.19	8.55	9.51	8.97
39-3091	Amusement and Recreation Attendants	210	9.56	8.45	10.12	9.27
39-5012	Hairdressers, Hairstylists, and Cosmetologists	290	14.90	8.59	18.05	11.40
39-9011	Childcare Workers	180	10.89	8.48	12.10	10.76
39-9021	Personal Care Aides	560	10.54	10.23	10.69	10.59

SOC	OCCUPATIONAL TITLE	Empl	(\$)Mean	(\$)Entry	(\$)Exp	(\$)Median
39-9031	Fitness Trainers and Aerobics Instructors	80	15.85	10.22	18.67	16.09
39-9032	Recreation Workers	120	12.81	9.36	14.53	11.29
<u>41-0000</u>	Sales and Related Occupations	6,560	14.68	8.47	17.78	10.83
41-1011	First-Line Supervisors of Retail Sales Workers	700	22.95	15.02	26.91	21.44
41-1012	First-Line Supervisors of Non-Retail Sales Workers	60	37.36	21.19	45.45	32.72
41-2011	Cashiers	1,750	9.47	8.47	9.97	9.03
41-2021	Counter and Rental Clerks	220	12.61	9.00	14.42	12.30
41-2022	Parts Salespersons	160	14.43	10.07	16.61	14.35
41-2031	Retail Salespersons	2,830	12.10	8.47	13.91	9.99
41-3021	Insurance Sales Agents	70	31.80	14.92	40.23	23.54
41-3031	Securities, Commodities, and Financial Services Sales Agents	40	38.09	13.39	50.44	25.11
41-3099	Sales Representatives, Services, All Other	200	23.26	13.50	28.14	20.94
41-4011	Sales Reps., Wholesale and Manuf., Technical and Scientific Products	30	47.88	31.19	56.23	43.46
41-4012	Sales Reps., Wholesale and Manuf., Except Tech. and Scientific Products	180	31.98	18.26	38.83	27.17
41-9022	Real Estate Sales Agents	60	20.25	13.38	23.68	17.11
41-9031	Sales Engineers	NA	65.00	57.65	68.67	67.63
41-9099	Sales and Related Workers, All Other	40	22.90	12.40	28.15	23.88
<u>43-0000</u>	Office and Administrative Support Occupations	9,990	15.75	10.15	18.55	14.83
43-1011	First-Line Supervisors of Office and Administrative Support Workers	730	21.77	15.15	25.08	21.42
43-2011	Switchboard Operators, Including Answering Service	40	12.69	10.45	13.82	11.75
43-3011	Bill and Account Collectors	140	17.92	13.12	20.32	16.87
43-3021	Billing and Posting Clerks and Machine Operators	270	15.68	11.52	17.76	15.59
43-3031	Bookkeeping, Accounting, and Auditing Clerks	660	17.57	12.89	19.90	16.50
43-3051	Payroll and Timekeeping Clerks	70	19.04	13.68	21.72	19.66
43-3061	Procurement Clerks	20	19.66	16.24	21.37	18.86
43-3071	Tellers	200	12.97	10.46	14.22	12.81
43-4031	Court, Municipal, and License Clerks	260	16.59	13.49	18.14	16.35
43-4051	Customer Service Representatives	810	12.12	8.53	13.91	10.40
43-4071	File Clerks	100	14.86	11.54	16.52	15.28
43-4081	Hotel, Motel, and Resort Desk Clerks	110	9.14	8.60	9.42	8.96

SOC	OCCUPATIONAL TITLE	Empl	(\$)Mean	(\$)Entry	(\$)Exp	(\$)Median
43-4111	Interviewers, Except Eligibility and Loan	NA	16.18	12.04	18.25	15.65
43-4121	Library Assistants, Clerical	NA	9.99	8.67	10.65	10.14
43-4141	New Accounts Clerks	20	15.86	13.41	17.08	14.82
43-4151	Order Clerks	70	14.31	10.11	16.41	15.50
43-4161	Human Resources Assistants, Except Payroll and Timekeeping	110	17.76	14.68	19.29	17.49
43-4171	Receptionists and Information Clerks	380	11.38	9.03	12.56	10.77
43-4199	Information and Record Clerks, All Other	110	20.88	16.04	23.30	21.65
43-5031	Police, Fire, and Ambulance Dispatchers	40	20.38	16.08	22.53	20.07
43-5032	Dispatchers, Except Police, Fire, and Ambulance	80	19.18	12.17	22.69	20.56
43-5041	Meter Readers, Utilities	10	22.44	14.61	26.36	19.87
43-5051	Postal Service Clerks	40	24.64	18.30	27.81	27.31
43-5052	Postal Service Mail Carriers	170	23.62	17.11	26.88	25.27
43-5061	Production, Planning, and Expediting Clerks	60	24.18	18.85	26.84	24.64
43-5071	Shipping, Receiving, and Traffic Clerks	260	17.66	11.24	20.87	17.56
43-5081	Stock Clerks and Order Fillers	1,060	11.73	8.50	13.34	10.62
43-5111	Weighers, Measurers, Checkers, and Samplers, Recordkeeping	30	19.02	14.29	21.39	20.22
43-6011	Executive Secretaries and Executive Administrative Assistants	130	23.70	19.21	25.95	23.80
43-6012	Legal Secretaries	110	15.60	12.45	17.17	13.83
43-6013	Medical Secretaries	560	14.84	11.67	16.42	14.80
43-6014	Secretaries and Administrative Assistants, Except Legal, Medical, and Executive	1,410	17.21	12.76	19.43	16.95
43-9011	Computer Operators	70	21.48	15.40	24.52	22.12
43-9021	Data Entry Keyers	100	14.41	11.25	15.99	13.51
43-9022	Word Processors and Typists	20	16.67	10.73	19.64	19.03
43-9041	Insurance Claims and Policy Processing Clerks	NA	17.82	14.95	19.25	16.80
43-9061	Office Clerks, General	1,020	12.90	9.35	14.67	12.17
43-9199	Office and Administrative Support Workers, All Other	120	15.64	10.30	18.32	13.91
<u>45-0000</u>	Farming, Fishing, and Forestry Occupations	190	16.96	10.74	20.07	16.15
45-2092	Farmworkers and Laborers, Crop, Nursery, and Greenhouse	20	13.35	10.28	14.89	12.76

soc	OCCUPATIONAL TITLE	Empl	(\$)Mean	(\$)Entry	(\$)Exp	(\$)Median
47-0000	Construction and Extraction Occupations	2,060	20.46	13.64	23.88	18.83
47-1011	First-Line Supervisors of Construction Trades and Extraction Workers	160	31.21	24.40	34.62	30.27
47-2021	Brickmasons and Blockmasons	20	24.49	21.27	26.09	24.78
47-2031	Carpenters	280	20.35	13.04	24.01	18.98
47-2051	Cement Masons and Concrete Finishers	80	25.44	19.20	28.56	23.16
47-2061	Construction Laborers	350	15.00	12.66	16.16	14.98
47-2071	Paving, Surfacing, and Tamping Equipment Operators	70	17.35	13.47	19.29	15.61
47-2073	Operating Engineers and Other Construction Equipment Operators	220	19.49	14.96	21.75	20.02
47-2111	Electricians	260	20.80	16.47	22.96	20.01
47-2141	Painters, Construction and Maintenance	30	15.30	8.64	18.63	10.81
47-2152	Plumbers, Pipefitters, and Steamfitters	120	26.66	20.22	29.87	25.57
47-3012	HelpersCarpenters	50	14.11	12.74	14.79	13.94
47-4011	Construction and Building Inspectors	90	25.30	19.47	28.22	26.24
47-4051	Highway Maintenance Workers	10	15.86	12.48	17.54	16.09
49-0000	Installation, Maintenance, and Repair Occupations	2,410	22.42	14.15	26.55	21.51
49-1011	First-Line Supervisors of Mechanics, Installers, and Repairers	250	30.42	21.06	35.11	29.31
49-2011	Computer, Automated Teller, and Office Machine Repairers	20	16.75	12.46	18.89	17.00
49-2022	Telecommunications Equipment Installers and Repairers	80	24.40	18.64	27.27	24.14
49-2098	Security and Fire Alarm Systems Installers	40	22.34	18.47	24.28	22.18
49-3021	Automotive Body and Related Repairers	50	22.34	14.49	26.27	24.99
49-3023	Automotive Service Technicians and Mechanics	430	19.54	13.69	22.46	18.37
49-3031	Bus and Truck Mechanics and Diesel Engine Specialists	60	21.13	16.54	23.43	20.64
49-3041	Farm Equipment Mechanics and Service Technicians	40	17.36	10.82	20.63	17.22
49-3042	Mobile Heavy Equipment Mechanics, Except Engines	30	18.87	14.27	21.17	16.69
49-3053	Outdoor Power Equipment and Other Small Engine Mechanics	30	15.27	13.38	16.21	15.29
49-3092	Recreational Vehicle Service Technicians	20	14.14	9.27	16.57	14.44
49-3093	Tire Repairers and Changers	50	10.02	8.36	10.85	9.60
49-9012	Control and Valve Installers and Repairers, Except Mechanical Door	30	23.95	16.08	27.89	21.69
49-9021	Heating, Air Conditioning, and Refrigeration Mechanics and Installers	NA	21.33	19.39	22.30	21.56
49-9041	Industrial Machinery Mechanics	190	22.92	17.39	25.68	23.27
49-9051	Electrical Power-Line Installers and Repairers	40	33.67	25.44	37.79	32.30

soc	OCCUPATIONAL TITLE	Empl	(\$)Mean	(\$)Entry	(\$)Exp	(\$)Median
49-9071	Maintenance and Repair Workers, General	370	18.97	13.30	21.80	18.48
49-9091	Coin, Vending, and Amusement Machine Servicers and Repairers	50	17.54	13.02	19.79	16.99
49-9098	HelpersInstallation, Maintenance, and Repair Workers	110	12.95	10.69	14.09	13.12
49-9099	Installation, Maintenance, and Repair Workers, All Other	60	34.52	27.00	38.29	35.96
<u>51-0000</u>	Production Occupations	3,140	15.25	10.10	17.83	12.16
51-1011	First-Line Supervisors of Production and Operating Workers	190	30.64	19.96	35.98	28.67
51-2092	Team Assemblers	210	15.17	11.39	17.06	14.49
51-2099	Assemblers and Fabricators, All Other	60	13.85	10.16	15.69	14.04
51-3011	Bakers	110	11.66	8.61	13.19	10.56
51-3021	Butchers and Meat Cutters	50	15.74	9.40	18.91	13.99
51-3092	Food Batchmakers	NA	11.02	10.77	11.14	10.99
51-3099	Food Processing Workers, All Other	70	12.65	10.70	13.62	13.22
51-4031	Cutting, Punching, and Press Machine Operators, Metal and Plastic	NA	16.38	13.57	17.79	15.85
51-4041	Machinists	30	18.33	12.28	21.36	16.13
51-4121	Welders, Cutters, Solderers, and Brazers	50	19.54	15.59	21.52	18.62
51-6011	Laundry and Dry-Cleaning Workers	150	10.29	8.49	11.19	9.79
51-6031	Sewing Machine Operators	30	11.33	8.68	12.66	9.49
51-6052	Tailors, Dressmakers, and Custom Sewers	NA	14.36	13.16	14.97	14.15
51-8031	Water and Wastewater Treatment Plant and System Operators	50	18.98	15.01	20.96	19.00
51-9061	Inspectors, Testers, Sorters, Samplers, and Weighers	160	16.48	10.72	19.35	14.41
51-9111	Packaging and Filling Machine Operators and Tenders	220	12.15	9.92	13.27	11.29
51-9121	Coating, Painting, and Spraying Machine Setters, Operators, and Tenders	20	17.51	13.66	19.44	16.82
51-9122	Painters, Transportation Equipment	20	16.66	13.26	18.36	16.64
51-9198	HelpersProduction Workers	NA	10.90	9.35	11.67	10.90
53-0000	Transportation and Material Moving Occupations	5,460	15.75	9.59	18.84	13.70
53-1021	First-Line Supervisors of Helpers, Laborers, and Material Movers, Hand	150	24.64	17.89	28.02	24.21
53-1031	First-Line Supervisors of Transportation and Vehicle Operators	90	25.44	18.43	28.95	23.15
53-3021	Bus Drivers, Transit and Intercity	40	18.43	14.89	20.20	18.74
53-3022	Bus Drivers, School or Special Client	640	13.29	9.07	15.40	13.40
53-3031	Driver/Sales Workers	400	13.85	8.90	16.32	13.34

soc	OCCUPATIONAL TITLE	Empl	(\$)Mean	(\$)Entry	(\$)Exp	(\$)Median
53-3032	Heavy and Tractor-Trailer Truck Drivers	510	16.68	10.64	19.70	17.00
53-3033	Light Truck or Delivery Services Drivers	380	18.13	8.85	22.76	14.67
53-3041	Taxi Drivers and Chauffeurs	120	12.17	10.08	13.21	11.67
53-3099	Motor Vehicle Operators, All Other	140	11.05	8.48	12.34	8.96
53-6021	Parking Lot Attendants	130	10.08	8.55	10.85	9.40
53-6031	Automotive and Watercraft Service Attendants	70	11.26	9.73	12.03	10.89
53-7051	Industrial Truck and Tractor Operators	330	15.15	12.25	16.60	13.74
53-7061	Cleaners of Vehicles and Equipment	230	9.69	8.69	10.19	9.30
53-7062	Laborers and Freight, Stock, and Material Movers, Hand	1,520	15.34	10.19	17.92	14.05
53-7064	Packers and Packagers, Hand	250	10.54	8.67	11.48	10.17
53-7081	Refuse and Recyclable Material Collectors	20	18.45	13.97	20.70	17.65

## Sussex County

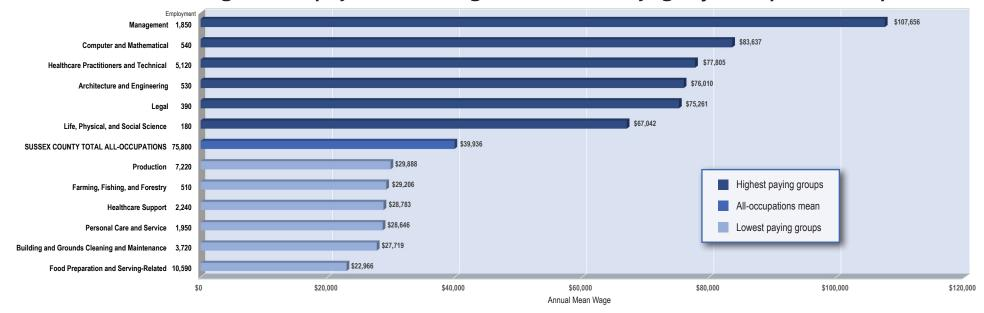


Delaware Wages 2015

https://lmi.delawareworks.com

## **SUSSEX COUNTY**

### Annual Mean Wages and Employment for the Highest and Lowest Paying Major Occupational Groups



### Annual Mean Wages and Employment for the Highest and Lowest Paying Occupations

SOC	OCCUPATIONAL TITLE	(\$)Annual Mean	Empl
29-1069	Physicians and Surgeons, All Other	\$284,859	180
29-1067	Surgeons	\$253,854	50
29-1064	Obstetricians and Gynecologists	\$253,465	NA
29-1063	Internists, General	\$210,256	20
29-1021	Dentists, General	\$207,182	40
11-1011	Chief Executives	\$171,768	30
00-0000	SUSSEX COUNTY TOTAL ALL-OCCUPATIONS	\$39,936	75,800
39-2021	Nonfarm Animal Caretakers	\$19,090	90
35-3021	Combined Food Preparation and Serving Workers, Including Fast Food	\$18,842	2,110
35-3022	Counter Attendants, Cafeteria, Food Concession, and Coffee Shop	\$18,816	710
35-2011	Cooks, Fast Food	\$18,709	NA
35-9031	Hosts and Hostesses, Restaurant, Lounge, and Coffee Shop	\$18,521	470
35-9011	Dining Room and Cafeteria Attendants and Bartender Helpers	\$17,601	270

SOC	OCCUPATIONAL TITLE	Empl	(\$)Mean	(\$)Entry	(\$)Exp	(\$)Median
00-0000	Total all occupations	75,800	19.20	9.61	24.00	14.88
00-0000	Total all occupations	73,800	19.20	9.01	24.00	74.00
<u>11-0000</u>	Management Occupations	1,850	51.76	28.42	63.42	45.47
11-1011	Chief Executives	30	82.58	30.87	108.44	73.90
11-1021	General and Operations Managers	630	56.07	32.81	67.70	46.41
11-2021	Marketing Managers	20	72.47	49.37	84.02	62.07
11-2022	Sales Managers	50	77.26	40.06	95.86	69.60
11-3011	Administrative Services Managers	40	49.82	36.45	56.51	48.66
11-3021	Computer and Information Systems Managers	20	62.10	51.67	67.31	63.68
11-3031	Financial Managers	100	73.57	46.26	87.22	56.67
11-3051	Industrial Production Managers	100	58.16	40.80	66.83	49.49
11-3121	Human Resources Managers	30	79.02	51.51	92.77	65.08
11-9021	Construction Managers	30	43.23	34.63	47.53	43.00
11-9031	Education Administrators, Preschool and Childcare Center/Program	30	26.82	20.34	30.06	22.65
11-9032	Education Administrators, Elementary and Secondary School	150	97,289	85,529	103,169	96,779
11-9041	Architectural and Engineering Managers	20	62.59	49.97	68.90	61.78
11-9051	Food Service Managers	NA	28.91	21.78	32.47	27.27
11-9111	Medical and Health Services Managers	110	53.93	38.55	61.62	51.44
11-9131	Postmasters and Mail Superintendents	20	35.58	30.37	38.18	36.74
11-9141	Property, Real Estate, and Community Association Managers	120	31.11	17.65	37.84	27.75
11-9151	Social and Community Service Managers	80	27.09	21.59	29.84	27.41
11-9199	Managers, All Other	50	52.37	40.47	58.32	47.88
<u>13-0000</u>	Business and Financial Operations Occupations	1,800	30.93	18.87	36.95	27.78
13-1022	Wholesale and Retail Buyers, Except Farm Products	50	26.24	20.08	29.33	26.35
13-1023	Purchasing Agents, Except Wholesale, Retail, and Farm Products	90	22.95	15.23	26.82	21.83
13-1031	Claims Adjusters, Examiners, and Investigators	30	28.54	20.43	32.59	31.26
13-1041	Compliance Officers	90	27.71	19.83	31.65	25.71
13-1051	Cost Estimators	170	27.91	20.27	31.73	23.44
13-1071	Human Resources Specialists	240	25.37	17.04	29.54	23.48
13-1081	Logisticians	50	42.19	36.85	44.86	43.74
13-1111	Management Analysts	90	41.90	25.99	49.85	37.56
13-1121	Meeting, Convention, and Event Planners	20	22.27	13.03	26.90	22.24

SOC	OCCUPATIONAL TITLE	Empl	(\$)Mean	(\$)Entry	(\$)Exp	(\$)Median
13-1131	Fundraisers	NA	19.37	17.18	20.46	18.12
13-1141	Compensation, Benefits, and Job Analysis Specialists	10	30.70	22.65	34.73	28.93
13-1151	Training and Development Specialists	70	38.57	22.35	46.68	36.08
13-1161	Market Research Analysts and Marketing Specialists	130	31.82	18.41	38.52	28.78
13-1199	Business Operations Specialists, All Other	50	32.60	21.61	38.09	31.50
13-2011	Accountants and Auditors	350	32.29	22.08	37.40	29.19
13-2021	Appraisers and Assessors of Real Estate	20	21.72	17.04	24.06	21.19
13-2041	Credit Analysts	NA	42.98	29.17	49.89	42.13
13-2051	Financial Analysts	30	40.90	23.46	49.63	36.71
13-2052	Personal Financial Advisors	30	46.74	20.58	59.82	33.49
13-2072	Loan Officers	130	35.17	23.72	40.89	34.32
13-2082	Tax Preparers	NA	13.50	11.41	14.55	13.31
13-2099	Financial Specialists, All Other	NA	31.56	25.16	34.75	28.82
<u>15-0000</u>	Computer and Mathematical Occupations	540	40.21	22.81	48.91	40.83
15-1121	Computer Systems Analysts	90	56.80	39.33	65.54	56.56
15-1131	Computer Programmers	90	43.41	37.64	46.29	42.16
15-1132	Software Developers, Applications	100	46.16	39.31	49.59	46.74
15-1134	Web Developers	NA	17.68	15.63	18.70	17.27
15-1141	Database Administrators	30	41.15	25.96	48.75	35.16
15-1142	Network and Computer Systems Administrators	60	35.00	25.28	39.86	34.05
15-1143	Computer Network Architects	20	44.77	33.43	50.44	42.45
15-1151	Computer User Support Specialists	70	20.28	16.12	22.35	19.46
15-1152	Computer Network Support Specialists	40	35.32	20.91	42.53	29.71
<u>17-0000</u>	Architecture and Engineering Occupations	530	36.54	19.99	44.82	34.64
17-1011	Architects, Except Landscape and Naval	40	51.03	33.14	59.98	54.50
17-1012	Landscape Architects	NA	32.01	21.63	37.20	28.91
17-2041	Chemical Engineers	10	45.96	33.96	51.96	45.93
17-2051	Civil Engineers	30	40.81	31.91	45.26	41.38
17-2071	Electrical Engineers	NA	40.45	26.76	47.29	41.69
17-2081	Environmental Engineers	NA	42.15	36.80	44.82	43.34

SOC	OCCUPATIONAL TITLE	Empl	(\$)Mean	(\$)Entry	(\$)Exp	(\$)Median
17-2112	Industrial Engineers	50	40.19	32.04	44.27	40.73
17-2141	Mechanical Engineers	80	52.91	34.87	61.92	54.13
17-3011	Architectural and Civil Drafters	40	22.21	16.65	24.99	21.21
17-3013	Mechanical Drafters	30	22.07	18.78	23.71	22.17
17-3022	Civil Engineering Technicians	40	20.42	15.54	22.85	20.43
17-3031	Surveying and Mapping Technicians	30	17.90	14.74	19.48	17.88
<u>19-0000</u>	Life, Physical, and Social Science Occupations	180	32.23	20.43	38.13	27.60
19-1042	Medical Scientists, Except Epidemiologists	10	42.94	26.71	51.06	43.60
19-2031	Chemists	30	37.84	23.30	45.11	38.73
19-3031	Clinical, Counseling, and School Psychologists	20	48.71	39.44	53.35	51.01
19-3051	Urban and Regional Planners	20	25.92	21.46	28.15	25.96
21-0000	Community and Social Services Occupations	1,140	21.22	14.77	24.44	19.56
21-1011	Substance Abuse and Behavioral Disorder Counselors	NA	18.15	13.60	20.42	15.46
21-1012	Educational, Guidance, School, and Vocational Counselors	170	31.23	23.37	35.16	33.19
21-1013	Marriage and Family Therapists	40	25.29	23.36	26.26	24.91
21-1021	Child, Family, and School Social Workers	200	18.62	15.29	20.28	17.62
21-1022	Healthcare Social Workers	150	25.19	19.07	28.25	25.66
21-1023	Mental Health and Substance Abuse Social Workers	90	21.21	17.34	23.14	20.97
21-1091	Health Educators	10	30.46	19.13	36.12	28.20
21-1093	Social and Human Service Assistants	80	15.62	12.77	17.05	16.30
21-1099	Community and Social Service Specialists, All Other	100	15.16	9.67	17.90	16.30
23-0000	Legal Occupations	390	36.18	18.83	44.86	29.54
23-1011	Lawyers	140	50.70	31.55	60.28	51.43
23-1023	Judges, Magistrate Judges, and Magistrates	30	59.77	37.70	70.81	40.37
23-2011	Paralegals and Legal Assistants	100	21.12	15.93	23.71	20.92
23-2099	Legal Support Workers, All Other	NA	27.51	18.30	32.12	27.42

SOC	OCCUPATIONAL TITLE	Empl	(\$)Mean	(\$)Entry	(\$)Exp	(\$)Median
<u>25-0000</u>	Education, Training, and Library Occupations	4,860	24.43	13.77	29.76	25.10
25-1072	Nursing Instructors and Teachers, Postsecondary	50	78,785	68,835	83,760	75,931
25-2011	Preschool Teachers, Except Special Education	280	12.02	9.58	13.25	11.26
25-2021	Elementary School Teachers, Except Special Education	400	59,038	44,595	66,260	57,709
25-3098	Substitute Teachers	460	11.86	10.49	12.54	11.55
25-4021	Librarians	70	25.61	17.34	29.74	23.25
25-4031	Library Technicians	30	13.65	10.79	15.07	13.32
25-9031	Instructional Coordinators	100	28.33	17.87	33.57	30.70
25-9041	Teacher Assistants	550	28,784	23,218	31,567	28,690
<u>27-0000</u>	Arts, Design, Entertainment, Sports, and Media Occupations	470	18.44	11.08	22.12	16.06
27-1023	Floral Designers	20	12.66	8.50	14.73	11.41
27-1024	Graphic Designers	50	20.09	15.40	22.44	18.84
27-1025	Interior Designers	50	21.52	12.58	25.99	16.68
27-1026	Merchandise Displayers and Window Trimmers	70	16.65	12.17	18.89	16.65
27-2022	Coaches and Scouts	110	30,391	22,210	34,481	29,401
27-3031	Public Relations Specialists	40	22.92	13.60	27.57	20.53
<u>29-0000</u>	Healthcare Practitioners and Technical Occupations	5,120	37.41	17.26	47.48	30.09
29-1011	Chiropractors	10	52.44	38.48	59.42	56.04
29-1021	Dentists, General	40	99.61	46.94	125.94	N/A
29-1031	Dietitians and Nutritionists	30	30.31	24.13	33.40	31.62
29-1051	Pharmacists	200	47.03	32.52	54.28	48.69
29-1062	Family and General Practitioners	110	82.21	47.98	99.33	76.17
29-1063	Internists, General	20	101.08	44.59	129.33	N/A
29-1064	Obstetricians and Gynecologists	NA	121.86	N/A	N/A	N/A
29-1065	Pediatricians, General	20	63.75	43.68	73.79	49.82
29-1067	Surgeons	50	122.05	N/A	N/A	N/A
29-1069	Physicians and Surgeons, All Other	180	136.95	N/A	N/A	N/A
29-1071	Physician Assistants	50	54.33	41.88	60.56	54.98
29-1122	Occupational Therapists	20	42.80	33.19	47.60	43.52
29-1123	Physical Therapists	80	48.69	35.45	55.30	43.57

SOC		Empl	(¢)M(20	(¢)Entry	(¢)Evn	(¢)Modion
	OCCUPATIONAL TITLE	Empl	(\$)Mean	(\$)Entry	(\$)Exp	(\$)Median
29-1126 I	Respiratory Therapists	NA	29.01	22.93	32.05	29.15
	Speech-Language Pathologists	30	42.35	31.88	47.58	39.89
	Veterinarians	50	50.07	34.21	57.99	44.64
	Registered Nurses	1,780	34.12	26.37	38.00	33.08
	Nurse Midwives	NA	44.89	44.20	45.23	45.16
	Nurse Practitioners	100	55.51	41.38	62.58	56.85
29-2011 I	Medical and Clinical Laboratory Technologists	100	29.87	23.39	33.11	29.23
	Medical and Clinical Laboratory Technicians	50	18.55	14.10	20.77	17.91
	Dental Hygienists	80	37.89	33.80	39.93	37.95
	Cardiovascular Technologists and Technicians	70	31.54	22.42	36.11	32.45
29-2032 I	Diagnostic Medical Sonographers	40	34.60	29.50	37.16	34.56
29-2033 I	Nuclear Medicine Technologists	10	37.53	30.85	40.87	37.56
29-2034 I	Radiologic Technologists and Technicians	150	30.36	22.49	34.30	29.02
29-2035 I	Magnetic Resonance Imaging Technologists	30	33.94	25.69	38.07	33.98
29-2041 I	Emergency Medical Technicians and Paramedics	530	16.22	11.85	18.41	14.54
29-2052 I	Pharmacy Technicians	260	13.65	10.90	15.03	13.32
29-2055	Surgical Technologists	50	19.51	16.24	21.15	18.54
29-2056	Veterinary Technologists and Technicians	70	15.07	12.27	16.47	13.89
29-2061 I	Licensed Practical and Licensed Vocational Nurses	450	21.56	16.96	23.85	21.45
29-2071 I	Medical Records and Health Information Technicians	60	18.66	12.80	21.60	18.53
29-2081	Opticians, Dispensing	50	19.71	17.02	21.05	19.97
29-2099 I	Health Technologists and Technicians, All Other	40	18.38	15.59	19.77	17.51
29-9011	Occupational Health and Safety Specialists	40	34.36	20.11	41.49	33.31
29-9099 I	Healthcare Practitioners and Technical Workers, All Other	30	25.12	15.87	29.75	22.71
<u>31-0000</u> <u>I</u>	Healthcare Support Occupations	2,240	13.84	10.54	15.49	13.26
31-1011 I	Home Health Aides	200	12.36	10.70	13.20	11.49
31-1014 I	Nursing Assistants	1,160	13.09	10.51	14.38	13.01
31-1015	Orderlies	20	12.64	9.92	14.00	11.89
31-2021 I	Physical Therapist Assistants	30	25.98	21.61	28.17	26.26
	Physical Therapist Aides	70	11.82	10.54	12.46	11.17
31-9011 I	Massage Therapists	40	18.66	10.17	22.91	17.67

soc	OCCUPATIONAL TITLE	Empl	(\$)Mean	(\$)Entry	(\$)Exp	(\$)Median
31-9091	Dental Assistants	90	18.03	13.50	20.29	17.95
31-9091	Medical Assistants	430	14.04	11.54	15.28	13.82
31-9093	Medical Equipment Preparers	30	15.85	12.57	17.48	15.16
31-9094	Medical Transcriptionists	20	16.60	13.33	18.23	16.23
31-9096	Veterinary Assistants and Laboratory Animal Caretakers	60	13.86	10.11	15.73	11.84
31-9097	Phlebotomists	60	14.88	12.54	16.05	14.67
01 0007	These controls	00	14.00	12.04	10.00	14.07
33-0000	Protective Service Occupations	1,360	20.47	12.15	24.63	18.13
33-1012	First-Line Supervisors of Police and Detectives	60	42.53	33.71	46.95	42.38
33-1099	First-Line Supervisors of Protective Service Workers, All Other	20	21.85	13.59	25.99	20.72
33-3051	Police and Sheriff's Patrol Officers	340	28.92	20.27	33.25	27.90
33-9021	Private Detectives and Investigators	NA	30.92	21.31	35.72	26.81
33-9032	Security Guards	200	12.91	9.96	14.38	12.41
33-9092	Lifeguards, Ski Patrol, and Other Recreational Protective Service Workers	150	12.18	9.05	13.75	12.86
33-9099	Protective Service Workers, All Other	60	10.48	9.49	10.97	10.24
<u>35-0000</u>	Food Preparation and Serving-Related Occupations	10,590	11.04	8.48	12.32	9.48
35-1011	Chefs and Head Cooks	NA	22.61	18.11	24.86	22.04
35-1012	First-Line Supervisors of Food Preparation and Serving Workers	790	17.57	11.40	20.65	17.04
35-2011	Cooks, Fast Food	NA	8.99	8.49	9.24	8.89
35-2012	Cooks, Institution and Cafeteria	610	14.54	11.91	15.86	14.75
35-2014	Cooks, Restaurant	1,210	12.19	9.68	13.45	12.08
35-2015	Cooks, Short Order	NA	11.36	10.71	11.69	11.08
35-2021	Food Preparation Workers	500	11.22	8.88	12.38	10.73
35-3011	Bartenders	560	9.58	8.45	10.15	8.92
35-3021	Combined Food Preparation and Serving Workers, Including Fast Food	2,110	9.06	8.48	9.35	8.85
35-3022	Counter Attendants, Cafeteria, Food Concession, and Coffee Shop	710	9.05	8.52	9.31	8.97
35-3031	Waiters and Waitresses	2,210	10.90	8.46	12.11	9.39
35-3041	Food Servers, Nonrestaurant	220	10.07	8.54	10.83	9.71
35-9011	Dining Room and Cafeteria Attendants and Bartender Helpers	270	8.46	8.41	8.49	8.61
35-9021	Dishwashers	530	9.68	8.48	10.28	9.42
35-9031	Hosts and Hostesses, Restaurant, Lounge, and Coffee Shop	470	8.90	8.49	9.11	8.88

SOC	OCCUPATIONAL TITLE	Empl	(\$)Mean	(\$)Entry	(\$)Exp	(\$)Median
<u>37-0000</u>	Building and Grounds Cleaning and Maintenance Occupations	3,720	13.33	8.99	15.49	12.11
37-1011	First-Line Supervisors of Housekeeping and Janitorial Workers	130	18.43	14.15	20.58	19.34
37-1012	First-Line Supervisors of Landscaping and Groundskeeping Workers	150	23.97	20.51	25.70	22.51
37-2011	Janitors and Cleaners, Except Maids and Housekeeping Cleaners	1,310	12.42	8.56	14.35	11.29
37-2012	Maids and Housekeeping Cleaners	840	10.92	8.48	12.14	9.91
37-2021	Pest Control Workers	100	16.53	12.48	18.56	15.65
37-3011	Landscaping and Groundskeeping Workers	1,160	13.87	9.92	15.84	12.70
<u>39-0000</u>	Personal Care and Service Occupations	1,950	13.77	8.90	16.21	10.93
39-1021	First-Line Supervisors of Personal Service Workers	150	23.18	16.21	26.67	23.78
39-2021	Nonfarm Animal Caretakers	90	9.18	8.52	9.51	8.99
39-3091	Amusement and Recreation Attendants	210	9.63	8.42	10.24	9.09
39-4021	Funeral Attendants	20	16.74	10.62	19.80	16.84
39-4031	Morticians, Undertakers, and Funeral Directors	30	30.25	19.85	35.45	32.59
39-5012	Hairdressers, Hairstylists, and Cosmetologists	260	20.86	9.84	26.36	16.29
39-5092	Manicurists and Pedicurists	40	13.77	10.35	15.49	11.98
39-5093	Shampooers	60	9.27	8.50	9.66	9.04
39-5094	Skincare Specialists	20	17.92	11.73	21.02	14.30
39-9011	Childcare Workers	NA	10.19	8.55	11.01	9.45
39-9021	Personal Care Aides	390	10.49	10.27	10.60	10.54
39-9031	Fitness Trainers and Aerobics Instructors	240	14.84	9.48	17.53	12.69
39-9032	Recreation Workers	180	12.35	9.15	13.95	11.89
<u>41-0000</u>	Sales and Related Occupations	9,480	17.04	8.96	21.07	12.21
41-1011	First-Line Supervisors of Retail Sales Workers	1,010	23.03	14.25	27.41	20.76
41-1012	First-Line Supervisors of Non-Retail Sales Workers	60	37.98	29.07	42.44	37.86
41-2011	Cashiers	2,070	10.06	8.46	10.86	9.28
41-2021	Counter and Rental Clerks	280	14.55	9.83	16.90	13.49
41-2022	Parts Salespersons	230	14.93	10.36	17.22	14.73
41-2031	Retail Salespersons	4,140	13.33	8.76	15.61	11.00
41-3011	Advertising Sales Agents	40	23.34	14.17	27.93	22.07
41-3031	Securities, Commodities, and Financial Services Sales Agents	40	43.70	18.14	56.49	32.16

SOC	OCCUPATIONAL TITLE	Empl	(\$)Mean	(\$)Entry	(\$)Exp	(\$)Median
41-3041	Travel Agents	30	14.90	11.86	16.42	14.12
41-3099	Sales Representatives, Services, All Other	350	28.27	16.14	34.33	24.95
41-4011	Sales Reps., Wholesale and Manuf., Technical and Scientific Products	110	52.95	30.21	64.33	46.40
41-4012	Sales Reps., Wholesale and Manuf., Except Tech. and Scientific Products	730	30.14	15.75	37.33	23.17
41-9022	Real Estate Sales Agents	140	26.32	17.30	30.84	26.52
41-9099	Sales and Related Workers, All Other	40	10.67	8.85	11.57	10.51
<u>43-0000</u>	Office and Administrative Support Occupations	10,630	15.90	10.75	18.47	14.88
43-1011	First-Line Supervisors of Office and Administrative Support Workers	620	23.99	16.06	27.95	23.02
43-2011	Switchboard Operators, Including Answering Service	20	11.14	8.58	12.42	10.24
43-3011	Bill and Account Collectors	60	14.59	11.25	16.27	13.85
43-3021	Billing and Posting Clerks and Machine Operators	360	16.45	12.61	18.37	16.23
43-3031	Bookkeeping, Accounting, and Auditing Clerks	1,010	17.98	13.86	20.04	17.78
43-3051	Payroll and Timekeeping Clerks	40	16.76	12.39	18.94	14.84
43-3061	Procurement Clerks	60	14.96	11.53	16.67	15.29
43-3071	Tellers	340	14.00	10.85	15.58	13.43
43-4031	Court, Municipal, and License Clerks	150	17.14	13.73	18.85	16.76
43-4051	Customer Service Representatives	730	14.93	10.43	17.18	14.30
43-4061	Eligibility Interviewers, Government Programs	10	14.81	11.15	16.64	13.07
43-4071	File Clerks	40	14.03	10.49	15.80	13.35
43-4081	Hotel, Motel, and Resort Desk Clerks	320	11.81	8.64	13.39	10.75
43-4111	Interviewers, Except Eligibility and Loan	140	16.31	13.09	17.92	15.41
43-4121	Library Assistants, Clerical	110	10.90	8.60	12.05	10.20
43-4131	Loan Interviewers and Clerks	110	17.04	11.38	19.88	16.55
43-4151	Order Clerks	NA	12.92	9.80	14.47	13.22
43-4161	Human Resources Assistants, Except Payroll and Timekeeping	70	16.64	14.06	17.93	16.68
43-4171	Receptionists and Information Clerks	500	12.00	10.14	12.93	11.90
43-4199	Information and Record Clerks, All Other	10	17.33	13.34	19.32	16.02
43-5021	Couriers and Messengers	10	12.88	8.60	15.02	13.56
43-5031	Police, Fire, and Ambulance Dispatchers	40	17.42	14.33	18.97	17.03
43-5032	Dispatchers, Except Police, Fire, and Ambulance	120	18.39	14.75	20.21	17.48
43-5041	Meter Readers, Utilities	10	27.50	18.34	32.08	22.24

SOC	OCCUPATIONAL TITLE	Empl	(\$)Mean	(\$)Entry	(\$)Exp	(\$)Median
		60				
43-5051			24.94	19.19	27.81	27.31
43-5052	Postal Service Mail Carriers	270	24.24	17.60	27.56	25.46
43-5061	Production, Planning, and Expediting Clerks	80	21.20	15.16	24.22	21.09
43-5071	Shipping, Receiving, and Traffic Clerks	440	13.80	10.42	15.49	13.53
43-5081	Stock Clerks and Order Fillers	1,220	12.02	8.88	13.60	11.98
43-5111	Weighers, Measurers, Checkers, and Samplers, Recordkeeping	40	13.97	10.50	15.71	13.32
43-6011	Executive Secretaries and Executive Administrative Assistants	80	25.92	19.68	29.05	25.73
43-6012	Legal Secretaries	80	21.61	13.40	25.71	20.90
43-6013	Medical Secretaries	700	15.80	11.78	17.82	15.89
43-6014	Secretaries and Administrative Assistants, Except Legal, Medical, and Executive	1,230	17.46	13.06	19.66	17.27
43-9021	Data Entry Keyers	40	14.12	11.65	15.36	13.61
43-9041	Insurance Claims and Policy Processing Clerks	NA	16.87	12.75	18.93	14.59
43-9051	Mail Clerks and Mail Machine Operators, Except Postal Service	30	13.33	10.05	14.97	12.66
43-9061	Office Clerks, General	1,070	13.05	9.46	14.84	12.37
43-9199	Office and Administrative Support Workers, All Other	100	15.85	11.54	18.00	15.90
<u>45-0000</u>	Farming, Fishing, and Forestry Occupations	510	14.04	9.90	16.11	12.47
45-1011	First-Line Supervisors of Farming, Fishing, and Forestry Workers	20	24.53	19.61	26.99	23.79
45-2092	Farmworkers and Laborers, Crop, Nursery, and Greenhouse	40	14.13	10.61	15.89	14.34
45-2093	Farmworkers, Farm, Ranch, and Aquacultural Animals	240	11.43	9.86	12.21	11.23
47-0000	Construction and Extraction Occupations	3,030	19.51	13.85	22.33	18.17
47-1011	First-Line Supervisors of Construction Trades and Extraction Workers	300	29.18	22.91	32.31	28.41
47-2021	Brickmasons and Blockmasons	50	21.78	18.03	23.66	21.73
47-2031	Carpenters	560	17.91	14.94	19.40	17.59
47-2051	Cement Masons and Concrete Finishers	70	19.03	13.44	21.83	16.27
47-2061	Construction Laborers	470	15.70	11.64	17.73	16.01
47-2072	Pile-Driver Operators	10	21.15	15.33	24.06	21.39
47-2073	Operating Engineers and Other Construction Equipment Operators	240	19.93	16.47	21.66	19.72
47-2111	Electricians	220	21.96	15.84	25.01	20.91
47-2121	Glaziers	NA	18.43	14.19	20.55	17.70
47-2141	Painters, Construction and Maintenance	90	15.71	13.41	16.86	14.76
TI 6171	- antoro, condudation and maintenance	30	10.71	10.71	10.00	14.70

SOC	OCCUPATIONAL TITLE	Empl	(\$)Mean	(\$)Entry	(\$)Exp	(\$)Median
47.0450	Divinib and Divinitions and Observations	450	05.70	40.54	00.00	00.00
47-2152	Plumbers, Pipefitters, and Steamfitters	150	25.76	19.51	28.88	22.69
47-2211	Sheet Metal Workers	NA	20.23	16.91	21.89	19.88
47-3012	HelpersCarpenters	NA	13.61	11.54	14.65	13.54
47-3013	HelpersElectricians	90	13.43	8.83	15.73	14.61
47-3015	HelpersPipelayers, Plumbers, Pipefitters, and Steamfitters	NA	11.61	8.59	13.12	12.53
47-3019	Helpers, Construction Trades, All Other	NA	13.64	12.70	14.11	13.63
47-4011	Construction and Building Inspectors	90	25.46	18.03	29.18	25.22
47-4051	Highway Maintenance Workers	10	18.77	15.98	20.16	17.99
47-4099	Construction and Related Workers, All Other	80	17.25	12.55	19.60	17.00
47-5021	Earth Drillers, Except Oil and Gas	50	21.51	17.74	23.39	21.06
<u>49-0000</u>	Installation, Maintenance, and Repair Occupations	3,440	22.07	14.17	26.02	20.12
49-1011	First-Line Supervisors of Mechanics, Installers, and Repairers	250	34.37	23.56	39.77	33.15
49-2094	Electrical and Electronics Repairers, Commercial and Industrial Equipment	40	22.20	19.08	23.77	22.02
49-3021	Automotive Body and Related Repairers	70	20.54	14.74	23.44	18.57
49-3023	Automotive Service Technicians and Mechanics	360	18.22	13.18	20.73	17.13
49-3031	Bus and Truck Mechanics and Diesel Engine Specialists	100	21.23	17.43	23.13	21.08
49-3041	Farm Equipment Mechanics and Service Technicians	80	17.41	12.77	19.73	17.43
49-3042	Mobile Heavy Equipment Mechanics, Except Engines	100	21.99	16.41	24.78	22.08
49-3051	Motorboat Mechanics and Service Technicians	70	18.43	13.06	21.12	17.41
49-3053	Outdoor Power Equipment and Other Small Engine Mechanics	60	16.93	13.95	18.43	16.61
49-9021	Heating, Air Conditioning, and Refrigeration Mechanics and Installers	500	23.08	19.10	25.07	22.50
49-9031	Home Appliance Repairers	NA	15.87	13.66	16.98	14.43
49-9041	Industrial Machinery Mechanics	230	21.06	15.81	23.68	20.23
49-9051	Electrical Power-Line Installers and Repairers	210	37.78	30.06	41.64	39.00
49-9062	Medical Equipment Repairers	10	23.62	17.38	26.74	22.79
49-9071	Maintenance and Repair Workers, General	740	17.96	13.73	20.08	17.52
49-9091	Coin, Vending, and Amusement Machine Servicers and Repairers	NA	26.89	24.90	27.88	27.74
49-9094	Locksmiths and Safe Repairers	10	16.87	13.34	18.64	14.16
49-9098	HelpersInstallation, Maintenance, and Repair Workers	80	11.62	9.49	12.68	11.18
49-9099	Installation, Maintenance, and Repair Workers, All Other	NA	14.56	9.58	17.04	12.89
	,,,,,			0.00		

SOC	OCCUPATIONAL TITLE	Empl	(\$)Mean	(\$)Entry	(\$)Exp	(\$)Median
	- COOCIATIONAL IIILL	Ешрі	(ψ)MCan	(\psi/\substacking) \square (\	(Ψ)ΕΧΡ	(ψ)iiicaiaii
<u>51-0000</u>	Production Occupations	7,220	14.37	9.75	16.68	12.80
51-1011	First-Line Supervisors of Production and Operating Workers	420	27.21	19.99	30.82	26.59
51-2041	Structural Metal Fabricators and Fitters	60	16.71	13.59	18.27	16.48
51-2099	Assemblers and Fabricators, All Other	50	12.43	10.05	13.62	12.41
51-3011	Bakers	90	11.73	9.11	13.04	11.55
51-3021	Butchers and Meat Cutters	80	16.22	9.74	19.46	17.17
51-3022	Meat, Poultry, and Fish Cutters and Trimmers	3,030	11.51	9.17	12.67	11.50
51-3023	Slaughterers and Meat Packers	460	11.15	9.19	12.13	10.92
51-3092	Food Batchmakers	NA	11.02	9.18	11.94	10.94
51-3093	Food Cooking Machine Operators and Tenders	40	13.65	11.53	14.72	13.59
51-3099	Food Processing Workers, All Other	180	12.55	10.11	13.76	12.91
51-4021	Extruding and Drawing Machine Operators, Metal and Plastic	NA	12.13	8.59	13.90	11.06
51-4041	Machinists	120	21.62	17.09	23.88	20.57
51-4072	Molding, Coremaking, and Casting Machine Operators, Metal and Plastic	NA	12.78	10.43	13.95	11.59
51-4121	Welders, Cutters, Solderers, and Brazers	70	17.51	12.84	19.84	15.88
51-5112	Printing Press Operators	50	17.55	10.83	20.91	15.89
51-6011	Laundry and Dry-Cleaning Workers	100	10.84	8.67	11.93	10.60
51-6031	Sewing Machine Operators	30	15.96	14.46	16.70	16.30
51-6093	Upholsterers	NA	17.37	16.55	17.78	17.24
51-7011	Cabinetmakers and Bench Carpenters	30	17.69	13.82	19.62	16.52
51-7042	Woodworking Machine Setters, Operators, and Tenders, Except Sawing	50	16.28	12.68	18.08	15.85
51-8031	Water and Wastewater Treatment Plant and System Operators	110	19.37	14.25	21.94	19.51
51-9011	Chemical Equipment Operators and Tenders	190	19.47	15.05	21.68	18.79
51-9012	Separating, Filtering, Clarifying, Precipitating, and Still Machine Operators	30	19.65	16.32	21.31	17.64
51-9023	Mixing and Blending Machine Setters, Operators, and Tenders	10	25.56	22.26	27.21	26.64
51-9061	Inspectors, Testers, Sorters, Samplers, and Weighers	420	15.74	10.77	18.23	14.09
51-9082	Medical Appliance Technicians	10	14.37	10.63	16.25	14.13
51-9111	Packaging and Filling Machine Operators and Tenders	NA	21.53	12.16	26.21	24.54
51-9121	Coating, Painting, and Spraying Machine Setters, Operators, and Tenders	20	11.13	8.44	12.47	10.62
51-9122	Painters, Transportation Equipment	NA	19.90	14.31	22.70	17.66
51-9192	Cleaning, Washing, and Metal Pickling Equipment Operators and Tenders	150	11.86	9.62	12.98	11.27
51-9198	HelpersProduction Workers	30	11.56	9.44	12.62	11.11

soc	OCCUPATIONAL TITLE	Empl	(\$)Mean	(\$)Entry	(\$)Exp	(\$)Median
<u>53-0000</u>	Transportation and Material Moving Occupations	4,740	14.83	9.77	17.36	13.97
53-1021	First-Line Supervisors of Helpers, Laborers, and Material Movers, Hand	90	25.01	18.23	28.40	23.63
53-1031	First-Line Supervisors of Transportation and Vehicle Operators	130	28.10	23.53	30.39	27.54
53-3022	Bus Drivers, School or Special Client	550	14.95	11.21	16.82	15.20
53-3031	Driver/Sales Workers	200	12.61	8.55	14.64	9.33
53-3032	Heavy and Tractor-Trailer Truck Drivers	1,000	17.74	14.06	19.57	17.50
53-3033	Light Truck or Delivery Services Drivers	520	13.53	9.35	15.62	13.60
53-3041	Taxi Drivers and Chauffeurs	40	12.41	10.42	13.40	12.80
53-3099	Motor Vehicle Operators, All Other	NA	11.90	8.62	13.55	10.25
53-5021	Captains, Mates, and Pilots of Water Vessels	NA	29.36	21.82	33.13	29.39
53-6021	Parking Lot Attendants	NA	10.10	8.60	10.86	9.12
53-7021	Crane and Tower Operators	10	19.69	15.56	21.75	18.51
53-7032	Excavating and Loading Machine and Dragline Operators	80	19.80	16.16	21.62	19.64
53-7051	Industrial Truck and Tractor Operators	200	14.72	12.43	15.87	14.09
53-7061	Cleaners of Vehicles and Equipment	110	10.10	8.53	10.88	9.09
53-7062	Laborers and Freight, Stock, and Material Movers, Hand	990	11.88	9.77	12.94	11.38
53-7064	Packers and Packagers, Hand	470	11.15	8.68	12.39	10.93
53-7081	Refuse and Recyclable Material Collectors	80	17.53	12.43	20.08	16.63

69

### **ACKNOWLEDGEMENTS**

This report uses the data derived from the Occupational Employment Statistics (OES) program.

The data were gathered and analyzed by our OES team:

Kim Johnstone, Labor Market Information Supervisor
Lester Carlisle, Senior Labor Market Analyst
Mark Wallner, Labor Market Analyst
Michelle Thompson, Labor Market Analyst
Kristie Manley, Editor & Production Coordinator, created the layout of the publication.

We would like to express our appreciation to all of the employers who participated in the survey; without their support, this publication would not be possible. If you need additional information about this or other publications, contact our office at:

Delaware Department of Labor
Office of Occupational & Labor Market Information
19 West Lea Blvd.
Wilmington, DE 19802
(302) 761-8069 (800) 452-1589

All publications are available online at https://lmi.delawareworks.com



receptionist health programms
recations CISSISTEINT composers of the controller of t

DELAWARE DEPARTMENT OF LABOR

Office of Occupational & Labor Market Information

19 West Lea Boulevard

Wilmington, Delaware 19802

https://lmi.delawareworks.com